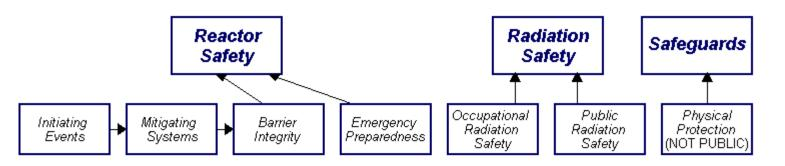
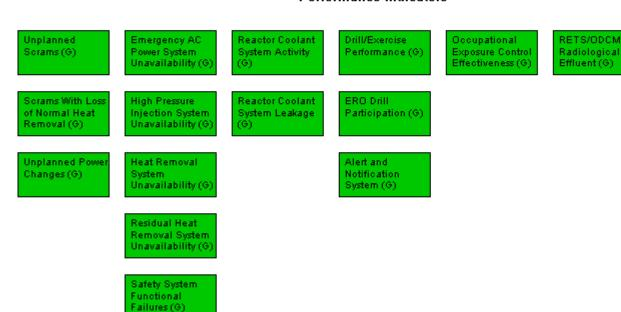
Beaver Valley 2 2Q/2004 Performance Summary



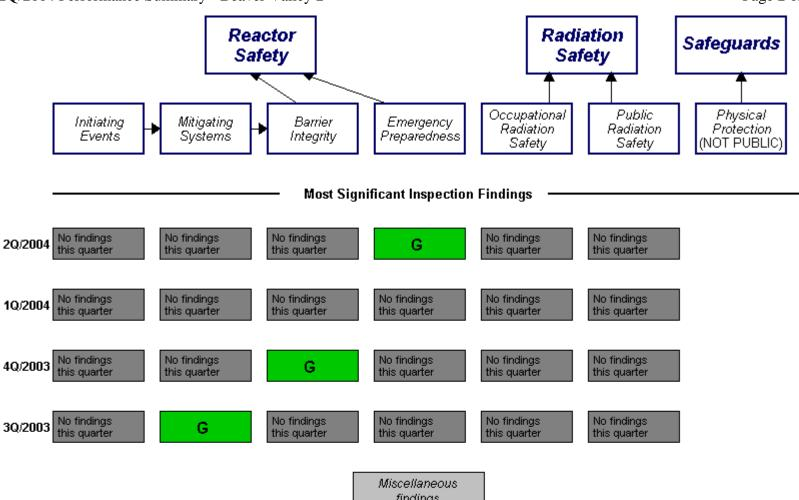


Performance Indicators



Last Modified: September 8, 2004

Legend: R=Red W=White T=Thresholds under development N=Not Applicable Y=Yellow G=Green I=Insufficient data to calculate PI U=Unique Design



findings

Additional Inspection & Assessment Information

Assessment Reports/Inspection Plans:

2Q/2004

10/2004

4Q/2003

3Q/2003

Cross Reference Of Assessment Reports

Last Modified: September 8, 2004

List of Assessment Letters/Inspection Plans