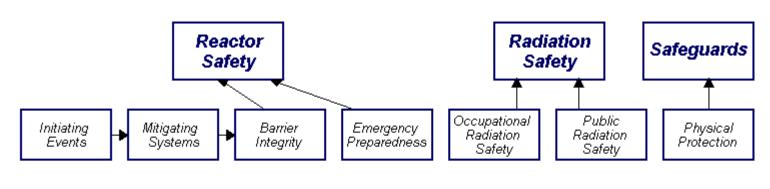

Columbia Generating Station 3Q/2002 Performance Summary



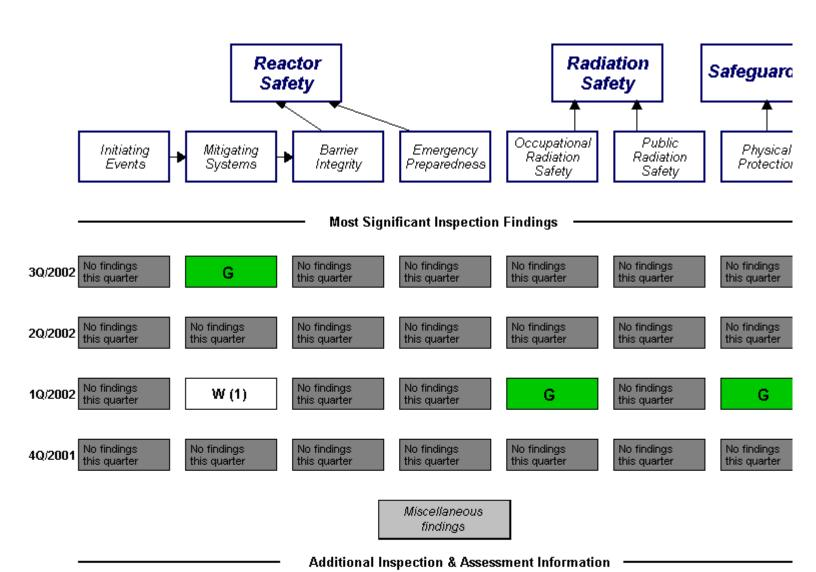


Performance Indicators



Last Modified: October 22, 2002

Safety System Functional Failures (G) Legend: R=Red W=White Y=Yellow G=Green T=Thresholds under development I=Insufficient data to calculate PI N=Not Applicable V=Unique Design



- Assessment Reports/Inspection Plans:
 - 3Q/2002

2Q/2002

1Q/2002

40/2001

Cross Reference Of Assessment Reports

- List of Inspection Reports
- List of Assessment Letters/Inspection Plans

Last Modified: December 2, 2002

Action Matrix Summary | Inspection Findings Summary | PI Summary | Reactor Oversight Process