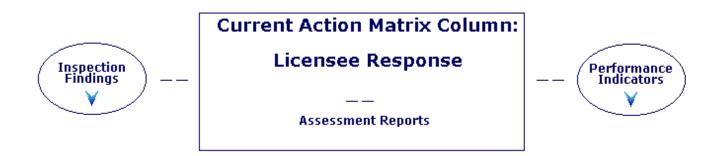
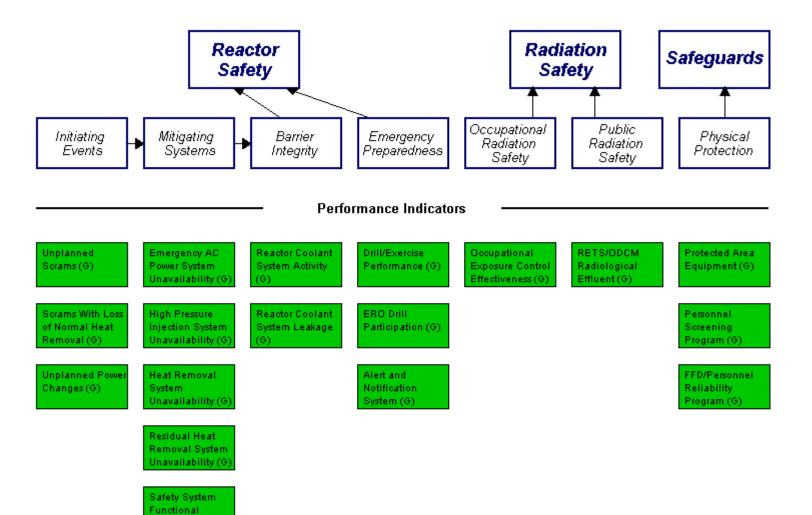
North Anna 1 2Q/2001 Performance Summary





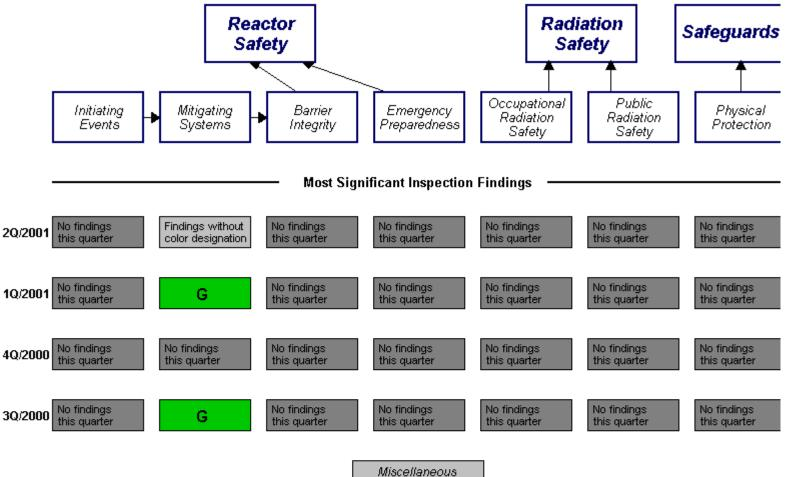
Last Modified: April 9, 2002

Legend: R=Red W=White Y=Yellow G=Green

Failures (G)

T=Thresholds under development I=Insufficient data to calculate PI N=Not Applicable V=Vnique Design

Page 2 of 2 2Q/2001 - North Anna 1



findings

Additional Inspection & Assessment Information

- Assessment Reports/Inspection Plans:
 - 2Q/2001
 - 1Q/2001
 - 4Q/2000
 - 3Q/2000
- Cross Reference Of Assessment Reports

- List of Inspection Reports
- List of Assessment Letters/Inspection Plans

Last Modified: April 9, 2002