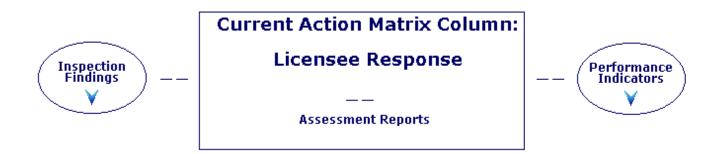
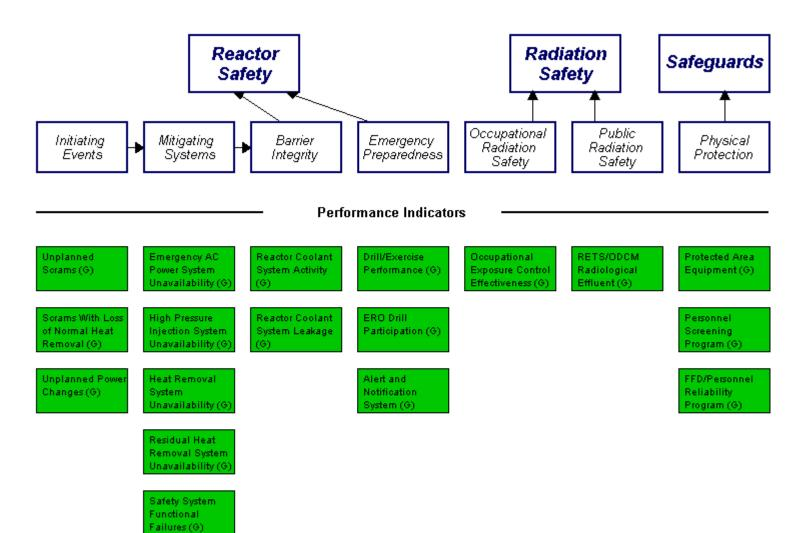
Farley 2 1Q/2001 Performance Summary

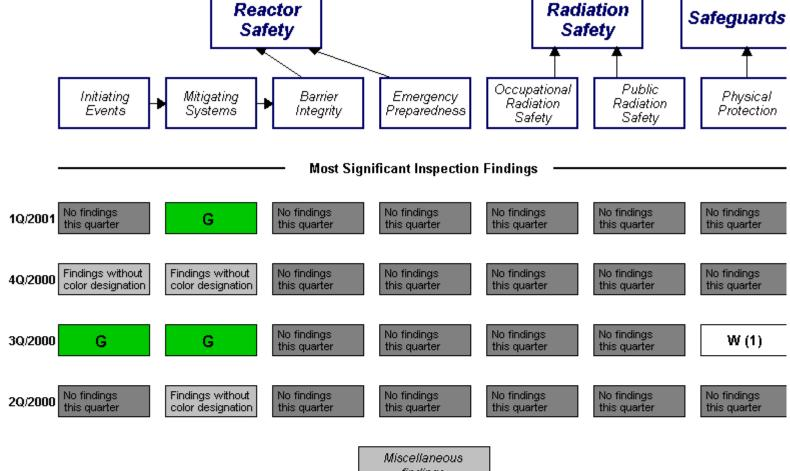




Last Modified: April 9, 2002

Legend: R=Red W=White T=Thresholds under development Y=Yellow G=Green I=Insufficient data to calculate PI

N=Not Applicable V=Unique Design 1Q/2001 - Farley 2 Page 2 of 2



findings

Additional Inspection & Assessment Information

- Assessment Reports/Inspection Plans:
 - 1Q/2001
 - 4Q/2000
 - 3Q/2000
 - 2Q/2000
- Cross Reference Of Assessment Reports

Last Modified: April 9, 2002

- List of Inspection Reports
- List of Assessment Letters/Inspection Plans