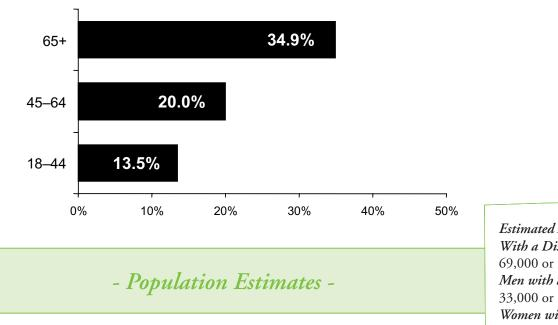
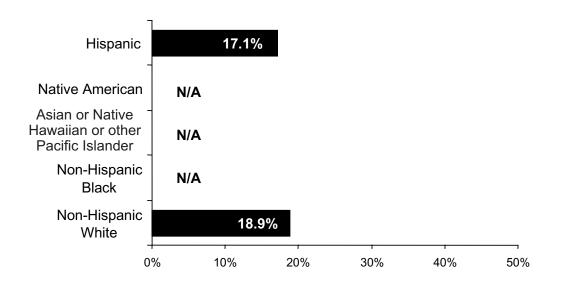
Figure 1: Prevalence of Disability by Age Group

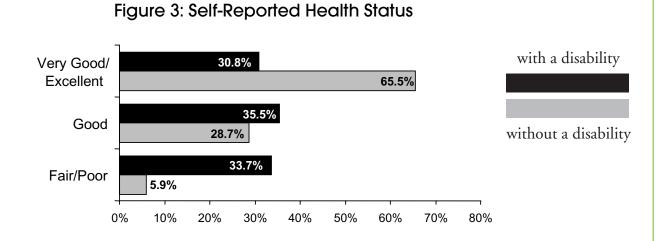


Estimated Adult Population With a Disability: 69,000 or 19.1% Men with a Disability: 33,000 or 18.5% Women with a Disability: 37,000 or 19.7%

Figure 2: Prevalence of Disability by Race/Ethnicity



N/A (Not Available): The estimate for this population group is not available because it is based on a sample smaller than 50 people or because the estimate lacks statistical precision.



Wyoming

- Percentage of Adults With and Those Without a Disability -

