

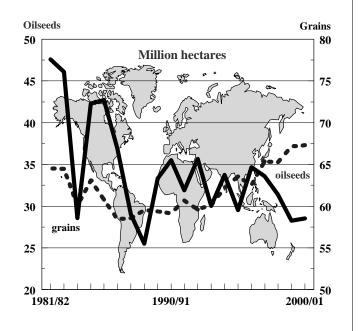
### United States' Grains Area Up, Oilseeds at Record

#### Oilseeds

- Area breaks record set last year, assisted by favorable soybean loan rate
- Area trending higher for soybeans, and rapeseed

### Grains

- Total-grain area up slightly after three consecutive years of declines due to more favorable prices of other crops
- Wheat lowest level since 1972/73; barley up 10%; corn up 4%

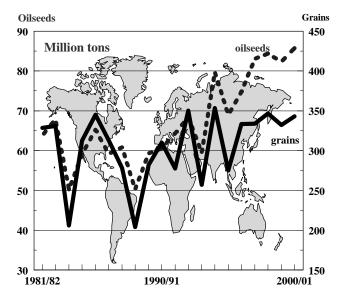


# **United States' Grains and Oilseeds Output Rises**

### Oilseeds

- Output at record on higher area and yield
- Soybean yield high in Mid-West region

- Total-grain output up 3%
- Wheat output lower reflecting lower area and yield
- Corn output up 7%, largest production since 1998/99



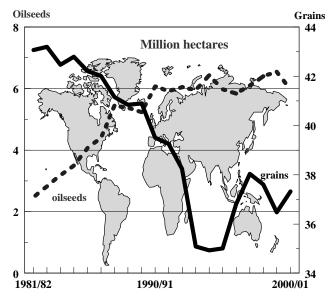
### EU's Grains Area Grows, Oilseeds Decrease

### Oilseeds

- Area declines as policy reform reduces oilseed subsidies
- Rapeseed and sunflower area lower, soybean area steady

### Grains

- Area up slightly after two years of decline
- The area increase reflects the change in the CAP to favor grains more than in past

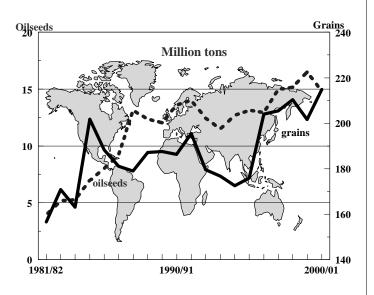


# **EU's Grains Output At Record, Oilseeds Decline**

### Oilseeds

- Output down as rapeseed declines
- Generally favorable weather gives above average yields, but some countries lower

- Total-grain up on yield and area pushing output to record
- Wheat yield just below the 1998/99 record of 6.03 MT/Ha
- Barley yield offsets area drop; corn up on higher area and yield.



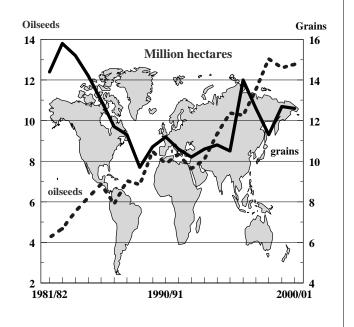
### Argentina's Oilseeds Area Up, Grains Lower

### Oilseeds

- Area forecast slightly higher than last year
- Soybean area helped by favorable soybean/corn price ratio
- Sunflowerseed area down on low demand

#### Grains

- Area declines as producers switch from grains to oilseeds and cotton
- Corn area drops 6 percent, wheat up 3%

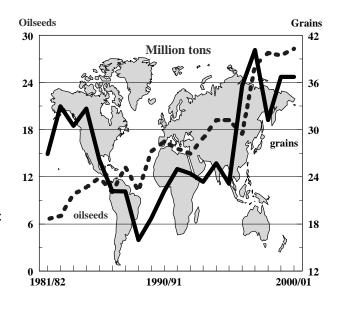


### Argentina's Oilseeds Output Higher, Grains Steady

### Oilseeds

- Production forecast to be a record on higher soybean area and trend yield
- Sunflowerseed output lowest since 1993/94

- Output steady on slightly higher yield
- Wheat output higher, due to good rainfall over most of the wheat area
- Corn production down from lower area



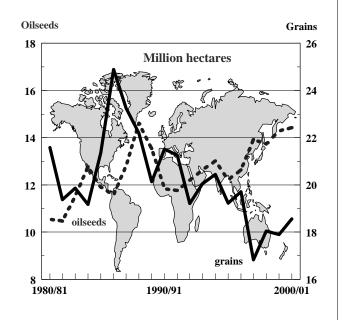
### Brazil's Oilseeds Area Stable, Grains Up

### Oilseeds

- Area seen marginally up on increased cotton planting
- Soybean area forecast steady as decrease in the south offset by increase further north

### Grains

- Total area expands as wheat area increases 14 percent
- Corn and cotton area increases due to high prices
- Rice area down as prices are low

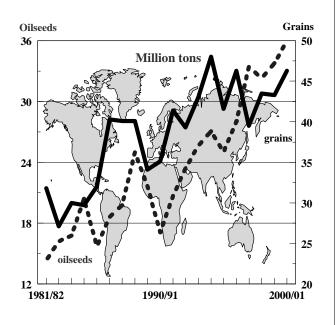


# Brazil's Oilseeds Output at Record, Grains Up

### Oilseeds

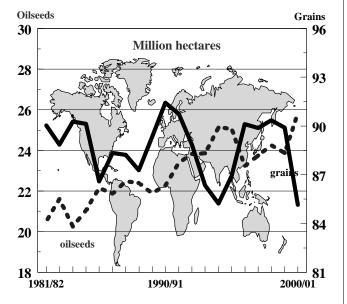
- Production forecast to be a record
- Yields expected to be higher after last year's drought in southern states

- Output expands due to higher corn area and yield
- Wheat down, as yield has suffered from adverse weather
- Rice retreats due to decline in both area and yield



### China's Grains Area Drops, Oilseeds Increase

- Oilseeds
  - Area jumps to record
  - Soybean area up on strong domestic demand
  - Rapeseed and peanut areas at record levels
- Grains
  - Total area declines 5 percent
  - Wheat and rice area declines due to lower support prices
  - Corn area declines due to more attractive soybean prices



#### China's Grains Output Down, Oilseeds at Record Oilseeds Grains Oilseeds **50** 450 - Production sets a new Million tons record on higher area oilseeds - Dryness in North China 400 Plain does not 40 seriously affect soybeans 350 Grains - Total-grain output **30** down 10 % from last 300 year and lowest since 94/95 - Corn output down from 20 250 last year due to grains reduced area and drought in Northeast 2000/01 10 L 1981/82 - Wheat at lowest level 1990/91 since 94/95's 9.9 MT

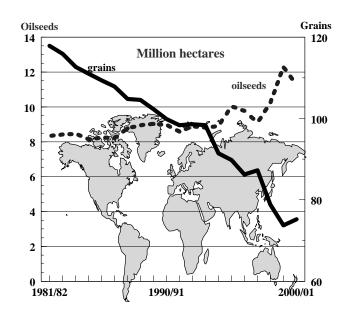
### FSU Grains Area Steady, Oilseeds Down

### Oilseeds

- Area declines on reduced sunflower plantings in Russia
- Rapeseed area a record as expansion continues

#### Grains

- Total-grain area increases in Ukraine and Kazakstan offset drop in Russia
- Wheat area relatively unchanged in major producing countries
- Coarse-grain area rose one million hectares in Ukraine, fell 400,000 in Russia

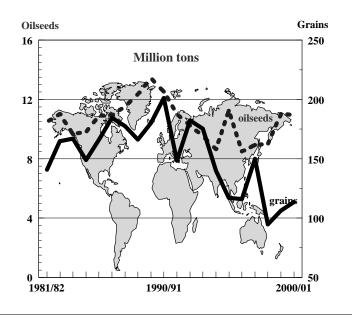


# FSU Grains Output Up Slightly, Oilseeds Down

### Oilseeds

- Production declines despite improved yields
- Russia sunflowerseed production down following excess production in 1999/00

- Total grain output above last year, but still below average
- Wheat rebounds in Russia, drops in Ukraine and Kazakstan
- Resource availability continues to hamper yield



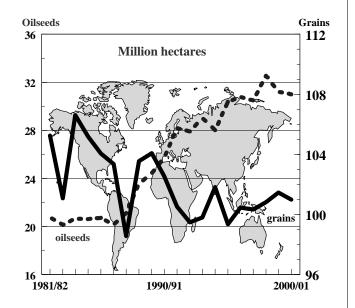
### India's Grains Area Moves Lower, Oilseeds Decrease

### Oilseeds

- Area down second straight year
- Weak market conditions and a late monsoon limit soybean planting
- Soybean area level after expansion earlier in the decade

### Grains

- Area slightly down from last year
- Wheat below 1999/00's record level while rice at record for 2000/01

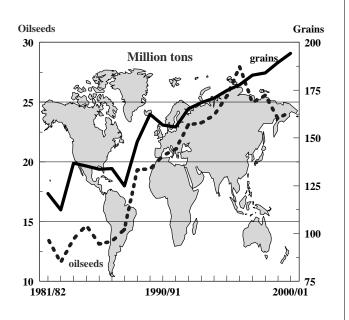


## India's Grains Production Record, Oilseeds Steady

### Oilseed

- Production up slightly on higher yield
- Peanuts suffer second straight year of drought

- Production at record level for second year
- Wheat and rice at record owing to larger yield and area, respectively
- Coarse grains higher on area and on average but irregular monsoon



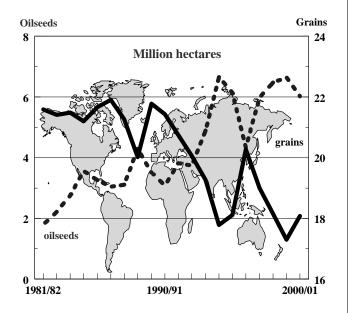
### Canada's Oilseeds Area Down, Grains Higher

### Oilseeds

- Area declines following last year's record production and high stocks
- Producers switch out of rapeseed into durum, barley and specialty crops

### Grains

- Larger wheat and barley areas push total grain area up
- Farmers plant more durum and malting barley due to relatively strong prices



# Canada's Oilseeds and Grains Output Lower

### Oilseeds

- Production down from last year's record
- Rapeseed and soybean yields suffer from less than ideal planting conditions

- Total-grain output down due to unfavorable weather
- Rainfall in western prairies lower yields for wheat, barley and oats
- Cool, wet weather reduced planted area and cut corn yield

