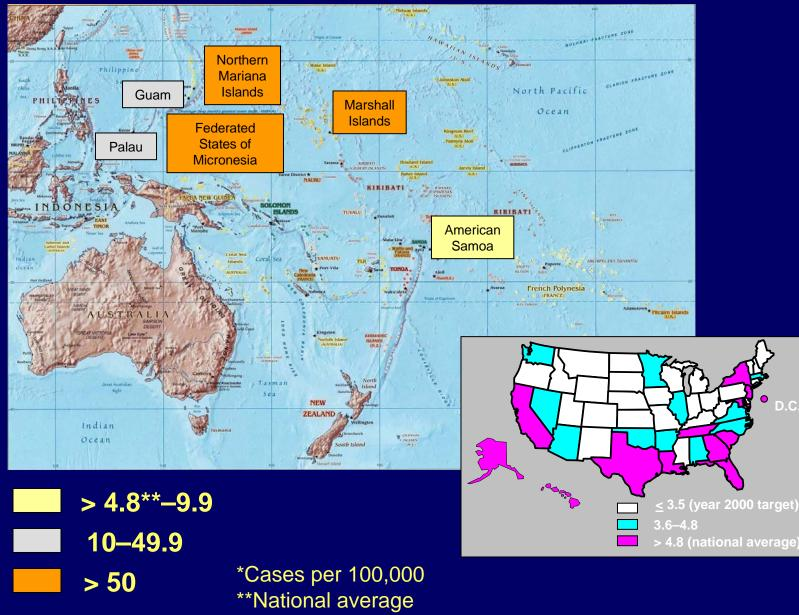
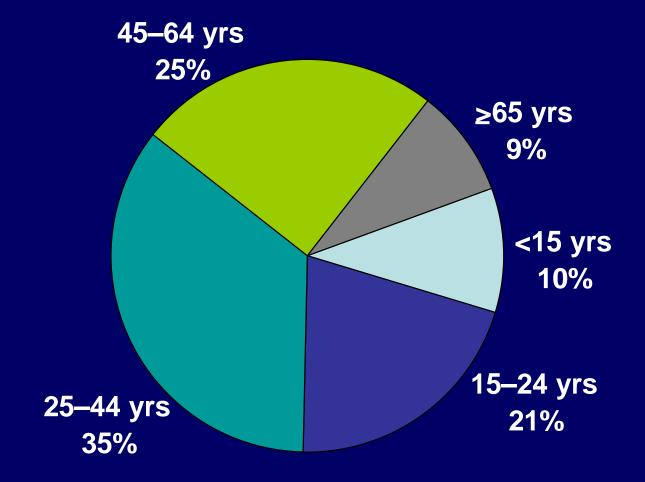
TB Case Rates,* U.S.-Affiliated Pacific Islands, 2005

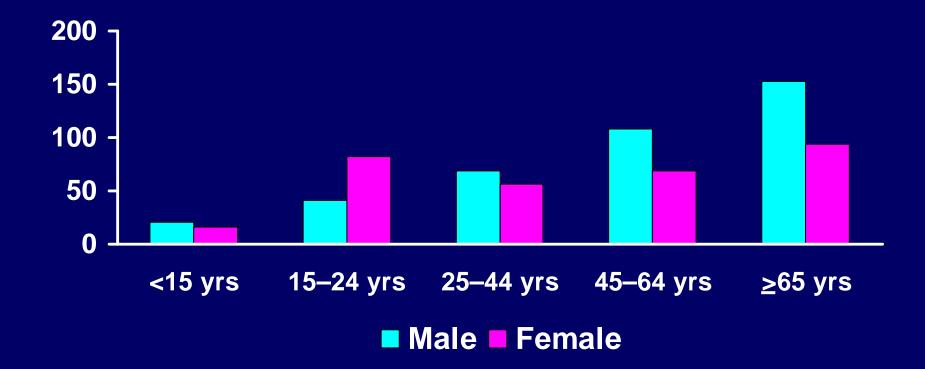


Reported TB Cases by Age Group U.S.-Affiliated Pacific Islands, 2005



Note: Excludes missing or unknown N = 273

TB Case Rates* by Age Group and Sex, U.S.-Affiliated Pacific Islands, 2005



Anti-TB Drug Susceptibility, U.S.-Affiliated Pacific Islands, 2005

Susceptible to first-line* anti-TB drugs 83%

*INH, RIF, PZA, EMB

**Other resistance (not MDR or INH resistant) or missing testing to at least one first-line drug Note: Data reflects results for 125 of 138 culture positive isolates for which drug sensitivity testing results were available.