



Potential Ecological Effects of Chemically-dispersed and Biodegraded Oils



Defra

•MCA

•DTI





Research organisms

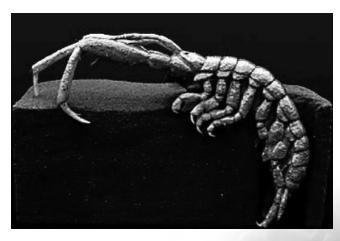
Mussels

Mytilus edulis



- Feeding rate
- Biomarkers

Mud-shrimp
 Corophium volutator

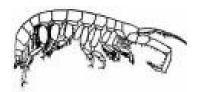


• 10 day sediment and aqueous tests

MOUS

• Life cycle tests

Why Corophium?

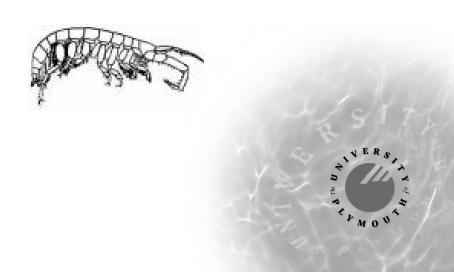


- Standard European sediment test organism
- Widespread geographic range
- Inter-tidal estuarine and coastal habitat
- Important 'Keystone' estuarine species
- Filter water and graze sediment surface
- Easy to maintain under lab conditions




Observed problems

- Mortality of benthic organisms, especially amphipods, following oil spills
- Slow recovery at some sites, therefore:
- Possible chronic effects



Behavioural responses of stressed Corophium



Normal behaviour:

- Stay in burrows
- Males crawl on mud
- Very rarely swim

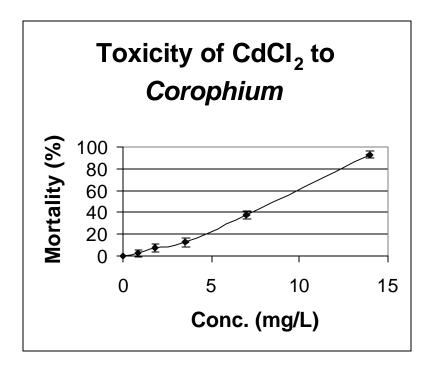
Stressed behaviour:

- Inability to burrow
- Erratic swimming
- Greater turbidity



Sensitivity of Corophium

Quality Assurance and Quality Control (QA/QC)



72 h CdCl₂ aqueous exposure (no sediment)

- LC₅₀ 7.5 mg/L
- Published range 2.7 -9.9 mg/L
- Local population similar sensitivity as general population



The oils

Forties crude oil

• Sea Empress spill

Alaskan North Slope (ANS) crude oil

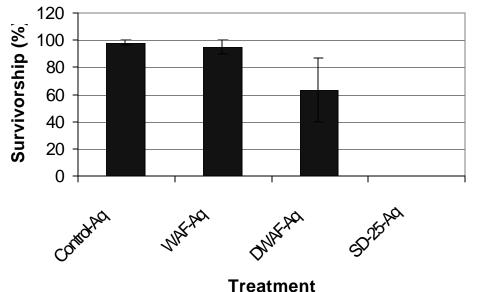
• Exxon Valdez spill



- Crude oil weathered to simulate 2-3 h at sea
- Slowly vortex-mixed with seawater
- Water:Oil ratio 99:1
- Water-Accommodated-Fraction (WAF) created
- Oil:Dispersant ratio 25:1



Acute exposures to Forties oil



Aqueous exposure

WAF:

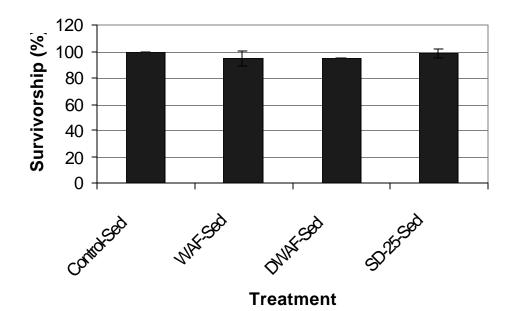
• No effect at 100%

DWAF:

• Variable effect at 100%



Acute exposures to Forties oil



Sediment exposure

WAF:

• No effect at 100%

DWAF:

• No effect at 100%



The dispersants

Corexit 9527

- Widely used in US
- Many literature reports
- Wide range of toxicity
- Amphipod LC₅₀ values:
 3 >175 ppm reported
- Variation due to exposure time and conditions

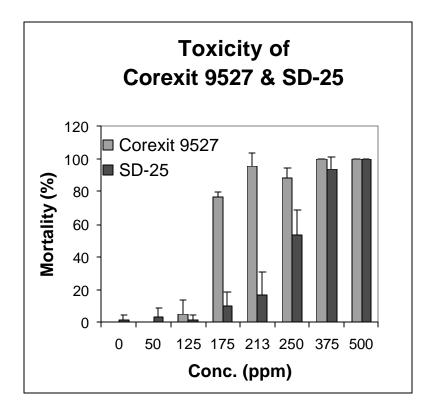


Superdispersant-25

- Used in UK and worldwide
- No literature reports.
- Manufacturers state 'low toxicity'
- Assume LC₅₀ >100ppm



Toxicity of Dispersants



- Static exposure
- Both show low toxicity
- SD-25 less toxic than Corexit 9527
- Small range from noeffect to lethal
- Maximum dispersant concentration in sea reported: 13 ppm

Chronic exposures - current

Sediment spiked with:

- WAF 100%
- DWAF 100%
- Dispersant
- Crude oil (realistic subtidal concentration after dispersed spill)
- Seawater control
- 9 replicates

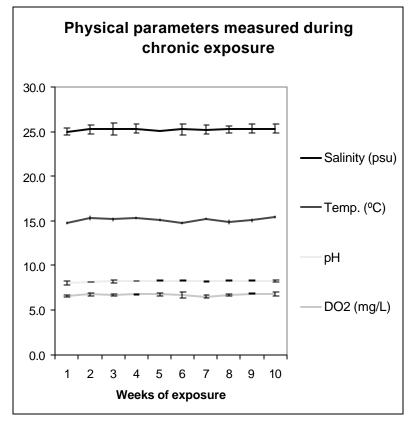
Bioassay:

- Juvenile *Corophium* exposed to sediment
- Growth, reproduction & mortality recorded
- Sediment and tissue chemically analysed
- Monitored after 28, 70 & 110 days



QA/QC Corophium

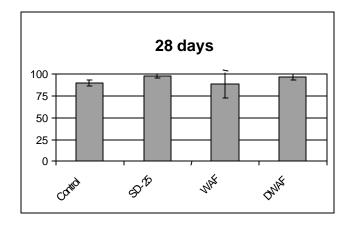
Example

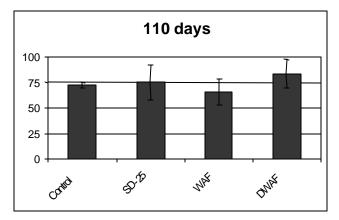


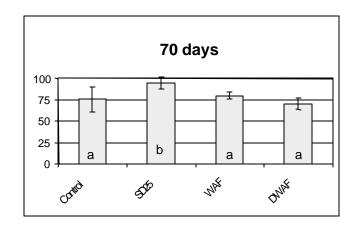
- Very little variation between exposures (Coef. Of Variation <3%)
- Low temporal variation
- Low mortality in control organisms (<2%)
- Sub-sets of counts and measurements checked by third party

PMOU

Chronic exposure: Survivorship (%)





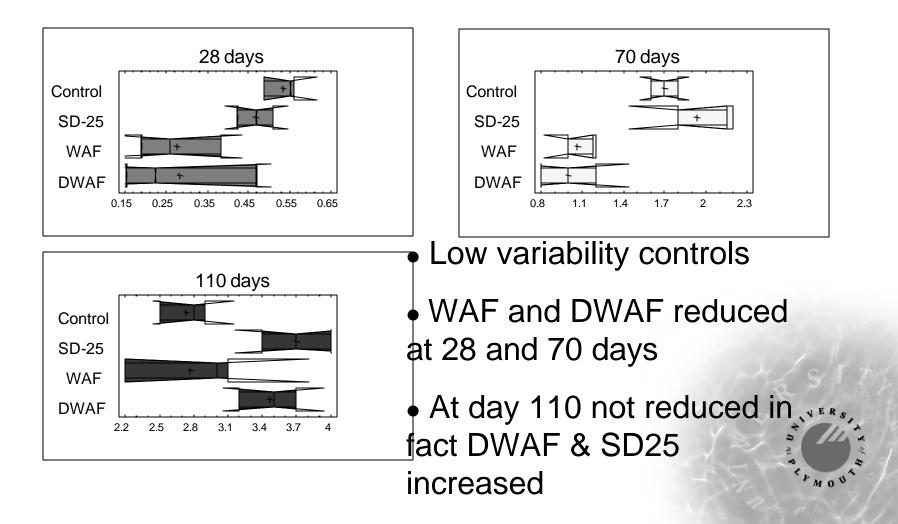


- Survival high
- •Survival unaffected by WAF or DWAF

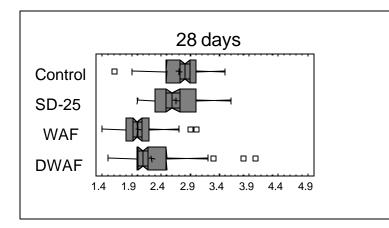
VER

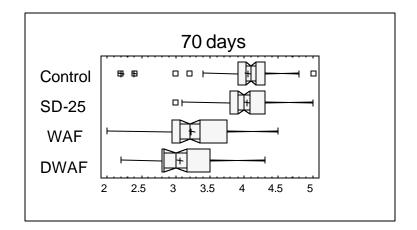
" PMON"

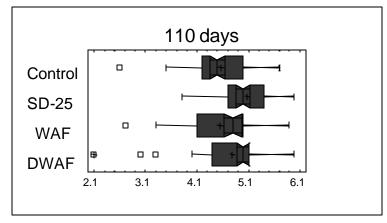
Chronic exposure: Weight (mg)



Chronic exposure: Length (mm)



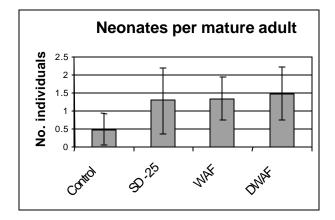


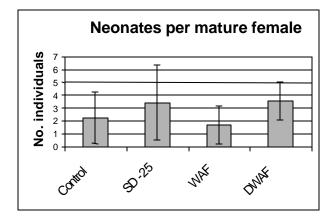


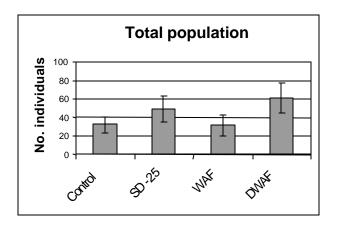
 Same pattern as weight



Chronic exposure: Reproduction at 110 days







- Reproduction occurred in over 80% of exposure vessels
- Large variation between replicates
- No significant differences in reproductive success

ER

MOU

Forties chronic exposure Interim conclusions:

- Survivorship unaffected by WAF or DWAF
- Growth significantly reduced by both up to 70 days exposure but by 110 days has recovered
- Higher variation within oil-exposed *Corophium*
- Reproduction unaffected by WAF or DWAF
- No major differences between dispersed and non-dispersed oils

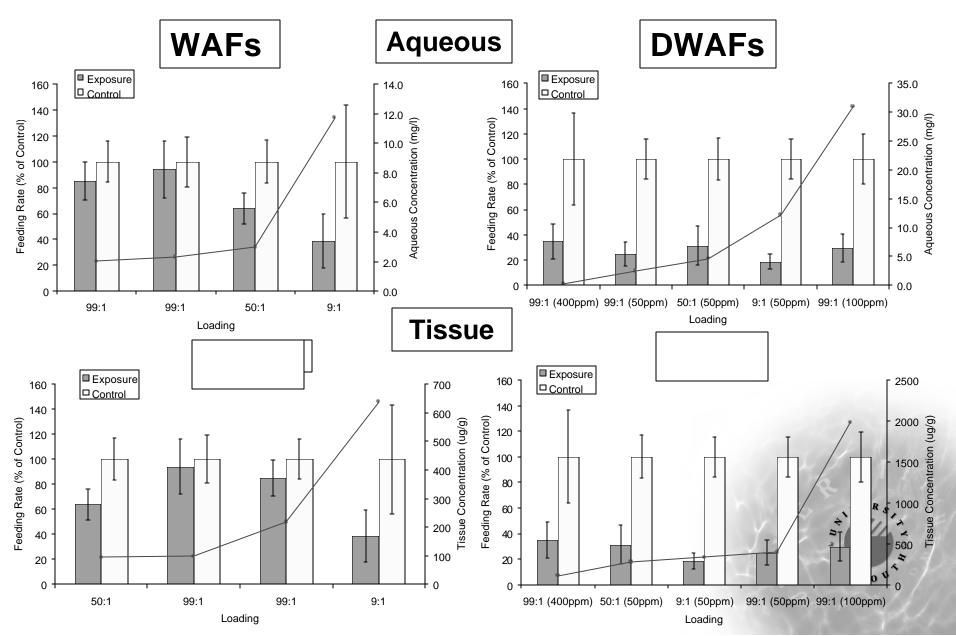
Why Mytilus edulis?



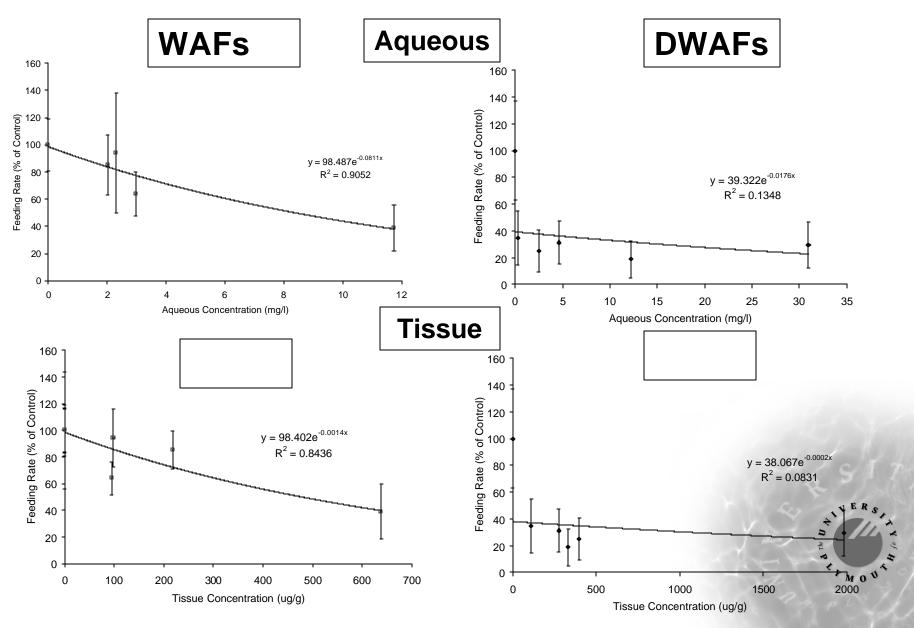
- Widespread geographic range
- Dominant member of coastal and estuarine communities
- Sessile filter feeders
- 'Bioindicators'
- Scope for Growth
- Significant correlation with hydrocarbons



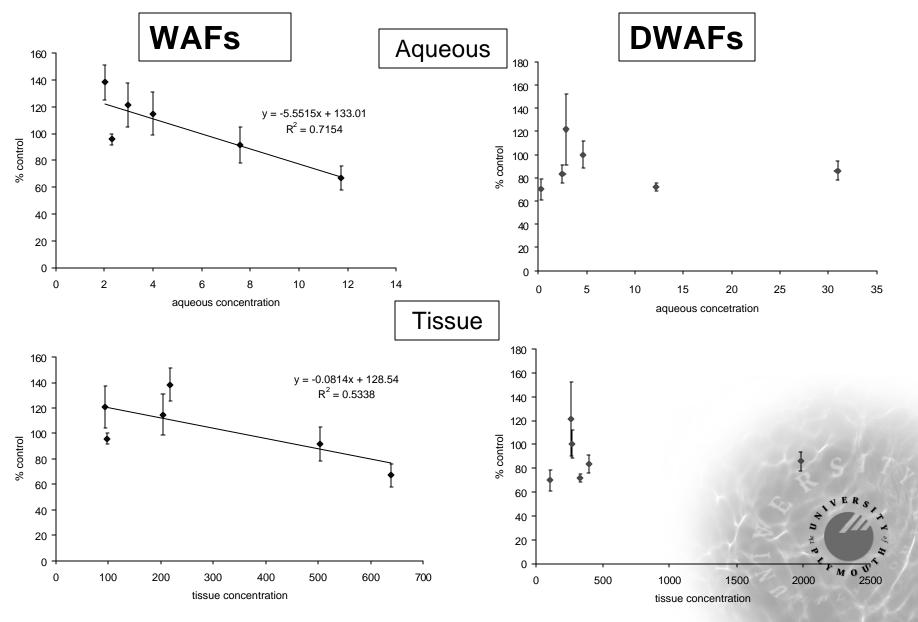
Mussel feeding rate



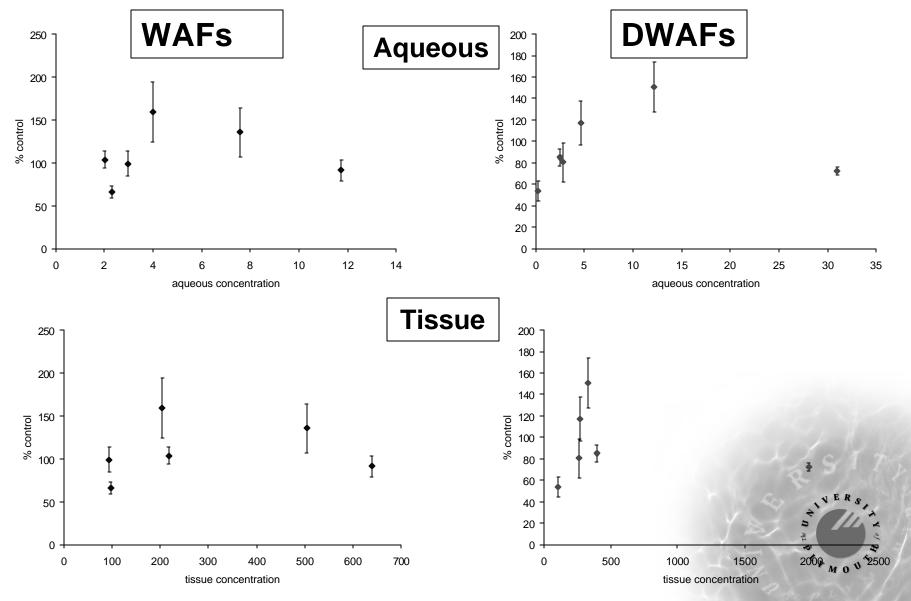
Mussel feeding rate



Neutral Red Retention



Phagocytosis



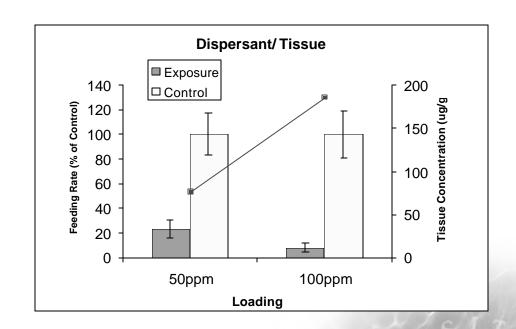
Forties exposure: Interim conclusions

- Feeding rate
 - reduced in all DWAF exposures
 - only at very high WAFs
 - WAFs correlate with increasing aq/tissue conc
 - DWAFs no pattrern observed
- Neutral Red Retention
 - aq/tissue correlation with WAFs not DWAFs
- Phagocytosis
 - typical pattern observed in both
- Micronuclei



Superdispersant 25

- Dispersant affecting membrane?
- All measures affected
- 96 hour LC 50
 188ppm





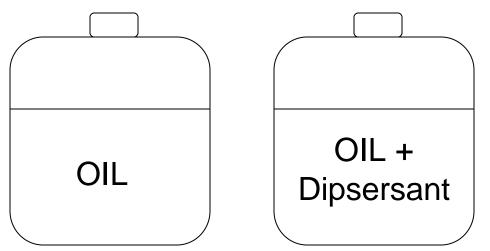
Future Work

- Change loadings of DWAFS to simulate environmental levels for mussel exposures
- Mussel assays Forties and ANS
- Chemical analysis of sediments
- ANS acute tests
- Chronic life cycle ANS tests
- Prepare biodegraded oil for toxicity tests



Biodegradation

- Large aspirators
- Use water phase
- Extract out dispersed oil for spiking sediments
- Monitor droplets/MPN/chemistry
- Calculate % biodegradation of total oil





Research Plan 2004

