Oregon Department of Community Colleges and Workforce Development



April 10, 2007
Presented to Joint Ways & Means Subcommittee on Education
Cam Preus-Braly, Commissioner

Community Colleges = Opportunity for Many Oregonians

"I don't know where I'd be if it weren't for PCC. I miss PCC because the teachers were very flexible. It's really set up for people like me. A lot of people at the college helped me succeed.

It was a huge help because I didn't have the finances. If PCC wasn't here it would have taken a lot longer. It would have probably have taken twice as long to complete my studies if I had gone someplace else."

Tera Roberts, 2006 graduate



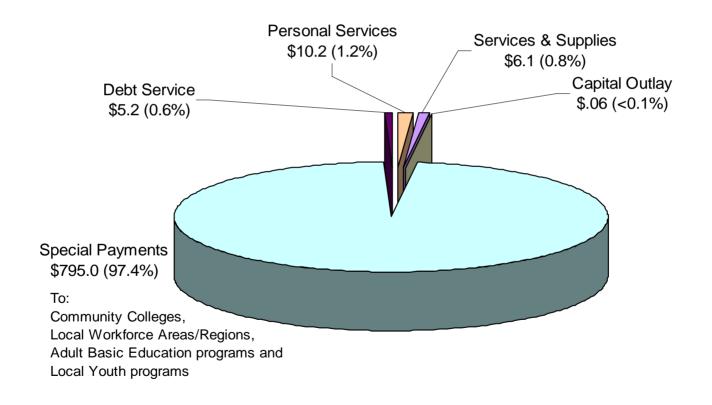
Today

- CCWD Budget
- Quality Improvement and Efficiency Initiatives
- Prioritized Programs and Policy Packages
- Are Oregonians prepared for life, work and careers in Oregon?
- Are more Oregonians ready for postsecondary education and training?

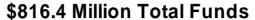
2007-09 Governor's Recommended Budget 97% will be distributed to serve Oregonians

\$816.4 million Total Funds

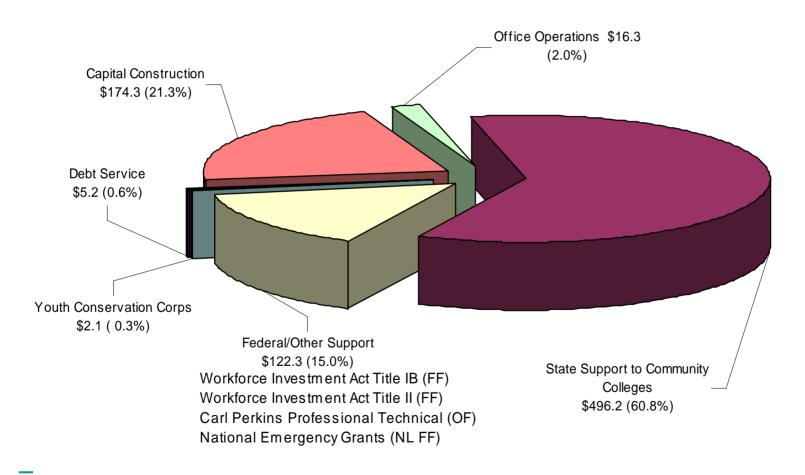
(in millions)



2007-09 Governor's Recommended Budget



(in millions)



2007-09 Governor's Recommended Budget

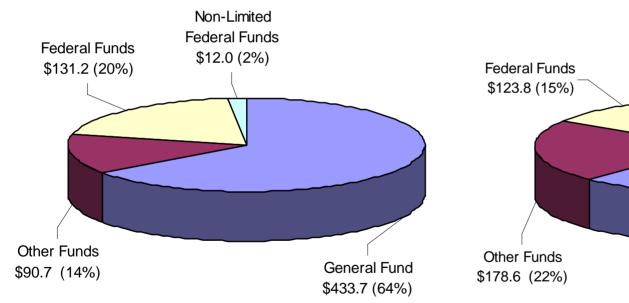
	General	Other	Federal	Federal	Total
	Fund	Funds	Funds	Funds (N/L)	Funds
Office Operations *	\$ 6,711,912	\$ 1,789,891	\$ 7,821,480	\$ -	\$ 16,323,283
Community College Support Fund	\$ 496,154,050	\$ 18,000			\$ 496,172,050
Captial Construction		\$174,300,000			\$ 174,300,000
Workforce Investment Act Title IB	\$ -	\$ -	\$ 105,604,578	\$ 5,968,831	\$ 111,573,409
Workforce Investment Act Title II			\$ 9,764,451		\$ 9,764,451
Carl Perkins Grant		\$ 396,074			\$ 396,074
Oregon Youth Conservation Corps		\$ 2,117,414			\$ 2,117,414
Incentive Grant			\$ 601,239		\$ 601,239
Debt Service	\$ 5,172,745				\$ 5,172,745
TOTAL	\$ 508,038,707	\$ 178,621,379	\$ 123,791,748	\$ 5,968,831	\$ 816,420,665

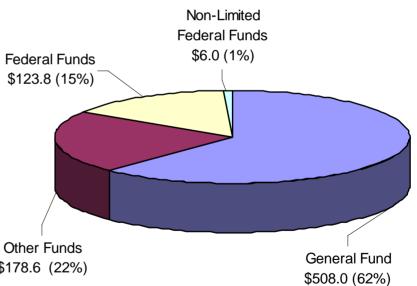
^{*} Office Operations includes GED

The 2007-09 Governor's Recommended Budget Compared to the 2005-07 Legislatively Approved Budget

2005-07 LAB \$667.6 million Total Funds

2007-09 GRB \$816.4 million Total Funds





Quality Improvement and Efficiencies

Implemented in 2005-07

- Online Payment Request System for Local Workforce Investment Areas
- Online registration for conferences and trainings
- Carl Perkins online grant disbursement
- Streamlined grant and contracting process
- GED database combined with the online database (GEDScoring.com)

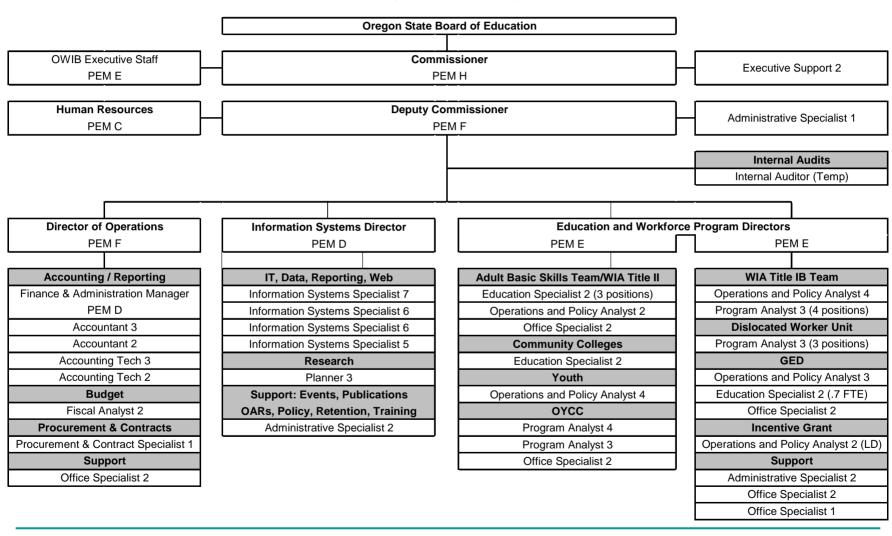
Quality Improvement and Efficiencies

Planned for 2007-09

- WorkSource Oregon Website for online data reporting for the Employer Workforce Training Fund
- Integration of 5 department data systems
- Introduction of standardized community college financial reporting
- Lean Office Project to increase efficiencies
- Online Financial Allocation System for Local Workforce Investment Areas
- Web-based reporting for Oregon Youth Conservation Corps outcomes
- Online Community College Handbook

2005-07 Organizational Chart

50 positions (49.7 FTE)



Prioritized List of Programs

- Community College Support Fund
- Capital Construction
- Workforce Investment Act Title IB
- Workforce Investment Act Title II
- Carl Perkins
- 6. Oregon Youth Conservation Corps
- 7 Incentive Grant

Prioritized Policy Packages

#101 State Support to Community Colleges	\$55.0 million Total Funds
#102 Capital Construction	\$107.3 million Total Funds
#103 Agency Alignment	\$.09 million Total Funds
#104 Accountability & Education Alignment	\$1.4 million Total Funds (9 positions)
#105 Career Pathways	\$1.0 million Total Funds
#107 Oregon Student Financial Aid Data Exchange System)	\$.4 million Total Funds
#108 Healthcare Workforce Initiative	\$2.2 million Total Funds
#109 Integrated Management Information System	\$1.7 million Total Funds
#112 Workforce & Career Readiness Certification	\$1.1 million Total Funds (3 positions)
#113 Skill Up Oregon	\$10.0 million Total Funds (4 positions)
#111 Virtual Learning	\$.2 million Total Funds

Given Education Matters: How Are Community Colleges and Workforce Development Programs Providing Results?

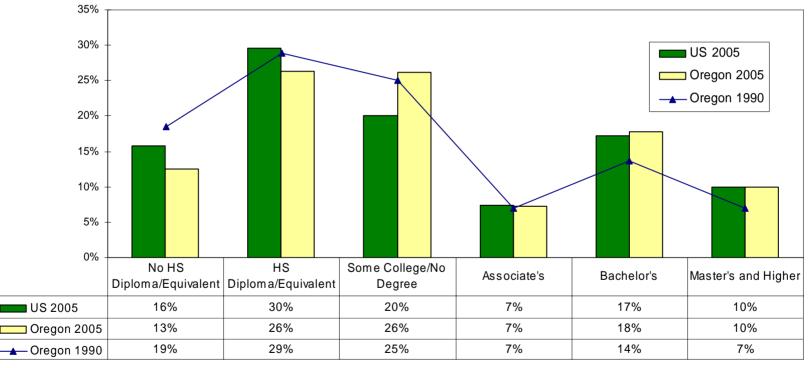
- Are Oregonians prepared for life, work and careers in Oregon?
- 2. Are more Oregonians ready for postsecondary education and training?
- 3. Is Oregon postsecondary education affordable?
- 4. Do more Oregonians have certificates and degrees?
- 5. Are Oregon's people, communities, employers and economy benefiting?

1. Are Oregonians prepared for life, work and careers in Oregon?

- 1 74% of at-risk youth employed one quarter after leaving program (крм 3)
- 1 80% of adults employed one quarter after leaving program (крм 4)
- 1% decrease in current workers retaining employment after training (KPM 6)

Educational Attainment is Rising

Educational Attainment of Adults Age 25+: Oregon 1990 and 2005



U.S. Census Bureau: 1990 Census and 2005 American Community Survey

Students Need Aligned, Accessible Education and Workforce Development Systems

Students:

- Are less likely to follow a "traditional" path from high school to a single four-year institution
- Work part-time and full-time while attending college (76% of full- and part-time Oregon students work while enrolled in postsecondary education)
- Juggle family responsibilities with school and work

Therefore, students need:

- Ease of access and marketable credentials
- Easy transitions across the education continuum
- Options and tools to succeed in postsecondary education and in the workforce

Pathways to Advancement

All Oregonians will have access to post-secondary skills, credentials, certificates, and degrees that are valued in the current and future economy leading to good jobs and higher wages.

By: Transforming education and workforce delivery system to be customer focused and responsive to changing student, worker, and business demands - customized, just in time, just enough, just for me.

Pathways to Advancement:

Higher Learning & Higher Earning in Oregon

Secondary to Postsecondary Pre-College to

Postsecondary

(ABE/GED/ESL
/DE)

Postsecondary

- •Dislocated & unemployed
- Career changers
- Skills upgrading
- Open enroll

Community College

to

Baccalaureate & beyond

Easing student transitions along the education continuum

Focus on demand occupations in local labor market to meet employer needs

LIFELONG LEARNING CONTINUUM

Apprenticeship Pathways

- Three pathways: Industrial Maintenance, Electrical Technologies, and Building Construction
- Coursework aligned with Oregon State Apprenticeship Training Council Standards
- Developed by Oregon community colleges and Bureau of Labor and Industries with local Labor stakeholders
- Optional certificates of completion and degrees for apprentices



Career Pathways/College and Careers Transitions Initiative at SOCC

- Special emphasis is given to increasing the success of high school and college students in mathematics and language arts
- Ease student transitions between high school and college education as well as transitions to employment
- Improve academic performance at both levels
- Increase student persistence
- Five High Schools: Brookings High School, Coquille High School, Marshfield High School, ORCO Tech Charter School/North Bend High School, Reedsport High School
- Corporate Partners: Bay Area Hospital, ORCA Communications, CCWD, OED, South Coast Education Service District, Southwestern University Center

Policy Package 105: Career Pathways

- Build capacity for Pathways implementation at each of the 17 community colleges in three areas:
 - Secondary to postsecondary,
 - Pre-college to postsecondary and
 - Increase the number of Oregonians with credentials and certificates/ degrees in occupations that are in local demand.
- \$1.0 million Total Funds

Policy Package 105: Career Pathways

	2007-09 Targets		Target Impact		
KPM	2008	2009	2008	2009	Longer-Term
7: Completion of basic skills/ESL	49.9%	50.9%	0	0	Impact in 2011, with a 1 percentage point increase over 2009 target
12: PT degree/certificate completion	5,156	5,259	0	0	Impact in 2010, with a 1% increase over the 2009 target
13: Associate degree completion	30.3%	30.6%	0	0	Impact 2011, with 1 percentage point increase over 2009 target
14: Student transfers to OUS	15.0%	15.0%	0	0.2	
17: High school participation	22,227	22,338	0	0	Impact in 2010, with a 1% increase over the 2009 target

Workers Need...Skill Development and Businesses Need...Skilled Workers

Workers need training and retraining for new and current jobs

- Businesses need a skilled workforce to be competitive in the global market
- Employees need the skills necessary to be competitive for high wage jobs
- Workers need marketable credentials to advance in their careers
- Unemployment rate remains higher than the national average, especially in rural Oregon



Employer Workforce Training Fund (EWTF)

The EWTF is the Governor's innovative, public-private investment plan designed to strengthen Oregon's competitiveness in the global marketplace.

Funding is distributed in three program areas:

- To regional Workforce Response Teams for incumbent worker training
- Statewide opportunity grants to solve unique workforce challenges in targeted industries
- Governor's Strategic Training Fund to invest in Oregon businesses

Employer Workforce Training Fund: Outcomes

- Nearly 500 incumbent worker training projects have resulted in customized workplace training for over 26,000 employees
- Over 40 grants for statewide projects—urban and rural to build the capacity of Oregon's workforce development system

"With the training grants that we received, we had productivity gains, reduced our rework and production waste, increased the earning potential – through production bonuses – for all employees."

-- Lori Holcomb, Heinz Frozen Foods Malheur County

Policy Package 113: Skill Up Oregon

- The Skill Up Oregon Fund will provide targeted education and training to individuals who are not yet in the workplace.
- An individual eligible for the fund would receive education services to place them in, or put them on the pathway to, a high wage and high demand occupation.
- \$10.0 million Total Funds (4 positions)

	2007-09 Targets		Target Impact		
KPM	2008	2009	2008	2009	Longer-Term
4: Adults employed at exit	84.2%	85.5%	0.3	0.4	
5: Dislocated worker wages	61.9%	63.1%	0.2	0.4	
6: Current worker employment	82.6%	82.6%	0	0.5	
7: Completion of basic skills/ESL	49.9%	50.9%	0	0.5	
12: PT degree/cert completion	5,156	5,259	26	26	
13: Associate degree completion	30.3%	30.6%	0.2	0.3	

^{1.} Are Oregonians prepared for life, work and careers in Oregon?

Policy Package 112: Workforce and Career Readiness Certification

- This package will develop a whole system approach to career readiness which will demonstrate the ability of a skilled workforce for economic development purposes.
- Minimum standards of the certification include:
 - Alignment to essential skills: applied math, read and interpret a variety of texts, write for a variety of purposes, think critically and analytically.
 - Tiered scoring metric (i.e. basic, proficient, advanced)
- \$1.1 million Total Funds (3 positions)

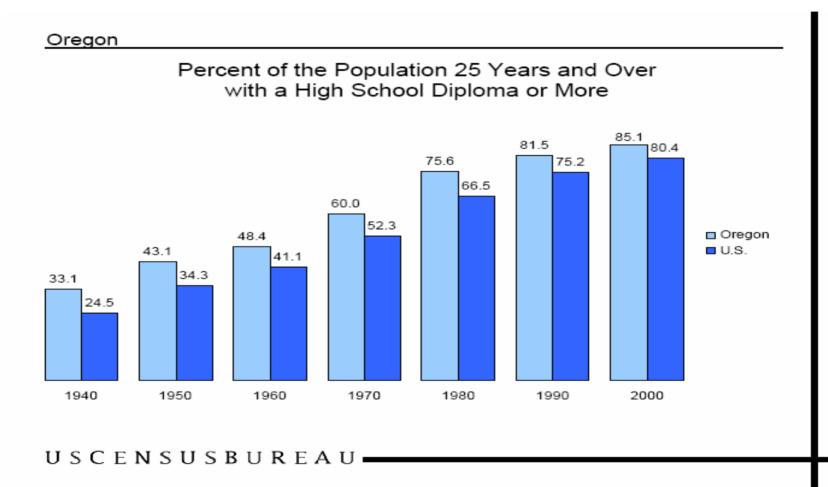
	2007-09 Targets		Target	Impact	
KPM	2008	2009	2008	2009	Longer-Term
4: Adults employed at exit	84.2%	85.5%	0.2	0.4	
5: Dislocated worker wages	61.9%	63.1%	0.1	0.5	
6: Current worker employment	82.6%	82.6%	0	0.5	

^{1.} Are Oregonians prepared for life, work and careers in Oregon?

2. Are more Oregonians ready for postsecondary education and training?

- ⇔ 76% GED pass rate (KPM 1)
- ↓ 68% of at-risk youth remained in/returned to school or earned diploma or GED (крм 2)
- ⊕ 8% growth in high school students taking credit courses at community colleges (KPM 17)
- ① Overall, HS participation in Dual Enrollment/College Credit
 Now programs has increased

More Oregonians Have a High School Diploma/Equivalent Today Than Ever Before



^{2.} Are more Oregonians ready for postsecondary education and training?

High School Students Need...

- A high school diploma or equivalent
- A jump start on a college education or skills training
- Access/exposure to careers and education pathways
- Preparation to enter the workforce or continue education
- Reduced college expense/debt
- Reduced time to postsecondary degrees (with less course duplication, better advising, access to student services)

Oregon Youth Conservation Corps (OYCC) Credit Recovery

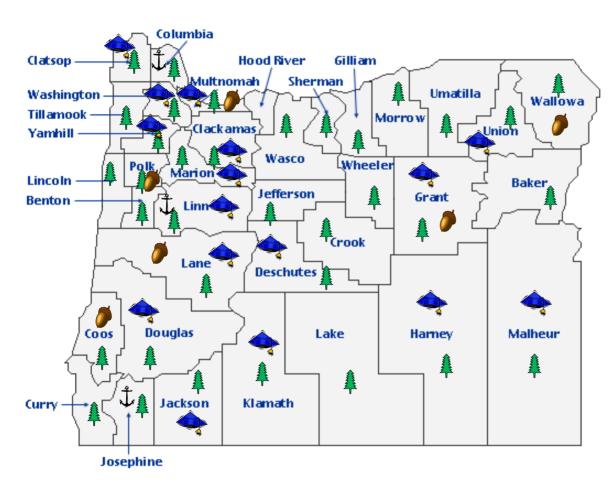
OYCC keeps youth ages 13 to 24 who are at risk of dropping out or who have already dropped out, in school and on track for completing their high school education.



Youth participate in valuable education, training, and employment opportunities, improving work skills, instilling work ethic and increasing employability.

- 2,171 high school credits were earned in the last school year
- Since 1992, OYCC has awarded over 1,300 higher education scholarships totaling \$1.3 million
- 75% of OYCC youth are disadvantaged or at-risk
- Over 1,000 youth were served in OYCC programs last year

Oregon Youth Conservation Corps



2006 OYCC Programs

Map Key



OYCC Summer Conservation Corps (SCC) Grant Recipients

OYCC funded programs in all 36 Oregon counties.

Oregon State Marine Board (OSMB) Grant Recipients



Oregon Parks & Recreation Department (OPRD) Grant Recipients

OPRD also funded the Youth River Stewardship Program covering parts of the Willamette River in Polk, Marion and Yamhill Counties and a residential program that covered multiple counties throughout Oregon.



OYCC Community Stewardship Corps (CSC) Programs

2. Are more Oregonians ready for postsecondary education and training?

Accelerated Learning Opportunities

Community college programs provide students with opportunities to earn college credit while in high school

- Fosters smoother and more successful transitions from high school to postsecondary
- Increases communication, collaboration, and curricular alignment between secondary and postsecondary institutions
- Prepares students for the challenges of postsecondary education
- Provides students with practical skills needed in postsecondary education and the workforce

Accelerated Learning Opportunities

- Dual Credit: General Education Courses
- Tech Prep Credit: Career and Technical Education Courses
- Expanded Options: 11-12 grade students, includes provisions & priorities for at-risk students and drop outs; can take either dual or tech prep courses

In 2005-06, 15,780 high school students earned 115,226 college credits from 223 high schools, saving Oregon families over \$4.3 million

Under-Prepared Adults Need...



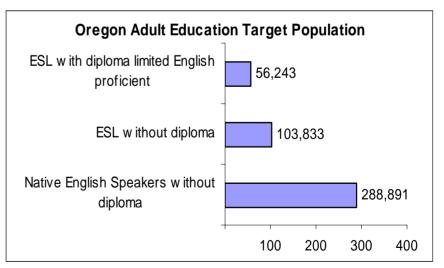
Reading, writing, math, speaking and listening in English, critical thinking and basic computer literacy skills.



Literacy Needs in Oregon

- Approximately 21% of adults in the United States and 17% of adults in Oregon (392,724) possess limited literacy capability.
- 25% of adults with limited literacy capability in Oregon speak English as a second language.
- 32% of adult Oregonians with limited literacy completed 8 or fewer years of schooling.
- 68% of adult Oregonians with limited literacy capability completed 9-12 years of schooling



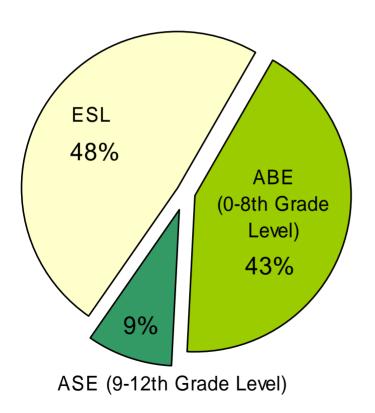


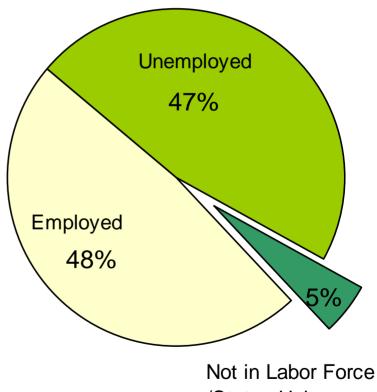
Adult Basic Skills Program Participants

2005-06

Participation by Program

Participants' Labor Force Status



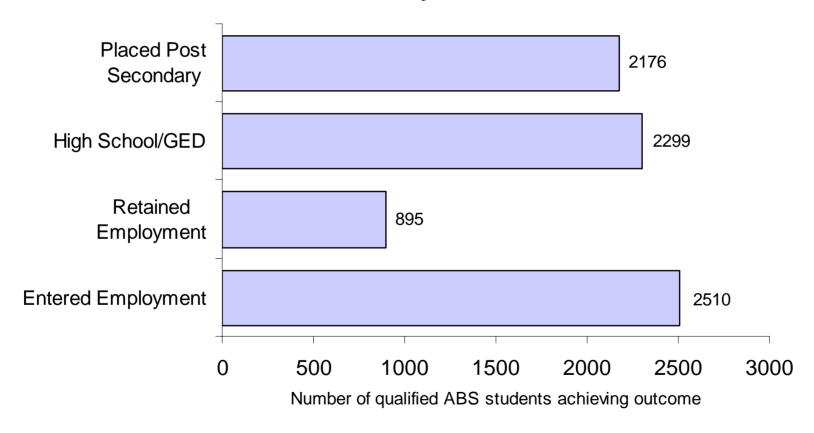


/Status Unknown

^{2.} Are more Oregonians ready for postsecondary education and training?

Adult Basic Skills Programs: Outcomes

Total Outcomes by Exited Students: 2005-2006



Oregon Pathways for Adult Basic Skills (OPABS)

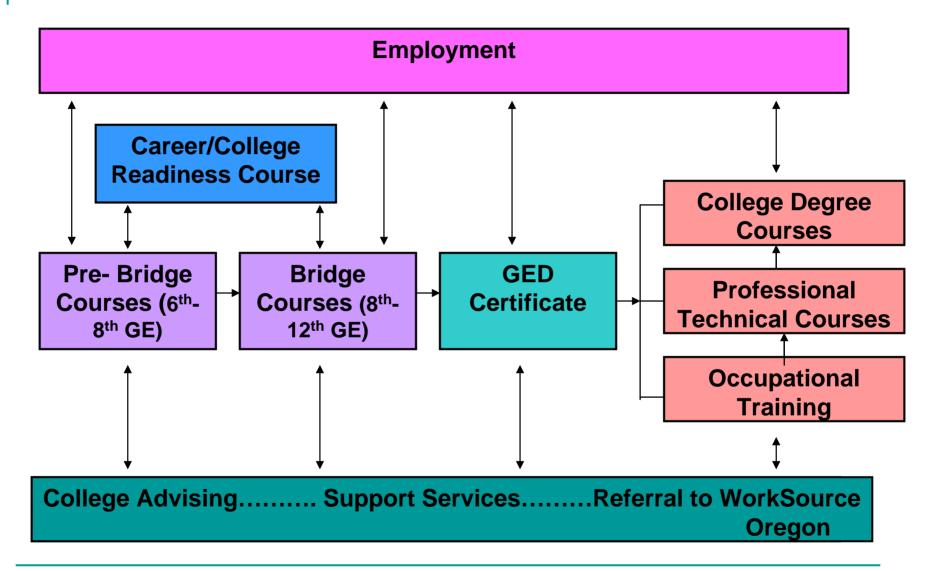
Purpose:

 Develop a process that assists ABS learners to develop pathway plans for entering postsecondary education, training programs, and high demand career areas

Key Characteristics:

- Builds pipeline for learners to enter postsecondary education, training programs, and high-demand career areas
- Initiates a sustainable system change; develops formal connections to postsecondary education and One-Stop Centers
- Develops a set of transferable and replicable courses for statewide and national use

OPABS - Framework



^{2.} Are more Oregonians ready for postsecondary education and training?

Policy Package 104: CCWD Accountability and Education Enterprise Alignment and Support

- CCWD provides an integral connection between the community colleges and between their local and state partners in the educational enterprise and workforce.
- Recent laws and policies have created critical and time sensitive programmatic and operational mandates that the department must meet. The Department's staffing level cannot accommodate the workload required and available funds have been fully leveraged to the extent allowable under both federal and state auditing laws, rules and policies.
- This request is critical to CCWD's ability to continue to provide public stewardship and accountability.
- \$1.4 million Total Funds (9 positions)

	2007-09 Targets		Target Impact			
KPM	2008	2009	2008	2009	Longer-Term	
19: Customer Service	70%	70%	1	4		

Policy Package 105: Career Pathways

- Build capacity for Pathways implementation at each of the 17 community colleges in three areas:
 - Secondary to postsecondary,
 - Pre-college to postsecondary and
 - Increase the number of Oregonians with credentials and certificates/ degrees in occupations that are in local demand.
- \$1.0 million Total Funds

Policy Package 105: Career Pathways

	2007-09 Targets		Target Impact		
KPM	2008	2009	2008	2009	Longer-Term
7: Completion of basic skills/ESL	49.9%	50.9%	0	0	Impact in 2011, with a 1 percentage point increase over 2009 target
12: PT degree/certificate completion	5,156	5,259	0	0	Impact in 2010, with a 1% increase over the 2009 target
13: Associate degree completion	30.3%	30.6%	0	0	Impact 2011, with 1 percentage point increase over 2009 target
14: Student transfers to OUS	15.0%	15.0%	0	0.2	
17: High school participation	22,227	22,338	0	0	Impact in 2010, with a 1% increase over the 2009 target

Tomorrow...

Given Education Matters: How Are Community Colleges and Workforce Development Programs Providing Results?

- 1. Are Oregonians prepared for life, work and careers in Oregon?
- 2. Are more Oregonians ready for postsecondary education and training?
- 3. Is Oregon postsecondary education affordable?
- 4. Do more Oregonians have certificates and degrees?
- 5. Are Oregon's people, communities, employers and economy benefiting?

Community Colleges = Opportunity for Many Oregonians

"Dylan had done well before but high school seemed to be overwhelming. He kept saying he didn't like it. I'd always helped him with homework, but one night he had a language arts assignment I couldn't figure out.

I decided to go back and get my GED and we'd try to do it together. I thought that it would be encouraging and show him it was important to stay in school and do his best.

I thought it would be just kids. But I saw there were other adults trying to do the same thing – just better their lives.

Dylan told me he was proud of me."

Jesse Wimpee, RCC student with son Dylan



