Apparatus or Resources Module: NFIRS-9

Objectives

After completing the Apparatus or Resources Module you will be able to:

- 1. Describe when the Apparatus or Resources Module is to be used.
- 2. Demonstrate how to complete the Apparatus or Resources Module and identify appropriate other modules required, given the scenario of a hypothetical incident.

Table of Contents

Pretest #9 – Apparatus or Resources Module	3
Using the Apparatus or Resources Module	1
Section A: FDID, State, Incident Date, Station, Incident Number, Exposure	1
Section B: Apparatus or Resources, Dates and Times, Sent, Number of People, Apparatus Use, and Actions Taken	4
SUMMARY	7
EXAMPLE: Vehicle Crash	3
EXERCISE SCENARIO 9-1: Structure Fire)
EXERCISE SCENARIO 9-2: Structure Fire	3

Pretest #9 – Apparatus or Resources Module

1. The Basic Module must be completed if the Apparatus or Resources Module is completed.

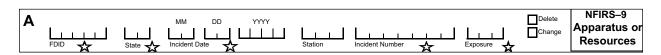
(a) True.

- (b) False.
- 2. The Apparatus or Resources Module is a required NFIRS Module.
 - (a) True.
 - (b) False.
- 3. Resource counts are not needed on the Basic Module if the Apparatus or Resources Module is used.
 - (a) True.
 - (b) False.
- 4. When the Personnel Module is used, the Apparatus or Resources Module can also be used to record information and details about apparatus resources.
 - (a) True.
 - (b) False.
- 5. For paper reporting, all resources can be preprinted on the form(s) and resources sent to the incident are flagged as being sent.
 - (a) True.
 - (b) False.

Using the Apparatus or Resources Module

The Apparatus or Resources Module (NFIRS-9) is an optional module that is used to help manage and track apparatus and resources used on incidents. The Personnel Module (NFIRS-10) should be used when details about apparatus and personnel are needed. Resource counts are not needed on the Basic Module (G1) if either the Apparatus or Resources Module or the Personnel Module is used.

Section A: FDID, State, Incident Date, Station, Incident Number, Exposure




The information in Section A is drawn from Section A of the Basic Module. Use the data in the Basic Module to help you supply the requested information. If you are using an automated system the data need to be entered only once, then they will be transferred automatically into other modules that use the data.

Section B: Apparatus or Resources, Dates and Times, Sent, Number of People, Apparatus Use, and Actions Taken

R	Apparatus or	Dates	and Times		Midnight is 0000	Sent	Number	Apparatus Use 🕁	Actions Taken
	Resources Use codes listed below			me date as A Iodule (Block Year		x	of ☆ People	Check ONE box for each apparatus to indicate its main use at the incident.	List up to 4 actions for each apparatus.
1		Dispatch					1 1	Suppression	
		Arrival			لتتتالب			EMS	
4	Туре	Clear			لتتتالب			└ Other	

In Section B you will document all apparatus responding to the incident; for paper-reporting, if more than nine pieces of apparatus responded to an incident, use additional sheets to record the information about the additional apparatus.

Section B is divided into six blocks. You will fill out all six blocks for each piece of apparatus that you record.



Record information and details about the apparatus and/or resources used at an incident. This information is useful in determining actual apparatus requirements for different types of incidents and for different levels of incident severity as well as tracking times and actions taken by apparatus or resource type.

Enter the type and identification number of each apparatus or resource used at the incident. If more than nine resources or apparatus were used, complete an additional NFIRS-9 module.

Various types are grouped into the following categories:

- Ground Fire Suppression;
- Marine Equipment;
- Heavy Ground Equipment;
- Support Equipment;
- Aircraft; and
- Medical & Rescue.

Please see the codes listed for this data element in the Quick Reference Guide (QRG).

DATES AND TIMES

The second block records the dates and times at which the apparatus was used.

Dates and Times Midnight is 0000							
Check if same date as Alarm date on the Basic Module (Block E1)							
	Month	Day	Year	Hour/Min			
Dispatch							
Arrival				لــــا			
Clear				لتتناك			

Lines are provided to indicate dates and times for Dispatch, Arrival, and Clear. Hours and minutes for all times are recorded in 24-hour time (midnight is 0000).

If the date for any of the times being documented is the same as the alarm date, mark the box indicated.

S	Ε	Ν	T

Sent				
Х				

NOTE: This is for paper reporting only.

It indicates which apparatus was sent on the incident. Fire departments can preprint or preenter apparatus in this module. When an incident occurs, the firefighter completing the module can mark (x) the "Sent" box to indicate which apparatus in the module actually responded.

If the unit was held in quarters, leave the box blank.

Number of ☆ People

The fourth block allows you to record the total number of people responding on the specific piece of apparatus. Enter the number on the line provided. This field is required.

APPARATUS USE

Record the **main** use of the apparatus in the fifth block.

Apparatus Use 🕁							
Check ONE box for each apparatus to indicate its main use at the incident.							
R	Suppression EMS						

Three choices are offered in this section. Only one box should be marked for each piece of equipment. This field is required.

ACTIONS TAKEN

The duties performed at the incident scene by the apparatus or resource personnel.

Actions Taken							
List up to 4 actions for each apparatus.							
	I		L	l			
L	1	I	I	i	I		

Enter up to four actions taken by the specific piece of apparatus or resource at the scene of the incident reporting from most significant to least significant. Specific actions may include extinguishing fires, forcible entry, providing first aid, identifying and analyzing hazardous materials, and transporting the injured. The action may involve simply standing by at an incident for possible service. Be as specific as possible in stating the actions taken.

The codes used for Actions Taken are the same codes used for Actions Taken (Section F) in the Basic Module. Please see the codes listed for that data element in the CRG.

SUMMARY

The Apparatus or Resources Module is used as a local option to identify the apparatus and personnel sent to an incident. If this module is used, it is not necessary to use the Personnel Module.

On the paper form, lines are available to document nine pieces of apparatus and additional sheets can be used. This will document all apparatus that were used to control the incident, alarms, and district.

EXAMPLE: Vehicle Crash

Directions: Read the call information in the example below. Then look at the completed Apparatus or Resources Module form. Look at each section and follow along with the proper use of the information as applicable to the Apparatus or Resources Module.

Engine 231 (three firefighters and one Captain), Rescue Unit 345 (two firefighters and one Lieutenant), and an EMT-Basic Unit 114 (two EMT's) from Department FDID #TR131 (Station 10) are dispatched to 4125 N. Vine Avenue, Taylor, WI 12345, at 1215 hours on April 21, 2000, to an auto wreck – incident #9800789. All units arrive on the scene at 1218 hours.

Engine 231 provides assistance with the extrication and patient loading. The crew also controls traffic.

The male driver is trapped between the steering wheel and seat and must be extricated. Rescue Unit 345 performs the extrication.

The driver is alert and complains of neck pain. It is obvious that he also suffers from a broken arm. He states that no other vehicles were involved and he is traveling alone.

Unit 114 applies a "C" collar to the patient's neck. The crew also splints his broken arm once he is removed from the vehicle. He is transported to the nearest emergency care facility by the fire department BLS Unit at 1235.

Engine 231 and Rescue 345 cleared the incident at 1245 hours. BLS 114 cleared the incident and was available for service at 1330.

NFIRS 5.0 Self-Study Program

A	[T ₁ R ₁ 1 ₃ 1] [₩ ₁ FDID ★ State				9 8 0 cident Num			
B	Apparatus or Resources e codes listed below	Dates	and Times Check if same date as Al the Basic Module (Block I Month Day Year		Sent X	Number of ☆ People	Apparatus Use Check ONE box for each apparatus to indicate its main use at the incident.	Actions Taken List up to 4 actions for each apparatus.
1 ☆		Dispatch Arrival Clear		$\begin{array}{c} 1,2,1,5 \\ 1,2,1,8 \\ 1,2,4,5 \\ 1,2,4,5 \end{array}$	X	0,0,4	 ☑ Suppression ☑ EMS ☑ Other 	[7 ₁ 8] [7₁3] [
2 ☆	ID [R_3_4_5] Type [_7_1]	Dispatch Arrival Clear		1,2,1,5 1,2,1,8 1,2,4,5	X	0,0,3	□ Suppression □ EMS ⊠ Other	
3 ☆		Dispatch Arrival Clear		1,2,1,5 1,2,1,8 1,3,3,0		0,0,2	☐ Suppression☑ EMS☐ Other	3 ₁ 1 3 ₁ 2 3 ₁ 4
₄ ☆		Dispatch Arrival Clear					☐ Suppression☐ EMS☐ Other	
5 ☆		Dispatch Arrival Clear					☐ Suppression☐ EMS☐ Other	
6 ☆		Dispatch Arrival Clear					☐ Suppression☐ EMS☐ Other	
7 ☆	ID L	Dispatch Arrival Clear					Suppression EMS Other	
® ☆	ID L	Dispatch Arrival Clear					Suppression EMS Other	
9 ☆	ID	Dispatch Arrival Clear					☐ Suppression☐ EMS☐ Other	

Apparatus or Resource Type

Ground Fire Suppression

11 Engine 12 Truck or aerial 13 Quint 14 Tanker and pumper combination

16 Brush truck

17 ARFF (aircraft rescue and firefighting)

10 Ground fire suppression, other

Heavy Ground Equipment

21 Dozer or plow

22 Tractor

24 Tanker or tender 20 Heavy ground equipment, other

- Aircraft
- 41 Aircraft: fixed-wing tanker

42 Helitanker

43 Helicopter 40 Aircraft, other

Marine Equipment

51 Fire boat with pump 52 Boat, no pump 50 Marine equipment, other

Support Equipment

61 Breathing apparatus support 62 Light and air unit

60 Support apparatus, other

Medical and Rescue

71 Rescue unit

72 Urban search and rescue unit

73 High-angle rescue unit 75 BLS unit 76 ALS unit

- 70 Medical and rescue unit, other

Other

- 91 Mobile command post 92 Chief officer car 93 HazMat unit
- 94 Type I hand crew
- 95 Type II hand crew 99 Privately owned vehicle

00 Other apparatus/resources

NFIRS-9 Revision 01/01/04

More apparatus? Use additional

sheets.

NN None UU Undetermined

EXERCISE SCENARIO 9-1: Structure Fire

Directions: Read the call information in the exercise below. Use the information provided to complete the Apparatus or Resources Module form. Compare your work to the answers provided on the completed Apparatus or Resources Module form. If your answers are different from the ones provided, read over the Apparatus or Resources Module again.

Engine 422 (three firefighters and one Captain), Engine 425 (two firefighters and one Lieutenant), Truck 42 (three firefighters and one Captain), and D/C 1 from FDID #TR100, Station #6, respond to a structure fire at 1326 Market Street, Eau Claire, WI on June 21, 2002 (Incident #670026). All units were dispatched at 2:39 a.m.

Engine 422 arrives on location at 0241 hours and advances one 1-3/4-inch hoseline to the first floor and attacks the fire. The crew also searches for victims.

D/C Depew arrives at 0242 and establishes command.

Upon their arrival at 0243, the truck company splits into two crews. One crew performs search and rescue, and the other, ventilation. After the fire is knocked down, the company performs salvage and overhaul.

Engine 425 - 0244 arrival - takes a hydrant and supplies Engine 422. They then advance a backup line to the second floor and extinguish the fire that extended to the bedroom.

Engine 422 cleared the scene at 0300 and was available for duty at 0325. Truck 42 was cleared at 0320 and available at 0345. D/C Depew cleared at 0325 and was available at 0326. Engine 425 cleared the scene at 0350 and was available at 0410.

A	MM DD YYYY	ncident Num	IIII ^{iber} ☆	□ Del L □ Cha Exposure ☆	A (
B Apparatus or Resources Use codes listed below	Dates and Times Midnight is 0000 Check if same date as Alarm date on the Basic Module (Block E1) Month Day Year Hour/Min	Sent X	Number of ☆ People	Apparatus Use Check ONE box for each apparatus to indicate its main use at the incident.	Actions Taken List up to 4 actions for each apparatus.
1 ID L	Dispatch 🛛 L			 ☐ Suppression ☐ EMS ☐ Other 	
2 ID	Dispatch			□ Suppression □ EMS □ Other	
3 ID ☆ Type	Dispatch			Suppression EMS Other	
4 ID ☆ Type	Dispatch			□ Suppression □ EMS □ Other	
5 ID	Dispatch			Suppression EMS Other	
6 ID L	Dispatch			☐ Suppression ☐ EMS ☐ Other	
7 ID L	Dispatch			☐ Suppression ☐ EMS ☐ Other	
8 ID L	Dispatch			☐ Suppression ☐ EMS ☐ Other	
9 ID	Dispatch			☐ Suppression☐ EMS☐ Other	
Apparatus or Resource Ground Fire Suppression 11 Engine 12 Truck or aerial 13 Quint 14 Tanker and pumper co 16 Brush truck 17 ARFF (aircraft rescue a 10 Ground fire suppression	41 Aircraft: fixed-wing tanker 42 Helitanker 43 Helicopter 40 Aircraft, other mbination Marine Equipment and firefighting) 51 Fire hoat with nump		73 High-angle 75 BLS unit 76 ALS unit 70 Medical ar Other 91 Mobile con	it rch and rescue unit rescue unit nd rescue unit, other nmand post	More apparatus? Use additional sheets. NN None
Heavy Ground Equipment 21 Dozer or plow 22 Tractor 24 Tanker or tender 20 Heavy ground equipme	Support Equipment 61 Breathing apparatus support 62 Light and air unit		92 Chief office 93 HazMat un 94 Type I han 95 Type II han 99 Privately o 00 Other appa	it d crew nd crew	JU Undetermined NFIRS-9 Revision 01/01/04

NFIRS 5.0 Self-Study Program

A						0026		Annovature en
B	Apparatus or Resources se codes listed below	Dates	and Times Check if same date as Al the Basic Module (Block Month Day Year	Midnight is 0000 larm date on E1) Hour/Min	Sent X	Number of ☆ People	Apparatus Use Check ONE box for each apparatus to indicate its main use at the incident.	Actions Taken List up to 4 actions for each apparatus.
1 ☆	ID <u>E 4 2 2</u> Type <u>1 1</u>	Dispatch Arrival Clear		0,2,3,9 0,2,4,1 0,3,0,0		0,0,4	Suppression EMS Other	
2 ☆	IDD_C_1	Dispatch Arrival Clear		0,2,3,9 0,2,4,2 0,3,2,5		0,0,1	 ☐ Suppression ☐ EMS ☑ Other 	
3 ☆	$\begin{array}{c} \textbf{ID} \begin{bmatrix} 1 \\ 1 \end{bmatrix} \begin{bmatrix} 1 \\ 1 \end{bmatrix} \begin{bmatrix} 1 \\ 2 \end{bmatrix} \\ \begin{array}{c} \textbf{Type} \end{bmatrix} \begin{bmatrix} 1 \\ 2 \end{bmatrix} \\ \end{array}$	Dispatch Arrival Clear		0,2,3,9 0,2,4,3 0,3,2,0		0,0,4	 ☐ Suppression ☐ EMS ☑ Other 	2 ₁ 0 5 ₁ 1
₄ ☆	ID $[, E, 4, 2, 5]$ Type $[1, 1]$	Dispatch Arrival Clear		0,2,3,9 0,2,4,4 0,3,5,0		0,0,3	Suppression EMS Other	7 ₁ 6 1 ₁ 1
5 ☆	ID	Dispatch Arrival Clear	=				Suppression EMS Other	
6 ☆	ID	Dispatch Arrival Clear					☐ Suppression ☐ EMS ☐ Other	
7 ★	ID	Dispatch Arrival Clear					☐ Suppression☐ EMS☐ Other	
® ☆	ID L	Dispatch Arrival Clear					☐ Suppression ☐ EMS ☐ Other	
9 ☆	ID	Dispatch Arrival Clear					Suppression EMS Other	

Apparatus or Resource Type

Ground Fire Suppression

11 Engine

12 Truck or aerial

13 Quint

14 Tanker and pumper combination

16 Brush truck

17 ARFF (aircraft rescue and firefighting)

10 Ground fire suppression, other

Heavy Ground Equipment

- 21 Dozer or plow
- 22 Tractor

24 Tanker or tender 20 Heavy ground equipment, other

Aircraft

41 Aircraft: fixed-wing tanker 42 Helitanker

43 Helicopter 40 Aircraft, other

Marine Equipment

51 Fire boat with pump 52 Boat, no pump 50 Marine equipment, other

Support Equipment

61 Breathing apparatus support 62 Light and air unit

60 Support apparatus, other

Medical and Rescue

- 71 Rescue unit
- 72 Urban search and rescue unit
- 73 High-angle rescue unit 75 BLS unit
- 76 ALS unit
- 70 Medical and rescue unit, other

More apparatus?

Use additional

sheets.

NN None UU Undetermined

NFIRS-9 Revision 01/01/04

Other

- 91 Mobile command post 92 Chief officer car
- 93 HazMat unit
- 94 Type I hand crew
- 95 Type II hand crew 99 Privately owned vehicle
- 00 Other apparatus/resources

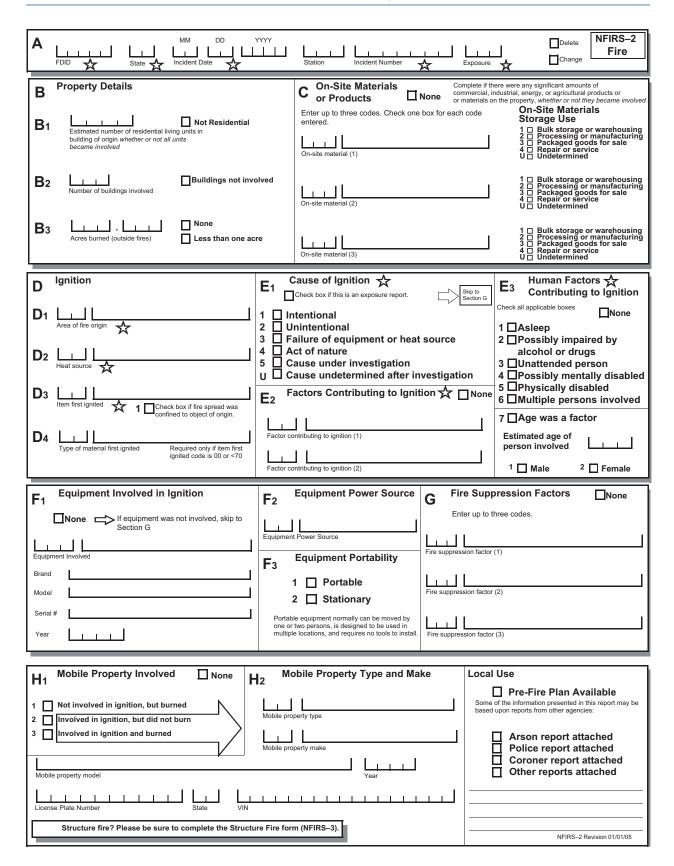
EXERCISE SCENARIO 9-2: Structure Fire

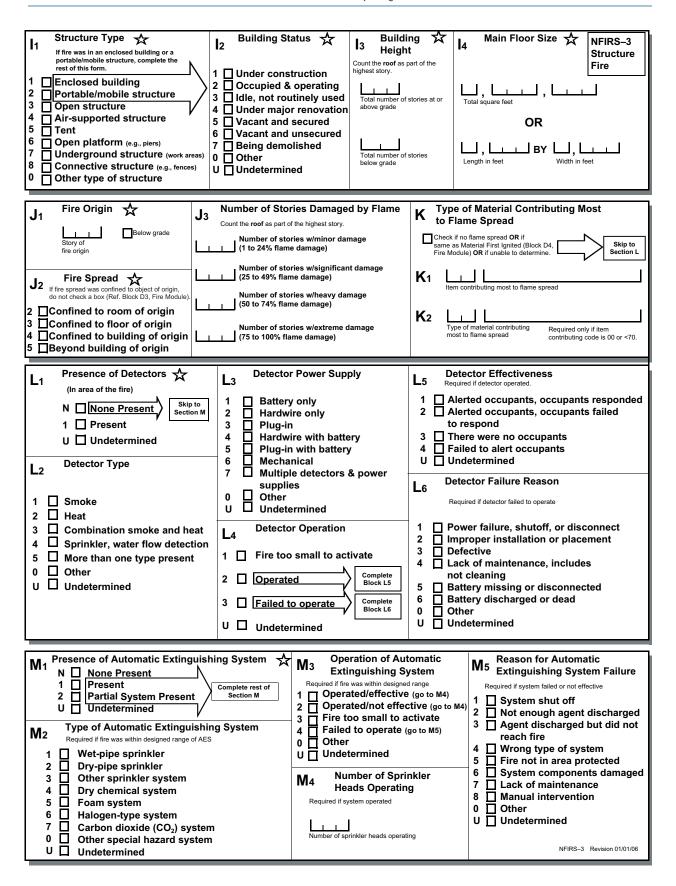
Directions: Read the call information in the exercise below. Use the information provided to complete the entire Apparatus or Resources Module form and other required forms. Compare your work to the answers provided in Appendix A. If your answers are different from the ones provided, read over the Apparatus or Resources Module again.

The Alberta Fire Department (FDID #92188) received a call for a reported house fire at 5 East Cary Street, Brunswick, Virginia 23351, on May 1, 2005. The dispatcher assigned the incident (#5433) to Engine 1, Engine 2, and Truck 1 from Shift A. The units received the alarm at 12:53 p.m. Engine 1 and Truck 1 arrived at the scene at 12:58. Engine 2 arrive at the scene at 1:00 Each unit was staffed with four firefighters. The owner of the single-family dwelling, p.m. Mrs. Christy Gordon (66 years old), said that she was warming her lunch on the stove when the grease from the pan began to burn. The gas stove was a Whirlpool, Model RF330PXVN, Serial Number F925888840, Year 2000. The fire spread from the pan to the curtains. She had fallen asleep upstairs and was alerted when the hardwired smoke detector activated. The flame damage was confined to the kitchen. The 2,000 square feet, two-story home was filled with smoke in the other rooms. She called 911. Crews from Engine 1 and 2 worked to extinguish the fire while the crew from Truck 1 performed salvage and overhaul. The fire was brought under control at 1:25 p.m. There was \$24,000 fire loss to property and \$9,600 content loss. The value of the property was \$161,000 and the content value was \$80,400. All units cleared the scene at 2:40 p.m. FF1 Adam C. Wallner, Badge No. 224, completed the report after returning to Station No. 2. Captain Tonya S. Gordon, Badge No. 105, was the officer in charge. The incident was in Census Tract 501.10, District A12.

A MM DD FDID A State A Incident Date	VYYY Delete Change No Activity NFIRS-1 Basic
	licate that the address for this incident is provided on the Wildland Fire *Alternative Location Specification." Use only for wildland fires. Street or Highway Street Type Suffix Street Type Suffix Street Type Suffix Suffix Street Or Highway Street Type Suffix Suffix Suffix Street Or Highway Street Type Suffix Suffix Street Or Highway Street Or Highway Street Type Suffix Suffix Street Or Highway Street Or Highway
C Incident Type Incident Type D Aid Given or Received 1 Mutual aid received 2 Auto. aid received 3 Mutual aid given 4 Auto. aid given 5 Other aid given	Date. ARRIVAL required, unless canceled or did not arrive Image: Controlled in the structure in
F Actions Taken └_⊥_` └_ Primary Action Taken (1) └_⊥_` △dditional Action Taken (2) └_⊥_` △dditional Action Taken (3)	G1 Resources ☆ G2 Estimated Dollar Losses and Values Check this box and skip this block if an Apparatus or Personnel Module is used. LOSSES: Required for all fires if known. Optional for non-fires. None Suppression
Fire-2	7 Motor oil: from engine or portable container 60 Industrial use supants 8 Paint: from paint cans totaling <55 gallons
J Property Use ☆ □ None Structures 131 □ Church, place of worship 161 □ Restaurant or cafeteria 162 □ Bar/tavern or nightclub 213 □ Elementary school, kindergarten 215 □ High school, junior high 241 □ College, adult education 311 □ Nursing home 331 □ Hospital Outside 124 124 □ Playground or park 655 □ Crops or orchard 669 □ Forest (timberland) 807 □ Outdoor storage area 919 □ Dump or sanitary landfill 931 □ Open land or field	341 Clinic, clinic-type infirmary 342 Doctor/dentist office 341 Prison or jail, not juvenile 341 Prison or jail, not juvenile 341 1- or 2-family dwelling 419 1- or 2-family dwelling 429 Multifamily dwelling 439 Rooming/boarding house 439 Rooming/boarding house 449 Commercial hotel or motel 459 Residential, board and care 464 Dormitory/barracks 519 Food and beverage sales 936 Vacant lot 936 Graded/cared for plot of land 946 Lake, river, stream 951 Railroad right-of-way 960 Other street 961 Highway/divided highway 962 Residential street/driveway

K1 Person/Enti Local Option	ity Involved Image: State of the system Image: State of the system						
Check this box if same address as incident Location (Section B). Then skip the three duplicate address lines.	Image: Mr., Ms., Mrs. Image: Mile Mile Mile Mile Mile Mile Mile Mile						
	olved? Check this box and attach Supplemental Forms (NFIRS–1S) as necessary.						
K2 Owner C Local Option	Same as person involved? Then check this box and skip He rest of this block. Business Name (if applicable) L Mr., Ms., Mrs. First Name MI Last Name J Variable Mr., Ms., Mrs. First Name MI Last Name Suffix J Variable Variable Mil Last Name Suffix Variable						
Remarks:							
Local Option							
	Fire Module Required? Check the box that applies and then complete the Fire Module based on Incident Type, as follows: Buildings 111 Complete Fire & Structure Modules Special structure 112 Complete Fire & Module & Section I, Structure Module Confined 113–118 Basic Module Only Mobile property 120–123 Complete Fire Module Venicle 130–138 Complete Fire Module Venicle 130–138 Complete Fire Module Outside rubbish fire 150–155 Basic Module Only Special outside fire 160 Complete Fire or Wildland Module Special outside fire 160 Complete Fire or Wildland Module Special outside fire 161–163 Complete Fire or Wildland Module Special outside fire 160 Complete Fire or Wildland Module Special outside fire 161–163 Complete Fire or Wildland Module Special outside fire 160 Complete Fire or Wildland Module Special outside fire 160 Complete Fire or Wildland Module Special outside fire 160 Complete Fire or Wildland Module Special outside fire 160 Complete Fire or Wildland Module Special outside fire 160 Complete Fire or Wildland Module Special outside fire 160 Complete Fire or Wildland Module						
More remarks? Check this box and attach Supplemental Forms (NFIRS-1S) as necessary.							
Authorizati Check box if same as Officer in c charge. ➡ □ □ □ □ Member m							





A	MM DD YYYY	ncident Num	IIII ^{iber} ☆	□ Del L □ Cha Exposure ☆	A (
B Apparatus or Resources Use codes listed below	Dates and Times Midnight is 0000 Check if same date as Alarm date on the Basic Module (Block E1) Month Day Year Hour/Min	Sent X	Number of ☆ People	Apparatus Use Check ONE box for each apparatus to indicate its main use at the incident.	Actions Taken List up to 4 actions for each apparatus.
1 ID L	Dispatch 🛛 L			 ☐ Suppression ☐ EMS ☐ Other 	
2 ID	Dispatch			□ Suppression □ EMS □ Other	
3 ID ☆ Type	Dispatch			Suppression EMS Other	
4 ID ☆ Type	Dispatch			□ Suppression □ EMS □ Other	
5 ID	Dispatch			Suppression EMS Other	
6 ID L	Dispatch			☐ Suppression ☐ EMS ☐ Other	
7 ID L	Dispatch			☐ Suppression ☐ EMS ☐ Other	
8 ID L	Dispatch			☐ Suppression ☐ EMS ☐ Other	
9 ID	Dispatch			☐ Suppression☐ EMS☐ Other	
Apparatus or Resource Ground Fire Suppression 11 Engine 12 Truck or aerial 13 Quint 14 Tanker and pumper co 16 Brush truck 17 ARFF (aircraft rescue a 10 Ground fire suppressio	41 Aircraft: fixed-wing tanker 42 Helitanker 43 Helicopter 40 Aircraft, other mbination Marine Equipment and firefighting) 51 Fire hoat with nump		73 High-angle 75 BLS unit 76 ALS unit 70 Medical ar Other 91 Mobile con	it rch and rescue unit rescue unit nd rescue unit, other nmand post	More apparatus? Use additional sheets.
Heavy Ground Equipment 21 Dozer or plow 22 Tractor 24 Tanker or tender 20 Heavy ground equipme	Support Equipment 61 Breathing apparatus support 62 Light and air unit		92 Chief office 93 HazMat un 94 Type I han 95 Type II han 99 Privately o 00 Other appa	it d crew nd crew	JU Undetermined NFIRS-9 Revision 01/01/04