

Statewide Totals

Statewide Totals	Occupied Beds	Medicaid	Medicaid %
AFH Occupancy	Information Not Available	4328	0%
ALF Occupancy	10390	3961	38%
RCF Occupancy	6954	2275	33%

AFH Occupancy includes a combined total of Relative and Commercial Adult Foster Homes

Oregon Department of Human Services

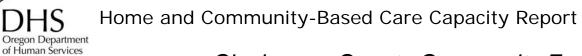
Baker County Community Facilities

	Facility Count	Available Units/Beds	Occupied Units/Beds	Medicaid as a percentage of occupancy
Assisted Living Facilities	2	94	93	53
Residential Care Facilities	2	39	32	53
Adult Foster Homes	No report fr	om County		
In-Home Care				
Home Care Workers	Workers 68	Clients 58		
Relative Foster Homes	Homes 11	Clients 13		



Benton County Community Facilities

	Facility Count	Available Units/Beds	Occupied Units/Beds	Medicaid as a percentage of occupancy
Assisted Living Facilities	5	299	275	17
Residential Care Facilities	3	153	120	19
Adult Foster Homes	No report fro	om County		
In-Home Care Home Care Workers Relative Foster Homes	Workers 101 Homes 9	Clients 91 Clients 10		



Clackamas County Community Facilities

	Facility Count	Available Units/Beds	Occupied Units/Beds	Medicaid as a percentage of occupancy
Assisted Living Facilities	23	1337	1247	34
Residential Care Facilities	30	1098	837	21
Adult Foster Homes	149	757	690	27%
In-Home Care Home Care Workers	Workers 1137 Homes	Clients 972 Clients		
Relative Foster Homes	94	102		



Clatsop County Community Facilities

	Facility Count	Available Units/Beds	Occupied Units/Beds	Medicaid as a percentage of occupancy
Assisted Living Facilities	5	257	245	33
Residential Care Facilities	1	40	30	50
Adult Foster Homes	19	88	64	42%
In-Home Care Home Care Workers	Workers 110 Homes	Clients 89 Clients		
Relative Foster Homes	7	7		



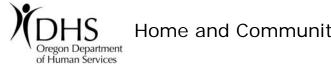
Columbia County Community Facilities

	Facility Count	Available Units/Beds	Occupied Units/Beds	Medicaid as a percentage of occupancy
Assisted Living Facilities	4	183	182	45
Residential Care Facilities	2	38	33	58
Adult Foster Homes	No report fr	om County		
In-Home Care Home Care Workers Relative Foster Homes	Workers 90 Homes 10	Clients 71 Clients 10		



Coos County Community Facilities

	Facility Count	Available Units/Beds	Occupied Units/Beds	Medicaid as a percentage of occupancy
Assisted Living Facilities	3	179	182	37
Residential Care Facilities	6	187	149	51
Adult Foster Homes	No report fr	om County		
In-Home Care Home Care Workers Relative Foster Homes	Workers 632 Homes 50	Clients 584 Clients 52		



Crook County Community Facilities

	Facility Count	Available Units/Beds	Occupied Units/Beds	Medicaid as a percentage of occupancy
Assisted Living Facilities	2	77	61	35
Residential Care Facilities	1	15	14	64
Adult Foster Homes	No report fr	om County		
In-Home Care Home Care Workers Relative Foster Homes	Workers 93 Homes 11	Clients 74 Clients 11		



Curry County Community Facilities

	Facility Count	Available Units/Beds	Occupied Units/Beds	Medicaid as a percentage of occupancy
Assisted Living Facilities	2	79	68	44
Residential Care Facilities	3	92	78	58
Adult Foster Homes	No report fro	om County		
In-Home Care Home Care Workers Relative Foster Homes	Workers 122 Homes 10	Clients 158 Clients 10		



Deschutes County Community Facilities

	Facility Count	Available Units/Beds	Occupied Units/Beds	Medicaid as a percentage of occupancy
Assisted Living Facilities	8	413	357	33
Residential Care Facilities	9	278	195	30
Adult Foster Homes	No report fr	rom County		
In-Home Care Home Care Workers Relative Foster Homes	Workers 336 Homes 48	Clients 255 Clients 48		



Douglas County Community Facilities

	Facility Count	Available Units/Beds	Occupied Units/Beds	Medicaid as a percentage of occupancy
Assisted Living Facilities	5	238	229	42
Residential Care Facilities	7	251	219	52
Adult Foster Homes	No report fro	om County		
In-Home Care Home Care Workers Relative Foster Homes	Workers 612 Homes 46	Clients 558 Clients 46		
	40	40		



Gilliam County Community Facilities

	Facility Count	Available Units/Beds	Occupied Units/Beds	Medicaid as a percentage of occupancy
Assisted Living Facilities	1	29	26	31
Residential Care Facilities	0	0	0	0
Adult Foster Homes	No report fr	om County		
In-Home Care Home Care Workers Relative Foster Homes	Workers 12 Homes 0	Clients 9 Clients 0		



Grant County Community Facilities

	Facility Count	Available Units/Beds	Occupied Units/Beds	Medicaid as a percentage of occupancy
Assisted Living Facilities	1	35	28	29
Residential Care Facilities	1	28	22	41
Adult Foster Homes	3	10	6	50%
In-Home Care Home Care Workers	Workers 40 Homes	Clients 30 Clients		
Relative Foster Homes	1	1		



Harney County Community Facillities

	Facility Count	Available Units/Beds	Occupied Units/Beds	Medicaid as a percentage of occupancy
Assisted Living Facilities	1	40	35	20
Residential Care Facilities	1	15	15	60
Adult Foster Homes	No report fro	om County		
In-Home Care Home Care Workers Relative Foster Homes	Workers 36 Homes 5	Clients 28 Clients 5		



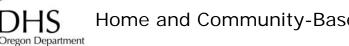
Hood River County Community Facilities

	Facility Count	Available Units/Beds	Occupied Units/Beds	Medicaid as a percentage of occupancy
Assisted Living Facilities	3	117	115	32
Residential Care Facilities	2	39	31	29
Adult Foster Homes	No report from County			
In-Home Care Home Care Workers Relative Foster Homes	Workers 31 Homes 3	Clients 22 Clients 3		



Jackson County Community Facilities

	Facility Count	Available Units/Beds	Occupied Units/Beds	Medicaid as a percentage of occupancy
Assisted Living Facilities	11	585	542	46
Residential Care Facilities	16	457	391	21
Adult Foster Homes	No report fro	om County		
In-Home Care Home Care Workers Relative Foster Homes	Workers 501 Homes 60	Clients 439 Clients 60		



of Human Services

Home and Community-Based Care Capacity Report

Jefferson County Community Facilities

	Facility Count	Available Units/Beds	Occupied Units/Beds	Medicaid as a percentage of occupancy
Assisted Living Facilities	3	96	64	33
Residential Care Facilities	2	31	15	67
Adult Foster Homes	No report from County			
In-Home Care Home Care Workers Relative Foster Homes	Workers 61 Homes 7	Clients 51 Clients 7		



Josephine County Community Facilities

	Facility Count	Available Units/Beds	Occupied Units/Beds	Medicaid as a percentage of occupancy
Assisted Living Facilities	5	315	302	51
Residential Care Facilities	6	190	167	41
Adult Foster Homes	No report fro	om County		
In-Home Care Home Care Workers Relative Foster Homes	Workers 612 Homes 43	Clients 546 Clients 45		



Klamath County Community Facilities

	Facility Count	Available Units/Beds	Occupied Units/Beds	Medicaid as a percentage of occupancy
Assisted Living Facilities	3	160	156	51
Residential Care Facilities	4	98	87	23
Adult Foster Homes	No report fro	om County		
In-Home Care Home Care Workers Relative Foster Homes	Workers 249 Homes 33	Clients 228 Clients 34		

Oregon Department of Human Services

Lake County Community Facilities

	Facility Count	Available Units/Beds	Occupied Units/Beds	Medicaid as a percentage of occupancy
Assisted Living Facilities	0	0	0	0
Residential Care Facilities	0	0	0	0
Adult Foster Homes	No report from County			
In-Home Care Home Care Workers Relative Foster Homes	Workers 27 Homes 3	Clients 16 Clients 3		



Lane County Community Facilities

	Facility Count	Available Units/Beds	Occupied Units/Beds	Medicaid as a percentage of occupancy
Assisted Living Facilities	12	791	700	29
Residential Care Facilities	21	1019	919	39
Adult Foster Homes	108	483	450	52%
In-Home Care Home Care Workers Relative Foster Homes	Workers 967 Homes 101	Clients 897 Clients 102		

Oregon Department of Human Services

Lincoln County Community Facilities

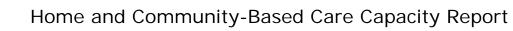
	Facility Count	Available Units/Beds	Occupied Units/Beds	Medicaid as a percentage of occupancy
Assisted Living Facilities	5	238	216	46
Residential Care Facilities	1	17	17	41
Adult Foster Homes	No report from County			
In-Home Care Home Care Workers Relative Foster Homes	Workers 498 Homes 46	Clients 411 Clients 46		



Oregon Department of Human Services

Linn County Community Facilities

	Facility Count	Available Units/Beds	Occupied Units/Beds	Medicaid as a percentage of occupancy
Assisted Living Facilities	7	449	404	35
Residential Care Facilities	5	130	111	39
Adult Foster Homes	No report fr	om County		
In-Home Care Home Care Workers Relative Foster Homes	Workers 553 Homes 71	Clients 526 Clients 72		



Oregon Department of Human Services

Malheur County Community Facilities

	Facility Count	Available Units/Beds	Occupied Units/Beds	Medicaid as a percentage of occupancy
Assisted Living Facilities	4	137	113	36
Residential Care Facilities	4	120	86	43
Adult Foster Homes	No report fr	om County		
In-Home Care Home Care Workers Relative Foster Homes	Workers 139 Homes 10	Clients 108 Clients 11		



Marion County Community Facilities

	Facility Count	Available Units/Beds	Occupied Units/Beds	Medicaid as a percentage of occupancy
Assisted Living Facilities	16	788	775	39
Residential Care Facilities	19	878	725	29
Adult Foster Homes	130	598	491	56%
In-Home Care Home Care Workers Relative Foster Homes	Workers 1096 Homes 164	Clients 1033 Clients 170		



Morrow County Community Facilities

	Facility Count	Available Units/Beds	Occupied Units/Beds	Medicaid as a percentage of occupancy
Assisted Living Facilities	1	16	16	38
Residential Care Facilities	0	0	0	0
Adult Foster Homes	No report fro	om County		
In-Home Care Home Care Workers Relative Foster Homes	Workers 37 Homes 13	Clients 29 Clients 14		



Multnomah County Community Facilities

	Facility Count	Available Units/Beds	Occupied Units/Beds	Medicaid as a percentage of occupancy
Assisted Living Facilities	20	1520	1388	26
Residential Care Facilities	45	1746	1356	39
Adult Foster Homes	No report fro	om County		
In-Home Care Home Care Workers	Workers 2971 Homes	Clients 2767 Clients		
Relative Foster Homes	360	392		



of Human Services

Home and Community-Based Care Capacity Report

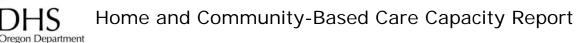
Polk County Community Facilities

	Facility Count	Available Units/Beds	Occupied Units/Beds	Medicaid as a percentage of occupancy
Assisted Living Facilities	3	176	170	43
Residential Care Facilities	6	238	197	39
Adult Foster Homes	14	62	49	73%
In-Home Care Home Care Workers	Workers 218 Homes	Clients 198 Clients		
Relative Foster Homes	28	31		



Sherman County Community Facilities

	Facility Count	Available Units/Beds	Occupied Units/Beds	Medicaid as a percentage of occupancy
Assisted Living Facilities	0	0	0	0
Residential Care Facilities	0	0	0	0
Adult Foster Homes	No report from County			
In-Home Care Home Care Workers Relative Foster Homes	Workers 11 Homes 8	Clients 8 Clients 8		



of Human Services

Tillamook County Community Facilities

	Facility Count	Available Units/Beds	Occupied Units/Beds	Medicaid as a percentage of occupancy
Assisted Living Facilities	3	128	128	42
Residential Care Facilities	0	0	0	0
Adult Foster Homes	8	33	29	45%
In-Home Care Home Care Workers	Workers 131 Homes	Clients 101 Clients		
Relative Foster Homes	40	41		

Oregon Department of Human Services

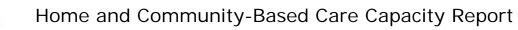
Umatilla County Community Facilities

	Facility Count	Available Units/Beds	Occupied Units/Beds	Medicaid as a percentage of occupancy
Assisted Living Facilities	6	286	286	58
Residential Care Facilities	5	146	101	52
Adult Foster Homes	No report fr	om County		
In-Home Care Home Care Workers Relative Foster Homes	Workers 414 Homes 10	Clients 402 Clients 10		



Union County Community Facilities

	Facility Count	Available Units/Beds	Occupied Units/Beds	Medicaid as a percentage of occupancy
Assisted Living Facilities	2	110	88	48
Residential Care Facilities	2	45	41	63
Adult Foster Homes	No report fro	om County		
In-Home Care Home Care Workers	Workers 121 Homes	Clients 105 Clients		
Relative Foster Homes	4	4		



Oregon Department of Human Services

Wallowa County Community Facilities

	Facility Count	Available Units/Beds	Occupied Units/Beds	Medicaid as a percentage of occupancy
Assisted Living Facilities	1	30	32	57
Residential Care Facilities	0	0	0	0
Adult Foster Homes	No report fr	om County		
In-Home Care Home Care Workers Relative Foster Homes	Workers 31 Homes 13	Clients 28 Clients 13		



Wasco County Community Facilities

	Facility Count	Available Units/Beds	Occupied Units/Beds	Medicaid as a percentage of occupancy
Assisted Living Facilities	3	129	111	32
Residential Care Facilities	2	30	25	40
Adult Foster Homes	No report fro	om County		
In-Home Care Home Care Workers Relative Foster Homes	Workers 106 Homes 13	Clients 99 Clients 13		



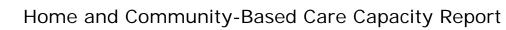
Washington County Community Facilities

	Facility Count	Available Units/Beds	Occupied Units/Beds	Medicaid as a percentage of occupancy
Assisted Living Facilities	20	1398	1394	30
Residential Care Facilities	17	852	721	26
Adult Foster Homes	242	1164	990	32%
In-Home Care Home Care Workers	Workers 703 Homes	Clients 646 Clients		
Relative Foster Homes	201	215		



Wheeler County Community Facilities

	Facility Count	Available Units/Beds	Occupied Units/Beds	Medicaid as a percentage of occupancy
Assisted Living Facilities	0	0	0	0
Residential Care Facilities	1	34	19	5
Adult Foster Homes	No report from County			
In-Home Care Home Care Workers Relative Foster Homes	Workers 4 Homes 0	Clients 5 Clients 0		



Oregon Department of Human Services

Yamhill County Community Facilities

	Facility Count	Available Units/Beds	Occupied Units/Beds	Medicaid as a percentage of occupancy
Assisted Living Facillities	7	345	362	49
Residential Care Facilities	9	242	201	41
Adult Foster Homes	19	90	72	67%
In-Home Care Home Care Workers	Workers 161 Homes	Clients 141 Clients		
Relative Foster Homes	32	32		