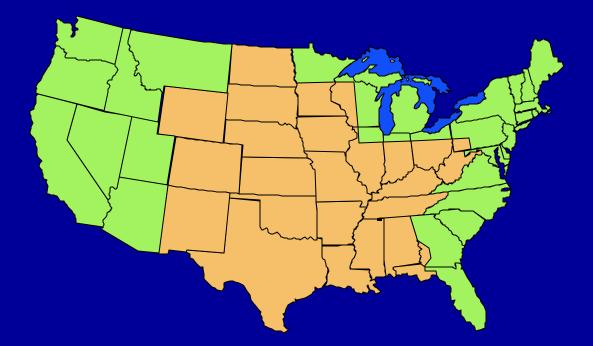
U.S. Coast Guard, Eighth District Presentation

MMS Gulf of Mexico SAFE Awards Houston, TX

CAPT Daniel F Ryan II 11 April 2002

### Eighth Coast Guard District Personnel



\*2,854 Active Duty CG members assigned to district units \* 186 Civilian CG Employees in district

- \* 309 Mobilized CG Reservists assigned to district units
- \* 5,977 CG Auxiliary members in 3 regions

MSO Pittsburgh MSO Huntington MSO Louisville MSO Paducah

**MSO New Orleans** 

**MSO Morgan City** 

**MSO Mobile** 

MSO St Louis MSO Memphis MSO Houston-Galveston MSO Port Arthur MSO Corpus Christi

# **Twelve Marine Safety Offices**



Air Station New Orleans 5 - HH-65As

Air Station Houston <u>4 - HH-65As</u>

# Three Air Stations (plus 1)

**Aviation Training Center** 

Mobile

3 - HU-25As

Air Station Corpus Christi 3 - HU-25A/Ds 3 - HH-65As



### **District Comparison**

	Groups	MSOs	AIRSTAs	STAs	Cutters	ANT Teams	AUX Regions	Top 40 Ports
ATLANTIC AREA								
D1	6	5	1	25	28	10	2	2
D5	6	4	2	23	21	9	2	5
D7	5	6	4	20	34	10	1	4
D8	7	12 (4)	3 (1)	15	42	15	3	17
D9	5	8	2	32	10	9	3	5
LANTAREA TOTALS:	29	35	13	115	135	53	11	33
PACIFIC AREA								
D11	4	3	5	13	16	4	2	3
D13	5	2	3	12	15	4	1	3
D14	1	3	1	2	10	1	1	0
D17	0	3	2	2	14	1	1	1
PACAREA TOTALS:	10	11	11	29	55	10	5	7

#### **Offshore Assets**

Oil and Natural Gas Production
 Louisiana Offshore Oil Port (LOOP)
 Lightering Zones
 Fishing
 Other Marine Resources



Designated Lightering Zones and Prohibited Areas 3

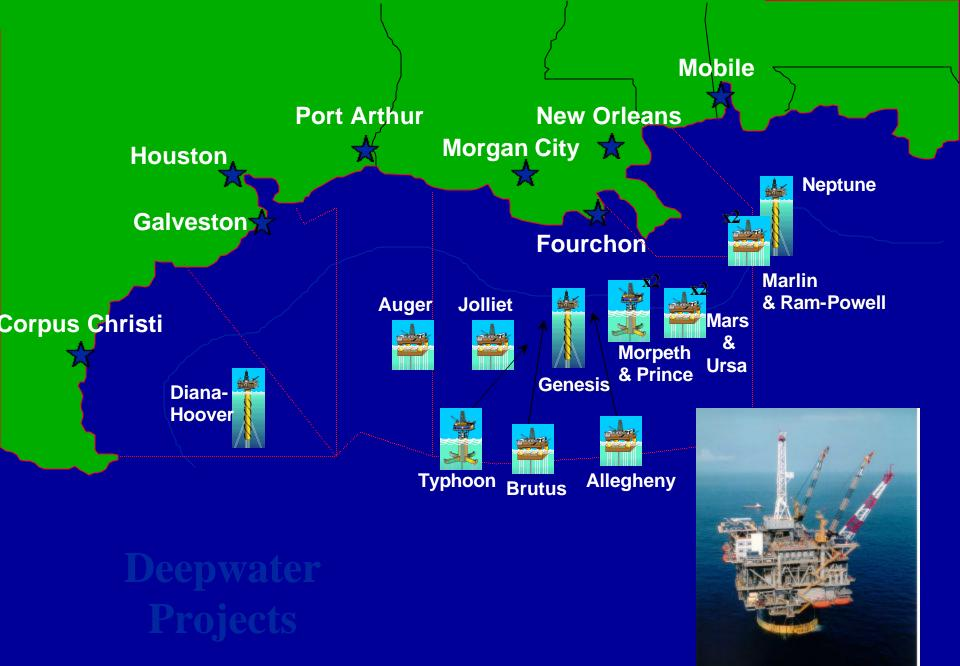


#### rohibited Areas 30% of Nation's Crude Oil

# **Offshore Oil Industry**



- > 6,500 oil & gas wells
- >> 4,500 platforms
- > 172 mobile offshore drilling units
- > 340 million barrels crude oil
- > 4.7 trillion cu ft natural gas
- > 12 deepwater production platforms



## **Coastal Facilities**

- >Busiest Port in the World New Orleans
- >Highest Concentration of Petrochemical Plants
- >12 of the Top 15 US Ports by Tonnage Handled
- **>>2 Strategic Military Ports**
- Strategic Petroleum Reserve
- >1200 Miles of ICW
- ≫6 MSOs/4 MSUs
- >4 Groups

#### U.S. Ports Ranked By Cargo Tons Handled Year 2000

$\blacktriangleright$	Port of South LA	217.7	$\blacktriangleright$	Mobile	54.1
$\blacktriangleright$	Houston	191.4	$\blacktriangleright$	Pittsburgh	53.9
$\rightarrow$	<b>New York, NY/NJ</b> New Orleans	138.6	≻	Los Angeles 48.1	
	90.7		$\blacktriangleright$	Valdez	48.0
$\blacktriangleright$	Corpus Christi	83.1	$\blacktriangleright$	Tampa	46.4
	Beaumont	82.6	$\blacktriangleright$	Philadelphia	
$\blacktriangleright$	Huntington	76.8		43.8	
$\blacktriangleright$	Long Beach		$\blacktriangleright$	Norfolk	42.3
	70.1		$\gg$	<b>Duluth-Superior</b>	41.6
	Baton Rouge		$\blacktriangleright$	Baltimore	40.8
	65.6		$\blacktriangleright$	Portland, OR	
$\blacktriangleright$	Texas City	61.5		34.3	
$\blacktriangleright$	Plaquemines		$\gg$	St Louis	33.3
	59.9		$\blacktriangleright$	Freeport, TX30.9	
$\blacktriangleright$	Lake Charles	55.5			


#### Typical Distribution of HIV Arrrivals 12 of 21 HIVs to D8 Ports as of 082211Z FEB 02



# Large Petrochemical Plant



# **High Density Population Area**



# Expanding Cruise Ship Destination



#### Western Rivers

>10,300 Miles of Rivers
>6 MSOs
>3 Groups
>3 of the Top 25 Ports by Tonnage Handled
> Approximately 50% of Nations ATON

# **Inland Refinery**



# **Inland Chemical Plant**





## Megatons to Megawatts

HIN'S FEED



# **Potential Threats**

- HIVs (Coastal and Inland)
- High Density Population Areas
- Chemical Industries
- Petroleum and LNG Industries
- Offshore Production Assets
- > Passenger Vessels
- Strategic Ports of Embarkation
- Locks, Dams, Levees, Old River Control Structure, & Choke Points
- Symbolic Structures

# **District Unique Concerns**

- ➢ Floods, High Water, & Ice
- > No SAR/LE Capability on Rivers
- Major PetroChem Facilities
- Inland (ICW & Rivers) Towing Industry (COPH)
- ≫ 391 Tier 1 Assets

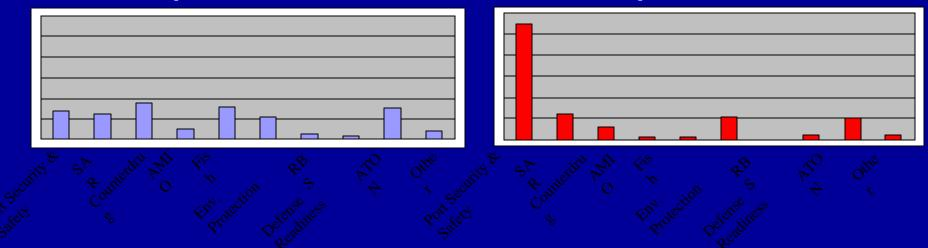
"Port Security" Statutory Authorities

Long history of providing port security ➤Espionage Act of 1917 ➤ Magnuson Act of 1950 ➢Ports and Waterways Safety Act 1972 Maritime and Port Security Act of 1986

### **Relative Mission Resources**

#### **September 10, 2001**

#### September 24, 2001



## Post September 11<sup>th</sup> Actions

- Training & Re-arming MSOs & Western Rivers Groups
- Mobilized Reservists up to 716, now 309
- Increased use of the Auxiliary
- Increased presence on the waterfront
- Major Cutter(s) in GOM
- Marine Security & Safety Team
- > Obtained additional PS/WMD training
- > Re-defined mission priorities

- District Homeland Security Staff established (also G-MP)
- >> Planning & Organization by Sector
- > CO's Conference to obtain field input
- Increased intelligence sharing & liaison
- >> Obtained secure comms
- Evaluating staffing, organization, mission priorities

# Can you assist CG?

- Articulate the Quality and Importance of CG Effort in Port and Waterways Security to White House and the Hill
- Be Aware of the CG Budget, No Cuts Now!
- Support for Fast Tracking Rulemaking that May Impact Your "Economics" but Improve Security
- Engage District 8 & MSOs to Help Define Your Security Risks and How to Address Them







