



- Introduction
- (b)(2) Process, Base Case Definition, Implementation
- CVP Operations with (b)(2) Actions
- (b)(2) Accounting
- EWA Assets
- CVP/SWP Operations with EWA Actions
- EWA Accounting
- Questions

(b)(2) Process

- B2IT (b)(2) Interagency Team
 - Members USBR, USFWS, NOAA Fisheries, DWR and DFG
 - Met weekly or bi-weekly as needed to review CVP operations, produce forecasts of operations, review (b)(2) daily accounting and resolve issues at a technical level.
- Forecasts produced monthly with (b)(1) and (b)(2) action placeholders.
- Hypothetical daily operation created using actual hydrology.
- Daily accounting done by a comparison of the hypothetical base operations to actual operations (not including EWA or water augmentation tools). Both operations usually include water acquisition to keep them (b)(2) neutral.

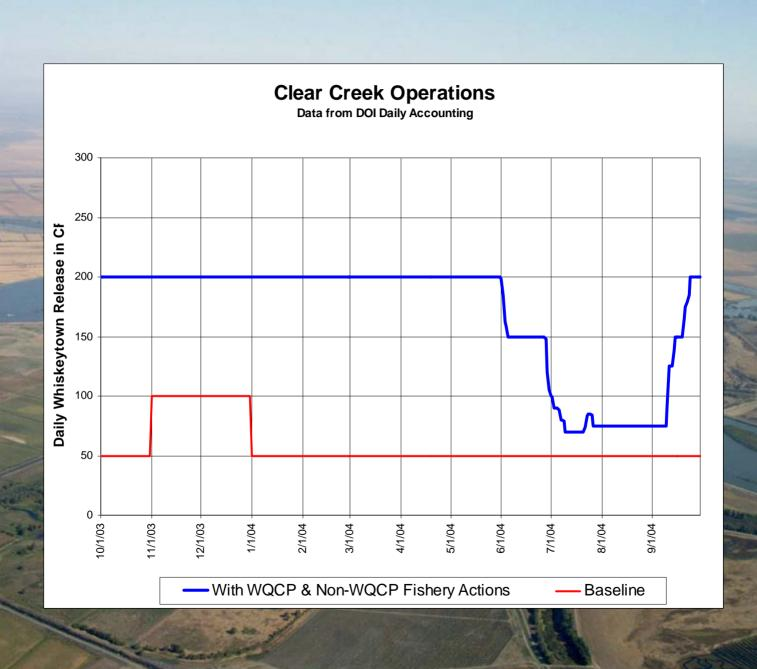
Base Case Definition

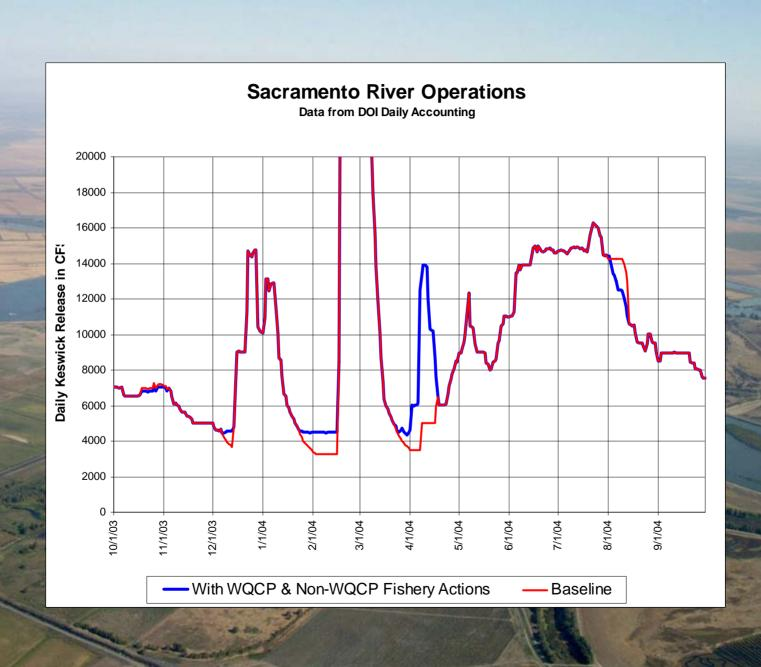
- Upper Sacramento
 - 1992 Winter Run Biological Opinion (Temperature Operations) & WR 90-5.
 - COE Flood Control Requirements.
- Clear Creek
 - 1960 MOA with CDFG
- Trinity River
 - December 2000 Trinity ROD (647,000 AF)
- American River
 - "Modified D-893"
 - COE Flood Control Requirements with SAFCA enhancements.
- Stanislaus River
 - 1987 Instream Flow Agreement & D-1422
 - COE Flood Control Requirements.
- Delta
 - D-1485
 - 1986 COA

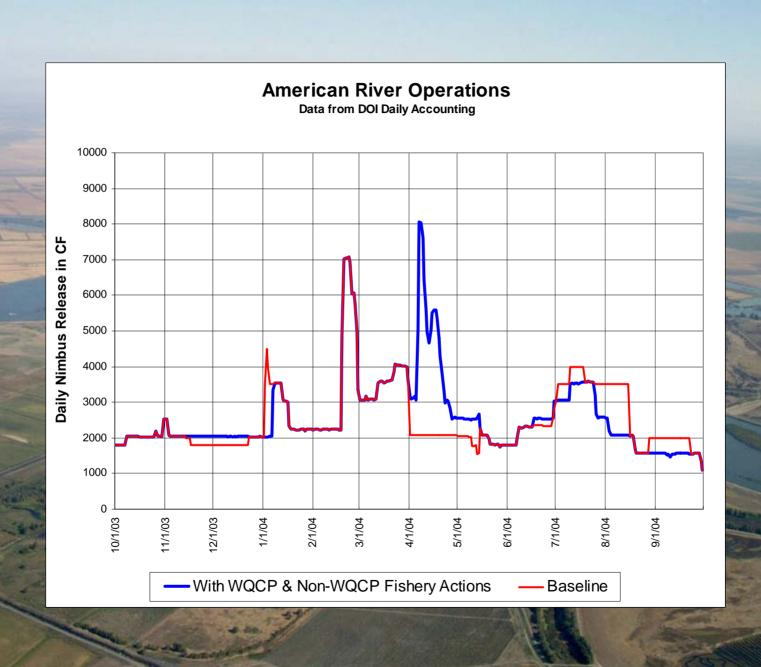
Implementation

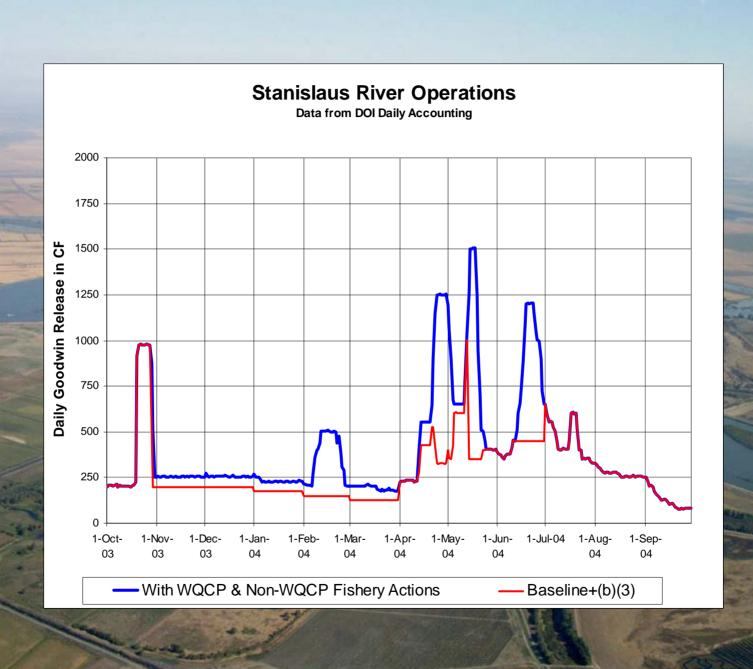
- May 2003 DOI (b)(2) Decision.
- As clarified by December 2003 Interior Guidance Memo and January 2004 Appellate Court ruling.
- No (b)(2) banking this year.
- Continued use of (b)(1) re-operation.
- Integration of EWA and (b)(2) operations.

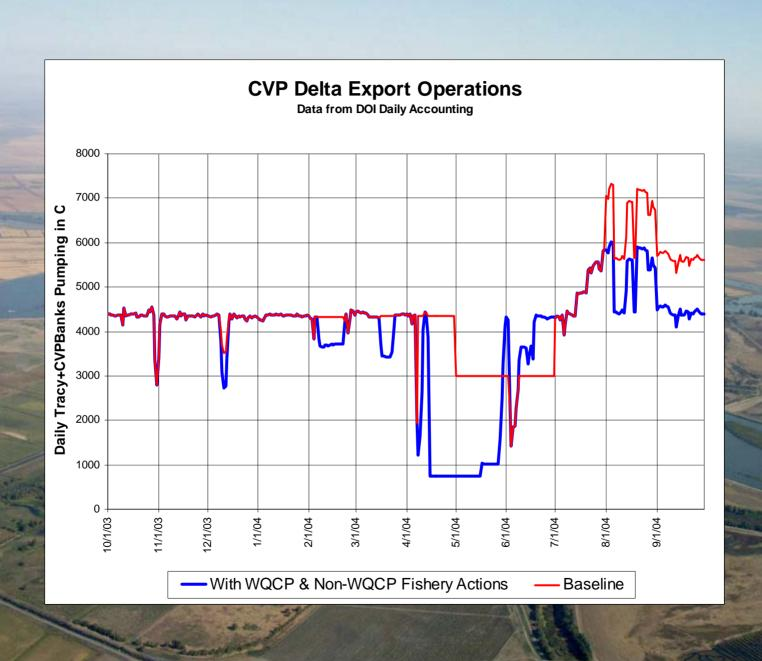














(b)(2) Calculation

• Release Metric: Oct 1 – Sep 30

Daily increase in release with (b)(2) operations vs base operations. Re-operation between northern CVP reservoirs is excluded from the accounting.

Delta Metric: Oct 1 – Sep 30

Daily reduction in CVP exports with (b)(2) operations vs base operations. Re-operation between days at a facility with no foreseeable impacts is excluded.

Final (b)(2) Accounting Water Year 2004

	Oct	Nov	Dec	Jan	Feb	Mar	Apr	Мау	Jun	Jul	Aug	Sep	Tot
Release Metric (Oct 1-Sep 30)	6.6	15.7	27.4	22.5	60.1	22.2	333.4	47.5	20.5	.4	.8	5.2	562.3
Export Metric (Oct 1-Sep 30)	0	0	5.8	0	19.8	14.4	130.8	669	0	0	0	0	237.7
Total (b)(2) Expenditures	6.6	15.7	33.2	22.5	79.9	36.6	464.2	114.4	20.1	.4	.8	5.2	800.0