

Imputation of Missing Blood Alcohol Concentration (BAC) Data in the Fatality Analysis Reporting System (FARS)

Joe Carra, Director National Center for Statistics and Analysis National Highway Traffic Safety Administration







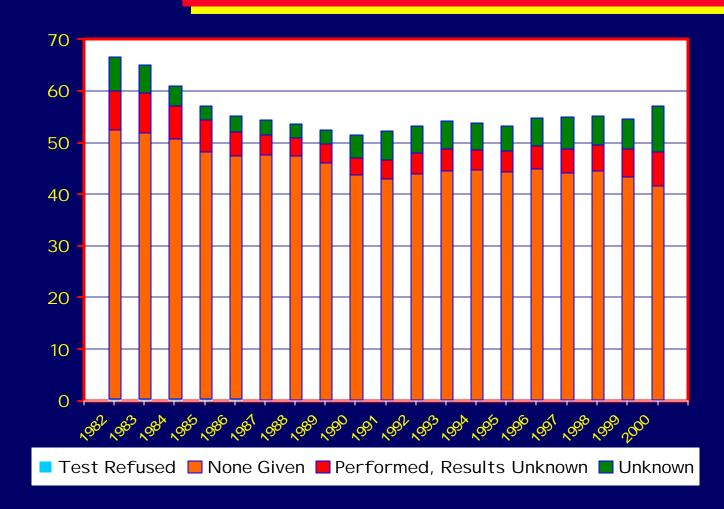
- Why we Need to Impute
- Overview of Current Method
- Why a Change is Needed
- Introduce New Method
- A Look at Implications



The Problem: Missing BAC Values









Effect of Missing BACs



- Present National Statistics on Alcohol Related Crashes Based on All Cases
 - Imputing missing BAC provides a way to evaluate extent of alcohol involvement in <u>all</u> fatal crashes
- Invalid inferences can be drawn on alcoholrelated crash characteristics if based only on known BACs



Imputation ...



- □ A Procedure Used to Adjust Survey Data or Estimates for Missing Response items
 - An accepted process, commonly used by most statistical organizations
 - Has a strong basis in statistical theory

- □ Makes Use of ...
 - Data and characteristics of complete responses
 - Known characteristics of responses with missing items



Imputation ...



- □ Is A Constantly Evolving Science
 - Improving with advances in computational power and statistical techniques

- ☐ At NHTSA A Progression..
 - From various forms of "Hot-Decking"
 - Through a two-category discriminant analysis
 - To the current method of three-category discriminant analysis



Why Change Imputation Methodology?



- Ongoing Effort to Improve Methodology
 - To be current with the State of the Art in Statistical Techniques of Imputation
- Introduction of Current Method was Accompanied by Calls to Evaluate Alternative Methods
- Current Method Limits Analysis



Another Reason to Change...

National Center for Statistics & Analysis



- " Legislative changes created new data needs
 - .08 BAC established as definition of intoxication
 - NHTSA has no way to estimate Alcohol Involvement at .08 and above with the current method

" New method can meet changing needs



Multiple Imputation is the New Method that...

National Center for Statistics & Analysis



- " Is Based on State of the Art Statistical Theory and Practice
 - Procedure has been Peer Reviewed
 - Published in leading Professional Journals

" Creates "a" BAC Value for Each Missing Response I tem



Users of Multiple Imputation

National Center for Statistics & Analysis



" Federal Agencies

- National Center for Health Statistics
- National Center for Education Statistics
- Bureau of the Census
- Federal Reserve Board
- Social Security Administration

* Private Industry

- Pharmaceutical companies' submissions to Food and Drug Administration



New Method - Description

National Center for Statistics & Analysis



Uses FARS Variables That Are Important Predictors of BAC

To

Create BAC Distributions Based

on Reported BACs

From Which

Ten Separate Values for Each

Missing BAC are Selected

That Are

Combined into One Estimate

when doing Analyses



Comparison of Estimates



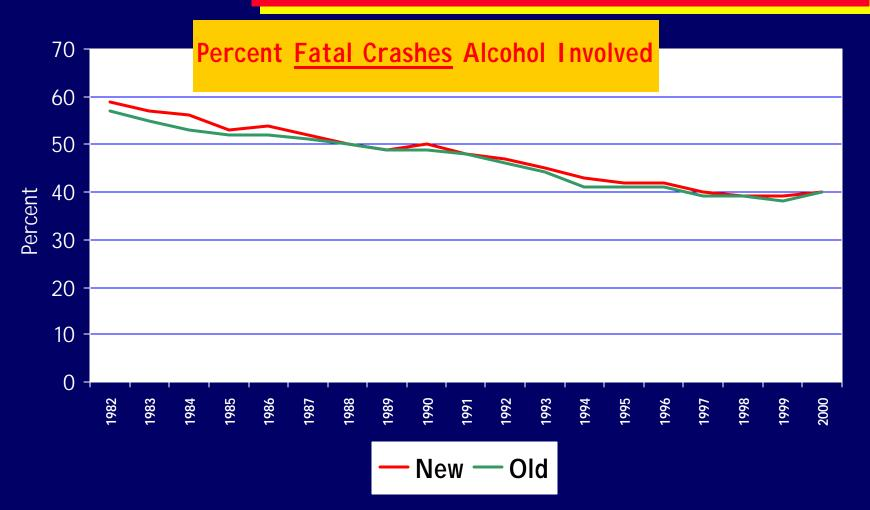
Year	Fatalities	Estimate of Persons killed in Alcohol Related Crashes, by Imputation Method			
		Fatalities in alcohol- related crashes ¹		Percentage of all fatalities	
		Old Method	New Method	Old Method	New Method
1998	41,501	16,020	16,284	38.6	39.2
1999	41,717	15,976	16,192	38.3	38.8
2000	41,821	16,653	16,792	39.8	40.1

¹ Crashes where at least one driver or nonoccupant had a BAC of 0.01 g/dl or greater (alcohol-related crashes)



Comparison of Estimates of Alcohol Involvement (.01+), FARS 1982-2000

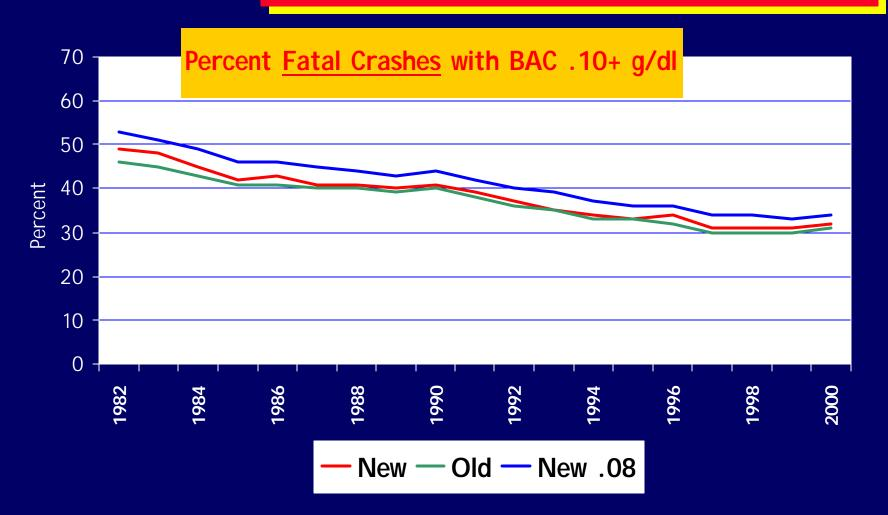






Comparison of Estimates of Alcohol Intoxication (.10+), FARS 1982-99

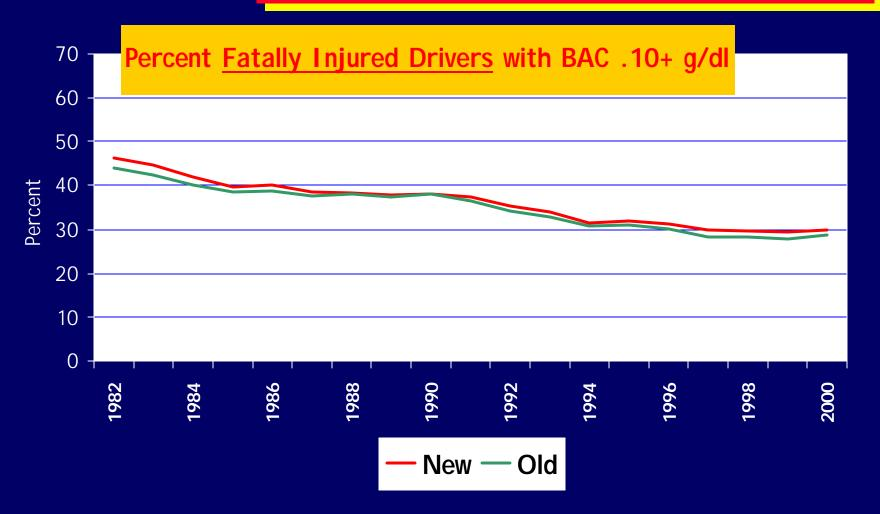






Comparison of Estimates of Fatal, Intoxicated Drivers, FARS 1982-99







New Method - Other Advantages



- Estimates for Any Defined Category Possible
 - Including the important 0.08+ category
- Permits Use of Entire Dataset in Analysis and Modeling
 - Not possible under current methodology
- * Permits Estimation of Error Due to Imputation
 - Not possible under current methodology

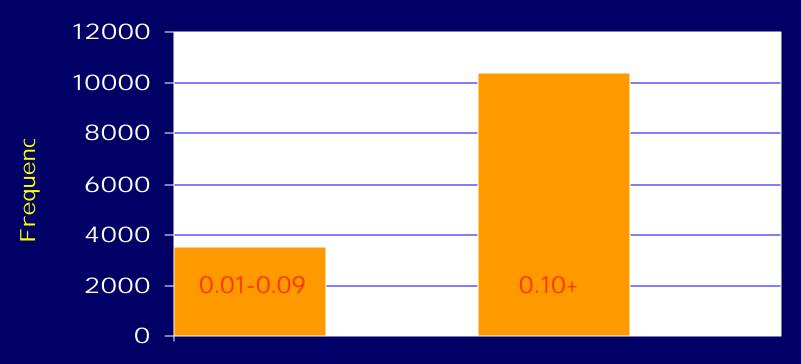


Old Method

National Center for Statistics & Analysis



Distributions of BAC for Drivers Involved in Fatal Crashes (excluding BAC=0), FARS 2000



BAC (g/dl)

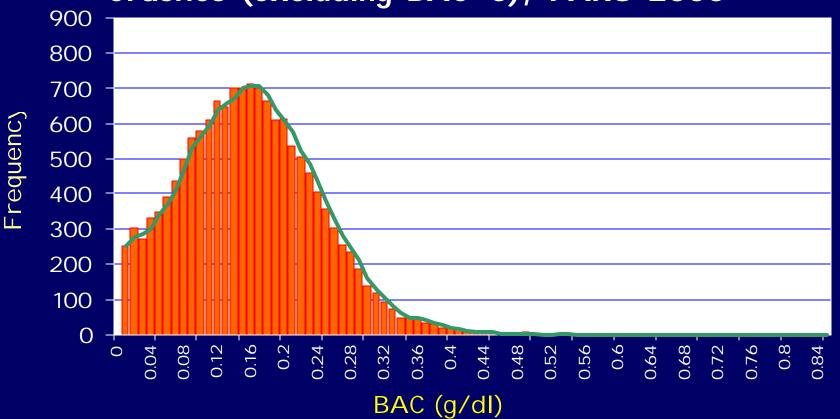


New Method - Advantages

National Center for Statistics & Analysis



Distributions of BAC for Drivers Involved in Fatal Crashes (excluding BAC=0), FARS 2000



18



Implications of Making Change: State Estimates



- " Will Change State Alcohol Estimates
 - Varies by frequency of missing BACs
 - More Missing BACs Implies
 Greater Potential for a Change
 - -- in either direction --



New Methodology - Implementation



- " Use Current Method for 2000 Early
 Assessment, Fact Sheets / Annual Report
- Recalculate 1982 -2000 Estimates using New Methodology
- Issue Report Comparing Results with those for Current Method
- " Use Exclusively in 2001
 - Early Assessment
 - Fact Sheets / Annual Report



Questions?