Cruise Report, TN179C (TN179 Leg 3)

Eastern Bering Sea, 12-28 May 2005

Participants:

Rachael Cartwright **AFSC** Jay Clark **AFSC** Bill Floering **PMEL** Tony Jenkins **PMEL** David Kachel **PMEL** Kathy Mier **AFSC** Peter Proctor **PMEL** Sigrid Salo **PMEL**

FOCI cruise TN179C was a CTD and bongo survey in the eastern Bering Sea. The cruise was funded by NOAA NPCREP (North Pacific Climate Regime and Ecosystem Productivity). It was the first survey in what we hope will be a three-year program to study the effect of ice on productivity in the Bering Sea.

Figure 1 displays the CTD stations occupied during the cruise. We did bongo net tows on every other station of the cross-shelf lines and every third station of a transect down the 70-m contour. You may notice from the 70m transect plots that we were estimating the position of the 70m contour from sparse data, and will have to correct the position of some of the stations in future cruises.

This cruise report will include preliminary plots of the physical data from the ship's SeaChest salinity and temperature measurements and transect plots of temperature, salinity, density, fluorescence and oxygen concentration. However, since the samples from the bongo tows have not been counted, we won't present biological data, except for the brief observation that there was significant phytoplankton in all the tows, but we didn't see large numbers of zooplankton.

Ice covered the northeastern part of the region during the cruise, and we were therefore not able to get to the eastern end of line SL (St. Lawrence), which was proposed to have stations to roughly the 30m contour. We had also planned to occupy a transect in Bristol Bay if time allowed. However, the extra time needed to navigate in the ice around St. Matthew Island, the decision to search for a missing mooring near St. Matthew Island, and a storm that cancelled operations for 30 hours meant that we did not have time for the line.

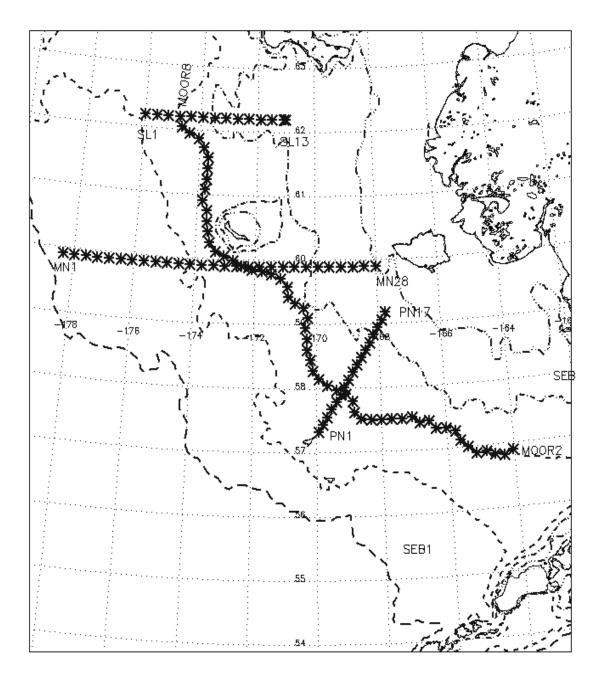


Figure 1: Location of CTD and bongo stations for the cruise. Transect names are SL (St. Lawrence), MN (St. Matthew-Nunivak), PN (St. Paul-Nunivak) and 70m (the 70 m contour)

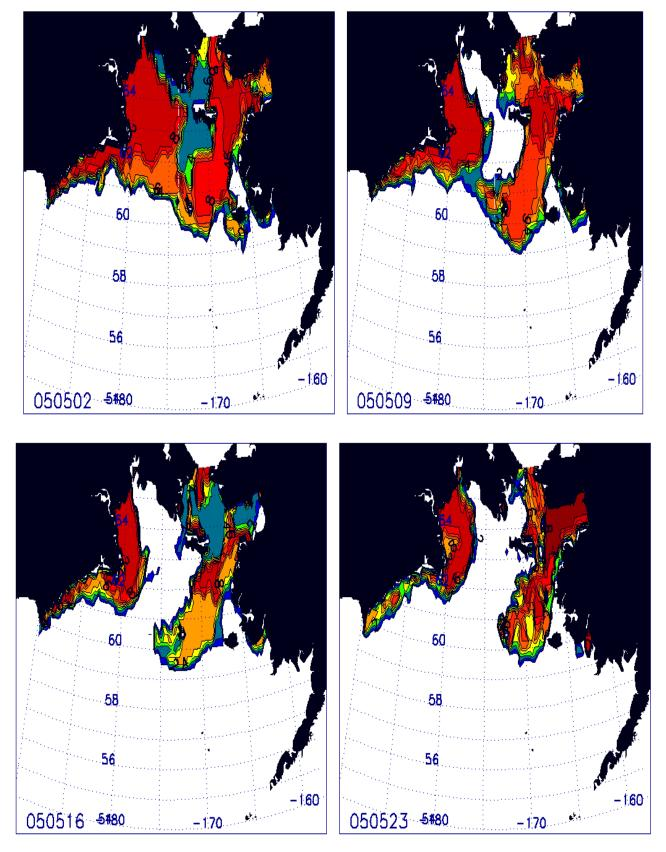


Figure 2: Ice concentration (from the National Ice Center) for May 2, 9, 16, and 23. This year, the ice melted first in the central part of the Bering Sea; this is not always the pattern. We were in the northern Bering during the time shown in the bottom two plots.

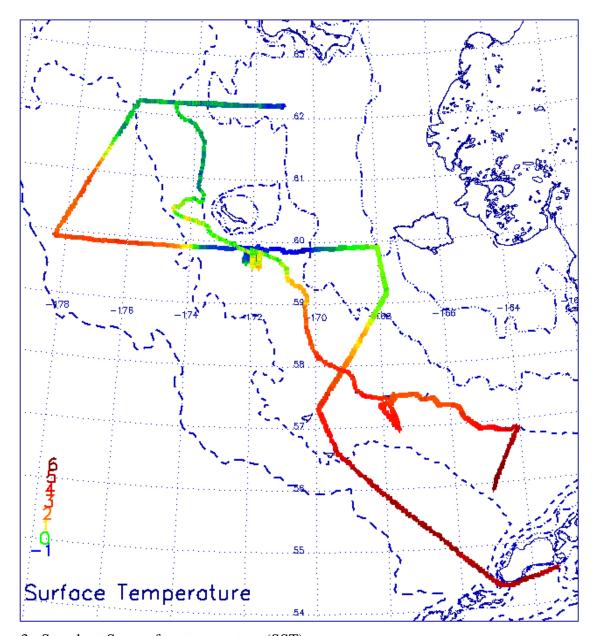


Figure 3: Sea-chest Sea-surface temperature (SST)

The highest SST values, 5.5 to 6C, were in the southern part of the Bering. Water was near the freezing point near the ice by St. Matthew Island and at the east end of line SL. The ice had already cleared in a zone west of 174W but east of about 178W and SST there was relatively high. The excursion you see in the cruise track to the west of St. Matthew was caused by ice too dense for the Thompson to make its way through. Note that the ice was melting there, since the SST is not at the freezing point. The diversions south of St. Matthew Island were made while searching for a missing mooring, and the departure from the 70m line near 57.5N, 168W was made while waiting out a storm.

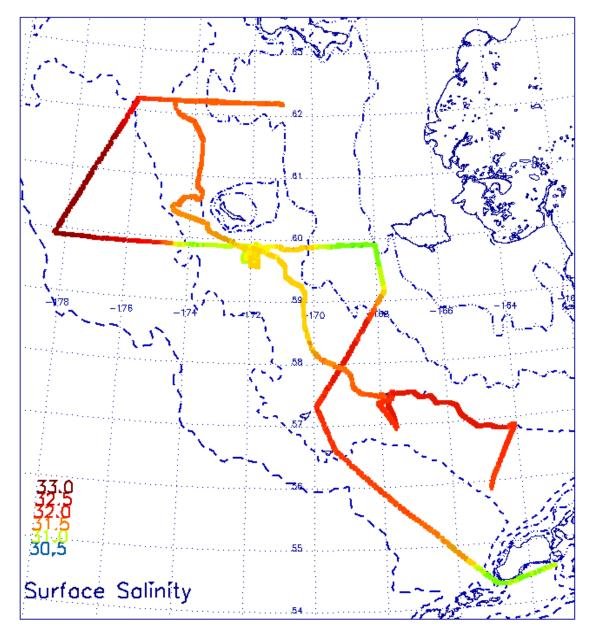


Figure 4: Sea-chest Salinity

Surface salinity varied from 31 to near 33 psu. It was highest in the deep water at the west end of line MN, and lowest near the ice by St. Matthew Island and near Nunivak Island, where ice had been melting. However, it was not as low in the region just west of St. Matthew Island, where ice was also melting.

The next pages show the transects of temperature, salinity, density, and fluorometer (volts) with oxygen lines overplotted on the fluorometer contours.

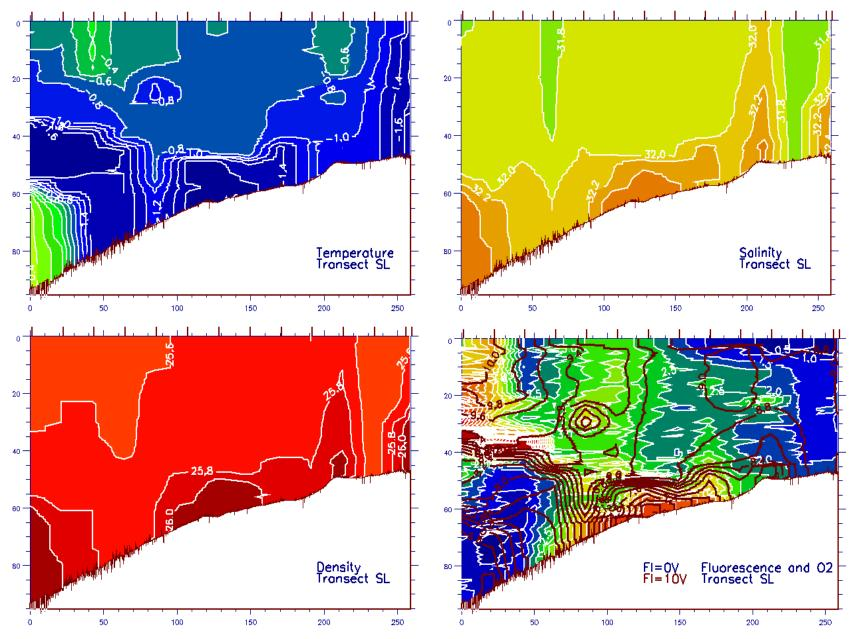


Figure 5: Transect SL, the northernmost transect. The red lines above the plot show station locations. In the fourth plot, oxygen concentration is plotted as red lines on the fluorescence contours.

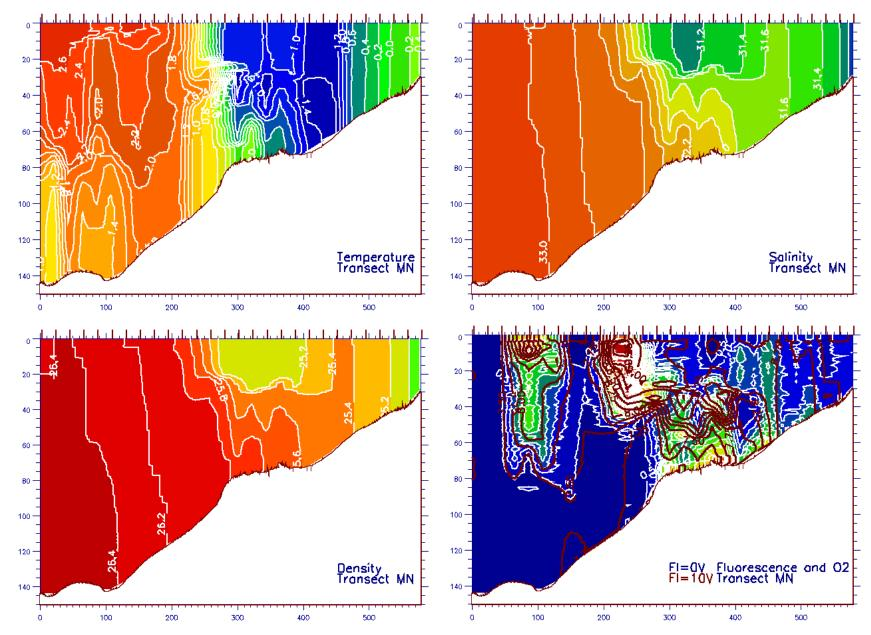


Figure 6: Transect MN (St. Matthew-Nunivak)

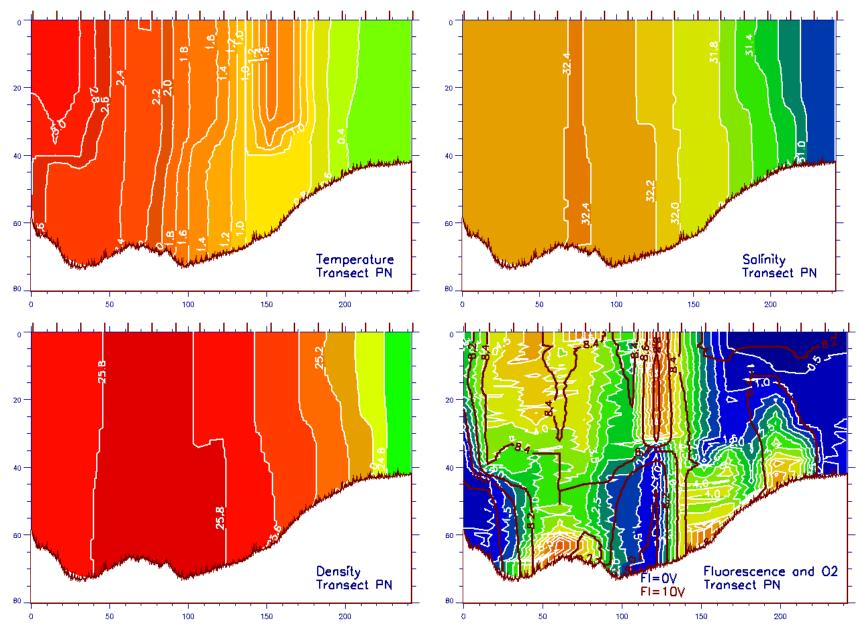


Figure 7: Transect PN (St. Paul-Nunivak)

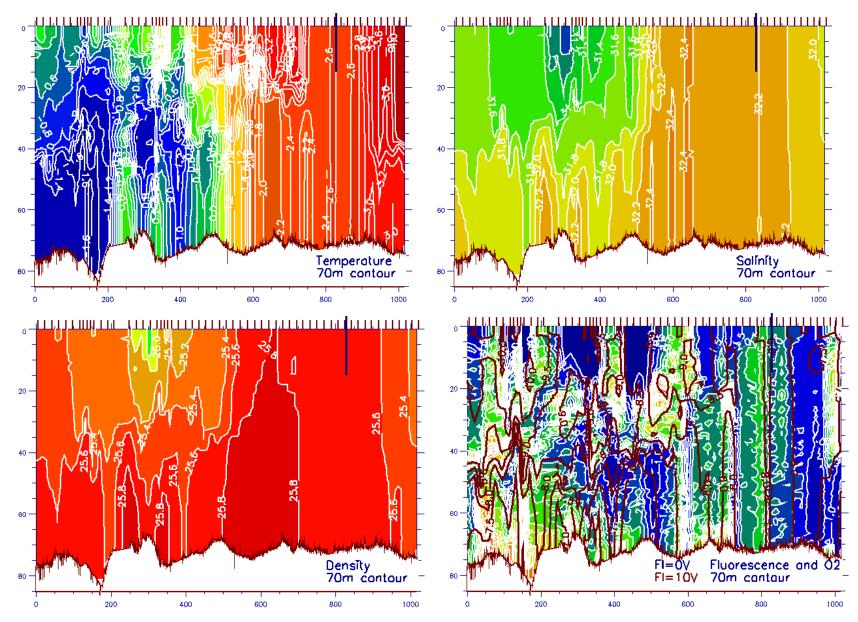


Figure 8 70-m contour. The vertical blue line near 800km marks the position where there was a 30-hour halt in operations because of a storm

The structure seen in the transects is due to 1) the effect of ice and the length of time that has elapsed since ice was last over the area and 2) different advection and mixing in shallower and deeper areas. The southern area (line PN and the southern end of the 70m contour) was well-mixed compared to the northern areas, where ice had been present in the past week or 10 days, and compared to the deeper areas. There, the greater depth inhibits mixing while the greater bottom slope promotes advection of water from farther south.

Shallower casts often had the highest fluorescence near the bottom. An interesting progression is seen at transects MN and less strikingly at SL and PN. There, the stations in the deepest water had a lobe of high chlorophyll in the upper water column, with the highest bulls-eye just over the station where the bottom slope increased. These upper-layer maxima were associated with high oxygen values. However, just inshore of this station, the highest fluorescence, associated with low oxygen values, occurred near the bottom.

Acknowledgements: We would like to thank the officers and crewmembers of R/V *Thomas G. Thompson* for their hard work and can-do attitude. Even though they didn't arrange the weather as well as they did for Leg 1, they did everything they could to make the cruise a success.

Table: Station Positions. CTDs were done at all stations, and bongos were done as indicated.

PN1	May	16	2005	02:04:14	57.323	169.922	59	Bongo
PN2	May	16	2005	04:01:00	57.439	169.786	67	
PN3	May	16	2005	05:23:42	57.554	169.650	73	Bongo
PN4	May	16	2005	07:06:03	57.670	169.514	72	
PN5	May	16	2005	08:23:00	57.785	169.379	68	Bongo
PN6	May	16	2005	10:05:21	57.901	169.243	68	
PN7	May	16	2005	11:27:50	58.016	169.106	71	Bongo
PN8	May	16	2005	13:15:05	58.132	168.971	72	
PN9	May	16	2005	14:39:26	58.248	168.836	70	Bongo
PN10	May	16	2005	16:39:37	58.363	168.700	67	
PN11	May	16	2005	18:06:27	58.479	168.564	64	Bongo
PN12	May	16	2005	19:46:15	58.594	168.429	57	
PN13	May	16	2005	21:01:14	58.710	168.293	51	Bongo
PN14	May	16	2005	22:52:52	58.825	168.157	48	
PN15	May	17	2005	00:06:54	58.941	168.021	44	Bongo
PN16	May		2005	01:38:00	59.056	167.886	43	
PN17	May	17	2005	02:55:03	59.172	167.750	42	Bongo
MN28	May		2005	07:39:14	59.900	168.000	31	
MN27	May			09:14:23	59.900	168.383	39	
MN26	May			10:51:25	59.900	168.767	42	
MN25	May			12:50:14	59.900	169.150	47	Bongo
MN24	May			15:06:27	59.900	169.533	51	
MN23	May			16:42:33	59.900	169.917	56	Bongo
MN22	May		2005	18:36:30	59.900	170.301	63	- 5-
MN21	May			20:17:22	59.856	170.694	69	Bongo
MN20	May		2005	22:18:30	59.900	171.068	72	5 -
MN19	May			23:43:02	59.900	171.450	73	Bongo
MN18	May			02:11:36	59.900	171.832	73	201130
MN17	May		2005	12:39:02	59.900	172.217	76	Bongo
MN16	May		2005	15:18:13	59.900	172.600	77	201130
MN15	May		2005	16:49:38	59.900	172.983	78	Bongo
MN14	May		2005	18:38:34	59.900	173.367	86	201190
MN13	May		2005	20:05:32	59.900	173.751	105	Bongo
MN12	May		2005	22:01:43	59.900	174.133	106	201130
MN11	May		2005	23:34:12	59.900	174.517	112	Bongo
MN10	May			01:33:57	59.900	174.900	118	201190
MN09	May			03:12:26	59.900	175.283	123	Bongo
MN08	May			04:45:22	59.900	175.667	129	201190
MN07	May			06:17:04	59.900	176.050	138	Bongo
MN06				08:17:37	59.900	176.434	143	201190
MN05				09:54:59	59.900	176.817	140	Bongo
MN04	_			12:05:07	59.900	177.200	138	Dongo
MN03				13:49:54	59.900	177.583	140	Bongo
MN02				16:05:58	59.900	177.967	145	Dongo
MN01				17:49:18	59.900	178.350	144	Bongo
SL01	_			07:23:34	62.200	175.974	102	Bongo
SL02				09:22:55	62.200	175.571	89	Dongo
SL02	_			10:59:52	62.200	175.158	83	Bongo
SL03	-			13:07:52	62.200	174.750	78	Doilgo
SL05				14:44:58	62.200	174.730	71	Bongo
SL05				16:49:19	62.200	173.932	66	201190
SL00	_			18:17:58	62.200	173.532	63	Bongo
SL07				20:16:03	62.200	173.324	61	Doilgo
SL00				21:42:26	62.200	173.117	58	Bongo
	r.ay	20	2000	(04.400	± / 2 . / UO	50	Porrag

```
SL10
         May 20 2005 23:32:36
                                  62.200
                                          172.300
                                                     56
         May 21 2005 01:01:02
SL11
                                  62.200
                                          171.891
                                                     50
                                                         Bongo
SL12
         May 21 2005 02:43:15
                                  62.200
                                          171.483
                                                     49
SL13
         May 21 2005 04:07:45
                                  62.200
                                          171.074
                                                     47
                                                         Bongo
SLEND
         May 21 2005 05:05:02
                                  62.194
                                          170.998
                                                     48
70M01
         May 21 2005 14:05:52
                                  62.200
                                          174.750
                                                     77
70M02
         May 21 2005 15:29:26
                                  62.036
                                          174.666
                                                     77
                                                         Bongo
                                          174.377
70M03
         May 21 2005 17:14:58
                                  61.943
                                                     77
70M04
         May 21 2005 18:36:24
                                  61.878
                                          174.043
                                                     75
70M05
         May 21 2005 19:59:55
                                  61.737
                                          173.858
                                                     74
                                                         Bongo
70M06
         May 21 2005 21:40:31
                                  61.585
                                          173.700
                                                     74
70M07
         May 21 2005 23:01:59
                                  61.414
                                          173.700
                                                     77
70M07A
         May 21 2005 23:58:10
                                  61.329
                                          173.706
                                                     77
70M08
         May 22 2005 00:49:59
                                  61.244
                                          173.713
                                                     76
                                                         Bongo
70M08A
         May 22 2005 02:17:01
                                  61.160
                                          173.741
                                                     78
70M09
         May 22 2005 03:09:08
                                  61.076
                                          173.769
                                                     80
70M10
         May 22 2005 04:32:35
                                  60.908
                                          173.818
                                                     86
70M11
         May 22 2005 07:16:58
                                  60.758
                                          173.663
                                                     76
                                                         Bongo
70M12
         May 22 2005 08:49:53
                                  60.628
                                          173.648
                                                     72
70M13
         May 22 2005 17:35:32
                                  60.256
                                          173.522
                                                     71
70m14
         Could not get to site: too much ice
                                                     73
70M15
         May 22 2005 19:55:23
                                  60.117
                                          173.328
70M16
         May 22 2005 21:13:20
                                  60.051
                                                     69
                                          173.029
70M17
         May 22 2005 22:32:21
                                  59.985
                                          172.723
                                                     69
                                                         Bongo
         May 23 2005 00:16:20
70M18
                                  59.905
                                          172.422
                                                     76
70M18A
         May 23 2005 01:08:16
                                  59.875
                                          172.264
                                                     77
70M19
         May 23 2005 02:18:40
                                  59.846
                                          172.104
                                                     77
70M19A
         May 23 2005 03:16:51
                                  59.838
                                          171.937
                                                     76
         May 23 2005 04:06:19
70M20
                                  59.830
                                          171.769
                                                     75
                                                         Bongo
70M21
         May 23 2005 15:57:34
                                  59.781
                                          171.450
                                                     75
         May 23 2005 17:29:24
70M22
                                  59.719
                                          171.139
                                                     74
         May 23 2005 18:59:06
                                  59.598
                                          170.917
                                                     73
70M23
                                                         Bongo
70M24
         May 23 2005 20:53:47
                                  59.432
                                          170.889
                                                     73
70M25
         May 23 2005 22:13:51
                                  59.329
                                          170.666
                                                     70
70M26
         May 23 2005 23:41:34
                                  59.259
                                          170.377
                                                     72
                                                         Bongo
70M27
                                          170.240
         May 24 2005 01:28:30
                                  59.110
                                                     69
70M28
         May 24 2005 02:56:58
                                  58.951
                                          170.326
                                                     72
70M29
         May 24 2005 04:35:30
                                  58.783
                                          170.292
                                                     73
                                                         Bongo
                                                     74
70M30
         May 24 2005 06:21:18
                                  58.611
                                          170.270
         May 24 2005 07:42:20
                                  58.447
                                          170.179
                                                     75
70M31
70M32
         May 24 2005 09:11:49
                                  58.283
                                          170.088
                                                     74
                                                         Bongo
70M33
         May 24 2005 11:09:13
                                  58.145
                                          169.914
                                                     73
70M34
         May 24 2005 12:51:36
                                  58.047
                                          169.649
                                                     72
70M35
         May 24 2005 14:34:47
                                  57.974
                                          169.358
                                                     70
                                                         Bongo
70M36
         May 24 2005 16:38:36
                                  57.909
                                          169.060
                                                     70
70M37
         May 24 2005 18:14:35
                                  57.797
                                          168.863
                                                     72
                                          168.822
70M38
         May 24 2005 19:55:44
                                  57.628
                                                     71
                                                         Bongo
         May 24 2005 21:44:11
                                  57.524
                                                     72
70M39
                                          168.613
70M40
         May 24 2005 23:26:00
                                  57.500
                                          168.303
                                                     73
70M41
         May 25 2005 02:43:53
                                  57.500
                                          167.983
                                                     73
                                                         Bongo
         30-hour storm + winch problems: no bongos until final cast
70M42
         May 27 2005 00:59:56
                                  57.501
                                         167.667
                                                     72
70M43
         May 27 2005 03:26:33
                                  57.500
                                          167.349
                                                     73
70M44
         May 27 2005 05:21:27
                                  57.523
                                          167.039
                                                     71
70M45
         May 27 2005 06:52:27
                                  57.424
                                          166.807
                                                     71
70M46
         May 27 2005 08:19:51
                                  57.443
                                          166.523
                                                     71
         May 27 2005 09:54:05
                                                     72
70M47
                                  57.320
                                         166.326
```

70M48	May	27	2005	11:32:17	57.320	166.011	71	
70M49	May	27	2005	13:01:24	57.262	165.747	71	
70M50	May	27	2005	14:23:43	57.108	165.613	72	
70M51	May	27	2005	15:55:04	57.000	165.379	73	
70M52	May	27	2005	17:21:06	56.894	165.137	75	
70M53	May	27	2005	18:37:56	56.909	164.838	74	
70M54	May	27	2005	20:00:10	56.851	164.570	75	
70M55	May	27	2005	21:00:04	56.832	164.310	74	
70M56	May	27	2005	22:02:33	56.879	164.057	73	Bongo