

United States Department of Agriculture

Marketing and Regulatory Programs

Animal and Plant Health Inspection Service

Plant Protection and Quarantine

CITES I-II-III Timber Species Manual




The U.S. Department of Agriculture (USDA) prohibits discrimination in all its programs and activities on the basis of race, color, national origin, age, disability, and where applicable, sex, marital status, familial status, parental status, religion, sexual orientation, genetic information, political beliefs, reprisal, or because all or part of an individual's income is derived from any public assistance program. (Not all prohibited bases apply to all programs.) Persons with disabilities who require alternative means for communication of program information (Braille, large print, audiotape, etc.) should contact USDA's TARGET Center at (202) 720-2600 (voice and TDD). To file a complaint of discrimination, write to USDA, Director, Office of Civil Rights, 1400 Independence Avenue, S.W., Washington, D.C. 20250-9410, or call (800) 795-3272 (voice) or (202) 720-6382 (TDD). USDA is an equal opportunity provider and employer.

Mention of companies or commercial products does not imply recommendation or endorsement by the U.S. Department of Agriculture over others not mentioned. USDA neither guarantees nor warrants the standard of any product mentioned. Product names are mentioned solely to report factually on available data and to provide specific information.


This publication reports research involving pesticides. All uses of pesticides must be registered by appropriate State and/or Federal agencies before they can be recommended.

CAUTION: Pesticides can be injurious to humans, domestic animals, desirable plants, fish, or other wildlife—if they are not handled or applied properly. Use all pesticides selectively and carefully. Follow recommended practices for the disposal of surplus pesticides and pesticide containers.



Contents

List of Figures v
List of Tables xi
Introduction 1-1
Importation of CITES Protected Timber Species 2-1 Procedures 2-1
Re-exportation of CITES Protected Timber Species 3-1 Procedures 3-1
Violations, Seizures, and Forfeitures 4-1 Procedures 4-1
Appendix A A-1 Forms and Permits A-1
Appendix B B-1 Resolutions of CITES Conference of the Parties B-1
Appendix C C-1 Conversion Formulas C-1
Appendix D D-1 CITES Documents D-1
Appendix E <i>E-1</i> Harmonized System of the World Customs Organization <i>E-1</i>
Appendix F F-1 Commodity Recognition and Wood Identification F-1
Appendix G G-1 Maintenance of the Manual G-1
Glossary <i>Glossary-i</i>
Index Index-i



List of Figures

FIGURE 2-1	Summary of Procedures for Handling the Importation of CITES	
	Appendix I, Appendix II, and Appendix III Protected Timber Species 2-3	
FIGURE 2-2	List of PPQ CITES Wood Specialists 2-7	
FIGURE 2-3	List of Common Names for CITES Appendix I, Appendix II, and Appendix III Timber Species 2-8	
FIGURE 2-4	List of Commodities and Corresponding Units of Measure 2-54	
FIGURE 3-1	Summary of Procedures for Handling the Re-exportation of CITES Appendix I, Appendix II, and Appendix III Regulated Timber Species 3-4	
FIGURE 3-2	List of PPQ CITES Wood Specialists 3-8	
FIGURE 3-3	List of Common Names for CITES Appendix I, Appendix II, and	
	Appendix III Timber Species 3-9	
FIGURE A-1	Example of Request for Services to Transport, Store, and/ or Dispose of Seized or Forfeited Shipments A-4	
FIGURE A-2	Reference for CITES Violations Citation of Regulations on Applicable PPQ Forms 518, 623, 624, 624A, and 627 A-7	
FIGURE A-3	Example of PPQ Form 518, Report of Violation A-8	
FIGURE A-4	Example of PPQ Form 621, Application for Protected Plant Permit to Engage in the Business of Importing, Exporting, or Re-exporting Terrestrial Plants A-13	
FIGURE A-5	Example of PPQ Form 622, General Permit (expired) A-15	
FIGURE A-6	Example of PPQ Form 622, Protected Plant Permit (blank) A-17	
FIGURE A-7	Example of PPQ Form 623, Waiver of Forfeiture Procedures by Owner of Seized Property A-19	
FIGURE A-8	Example of PPQ Form 624, Notice for Seizure and Proposed Forfeiture of Property Valued at \$10,000 or Less (Part 1; Parts 2 through 4 are duplicates) A-22	
FIGURE A-9	Example of PPQ Form 624, Notice for Seizure and Proposed Forfeiture of Property (Part 5-PPQ/CBP Port Worksheet) A-26	
FIGURE A-10	Example of PPQ Form 624A, Notice for Seizure of Property Valued Greater Than \$10,000 (Part 1; Parts 2 through 4 are duplicates) A-30	


FIGURE A-11	Example of PPQ Form 624A, Notice for Seizure of Property Valued Greater Than \$10,000 (Part 5-PPQ/CBP Port Worksheet) A-34		
FIGURE A-12	Example of PPQ Form 625, Claim and Bond		
FIGURE A-13	Example of PPQ Form 626, Petition for Remission or Mitigation of Forfeiture A-39		
FIGURE A-14	Example of PPQ Form 627, Declaration of Forfeiture (for forfeitures valued at \$10,000 or less) A-42		
FIGURE B-1	Excerpt from CITES Conference Resolution 10.13, Implementation of the Convention for Timber Species <i>B-2</i>		
FIGURE B-2	Addendum to Conference Resolution Document 10.13 <i>B</i> -3		
FIGURE B-3	Excerpt from CITES Conference Resolution 12.3, Permits and Certificates (page 1 of 11) B-5		
FIGURE B-4	Excerpt from CITES Conference Resolution 12.3, Permits and Certificates (page 2 of 11) <i>B-6</i>		
FIGURE B-5	Excerpt from CITES Conference Resolution 12.3, Permits and Certificates (page 3 of 11) B-7		
FIGURE B-6	Excerpt from CITES Conference Resolution 12.3, Permits and Certificates (page 4 of 11) <i>B-8</i>		
FIGURE B-7	Excerpt from CITES Conference Resolution 12.3, Permits and Certificates (page 5 of 11) <i>B-9</i>		
FIGURE B-8	Excerpt from CITES Conference Resolution 12.3, Permits and Certificates (page 6 of 11) <i>B-10</i>		
FIGURE B-9	Excerpt from CITES Conference Resolution 12.3, Permits and Certificates (page 7 of 11) <i>B-11</i>		
FIGURE B-10	Excerpt from CITES Conference Resolution 12.3, Permits and Certificates (page 8 of 11) B-12		
FIGURE B-11	Excerpt from CITES Conference Resolution 12.3, Permits and Certificates (page 9 of 11) <i>B-13</i>		
FIGURE B-12	Excerpt from CITES Conference Resolution 12.3, Permits and Certificates (page 10 of 11) <i>B-14</i>		
FIGURE B-13	Excerpt from CITES Conference Resolution 12.3, Permits and Certificates (page 11 of 11) <i>B-15</i>		
FIGURE B-14	Annex 1, Information That Should Be Included in CITES Permits and Certifications <i>B-16</i>		
FIGURE B-15	Annex 2, Standard CITES Form (front) B-17		
FIGURE B-16	Annex 2, Standard CITES Form (back) B-18		
FIGURE C-1	Formula to Convert Board Feet of Lumber to Cubic Meters <i>C-1</i>		
FIGURE C-2	Formula to Convert Cubic Feet of Lumber to Cubic Meters C-2		

FIGURE C-3	Formula to Convert Square Feet of Veneer to Square Meters C-2		
FIGURE C-4	Formula to Convert Square Meters of Veneer to Cubic Meters <i>C-3</i>		
FIGURE C-5	Formula to Convert Cubic Feet of Veneer to Cubic Meters <i>C-3</i>		
FIGURE C-6	Formula to Convert Volume of a Cylinder in Inches to Cubic Meters <i>C-4</i>		
FIGURE D-1	Example of FWS CITES Other Certificate (Pre-Convention) (printed on security paper) D-3		
FIGURE D-2	Example of FWS Re-export Certificate Cover Letter to Permittee <i>D-4</i>		
FIGURE D-3	Example of USFWS Form 3-201A, CITES Re-export Certificate (with Special Conditions) D-5		
FIGURE D-4	Example of FWS CITES Special Permit Condition D-6		
FIGURE D-5	Information That Should be Included in CITES Permits and Certificates (Annex 1 to Conference Resolution 12.3) <i>D-7</i>		
FIGURE D-6	Example of Standard CITES Form (front) (Annex 2, Conference Resolution 12.3) <i>D-8</i>		
FIGURE D-7	Example of Standard CITES Form (back) Annex 2 (to Conference Resolution 12.3) <i>D-9</i>		
FIGURE D-8	Example of Argentina CITES Permit for Export/ Re-export <i>D-10</i>		
FIGURE D-9	Example of Barbados CITES Permit/Certificate for Export/Re-export/Import/Other <i>D-11</i>		
FIGURE D-10	Example of Belize CITES Permit/Certificate for Export/ Re-export/Import/Other <i>D-12</i>		
FIGURE D-11	Example of Bolivia CITES Permit for Export/ Re-export <i>D-13</i>		
FIGURE D-12	Example of Brazil CITES Permit for Import/Export/ Re-export/Other <i>D-14</i>		
FIGURE D-13	Example of Cameroun CITES Permit/Certificate for Export/ Re-export/Import <i>D-15</i>		
FIGURE D-14	Example of Canada Export Permit D-16		
FIGURE D-15	Example of Central Africa (CentraAfricaine) Permit for CITES Export/Re-export/Import <i>D-17</i>		
FIGURE D-16	Example of Chile CITES Permit for Export/Re-export/ Import <i>D-18</i>		
FIGURE D-17	Example of China CITES Permit for Export/Re-export/ Import/Other <i>D-19</i>		
FIGURE D-18	Example of Colombia CITES Permit/Certificate for Export/ Re-export/Import/Other <i>D-20</i>		
FIGURE D-19	Example of Congo CITES Permit for Export/Import D-21		

FIGURE D-20	Example of Congo Republic CITES Permit/Certificate for Export/Re-export/Import/Other <i>D-22</i>
FIGURE D-21	Example of Costa Rica CITES Permit for Export/ Re-export <i>D-23</i>
FIGURE D-22	Example of Cote d'Ivorie CITES Permit/Certificate for Export/Re-export/Import/Other (blank) D-24
FIGURE D-23	Example of Cuba CITES Permit for Export/Re-export/ Import (blank) D-25
FIGURE D-24	Example of Ecuador CITES Permit for Export/Re-export/ Import <i>D-26</i>
FIGURE D-25	Example of El Salvador CITES Permit for Export/Re-export Import <i>D-27</i>
FIGURE D-26	Example of European Community CITES Export Permit <i>D-28</i>
FIGURE D-27	Example of European Community France CITES Permit/ Certificate for Import/Export/Re-export D-29
FIGURE D-28	Example of Germany European Community CITES Permit/ Certificate for Import/Export/Re-export <i>D-30</i>
FIGURE D-29	Example of Ghana CITES Permit/Certificate for Export/ Re-export/Import/Other <i>D-31</i>
FIGURE D-30	Example of Guatemala CITES Permit for Export/Re-export/Import <i>D-32</i>
FIGURE D-31	Example of Guyana CITES Permit for Export/Re-export/ Import/Other <i>D-33</i>
FIGURE D-32	Example of Honduras CITES Permit for Export/Re-export/Import/Other <i>D-34</i>
FIGURE D-33	Example of Indonesia CITES Permit for Export/Import/ Re-export/Other <i>D-35</i>
FIGURE D-34	Example of Italy CITES Permit/Certificate for Import/Export Re-export <i>D-36</i>
FIGURE D-35	Example of Japan CITES Export Permit D-37
FIGURE D-36	Example of Malaysia CITES Permit/Certificate for Export/ Re-export/Import/Other (Malaysian Timber Industry) <i>D-38</i>
FIGURE D-37	Example of Malaysia CITES Permit/Certificate for Export/ Re-export/Import/Other (Forestry Department) D-39
FIGURE D-38	Example of Mexico CITES Permit for Export/Re-export/ Import/Other <i>D-40</i>
FIGURE D-39	Example of Nepal CITES Permit/Certificate for Export/ Re-export/Other <i>D-41</i>
FIGURE D-40	Example of Nicaragua CITES Permit for Export/Re-export/Import <i>D-42</i>
FIGURE D-41	Example of Panama CITES Permit for Export/Re-export/ Import <i>D-43</i>

FIGURE D-42	Example of Paraguay CITES Permit for Export/Re-export/ Import D-44
FIGURE D-43	Example of Peru CITES Permit for Export/Re-export/ Import/Other <i>D-45</i>
FIGURE D-44	Example of United States CITES Permit/Certificate for Export/Re-export/Other (printed on security paper) <i>D-46</i>
FIGURE D-45	Example of United States CITES Permit/Certificate for Export/Re-export/Other <i>D-47</i>
FIGURE D-46	Example of Venezuela CITES Permit for Export/ Re-export <i>D-48</i>
FIGURE F-1	Example of <i>Abies guatemalensis</i> (Guatemalan fir) Wood Cross Section <i>F-3</i>
FIGURE F-2	Example of <i>Araucaria araucana</i> (Monkey puzzle tree) Wood Cross Section <i>F-4</i>
FIGURE F-3	Example of <i>Dalberiga nigra (</i> Brazilian rosewood) Wood Cross Section <i>F-5</i>
FIGURE F-4	Dalbergia nigra (Brazilian rosewood) Rough Sawn Lumber <i>F-6</i>
FIGURE F-5	Dalbergia nigra (Brazilian rosewood) Rough Sawn Lumber <i>F-6</i>
FIGURE F-6	Example of <i>Fitzroya cupressoids</i> (Alerce) Wood Cross Section <i>F-7</i>
FIGURE F-7	Example of <i>Podocarpus parlatorei</i> (Parlatore's podocarp) Wood Cross Section <i>F-9</i>
FIGURE F-8	Example of <i>Caryocar costaricense</i> (Ajillo) Wood Cross Section <i>F-11</i>
FIGURE F-9	Example of <i>Gonystylus</i> spp. (Ramin) Wood Cross Section <i>F-12</i>
FIGURE F-10	Example of <i>Guaiacum officinale</i> (Commoner lignum vitae) Wood Cross Section <i>F-13</i>
FIGURE F-11	Example of <i>Guaiacum sanctum</i> (Holy lignum vitae) Wood Cross Section <i>F-14</i>
FIGURE F-12	Example of <i>Oreomunnea pterocarpa</i> (Gavilan [Walnut]) Wood Cross Section <i>F-15</i>
FIGURE F-13	Example of <i>Pericopsis eleta</i> (Afrormosia) Wood Cross Section <i>F-16</i>
FIGURE F-14	Example of <i>Platymiscium pleiostachym</i> (Cristobal, Granadillo) Wood Cross Section <i>F-17</i>
FIGURE F-15	Example of <i>Pterocarpus santalinus</i> (Red sandalwood, Redsanders) Wood Cross Section <i>F-18</i>
FIGURE F-16	Example of Swietenia humilis (Mexican mahogany) Wood Cross Section F-19


FIGURE F-17	Example of <i>Swietenia macrophylla</i> (Bigleaf mahogar Wood Cross Section <i>F-20</i>	ny)
FIGURE F-18	Swietenia macrophylla (bigleaf mahogany) Lumber	F-21
FIGURE F-19	Swietenia macrophylla (bigleaf mahogany) Lumber	F-21
FIGURE F-20	Swietenia macrophylla (bigleaf mahogany) Lumber	F-22
FIGURE F-21	Swietenia macrophylla (bigleaf mahogany) Lumber	F-22
FIGURE F-22	Example of <i>Swietenia mahogani</i> (Caribbean mahoga Wood Cross Section <i>F-23</i>	any)
FIGURE F-23	Example of <i>Cedrela odorata</i> (Spanish cedar) Wood (Section <i>F-25</i>	Cross
FIGURE F-24	Example of <i>Magnolia liliifera</i> var. obovata (Ramin) Works Section <i>F-29</i>	ood
FIGURE F-25	Example of <i>Podocarpus neriifolius</i> (Podocarp) Wood Section <i>F-30</i>	Cross
FIGURE G-1	Example of Manual Control Data G-2	



List of Tables

TABLE 1-1	How to Report Problems or Suggestions, or Submit a Photograph for the Manual 1-5
TABLE 1-2	How to Use Decision Tables 1-7
TABLE 2-1	Determine if a Timber Species Is Regulated by CITES Appendix I, Appendix II, or Appendix III 2-10
TABLE 2-2	Determine Which Documents Are Needed for the Importation of CITES Appendix I Timber Species 2-19
TABLE 2-3	Determine Which Documents Are Needed for the Importation of CITES Appendix II Regulated Timber Species 2-23
TABLE 2-4	Determine Which Documents Are Needed for the Importation of CITES Appendix III Timber Species 2-31
TABLE 2-5	Instructions for CITES Document Verification and Validation 2-51
TABLE 2-6	Determine the Quantity of a Representative Unit for Inspection 2-55
TABLE 2-7	Determine Action Based on Inspection Results 2-56
TABLE 3-1	Determine if a Timber Species Is Regulated by CITES Appendix I, Appendix II, or Appendix III 3-11
TABLE 3-2	Determine Which Documents Are Needed for the Re-exportation of CITES Appendix I Timber Species 3-19
TABLE 3-3	Determine Which Documents Are Needed for the Re-exportation of CITES Appendix II Regulated Timber Species 3-24
TABLE 3-4	Determine Which Documents Are Needed for the Re-exportation of CITES Appendix III Regulated Timber Species 3-32
TABLE 3-5	Verify that the CITES Re-export Certificate Is Accurate and Complete 3-45
TABLE 3-6	Determine the Quantity of a Representative Unit for Inspection 3-47
TABLE 3-7	Determine the Action Based on the Inspection Results 3-48
TABLE 3-8	Instructions for Validation and Endorsement of CITES Re-export Certificate 3-49
TABLE 4-1	Confirm the Violation Warrants Seizure and Forfeiture 4-5
TABLE 4-2	Determine Forfeiture Procedures to Use for Seized Timber or Articles 4-7

TABLE A-1	Instructions for Completing Request for Services to Transport, Store, and/or Dispose of Seized or Forfeited Shipments A-5
TABLE A-2	Instructions for Completing PPQ Form 518, Report of Violation A-9
TABLE A-3	Distribution of PPQ Form 518 Case File A-12
TABLE A-1	Instructions for Completing PPQ Form 623, Waiver of Forfeiture Procedures by Owner of Seized Property (for seizures valued at \$10,000 or less) A-20
TABLE A-2	Instructions for Completing PPQ Form 624, Notice for Seizure and Proposed Forfeiture Valued at \$10,000 or Less A-23
TABLE A-3	Instructions for Completing PPQ Form 624, Part 5-PPQ/CBP Port Worksheet A-27
TABLE A-4	Instructions for Completing PPQ Form 624A, Notice for Seizure of Property Valued Greater Than \$10,000, Part 1 (Parts 2-4 are duplicates) <i>A-31</i>
TABLE A-5	Instructions for Completing PPQ Form 624A, Part 5-PPQ/CBP Port Worksheet A-35
TABLE A-6	Instructions for Completing PPQ Form 627, Declaration of Forfeiture A-43



Acknowledgments

John Arcery, Writer, USDA-APHIS-PPQ, CITES Specialist and Botanist Deborah Briggs, Writer/Editor, USDA-APHIS-PPQ Writer, Manuals

Cover photographs: ramin dowels courtesy of Atlas Dowel & Wood Products Company; bigleaf mahogany (*swietenia macrophylla*) lumber and Brazilian rosewood (*Dalbergia nigra*) lumber by Bud Petit de Manage, USDA-APHIS-PPQ; bigleaf mahogany timber by John Arcery; guitar of Brazilian rosewood courtesy of C.F. Martin & Company.

Wood identification cross-section photographs by Alex Wiedenhoeft, USDA-Forest Service-Forest Products Laboratory, Center for Anatomy Research.

Parts of Appendix F, Commodity Recognition and Wood Identification, are from the CITES Identification Guide—Tropical Woods, published by authority of the Minister of Environment, Minister of Supply and Services, Canada, with the collaboration of the United States Department of Agriculture (USDA), Forest Service (FS), and Animal and Plant Health Inspection Service (APHIS).

CITES I-II-III Timber Species Manual

Introduction

Contents

```
Purpose page 1-1
Scope page 1-2
What the Manual Covers page 1-2
What the Manual Does Not Cover page 1-3
Users page 1-3
Related Documents page 1-3
Application page 1-4
How to Use This Manual page 1-5
How to Report Problems or Suggestions for the Manual page 1-5
Conventions page 1-6
```

Purpose

The CITES Appendixes I-II-III Timber Species Manual provides the procedures for the enforcement of the Convention on International Trade in Endangered Species of Wild Flora and Fauna (CITES) Appendix I, Appendix II, and Appendix III timber species.

As defined by the Convention, the appendixes are as follows:

- Appendix I includes those timber species that are the most endangered among CITES-listed plants, and are threatened with extinction; CITES generally prohibits commercial international trade in specimens of these species
- ◆ Appendix II includes those timber species which are **not** necessarily threatened with extinction, but may become so unless trade in specimens of such species is subject to strict regulation in order to avoid utilization which is incompatible with the species' survival
- Appendix III includes those timber species that have been added at the request of a Party that already regulates trade in the species and that needs the cooperation of other countries to prevent unsustainable or illegal exploitation of the species

Scope

What the Manual Covers

The *CITES I-II-III Timber Species Manual* covers CITES Appendix I, Appendix II, and Appendix III timber species of the Convention on International Trade in Endangered Species of Wild Fauna and Flora.

The manual is divided into tabbed chapters:

- **♦ Introduction**
- **♦ Importation of CITES Protected Timber Species**
- Re-exportation of CITES Protected Timber Species
- ♦ Violations, Seizures, and Forfeitures

The *Introduction* provides basic information about the manual such as the purpose, scope, users, related documents, directions for using manual, and a description of conventions throughout the manual.

The *Importation of CITES Protected Timber Species* chapter provides the procedures for verifying and handling the importing of articles produced from timber species listed in CITES Appendix I, Appendix II, and Appendix III.

The **Re-exportation of CITES Protected Timber Species** chapter provides the procedures for verifying and handling the re-exporting of articles produced from timber species listed in CITES Appendix I, Appendix II, and Appendix III.

The *Violations, Seizures, and Forfeitures* chapter provides the procedures for documenting violations, and seizing and forfeiting of illegally-traded CITES regulated material.

The appendixes provide supplemental information to assist CBP Agriculture Specialists, PPQ Plant Health Safeguarding Specials, and PPQ Export Certification Specialists who use the manual with carrying out specific duties.

The *Glossary* defines specialized words, abbreviations and acronyms, and other terms that are used in the identification of lumber which may be difficult or unfamiliar.

The **Index** contains topics and page numbers for quick reference.

What the Manual Does Not Cover

The CITES I-II-III Timber Species Manual does not cover the following:

- ◆ Information about medicinals and other derivatives that are intended for human consumption and derived from CITES Appendix I, Appendix II, or Appendix III timber species (see the "Miscellaneous and Processed Products" section of the Non-Propagative Manual)
- ◆ Information about woody species and species that simulate the growth habit of woody species (such as cycads and palms), that are used solely for medicinal or herbal medicines or used solely as horticultural specimens (see the "Miscellaneous and Processed Products" section of the *Non-Propagative Manual* or "Table 1: Regulated Propagative Material" of the *Port of Entry Manual* (M319.37))
- Port policies or port guidelines
- ◆ Wood identification detailed techniques (see the CITES Identification Guide—Tropical Woods)

Users

This manual is written for use by CBP Agriculture Specialists; PPQ Plant Health Safeguarding Specialists, Export Certification Specialists, and other personnel; State cooperators; and collaborators at airports and maritime locations. The experience levels of users will vary, but the CBP Agriculture Specialists, PPQ Plant Health Safeguarding Specialists, and PPQ Export Certification Specialists have, at minimum, a working knowledge of using PPQ manuals to make regulatory decisions.

Related Documents

Authority

The regulatory authority for taking the actions listed in this manual is contained in the following Acts:

- ◆ Civil Asset Forfeiture Reform Act of 2000
- ◆ Endangered Species Act of 1973 (ESA)¹
- **♦** Homeland Security Act of 2002²

The Endangered Species Act of 1973 authorizes the USDA to enforce the Convention of International Trade in Endangered Species of Wild Fauna and Flora (CITES).

Authority for specific regulatory actions is contained in the Code of Federal Regulations (CFR) Titles 7 and 50. and the Homeland Security Act of 2002.

Title 7CFR contains the following parts:

- Part 355, for specifics on endangered species regulations concerning plants
- ◆ Part 356, for specifics on forfeiture procedures

Title 50CFR, Parts 1 to 199 contains the following parts for regulating endangered species:

- ◆ Part 17.12, Endangered and Threatened Plants
- ◆ Part 23, Endangered Species Convention
- ◆ Part 24, Importation and Exportation of Plants at Designated Ports

Homeland Security Act of 2002 contains the following section:

◆ Title 4. Section 421

Refer to the *Code of Federal Regulations* for the full text of the CFRs listed above. Refer to the full text of the CITES Convention and Decisions and Resolutions of the Conference of the Parties (all are used to make regulatory decisions), at http://www.CITES.org.

Application

This manual contains the policies and guidelines for the tasks associated with regulating CITES Appendix I, Appendix II, and Appendix III timber species. The manual informs CBP Agriculture Specialists, PPQ Plant Health Safeguarding Specialists, PPQ Export Certification Specialists, and their managers with instructions to perform various clearance tasks.

² The Homeland Security Act of 2002 authorizes the Department of Homeland Security to enforce Section II of the Endangered Species Act of 1973.

How to Use This Manual

Review the contents of this manual to get a feel for the scope of material covered. Glance through the section that you will be using, and familiarize yourself with the organization of the information. Use the table of contents which follows each tab to find the information you need. If the table of contents is **not** specific enough, then turn to the index to find the topic and corresponding page number.

EXAMPLE

To find information on the species identified as CITES Appendix I, Appendix II, and Appendix III timber species, see *Step 1: Confirm the Identity of the Timber or Articles* on page 2-4.

How to Report Problems or Suggestions for the Manual Use **Table 1-1** to report problems, situations, disagreements, or improvements which directly affect the contents of this manual; or to submit a photograph of an article from a CITES timber species,

TABLE 1-1 How to Report Problems or Suggestions, or Submit a Photograph for the Manual

If you:	Then:
Are not able to access the on-line manual	CONTACT the PPQ Manuals Unit John Patterson E-mail: john.l.patterson @aphis.usda.gov Phone: 240-529-0351
Have a situation that requires an immediate response regarding a procedure or regulatory action	CONTACT your PPQ Botanist (CBP contact a PPQ Regional Botantist through
Disagree with a policy, procedure, or regulatory action identified in the manual	proper channels)
Have a suggestion for improving the formatting of the manual (design, layout, composition), grammar, composition, or spelling	CONTACT the PPQ Manuals Unit, Deborah Briggs E-mail: deborah.j.briggs@aphis.usda.gov Phone: 240-529-0357
Have taken a photograph of an article made from CITES I-II-III timber species that you would like to submit for inclusion in the manual	SEND to deborah.j.briggs@aphis.usda.gov, a digital image of the photograph; include a description of the article, the name of the wood, your name and work location, and a statement that you are submitting the photograph for inclusion in the CITES I-II-III Timber Species Manual

Conventions

The conventions 3 used in this manual are established by custom and are widely recognized and accepted.

Advisories

Advisories are used throughout the manual to bring important information to your attention. Please carefully review each advisory. The definitions coincide with American National Standards Institute (ANSI), and are in the format shown below.



DANGEROUS indicates that people could easily be hurt or killed.



WARNING indicates that people could **possibly** be hurt or killed.



CAUTION indicates that people could possibly be endangered or slightly hurt.



NOTICE indicates a possibly dangerous situation where goods might be damaged.



IMPORTANT indicates helpful information.

Boldface

Boldfaced type is used to highlight negative or important words throughout this manual. These words are: always, cannot, do not, does not, except, lacks, must, never, no, not, only, other than.

Bullets

Bulleted lists indicate there is **no** specific order for the information listed.

³ In this context, conventions means the devices and techniques used in the manual and not the Convention of International Trade in International Trade of Wild Fauna and Flora (CITES).

Chapters

This manual contains the following chapters: *Introduction, Importation of CITES Protected Timber, Re-exportation of CITES Protected Timber, and Violations, Seizures, and Forfeitures of CITES Protected Timber.* The manual also contains appendices, a glossary, and an index.

Contents

Every chapter has a table of contents at the beginning that lists the heading titles within.

Control Data

Information placed at the top and bottom of each page helps users keep track of where they are in the manual and updates to the manual. At the top of each page is the chapter and first-level heading. At the bottom of each page is the month, year, manual transmittal number, manual title, page number, and unit responsible for content.

Decision Tables

Decision tables are used throughout the manual. The first and middle columns in each table represent conditions, and the last column represents the action to take after all conditions listed for that row are considered. Begin with the column headings and move left-to-right, and if the condition **does not** apply, then continue one row at a time until you find the condition that does apply.

TABLE 1-2 How to Use Decision Tables

If you:	And if the condition applies:	Then:
Read this column cell and row first	Continue in this cell	TAKE the action listed in this cell
Find the previous condition did not apply, then read this column cell	Continue in this cell	TAKE the action listed in this cell

Examples

Examples are used to clarify a point by applying a real-world situation.

EXAMPLE

Examples are graphically placed boxes within the text as a means of visual separation from other information on the page. Examples **always** appear in a box like this.

Footnotes

Footnotes comment on or cite a reference to text and are referenced by number. The footnotes used in this manual include general text footnotes, table footnotes, and figure footnotes.

General text footnotes are located at the bottom of the page and are consecutively numbered within each chapter.

When space on the page allows, table and figure footnotes are located at the bottom of the associated page. However, for multi-page tables or tables that cover the length of a page, footnote numbers and footnote text **cannot** be listed on the same page. To locate table footnote text, be sure to check the last page and the page following the end of the associated table.

Heading Levels

Within each chapter there are three heading levels. The first heading is indicated by a horizontal line, and the heading follows directly below and across both the left and right columns. The second heading is in the right-hand column. The third heading is in the left-hand margin.

Highlighting and Hypertext Links

Tables, figures, and headings that are cross-referenced in the body of the manual, are emphasized in boldface and highlighted. These appear in blue hypertext in the on-line manual.

EXAMPLE

See Figure 2-1 on page 2-2-3.

Indentions

Entry requirements which are summarized from CFRs, permits, or policies are indented on the page.

Italicized Brackets

When completing or reviewing certain certificates and forms, information that is to be entered, listed, or filled in is italicized and enclosed in brackets.

Numbered Lists

Numbered lists are used to indicate the specific order in which the information listed is to be followed.

Numbering Scheme

A two-level numbering scheme is used in this manual for pages, tables, and figures. The first number represents the chapter. The second number represents the page, table, or figure. This numbering scheme allows for updating and adding and removing pages **without** having to reprint an entire chapter. Dashes are used in page numbering to differentiate page numbers from decimal points.



Importation of CITES Protected Timber Species

Procedures

Contents

```
Introduction page 2-1
Preparation page 2-2
  Filing System page 2-2
Procedures page 2-3
  Step 1: Confirm the Identity of the Timber or Articles page 2-4
    Appendix I Timber Species
                               page 2-4
    Appendix II Timber Species page 2-4
    Appendix III Timber Species page 2-5
    CITES Listed Species Database page 2-6
    List of Common Names for CITES Appendix I, Appendix II, and Appendix III Timber
     Species
               page 2-8
  Step 2: Confirm the Article Being Imported Is Regulated page 2-10
  Step 3: Determine Your Authority page 2-17
  Step 4: Determine Which Documents Are Needed
    Required Documents for Importation of Appendix I Timber Species
                                                                    page 2-18
    Required Documents for Importation of Appendix II Timber Species
                                                                     page 2-22
    Required Documents for Importation of Appendix III Timber Species
                                                                     page 2-30
  Step 5: Collect the Appropriate Documents Associated with the Shipment
    page 2-49
    Timber for Importation that Has Been Re-exported from Another Country
     page 2-49
  Step 6: Verify the CITES Document Is Authentic and Acceptable
  Step 7: Ensure the Protected Plant Permit Has Not Expired
                                                           page 2-53
    Application for a Protected Plant Permit page 2-53
  Step 8: Verify the Quantities Are Authorized
  Step 9: Inspect the Shipment page 2-55
  Step 10: Validate the CITES Documents With Stamp and Endorsement page 2-56
  Step 11: Distribute the CITES Documents
                                           page 2-57
```

Introduction

This chapter provides the guidelines for handling the importation of CITES Appendix I, Appendix II, and Appendix III protected timber species. These guidelines are to be used for the following:

- ♦ Confirming that the commodity is in a form which is regulated
- Determining which permits and/or certificates are required
- Verifying that the documents are valid

- ◆ Inspecting the commodity to verify that the quantity in the shipment matches the quantity listed on the CITES document
- ♦ Instructing the user on how to validate a CITES document
- Distributing and filing the paperwork



Use these guidelines in conjunction with 7CFR 319.40 (see the "Wood and Other Forest Products (Articles of the Timber and Lumber Industry)" section of the *Miscellaneous and Processed Products Manual* (available on-line at http://www.aphis.usda.gov/import_export/plants/manuals/ports/downloads/miscellaneous.pdf), and the Plant Protection Act. When applying these guidelines, first apply the regulations that prevent the entry of plant pests. In addition to *PPQ Form 622, Protected Plant Permit,* many wood and forest products also require *PPQ Form 597, Import Permit for Plants and Plant Products* (see also *PPQ Form 585, Application to Import Timber or Timber Products*).

Preparation

As with other port documents, copies of CITES documents **must** also be filed in an organized, consistent manner. The CITES files and copies maintained at your port are important in case the originals become lost or destroyed. An accessible filing system will also enable you to comply with requests for information made by other government and non-government agencies and the general public through the Freedom of Information Act (FOIA).

Filing System

If you already have a filing system for retaining CITES records in place at your port, then review these instructions to be sure your system is functional. If you **do not** have a filing system in place, then follow the instructions below.

To set up a filing system, do as follows:

- 1. Decide on the filing system that is most practical for your location. Select one of the following methods to keep the records complete and accessible:
 - ❖ File alphabetically by permittee's name
 - File chronologically by month and year
- 2. Select the documents to be filed. At a minimum, you **must** file the following in the order listed below:
 - A. CITES document (**must** be a validated copy)
 - **B.** Customs entry
 - C. Dimensional specification sheets (if applicable)

- D. Invoice/packing list
- E. Lading bill or air waybill
- F. Phytosanitary Certificate (if required)

After filing the documents, you **must** maintain each file for a minimum of five years, counting from the date the importation occurred.

EXAMPLE

A file **must** be maintained until January 24, 2011 for an importation that occurred on January 24, 2006.

Procedures

The procedures for handling the importation of CITES Appendix I, Appendix II, and Appendix III protected timber species are summarized in **Figure 2-1**.

- 1. Confirm that the commodity is a CITES Appendix I, Appendix II, or Appendix III protected timber species.
- 2. Determine if the form of the commodity imported is protected by CITES.
- 3. Determine if you have the authority to validate the shipment.
- 4. Determine which CITES documents **must** accompany the shipment.
- 5. Collect all relevant documents associated with the importation.
- 6. Verify that the CITES document accompanying the importation is authentic and acceptable.
- 7. Verify that the USDA-issued PPQ Form 622, Protected Plant Permit, has not expired.
- 8. Compare shipping documents with CITES documents to confirm the quantities are authorized.
- 9. Inspect the shipment to make sure the quantities are authorized.
- 10. If the shipment is in order, then validate the CITES documents by stamp and endorsement.
- 11. Distribute and file the endorsed documents.

FIGURE 2-1 Summary of Procedures for Handling the Importation of CITES

Appendix I, Appendix II, and Appendix III Protected Timber Species

Follow the steps below when handling the importation of CITES Appendix I, Appendix II, and Appendix III protected timber species used for lumber or other wood products.

Step 1: Confirm the Identity of the Timber or Articles

Currently, there are six CITES Appendix I species, eleven Appendix II taxa (nine species and two genera), and eight CITES Appendix III species used for lumber or other wood products. The most frequently used common names are shown beside the scientific names listed below. For a list of other common names, see **Figure 2-3 on page 2-8**.

Appendix I Timber Species

The CITES Appendix I protected species are as follows:

- ◆ Abies guatemalensis (Guatemalan fir)
- ◆ Araucaria araucana (monkey puzzle tree)
- ◆ Dalbergia nigra (Brazilian rosewood)
- ◆ Fitzroya cupressoides (alerce)
- ◆ *Pilgerodendron uviferum* (pilgerodendron)
- ◆ *Podocarpus parlatorei* (Palatore's podocarp)

Appendix II Timber Species

The CITES Appendix II protected species are as follows:

◆ Caesalpinia echinata (pernambuco)



On September 13, 2007, *Caesalpinia echinata* (pernambuco) was officially listed in Appendix II. On or after this date, any shipment containing logs, sawn wood, veneer sheets, and unfinished wood articles used for the fabrication of bows for stringed musical instruments imported into the United States **must** be accompanied by a CITES Appendix II Export Permit or Re-export Certificate.

- ◆ Caryocar costaricense (ajillo)
- ◆ *Gonystylus* spp. (ramin)
- ◆ Guaiacum spp. (lignum vitae)
- ◆ Oreomunnea pterocarpa (gavilan)
- ◆ Pericopsis elata (afrormosia)
- ◆ Platymiscium pleiostachyum (cristobal, granadillo)
- ◆ Pterocarpus santalinus (red sandalwood, red sanders)
- Swietenia humilis (Pacific Coast mahogany)
- Swietenia macrophylla (bigleaf mahogany)
- Swietenia mahogani (Caribbean mahogany)

Appendix III **Timber Species**

The CITES Appendix III protected species are as follows:

Bulnesia sarmientoi (gaiacwood)



On February 12, 2008, Bulnesia sarmientoi was officially listed in Appendix III. by Argentina. On or after this date, any shipment originating in Argentina containing logs, plywood, sawn wood, and veneer sheets imported into the United States must be accompanied by a CITES Appendix III Export Permit or Re-export Certificate. Bulnesia sarmientoi originating from any country other than Argentina will be required to have a Certificate of Origin issued by a CITES Management Authority or an authority approved by the CITES Management Authority in the country of origin.

Cedrela odorata (Spanish cedar)



On February 12, 2008, Cedrela odorata (population of Guatemala) was officially listed in Appendix III by Guatemala. On or after this date, any shipment originating in Guatemala and containing logs, sawn wood, and veneer sheets imported into the United States must be accompanied by a CITES Appendix III Export Permit or Re-export Certificate. (Columbia and Peru previously listed populations of Cedrela odorata in Appendix III.)

- Dalbergia retusa (Nicaraguan rosewood)
- Dalbergia stevensonii (Honduran rosewood)



On February 12, 2008, Dalbergia retusa (population of Guatemala) and Dalbergia stevensonii (population of Guatemala) were officially listed in Appendix III by Guatemala. On or after this date, any shipment originating in Guatemala containing logs, sawn wood, and veneer sheets imported into the United States must be accompanied by a CITES Appendix III Export Permit or Re-export Certificate.

- Dipteryx panamensis (almendro)
- Magnolia liliifera var. obovata
- Podocarpus neriifolius (podocarp)
- *Tetracentron sinense* (tetracentron)

To determine that the importation is of a CITES Appendix I, Appendix II, or Appendix III timber species, review the shipping documents. Regulations require CITES plants be identified to their genus and species by one of the following:

- Label
- Invoice, or packing list, or tag
- Other document accompanying the shipment

For a complete list of flora protected by CITES, see the CITES Appendixes available at the following Web site:

http://www.cites.org/eng/app/index.shtml

CITES protected timber may be manifested or invoiced by a trade name or a local name. If you are given a common name that you **do not** recognize or is **not** listed in **Figure 2-3 on page 2-8**, and you want to confirm the scientific name of what is imported or you want to determine whether the wood is listed as protected, then go to the following CITES Web site:

http://www.CITES.org/Eng/resources/species.html



The CITES Web site listed above **does not** include all common names for CITES-regulated species. The importer or the importer's agent is responsible for providing you with the scientific name of the timber species traded.

CITES Listed Species Database

Follow these steps to use the CITES-listed species database:

- 1. In the left column of the screen, click "Common name" and "Find it".
- 2. Enter the common name (faster search) or part of the name (slower search).
- 3. At "Select a language" select "All" (default).
- 4. At "Select a country" select "All" (default).
- 5. Click on the "Search" button.
- 6. Select a common name from the list, then click on the "Display Details" button.

For timber species commodity recognition and a synopsis of wood identification, see *Appendix F*. For detailed instructions on how to identify wood of CITES regulated species, see the *CITES Identification Guide—Tropical Woods* (available at http://www.cws-scf.ec.gc.ca/enforce/pdf/Wood/Cites Wood Guide.pdf).

Urgent Interception Identification

If after inspecting the wood or articles and reviewing the entry paperwork, you are still unable to determine the identity of the wood or articles, or suspect or question that the article is **not** as identified on the manifest or invoice, then do as follows:

- 1. If the port where you are located is staffed with a PPQ Area Botantist/Identifier, then send the wood sample to the Area Botantist.
- 2. If the port where you are located is **not** staffed with a PPQ Area Botantist, then contact the PPQ Area Botanist¹ that services your port. The PPQ Port Botanist will instruct you to send the sample to **one** of the following: a PPQ Area Botanist, a PPQ CITES Wood Specialist, or the Forest Products Laboratory.

- 3. Complete *PPQ Form 309A, Interception Record,* for URGENT interceptions, and assign a Port Reference Number for each specimen.
- 4. Enclose the specimen(s) and interception form(s) in an escape-proof package. Affix black and yellow tape to the outside of the package, and ship using an overnight delivery service with tracking capacity.
- 5. If you have been instructed to send the interception(s) to a PPQ CITES Wood Specialist, then see **Figure 2-2** below,

Region	CITES Wood Specialist	Phone	FAX
Eastern Region	USDA-APHIS-PPQ Plant Inspection Station Attn: Leo Castaneda, CITES Wood Specialist PO Box 660520 Miami, FL 33266	305/526-2825	305/871-4205
Western Region	USDA-APHIS-PPQ Plant Inspection Station Attn: Jamal Al-Henaid, CITES Wood Specialist 11840 South La Cienega Blvd. Hawthorne, CA 90250	310/725-1916	310/725-1922

FIGURE 2-2 List of PPQ CITES Wood Specialists

6. If the Regional CITES Wood Specialist is **not** available (on leave, etc.) or you are instructed by the PPQ Area Botantist to send the interception directly to the Forest Products Laboratory, then follow the packaging directions above and send the package to the following address:

USDA-Forest Products Laboratory Attn: Alex C. Wiedenhoeft or Michael Wiemann One Gifford Pinchot Drive Madison, WI 53726-2398

Phone: 608/231-9341

To locate the name and phone number of your Area Botanist, see *Appendix G*, *List of Identifiers* in the *Manual for Agricultural Clearance* (available at http://www.aphis.usda.gov/import_export/plants/manuals/ports/mac.shtml).

List of Common Names for CITES Appendix I, Appendix II, and Appendix III Timber Species

Scientific Name	Common Name	Other Common Names
Abies guatemalensis	Guatemalan fir	abeto mexicano, guayami, Mexican fir, pinabete, plumajatzin, plumajillo de montaña, sapin de Guatemala
Araucaria araucana	monkey puzzle tree	apeboom, araucaria du Chile, Chilean pine, chilensk tall, Chili pine, Chili tall, Chilie pine, parana pine, pehuen, pilon, pin du Chili, pino, pino araucaria, pino de Chile, pino de Neuquén, pino de Paraná, piñonero, piñón, sapin du Chili
Bulnesia sarmientoi	gaiacwood	bois de gaic, gaiacwood, guajakhoz, guajaco, guajakholz, guayacan, palo balsamo, palo santo, Paraguay-lignum-vitae, true guaiac
Caesalpinia echinata	pernambuco	brasileto, Brazilwood, ibirapitanga, orabutã, pau-Brasil, pau-de-pernambuco, pau-pernambuco, pau-rosado, peachwood, pernambuco-wood
Caryocar costaricense	ajillo	aji, ajo, almendrillo, almendro, almendro de bajo, almendron, cagui, firme, genenè, manu, maqui-maqui cagui, pequia, pequia brava, pete rana do terra firme, petè, pete-rana, plomillo, rana do terra, swari
Cedrela odorata	Spanish cedar	acajou rouge, akuyari, atoreb, Barbados cedar, Brazilian cedar, British Guiana cedar, British Honduras cedar, cedar, cèdra acajou, cèdre des barbaies, cèdre rouge, cedrela, cedrela wood, cedro, cedro chino, cedro colorado, cedro hembra, cedro macho, cedro obsuro, cedro real, cedro red, cedro rojo, Central American cedar, chujte, cigar-box cedar, cigarbox cedar, Colorado cedro, Cuban cedar, epi, Hondouras cedar, icte, Jamaican cedar, Kalantas, Kapere, Koperi, Kurama, Kurana, Mexican cedar, Nicaraguan cedar, parank, paranka, red cedar, rojas cedar, rosas cedar, South American cedar, Tabasco cedar, tiocuahuitl, Trinidad cedar, Wesindische zedar, West Indian cedar
Dalbergia nigra	Brazilian rosewood	babia rosewood, bahia rosewood, caa-biuna, cabeuna, cabiuna, cabiuna do mato, cabiuna rajada, comore, camboriuna, caviuna, jacaranda, jacarada cabiuna, jacaranda de Brasil, jacaranda wood, jacaranda-bahia, jacaranda-preto, jacaranda-rajado, jacaranda-roxo, jacarandaholz, jacaradanda de Brasil, legno di jacaranda, maera de palisandro, marnut, palisander, Rio rosewood
Dalbergia retusa	Nicaraguan rosewood	cocobolo, cocobolo prieto, funera, granadillo, nambar, palo negro
Dalbergia stevensonii	Honduran rosewood	hagaedwood
Dipteryx panamensis	Almendro	almendra, almendro de montaña, amans, choiba, eboe, îbu, iqua, Indian almond, sarrapia, tonca, tonka bean, yapo
Fitzroya cupressoides	alerce	alerzcholz, fitzroy cypress, lahuan, patagonian cypress
Gonystylus spp.	ramin	ampudji, gaharu, gaheu, gara buaja, kaya garu, lanutanbagio,medang keran, melawis, ramin telur, sang su, seriangun
Guaiacum spp.	lignum vitae	auayacan, palo santo
Magnolia liliifera var. obovata	magnolia	balukhat, baranthuri,boramthuri, champak, giogi, harré, safan, siffo, taungme

FIGURE 2-3 List of Common Names for CITES Appendix I, Appendix II, and Appendix III Timber Species

Scientific Name	Common Name	Other Common Names	
Oreomunnea pterocarpa	gavilan	campana, engelhardia pterocarpa, gavilán blanco	
Pericopsis elata	afrormosia	anyeran, asamela, assamela, assemela, awawai, ayin, baracara, benin satinwood, bohala, bohalala, bonsamdua, devils tree, egbi, ejen, golden afrormosia, iatobahy do igapo, kokriki, kokrodua, liguminosae, mekoe, mohole. obang, ole, olel pardo, peonio, redbark, satinwood, tento, wahala, yellow satinwood	
Pilgerodendron uviferum	Pilgerodendron	Chilean cedar, ciprés, ciprés de Chile, ciprés de Cordillera, ciprés de las Islas Len, cipresso del Cile, cyprès du Chili, lahuan, lanutanbagio, libocedri dell'america meridion, patagonian cypress, patagonian pilgerodendron, ten, thuja tetragona,	
Platymiscium pleiostachym	cristobal graradillo	cachimbo, cristóbal, ñambar, roble colorado	
Podocarpus neriifolius	podocarp	amanu, black pine, brown pine, bukiti, jati bukit	
Podocarpus parlatorei	Parlatore's podocarp	pino blanco, pino del cerro, pino montano	
Pterocarpus santalinus	red sandalwood, redsanders	atti, chandanam, chandanum, honne	
Swietenia humilis	Pacific Coast mahogany	caoba, mabu, Pacific mahogany	
Swietenia macrophylla	bigleaf mahogany	acajou, acajou Amerique, acajou d'Amerique, acajou du Honduras, Adoa, aguano, American mahogany, Americkaans mahonie, Amerikanns mahonie, ara putange, araputanga, bastard lime, bay-mahogany, baywood, belize mahogany, caòba, Honduras mahogany, mara, mogno	
Swietenia mahogani	Caribbean mahogany	acajou, acajou de Cuba, acajou de Saint Domingue, acajou de St. Domingue, acajou des Antilles, aguano, antillen mahogani, bay mahogany, caoba, caoba de santo domingo, caoba dominicana, caobilla, chiculte, cobano, Cuban mahogany, curlet mahogany, Dominican mahogany, echites mahagoni, gateado, Jamaica mahogany, Kuba mahogany, madiera, mahagoni, mahog, mahogany, mahogany du pays, mahogany petites feuilles, mahok, mahoni, mongo, orura, small-leaf mahogany, West Indian mahogany, West Indies mahogany	
Tetracentron sinense	tetracentron	shui quing shu	

FIGURE 2-3 List of Common Names for CITES Appendix I, Appendix II, and Appendix III Timber Species (continued)

Step 2: Confirm the Article Being Imported Is Regulated

CITES annotates some of the listed timber species to include or exclude certain parts and derivatives. To confirm that the listed article being imported is regulated by CITES Appendix I, Appendix II, or Appendix III, inspect the consignment and verify the description of the commodity on the accompanying shipping documents. Then continue, using **Table 2-1**.

TABLE 2-1 Determine if a Timber Species Is Regulated by CITES Appendix I, Appendix II, or Appendix III

дррених п				
If the timber s	species	And the country of origin is:	And the parts or derivatives being imported are:	Then:
Other woody species and species that simulate the growth characteristics of woody species (such as cycads and palms), used solely for medicinal/herbal medicines or as horticultural specimens are not covered in this manual. See the "Miscellaneous and Processed Products" section of the <i>Non-Propagative Manual</i> or "Table 1: Regulated Propagative Material" of the <i>Port of Entry Manual</i> (M319.37).				
Abies guatema (Guatemalan f		Any country	All parts and derivatives, including manufactured and finished products ¹	The articles are CITES Appendix I regulated GO to Step 3: Determine Your Authority on page 2-17
<i>Araucaria arau</i> (Monkey puzzl		Any country	All parts and derivatives, including manufactured and finished products ²	The articles are CITES Appendix I regulated GO to Step 3: Determine Your Authority on page 2-17
Bulnesia sarmientoi (guaiacwood)	Any country	 Logs³ Lumber⁴ Plywood²0 Veneer⁵ 	The articles are CITES Appendix III regulated GO to Step 3: Determine Your Authority on page 2-17	
		◆ Extracts ◆ Powder	The articles are CITES Appendix III regulated GO to the Miscellaneous and Processed Products Manual to regulate	
			Other than extracts, logs, lumber, plywood, powder, veneer	1. VERIFY by physical inspection, that the articles are not extracts, logs, lumber, plywood, powder, or veneer; and if not , then the articles are not regulated by

CITES

2. EXIT this manual

TABLE 2-1 Determine if a Timber Species Is Regulated by CITES Appendix I, Appendix II, or Appendix III (continued)

If the timber species is:	And the country of origin is:	And the parts or derivatives being imported are:	Then:
Caesalpinia echinata (pernambuco)	Any country	 Logs³ Lumber⁴ Veneer⁵ Unfinished wood articles for the fabrication of bows for stringed musical instruments 	The articles are CITES Appendix II regulated GO to Step 3: Determine Your Authority on page 2-17
		Other than logs, lumber, and veneer, or unfinished wood articles for the fabrication of bows for stringed musical instruments	VERIFY by physical inspection, that the articles are not logs, lumber, or veneer, or unfinished wood articles for the fabrication of bows for stringed musical instruments,; and if not , then the articles are not regulated by CITES EXIT this manual
Caryocar costaricense (ajillo)	Any country	All parts and derivatives, including manufactured and finished products ⁶	The articles are CITES Appendix II regulated GO to Step 3: Determine Your Authority on page 2-17
Cedrela odorata (Spanish cedar)	Colombia, Guatemala, or Peru (includes articles originating in Columbia, Guatemala, or Peru that were re-exported from	 Logs³ Lumber⁴ Veneer⁵ Other than logs, lumber, or veneer 	The articles are CITES Appendix III regulated GO to Step 3: Determine Your Authority on page 2-17 1. VERIFY, by physical inspection, that the articles are not logs, lumber, or
	another country)		veneer; and if not , then the articles are not regulated by CITES 2. EXIT this manual
	Other than Columbia, Guatemala, or Peru	-	REVIEW the shipping documents to verify the country of origin is other than Columbia, Guatemala, or Peru; and if so, then the articles are not regulated by CITES EXIT this manual
Dalbergia nigra (Brazilian rosewood)	Any country	All parts and derivatives, including manufactured and finished products ⁷	The articles are CITES Appendix I regulated GO to Step 3: Determine Your Authority on page 2-17

TABLE 2-1 Determine if a Timber Species Is Regulated by CITES Appendix I, Appendix II, or Appendix III (continued)

If the timber species is:	And the country of origin is:	And the parts or derivatives being imported are:	Then:
Dalbergia retusa (Nicaraguan rosewood)	Guatemala (includes articles originating in Guatemala that were re-exported from another country)	Logs³Lumber⁴	The articles are CITES Appendix III regulated
		◆ Veneer ⁵	GO to Step 3: Determine Your Authority on page 2-17
		Other than logs, lumber, or veneer	VERIFY, by physical inspection, that the articles are not logs, lumber, or veneer; and if not , then the articles are not regulated by CITES EXIT this manual
	Other than Guatemala	-	REVIEW the shipping documents to verify the country of origin is other than Guatemala; and if so, then the articles are not regulated by CITES EXIT this manual
Dalbergia stevensonii (Honduran rosewood)	Guatemala (includes articles originating in Guatemala that were re-exported from another country)	◆ Logs³	The articles are CITES Appendix III regulated
,		◆ Lumber⁴◆ Veneer⁵	GO to Step 3: Determine Your Authority on page 2-17
		Other than logs, lumber, or veneer	VERIFY, by physical inspection, that the articles are not logs, lumber, or veneer; and if not , then the articles are not regulated by CITES
	Other than Guatemala	-	EXIT this manual REVIEW the shipping documents to verify the country of origin is other than Guatemala; and if so, then the articles are not regulated by CITES EXIT this manual
Dipteryx panamensis (almendro)	Any country	All parts and derivatives, including manufactured and finished products ⁸	The articles are CITES Appendix III regulated
			GO to Step 3: Determine Your Authority on page 2-17
Fitzroya cupressoides (alerce)	Any country	All parts and derivatives, including manufactured and finished products ⁹	The articles are CITES Appendix I regulated
			GO to Step 3: Determine Your Authority on page 2-17
Gonystylus spp. (ramin)	Any country	All parts and derivatives, including manufactured and finished products ¹⁰	The articles are CITES Appendix II regulated
			GO to Step 3: Determine Your Authority on page 2-17

TABLE 2-1 Determine if a Timber Species Is Regulated by CITES Appendix I, Appendix II, or Appendix III (continued)

If the timber species is:	And the country of origin is:	And the parts or derivatives being imported are:	Then:
Guaiacum spp. (lignum vitae)	Any country	All parts and derivatives, except finished products packaged and ready for retail trade ¹¹	The articles are CITES Appendix II regulated
			GO to Step 3: Determine Your Authority on page 2-17
		Finished products packaged and ready for retail trade	VERIFY by physical inspection that the articles are not packaged and ready for retail trade; and if not , then the articles are not regulated by CITES EXIT this manual
Magnolia liliifera var. obovata	Any country	All parts and derivatives, including	The articles are CITES Appendix III regulated
		manufactured and finished products ¹²	GO to Step 3: Determine Your Authority on page 2-17
Oreomunnea pterocarpa (gavilan)	Any country	All parts and derivatives, including manufactured and	The articles are CITES Appendix II regulated
(gavilan)		finished products ¹³	GO to Step 3: Determine Your Authority on page 2-17
Pericopsis elata (afrormosia)	Any country	 Logs³ Lumber⁴ 	The articles are CITES Appendix II regulated
		◆ Veneer ⁵	GO to Step 3: Determine Your Authority on page 2-17
		Other than logs, lumber, or veneer	VERIFY, by physical inspection, that the articles are not logs, lumber, or veneer; then the articles are not regulated by CITES EXIT this manual
Pilgerodendron uviferum	Any country	All parts and derivatives, including	The articles are CITES Appendix I regulated
(pilgerodendron)		manufactured and finished products ¹⁴	GO to Step 3: Determine Your Authority on page 2-17
Platymiscium pleiostachym	pleiostachym derivatives, (cristobal graradillo) manufacture	All parts and derivatives, including	The articles are CITES Appendix II regulated
(cristobal graradillo)		finished products ¹⁵	GO to Step 3: Determine Your Authority on page 2-17
Podocarpus neriifolius (podocarp)	Any country Any country	All parts and derivatives, including manufactured and finished products ¹⁶ All parts and derivatives, including manufactured and finished products ¹⁷	The articles are CITES Appendix III regulated
			GO to Step 3: Determine Your Authority on page 2-17
Podocarpus parlatorei (Parlatore's podocarp)			The articles are CITES Appendix I regulated
			GO to Step 3: Determine Your Authority on page 2-17

TABLE 2-1 Determine if a Timber Species Is Regulated by CITES Appendix I, Appendix II, or Appendix III (continued)

If the timber species is:	And the country of origin is:	And the parts or derivatives being imported are:	Then:
Pterocarpus santalinus (red sandalwood,	Any country	◆ Logs³ ◆ Wood chips	The articles are CITES Appendix II regulated
redsanders)		v vicea simpe	GO to Step 3: Determine Your Authority on page 2-17
		Other than logs or wood chips	VERIFY by physical inspection that the articles are not logs or wood chips; and if not, then the articles are not regulated by CITES
			2. EXIT this manual
Swietenia humilis (Pacific Coast	Any country	All parts and derivatives, including	The articles are CITES Appendix II regulated
mahogany)		manufactured and finished products ¹⁸	GO to Step 3: Determine Your Authority on page 2-17
Swietenia macrophylla	The Americas ¹⁹	◆ Logs ³	The articles are CITES Appendix II
(bigleaf mahogany)	(includes articles	◆ Lumber ⁴	regulated
	originating in The Americas that were	◆ Plywood ²⁰	GO to Step 3: Determine Your
	re-exported from	◆ Veneer ⁵ Authority on page 2-17	Authority on page 2-17
another country), except Brazil or Nicaragua ²¹	except Brazil or	Other than logs, lumber, plywood, or veneer	VERIFY, by physical inspection, that the articles are not logs, lumber, plywood, or veneer; then the articles are not regulated by CITES EXIT this manual
	Brazil or Nicaragua ²¹		1. PLACE the shipment on HOLD
			2. CONTACT your regional CITES Specialist ²² for verification of the CITES documentation; if your regional CITES Specialist is not available, then contact the National CITES Coordinator
	Other than The Americas		REVIEW the shipping documents to verify the country of origin is other than the Americas; then the articles are not regulated by CITES 2. EXIT this manual
Swietenia mahogani	Any country	◆ Logs³	The article is CITES Appendix II
(Caribbean mahogany)		◆ Lumber ⁴	regulated
		◆ Veneer ⁵	GO to Step 3: Determine Your Authority on page 2-17
		Other than logs, lumber, or veneer	VERIFY, by physical inspection, that the articles are not logs, lumber, or veneer; then the articles are not regulated by CITES EXIT this manual

TABLE 2-1 Determine if a Timber Species Is Regulated by CITES Appendix I, Appendix II, or Appendix III (continued)

If the timber species is:	And the country of origin is:	And the parts or derivatives being imported are:	Then:
Tetracentron sinense (tetracentron)	Any country	All parts and derivatives, including manufactured and finished products ²³	The articles are CITES Appendix III regulated GO to Step 3: Determine Your Authority on page 2-17

- 1 Includes building material, cabinetmaking material, charcoal, firewood, flooring, food containers, fuel wood, furniture, joinery, light construction material, matches, particleboard, plywood, pulp/paper products, roof shingles, and veneer, etc.
- 2 Includes construction material, flooring, furniture, joinery, plywood, pulp/paper products, railroad ties, and vehicle parts, etc.
- 3 All wood in the rough whether or not stripped of bark or sapwood, or roughly squared for processing, notably into sawn wood, pulpwood, or veneer sheets (HS Code 44.03). See Appendix E, Harmonized System of World Customs Organization (HS) Codes.
- 4 Wood simply sawn lengthwise or produced by a profile-chipping process; normally exceeds 6mm in thickness (HS Code 44.06, HS Code 44.07). See *Appendix E*.
- 5 Thin layers or sheets of wood of uniform thickness, usually 6mm or less, usually peeled or sliced for use in making plywood, for veneering furniture, veneer containers, etc. (HS Code 44.08). See *Appendix E*.
- 6 Includes railroad ties.
- 7 Includes bedroom furniture, billiard-cue butts, boat building (general), bobbins, boxes and crates, brush backs and handles, cabinetmaking material, chairs, chests, decorative plywood, musical instruments (especially guitars) and parts of musical instruments (sides and backs) for the manufacturer; and veneer, etc.
- 8 Includes agricultural implements, bearings and bushings, barge and dock fenders, boat construction articles, chemical derivatives, cogs and shafts, cross ties, fishing rods, flooring, furniture, heavy construction and pulp mill equipment, railroad ties, sporting goods, tool handles, turnery, and veneer, etc.
- 9 Includes agricultural implements, boat building materials (general), boat masts, boxes and crates, cabinetmaking materials, carvings, cigar boxes, construction materials, cooperages, flooring, food containers, fuel wood, furniture, furniture components, joinery, mathematical instruments, mine timbers, musical instruments, particleboard, pencils, piling, plywood, poles, pulp/paper products, shakes, shingles, sporting goods, toys, and vats, etc.
- 10 Includes brush backs, building materials, ceilings, counter tops, door frames, dowels, flooring, furniture, joinery, mouldings, nonstriking handles (such as brooms and umbrellas), paneling, picture frames, plywood, pool cues and racks, rulers, shoji screens, stair treads, stringers, tool handles, toys, trays, tripods, turnery, venetian blinds, window blinds, and window frames, etc.
- 11 Manufactured products include: bearings and bushings, boat building materials (general), brush backs and handles, bush blocks, farm vehicles, furniture, golf club heads, machinery parts, marine construction material, mathematical instruments, naval architecture, pulley sheaves, railroad ties, shade rollers, sporting goods, tables, textile equipment, turnery, and wheels. Regulating depends on whether or **not** the products are finished, packaged, and ready for retail trade, etc.
- 12 Trade in this species is rare. If you encounter a regulated article made of this species, then contact the Manuals Unit to add the article to this list.
- 13 Includes a variety of uses within the species' natural range. If you encounter a regulated article made of this species, then contact the Manuals Unit to add the article to this list, etc.
- 14 Includes flooring, furniture, posts, and timber. (Wood is noted for its longevity in moist environments.)
- 15 Includes furniture, musical instruments, timber, and veneer, etc.
 - 16 Trade in this species is rare. If you encounter a regulated article made of this species, then contact the Manuals Unit at 240-529-0357 to add the article to this list.
 - 17 Includes timber.
 - 18 Includes timber.

- 19 The Americas include Central America, North America (includes Mexico only), and South America.
- 20 Consisting of three or more sheets of wood glued and pressed one on the other and generally disposed so that the grains of successive layers are at an angle (HS Code 44.12.13, HS Code 44.12.14, and HS Code 44.12.22). See *Appendix E*.
- 21 There is a moratorium on the export of Swietenia macrophylla (bigleaf mahogany) from Brazil and Nicaragua.
- 22 CITES Specialist for PPQ Eastern Region, John Arcery, E-mail john.n.arcery@aphis.usda.gov. CITES Specialist for PPQ Western Region, Timothy Torbett, E-mail timothy.j.torbett@aphis.usda.gov. National CITES Coordinator, John Veremis, E-mail john.veremis@aphis.usda.gov; FAX 301-734-3560.
- 23 Trade in this species is rare. If you encounter a regulated article that is **not** listed, then contact the Manuals Unit to add the article to this list.

Step 3: Determine Your Authority

If you are **not** certain that your port is designated for the importation of CITES regulated timber, then check the Web site:

- ◆ Confirm CBP-designated ports at http://www.aphis.usda.gov/import_export/plants/plant_imports/downloads/cbp.pdf
- ◆ Confirm PPQ-designated ports at http://www.aphis.usda.gov/import_export/plants/plant_imports/downloads/list.pdf

If you are located at a CITES-designated port, then continue to **Step 4: Determine Which Documents Are Needed.**

If you are **not** located at a CITES-designated port, then have the owner or owner's agent arrange to move the shipment under Customs and Border Protection's (CBP) bond to a designated port (at the owner's expense). Notify the designated port of the pending arrival.

See **Table 2-2 on page 2-19** to determine which documents are required for the importation of CITES Appendix I timber species.

Step 4: Determine Which Documents Are Needed

To determine which documents are needed for the legal importation of CITES regulated timber, use the appropriate table as follows:

- ◆ CITES Appendix I, see **Table 2-2**
- ◆ CITES Appendix II, see **Table 2-3**
- ◆ CITES Appendix III, see **Table 2-4**



In addition to any import permits and documents listed as required in this manual, additional import permits and other documentation may also be required under 7 CFR 319.40. See the "Wood and Forest Products (Articles of the Timber and Lumber Industry)" section of the *Miscellaneous and Processed Products Manual* (available at http://www.aphis.usda.gov/import_export/plants/manuals/ports/downloads/miscellaneous.pdf).

Required
Documents for
Importation of
Appendix I
Timber Species

The importation of a CITES Appendix I timber species is permitted when presented with appropriate documentation for the following categories of trade:

- ◆ Articles derived from trees cut in the wild for non-commercial use (when presented with a CITES management authority-issued CITES Export Permit or Re-export Certificate designating a source code W for specimens collected from the wild; and a CITES Import Permit)
- ◆ Articles derived from plantation-grown trees (when presented with a CITES management authority-issued CITES Export Permit or Re-export Certificate designating either source code A for artificially-propagated material being traded for non-commercial purposes; or source code D for artificially-propagated material being traded for commercial purposes)
- ◆ Articles acquired prior to the date the Convention listed the species (when presented with a CITES management authority-issued CITES Other Certificate designating Pre-Convention specimens; and designating the date of acquisition or certification the specimens were acquired before the date first included in the CITES appendices)



Commercial trade in CITES Appendix I species originating from the wild is $\mbox{{\bf prohibited}}.$

See **Table 2-2 on page 2-19** to determine which documents are required for the importation of CITES Appendix I regulated timber species.

TABLE 2-2 Determine Which Documents Are Needed for the Importation of CITES Appendix I Timber **Species**

If the article	And the	And the		
traded comes	country of	And the		
from:	origin is:	permittee is:	And the importer:	Then:



Use these guidelines in conjunction with 7CFR 319.40 (see the "Wood and Other Forest Products (Articles of the Timber and Lumber Industry)" section of the Miscellaneous and Processed Products Manual (available at http://www.aphis.usda.gov/import_export/plants/manuals/ports/downloads/ miscellaneous.pdf), and the Plant Protection Act. When applying these guidelines, first apply the regulations that prevent the entry of plant pests. In addition to PPQ Form 622, Protected Plant Permit, many wood and forest products also require PPQ Form 597, Import Permit for Plants and Plant Products

(see also PPQ Form 585, Application to Import Timber or Timber Products).						
◆ Abies guatemalensis (Guatemalan fir)	Any country	Engaged in commercial business ¹ , ²	-	GO to page 2-20		
 Araucaria araucana (monkey puzzle tree) 		Not engaged in commercial business		GO to page 2-21		
 Dalbergia nigra (Brazilian rosewood) 						
◆ Fitzroya cupressoides (alerce)						
Pilgerodendron uviferum (pilgerodendron)						
 ◆ Podocarpus parlatorei (Parlatore's podocarp) 						

TABLE 2-2 Determine Which Documents Are Needed for the Importation of CITES Appendix I Timber Species (continued)

If the article traded comes from:	And the country of origin is:	And the permittee is:	And the importer:	Then:
 ♦ Abies guatemalensis (Guatemalan fir) ♦ Araucaria araucana (monkey puzzle tree) ♦ Dalbergia nigra (Brazilian rosewood) ♦ Fitzroya cupressoides (alerce) ♦ Pilgerodendron uviferum (pilgerodendron) ♦ Podocarpus parlatorei (Parlatore's podocarp) 	Any country	ry Engaged in commercial business ¹ , ²	Presents a USDA-issued PPQ Form 622, Protected Plant Permit, and one of the following CITES-issued original³ Appendix I documents: • Export Permit or Re-export Certificate designating source code D for artificially propagated (plantation grown) material being traded for commercial purposes • Other Certificate designating Pre-Convention specimens; and designating the date of acquisition or certification the specimens were acquired before the date first included in the CITES appendices Other permits may be required under 7CFR 319.40; see the important advisory at the beginning of this table	GO to Step 5: Collect the Appropriate Documents Associated with the Shipment on page 2-49
			Lacks the required CITES document	PLACE the shipment on HOLD Go to Violations, Seizures, and Forfeitures on page 4-1
		Lacks PPQ Form 622, Protected Plant Permit	ALLOW the exporter to apply for a Protected Plant Permi	
			Has an expired PPQ Form 622, General Permit or Protected Plant Permit	(see Application for a Protected Plant Permit on page 2-53)
		Not engaged in commercial business	-	GO to page 2-21

TABLE 2-2 Determine Which Documents Are Needed for the Importation of CITES Appendix I Timber Species (continued)

If the article traded comes from:	And the country of origin is:	And the permittee is:	And the importer:	Then:
◆ Abies guatemalensis (Guatemalan fir)	Any country	Not engaged in commercial business	Presents both of the following CITES-issued original ³ Appendix I documents:	GO to Step 5: Collect the Appropriate Documents Associated with the
 ◆ Araucaria araucana (monkey puzzle tree) ◆ Dalbergia nigra (Brazilian rosewood) ◆ Fitzroya cupressoides (alerce) 			 ◆ Import Permit ◆ Export Permit or Re-export Certificate designating source code W for specimens collected from the wild OR Presents one of the following CITES management authority-issued original Appendix I documents: 	Shipment on page 2-49
 ◆ Pilgerodendron uviferum (pilgerodendron) ◆ Podocarpus parlatorei (Parlatore's podocarp) 			 ◆ Export Permit or Re-export Certificate designating source code A for artificially propagated (plantation grown) material being traded for noncommercial purposes ◆ Other Certificate designating Pre-Convention specimens; and designating the date of acquisition or certification the specimens were acquired before the date first included in the CITES appendices 	
			Other permits may be required under 7CFR 319.40; see the important advisory at the beginning of this table Lacks the required CITES document	1. PLACE the shipment on HOLD 2. GO to <i>Violations</i> , Seizures, and Forfeitures on page 4-1

¹ Engaged in commercial business is defined as trade for the purpose of selling, bartering, collecting, or otherwise as a livelihood for gain or profit.

² Commercial trade in CITES Appendix I species originating from the wild is **prohibited**.

³ A CITES-issued original is defined as an original CITES document issued by a CITES Management Authority or an authority authorized by a CITES Management Authority.

Required Documents for Importation of Appendix II Timber Species The importation of CITES Appendix II timber species is permitted when presented with the appropriate CITES documentation for the following categories of trade:

- ◆ Articles derived from trees cut in the wild (when presented with a CITES management authority-issued CITES Export Permit or Re-export Certificate designating source code W for specimens collected from the wild)
- ◆ Articles derived from plantation-grown trees (when presented CITES management authority-issued CITES Export Permit or Re-export Certificate designating source code A for artificial propagation)
- ◆ Articles acquired prior to the date the CITES Convention listed the species (when presented with a CITES management authority-issued CITES Other Certificate designating Pre-Convention specimens; and designating the date of acquisition or certification the specimens were acquired before the date first included in the CITES appendices)

See **Table 2-3 on page 2-23** to determine which documents are required for the importation of CITES Appendix II regulated timber species.

TABLE 2-3 Determine Which Documents Are Needed for the Importation of CITES Appendix II Regulated **Timber Species**

If the article traded	And the country of	And the		
comes from:	origin is:	permittee is:	And the importer:	Then:



Use these guidelines in conjunction with 7CFR 319.40 (see the "Wood and Other Forest Products (Articles of the Timber and Lumber Industry)" section of the Miscellaneous and Processed Products Manual (available at http://www.aphis.usda.gov/import_export/plants/manuals/ports/downloads/ miscellaneous.pdf), and the Plant Protection Act. When applying these guidelines, first apply the regulations that prevent the entry of plant pests. In addition to PPQ Form 622, Protected Plant Permit, many wood and forest products also require PPQ Form 597, Import Permit for Plants and Plant Products (see also PPQ Form 585, Application to Import Timber or Timber Products).

(see also	J PPQ FUIII 303	э, аррисацин ю і	import nimber of nimber Products)·
◆ Caesalpinia echinata (pernambuco)	Any country	Engaged in commercial business ¹	-	GO to page 2-24
◆ Caryocar costaricense (ajillo)		Not engaged in commercial		GO to page 2-25
◆ Gonystylus spp. (ramin)		business		
◆ Guaiacum spp. (lignum vitae)				
Oreomunnea pterocarpa (gavilan)			-	
◆ Pericopsis elata (afrormosia)				
 ◆ Platymiscium pleiostachyum (cristóbal, granadillo) 				
 Pterocarpus santalinus (red sandalwood, redsanders) 				
◆ Swietenia humilis (Pacific Coast mahogany)				
Swietenia macrophylla ² (bigleaf mahogany)	The Americas ³	Engaged in commercial business ¹	-	GO to page 2-26
		Not engaged in commercial business	-	GO to page 2-26
	Other than The Americas		•	GO to page 2-27

TABLE 2-3 Determine Which Documents Are Needed for the Importation of CITES Appendix II Regulated Timber Species (continued)

If the article traded comes from:	And the country of origin is:	And the permittee is:	And the importer:	Then:
Swietenia mahogani (Caribbean mahogany)	Any country	Engaged in commercial business ¹	-	GO to page 2-28
		Not engaged in commercial business	-	GO to page 2-29
 ◆ Caesalpinia echinata (pernambuco) ◆ Caryocar costaricense (ajillo) 	Any country	commercial business ¹ Form 622 Protected Plant Permit, and one of the following CITES management authority-issued original ⁴	Form 622 Protected Plant Permit, and one of the following CITES management	GO to Step 5: Collect the Appropriate Documents Associated with the Shipment on page 2-49
 ◆ Gonystylus spp. (ramin) ◆ Guaiacum spp. (lignum vitae) ◆ Oreomunnea pterocarpa 			◆ Export Permit or Re-export Certificate designating source code W for specimens collected from the wild; or source code A for artificial propagation (plantation grown)	
(gavilan) ◆ Pericopsis elata (afrormosia) ◆ Platymiscium pleiostachyum (cristóbal, granadillo) ◆ Pterocarpus santalinus (red sandalwood, redsanders)			◆ Other Certificate designating Pre-Convention specimens; and designating the date of acquisition or certification the specimens were acquired before the date first included in the CITES appendices Other permits may be required under 7CFR 319.40;	
◆ Swietenia humilis (Pacific Coast mahogany)			see the important advisory at the beginning of this table Lacks the required CITES document	1. PLACE the shipment on HOLD 2. GO to Violations, Seizures, and Forfeitures on page 4-1
			Lacks PPQ Form 622, Protected Plant Permit Has an expired PPQ Form 622, General Permit or Protected Plant Permit	ALLOW the exporter to apply for a <i>Protected Plant Permit</i> (see <i>Application for a Protected Plant Permit</i> on page 2-53)
		Not engaged in commercial business	-	GO to page 2-25

TABLE 2-3 Determine Which Documents Are Needed for the Importation of CITES Appendix II Regulated Timber Species (continued)

If the article traded comes from:	And the country of origin is:	And the permittee is:	And the importer:	Then:
Swietenia macrophylla ² (bigleaf mahogany)	The Americas ³		-	GO to page 2-26
	Other than The Americas	_	-	GO to page 2-27
Swietenia mahogani (Caribbean mahogany)	Any country		-	GO to page 2-28
◆ Caesalpinia echinata (pernambuco)	Any country	Not engaged in commercial business	Presents one of the following CITES management authority-issued original ⁴ Appendix II documents:	GO to Step 5: Collect the Appropriate Documents Associated with the Shipment on page 2-49
◆ Caryocar costaricense (ajillo)		business	◆ Export Permit or Re-export	empment on page 2 17
◆ Gonystylus spp. (ramin)			Certificate designating source code W for specimens collected from	
◆ Guaiacum spp. (lignum vitae)			the wild; or source code A for artificial propagation	
◆ Oreomunnea pterocarpa (gavilan)			(plantation grown)◆ Other Certificate designating Pre-Convention	
◆ Pericopsis elata (afrormosia)			specimens; and designating the date of acquisition or certification	
 Platymiscium pleiostachyum (cristóbal, granadillo) 			the specimens were acquired before the date first included in the CITES appendices	
 Pterocarpus santalinus (red sandalwood, redsanders) 			Other permits may be required under 7CFR 319.40; see the important advisory at the beginning of this table	
◆ Swietenia humilis (Pacific Coast			Lacks the required CITES document	PLACE the shipment on HOLD
mahogany)				2. GO to <i>Violations</i> , <i>Seizures</i> , <i>and Forfeitures</i> on page 4-1
Swietenia macrophylla ² (bigleaf mahogany)	The Americas ³		-	GO to page 2-26
	Other than The Americas		-	GO to page 2-28

TABLE 2-3 Determine Which Documents Are Needed for the Importation of CITES Appendix II Regulated Timber Species (continued)

If the article traded comes from:	And the country of origin is:	And the permittee is:	And the importer:	Then:
Swietenia mahogani (Caribbean mahogany)	Any country	Engaged in commercial business ¹	-	GO to page 2-28
		Not engaged in commercial business	-	GO to page 2-29
Swietenia macrophylla² (bigleaf mahogany)	The Americas³ (includes articles originating in The Americas that were re-exported from another country), except Brazil and Nicaragua⁵ (see page 2-27)	Engaged in commercial business ¹	Presents a USDA-issued PPQ Form 622, Protected Plant Permit, and one of the following CITES-issued original Appendix II documents: Export Permit or Re-export Certificate designating source code W for specimens collected from the wild; or source code A for artificial propagation (plantation grown) Other Certificate designating Pre-Convention specimens; and designating the date of acquisition or certification that the specimens were acquired before the date first included in the CITES appendices Other permits may be required under 7CFR 319.40; see the important advisory at the beginning of this table	GO to Step 5: Collect the Appropriate Documents Associated with the Shipment on page 2-49
			Lacks the required CITES document	PLACE the shipment on HOLD
				2. GO to <i>Violations</i> , Seizures, and Forfeitures on page 4-1
			Lacks PPQ Form 622, Protected Plant Permit	ALLOW the exporter to apply for a <i>Protected Plant Permit</i>
			Has an expired <i>PPQ Form</i> 622, <i>General Permit</i> or <i>Protected Plant Permit</i>	(see Application for a Protected Plant Permit on page 2-53)

TABLE 2-3 Determine Which Documents Are Needed for the Importation of CITES Appendix II Regulated Timber Species (continued)

If the article traded comes from:	And the country of origin is:	And the permittee is:	And the importer:	Then:
Swietenia macrophylla ² (bigleaf mahogany)	The Americas³ (includes articles originating in The Americas that were re-exported from another country), except Brazil and Nicaragua⁵ (see page 2-27)	Not engaged in commercial business	Presents one of the following CITES-issued original Appendix II documents: ◆ Export Permit or Re-export Certificate designating source code W for specimens collected from the wild; or source code A for artificial propagation (plantation grown) ◆ Other Certificate designating Pre-Convention specimens; and designating the date of acquisition or certification the specimens were acquired before the date first included in the CITES appendices Other permits may be required under 7CFR 319.40; see the important advisory at the beginning of this table Lacks the required CITES document	GO to Step 5: Collect the Appropriate Documents Associated with the Shipment on page 2-49 1. PLACE the shipment on HOLD
			docament	2. GO to <i>Violations</i> , Seizures, and Forfeitures
Swietenia macrophylla ² (bigleaf mahogany)	Brazil and Nicaragua ⁵			PLACE the shipment on HOLD CONTACT your Regional CITES Specialist ⁶ for verification of the CITES documentation; if the CITES Specialist is not available, then contact the National CITES Coordinator
	Other than The Americas ³			1. REVIEW the shipping documents to verify the country of origin is not from The Americas 2. If not from The Americas, then this article is not regulated by CITES 3. EXIT this manual

TABLE 2-3 Determine Which Documents Are Needed for the Importation of CITES Appendix II Regulated Timber Species (continued)

If the article traded comes from:	And the country of origin is:	And the permittee is:	And the importer:	Then:
Swietenia mahogani (Caribbean mahogany)	Any country	Engaged in commercial business ¹	Presents a USDA-issued PPQ Form 622, Protected Plant Permit, and one of the following CITES-issued original ⁴ Appendix II documents:	GO to Step 5: Collect the Appropriate Documents Associated with the Shipment on page 2-49
			◆ Export Permit or Re-export Certificate designating source code W for specimens collected from the wild; or source code A for artificial propagation (plantation grown)	
			◆ Other Certificate designating Pre-Convention specimens; and designating the date of acquisition or certification the specimens were acquired before the date first included in the CITES appendices	
			Other permits may be required under 7CFR 319.40; see the important advisory at the beginning of this table	
			Lacks the required CITES document	1. PLACE the shipment on HOLD 2. GO to Violations, Seizures, and Forfeitures on page 4-1
			Lacks PPQ Form 622, Protected Plant Permit	ALLOW the exporter to apply for a <i>Protected Plant Permit</i>
			Has an expired <i>PPQ Form</i> 622, <i>General Permit</i> or <i>Protected Plant Permit</i>	(see Application for a Protected Plant Permit on page 2-53)

TABLE 2-3 Determine Which Documents Are Needed for the Importation of CITES Appendix II Regulated **Timber Species (continued)**

If the article traded comes from:	And the country of origin is:	And the permittee is:	And the importer:	Then:
Swietenia mahogani (Caribbean mahogany)	Any country	Not engaged in commercial business	Presents one of the following CITES-issued original⁴ Appendix II documents: ◆ Export Permit or Re-export Certificate designating source code W for specimens collected from the wild; or source code A for artificial propagation (plantation grown) ◆ Other Certificate designating Pre-Convention specimens; and designating the date of acquisition or certification the specimens were acquired before the date first included in the CITES appendices Other permits may be required under 7CFR 319.40; see the important advisory at the beginning of this table Lacks the required CITES	GO to Step 5: Collect the Appropriate Documents Associated with the Shipment on page 2-49 1. PLACE the shipment on
			document	HOLD 2. GO to <i>Violations</i> , <i>Seizures</i> , <i>and Forfeitures</i>

- 1 Engaged in commercial business is defined as trade for the purpose of selling, bartering, collecting, or otherwise as a livelihood for gain or profit.
- 2 Listed by the Convention to include the Swietenia macrophylla populations of The Americas only. Swietenia macrophylla trees cut in any country other than The Americas are not regulated by CITES.
- 3 The Americas include Central America, North America (includes Mexico only), and South America. The Americas also includes articles that originated in The Americas, but were re-exported from another country.
- 4 A CITES-issued original is defined as an original CITES document issued by a CITES Management Authority or an authority authorized by a CITES Management Authority.
- 5 There is a moratorium on the export of Swietenia macrophylla (bigleaf mahogany) from Brazil and Nicaragua.
- 6 CITES Specialist for PPQ Eastern Region, John Arcery, e-mail john.n.arcery@aphis.usda.gov; CITES Specialist for PPQ Western Region, Timothy Torbett, e-mail timothy.j.torbett@aphis.usda.gov. National CITES Coordinator, John Veremis, e-mail john.veremis@aphis.usda. gov; FAX 301-734-3560.

Required
Documents for
Importation of
Appendix III
Timber Species

The importation of CITES Appendix III timber species is permitted when presented with the appropriate documentation issued by a CITES management authority for the following categories of trade:

- ◆ Articles derived from trees cut in the wild originating from a country that included the species in Appendix III (when presented with a CITES management authority-issued CITES Export Permit or Re-export Certificate designating source code W for specimens collected from the wild
- ◆ Articles derived from trees cut in the wild originating from a country **other than** the country that included the species in Appendix III (when presented with a CITES management authority-issued CITES Certificate of Origin or Re-export Certificate designating source code W
- ◆ Articles derived from plantation-grown trees (when presented with a CITES management authority-issued CITES Export Permit or Re-export Certificate designating source code A for artificial propagation)
- ◆ Articles acquired prior to the date the CITES Convention listed the species (when presented with a CITES management authority-issued CITES Other Certificate designating Pre-Convention specimens; and designating the date of acquisition or certification the specimens were acquired before the date first included in the CITES appendices

See **Table 2-4 on page 2-31** to determine which documents are required for the importation of CITES Appendix III regulated timber species.

TABLE 2-4 Determine Which Documents Are Needed for the Importation of CITES Appendix III Timber **Species**

If the timber	And the country	And the permittee		
species is:	of origin is:	is:	And the importer:	Then:



Use these quidelines in conjunction with 7CFR 319.40 (see the "Wood and Other Forest Products (Articles of the Timber and Lumber Industry)" section of the *Miscellaneous and Processed Products* Manual (available at http://www.aphis.usda.gov/import_export/plants/manuals/ports/downloads/ miscellaneous.pdf), and the Plant Protection Act. When applying these guidelines, first apply the regulations that prevent the entry of plant pests. In addition to PPQ Form 622, Protected Plant Permit, many wood and forest products also require PPQ Form 597, Import Permit for Plants and Plant Products (see also PPQ Form 585, Application to Import Timber or Timber Products).

Bulnesia sarmientoi (gaiacwood)	Argentina (includes articles originating in	Engaged in commercial business ²	GO to page 2-33
	Argentina that were re-exported from another country)	Not engaged in commercial business	GO to page 2-33
	Other than Argentina		GO to page 2-35
Cedrela odorata (Spanish cedar)	Colombia, Guatemala, or Peru ¹	Engaged in commercial business ²	GO to page 2-37
	(includes articles originating in Columbia, Guatemala, or Peru that were re-exported from another country)	Not engaged in commercial business	GO to page 2-38
	Other than Columbia, Guatemala, or Peru		GO to page 2-38
◆ Dalbergia retusa (Nicaraguan	Guatemala (includes articles originating in	Engaged in commercial business ²	GO to page 2-39
rosewood) • Dalbergia Stevensonii (Honduran	Guatemala that were re-exported from another country)	Not engaged in commercial business	GO to page 2-39
rosewood)	Other than Guatemala		GO to page 2-40

TABLE 2-4 Determine Which Documents Are Needed for the Importation of CITES Appendix III Timber Species (continued)

If the timber species is:	And the country of origin is:	And the permittee is:	And the importer:	Then:
Dipteryx panamensis (almendro)	Costa Rica or Nicaragua (includes articles	Engaged in commercial business ²		GO to page 2-41
	originating in Costa Rica or Nicaragua that were re-exported from another country) Other than Costa Rica or Nicaragua	Not engaged in commercial business		GO to page 2-41
		Engaged in commercial business ²		GO to page 2-43
		Not engaged in commercial business		GO to page 2-43
◆ Magnolia liliifera var. obovata	Nepal (includes articles originating in	Engaged in commercial business ²		GO to page 2-45
◆ Podocarpus neriifolius (podocarp)	Nepal that were re-exported from another country)	Not engaged in commercial business		G0 to page 2-45
◆ Tetracentron sinense (Tetracentron) Other than N	Other than Nepal	Engaged in commercial business ²		Go to page 2-47
		Not engaged in commercial business		GO to page 2-47

TABLE 2-4 Determine Which Documents Are Needed for the Importation of CITES Appendix III Timber Species (continued)

If the timber species is:	And the country of origin is:	And the permittee is:	And the importer:	Then:									
Bulnesia sarmientoi (gaiacwood)	Argentina (includes articles originating in Argentina that were re-exported	Engaged in commercial business ²	Presents a USDA-issued PPQ Form 622, Protected Plant Permit, and one of the following CITES-issued original ³ Appendix III documents:	GO to Step 5: Collect the Appropriate Documents Associated with the Shipment on page 2-49									
	from another country)		◆ Export Permit or Re-export Certificate designating source code W for specimens collected from the wild; or source code A for artificial propagation (plantation grown)										
			◆ Other Certificate designating Pre-Convention specimens; and designating the date of acquisition or certification the specimens were acquired before the date first included in the CITES appendices										
			Other permits may be required under 7CFR 319.40; see the important advisory at the beginning of this table										
			Lacks the required CITES document	1. PLACE the shipment on HOLD									
													2. GO to <i>Violations</i> , <i>Seizures</i> , <i>and Forfeitures</i> on page 4-1
			Lacks PPQ Form 622, Protected Plant Permit	ALLOW the exporter to apply for a <i>Protected Plant Permit</i> (see <i>Application for a Protected Plant Permit</i> on page 2-53)									
			Has an expired PPQ Form 622, General Permit or Protected Plant Permit										

TABLE 2-4 Determine Which Documents Are Needed for the Importation of CITES Appendix III Timber Species (continued)

If the timber species is:	And the country of origin is:	And the permittee is:	And the importer:	Then:				
Bulnesia sarmientoi (gaiacwood)	Argentina (includes articles originating in Argentina that were re-exported from another country)	Not engaged in commercial business	Presents one of the following CITES-issued original ³ Appendix III documents: • Export Permit or Re-export Certificate designating source code W for specimens collected from the wild; or source code A for artificial propagation (plantation grown)	GO to Step 5: Collect the Appropriate Documents Associated with the Shipment on page 2-49				
								 Other Certificate designating Pre-Convention specimens; and designating the date of acquisition or certification the specimens were acquired before the date first included in the CITES appendices
			Other permits may be required under 7CFR 319.40; see the important advisory at the beginning of this table					
			Lacks the required CITES document	PLACE the shipment on HOLD GO to Violations, Seizures, and Forfeitures on page 4-1				

TABLE 2-4 Determine Which Documents Are Needed for the Importation of CITES Appendix III Timber Species (continued)

If the timber species is:	And the country of origin is:	And the permittee is:	And the importer:	Then:							
Bulnesia sarmientoi (gaiacwood)	Other than Argentina	Engaged in commercial business ²	Presents a USDA-issued PPQ Form 622, Protected Plant Permit and one of the following Appendix III CITES-issued original ³ documents:	GO to Step 5: Collect the Appropriate Documents Associated with the Shipment on page 2-49							
			◆ Certificate of Origin ⁴								
			◆ Re-export Certificate designating source code W for specimens collected from the wild; or source code A for artificial propagation (plantation grown)								
			 Other Certificate designating Pre-Convention specimens; and designating the date of acquisition or certification the specimens were acquired before the date first included in the CITES appendices 								
										Other permits may be required under 7CFR 319.40; see the important advisory at the beginning of this table	
			Lacks the required CITES document	PLACE the shipment on HOLD GO to <i>Violations</i> ,							
				Seizures, and Forfeitures on page 4-1							
		Lacks PPQ Form 622, Protected Plant Permit	ALLOW the exporter to apply for a Protected Plant								
			Has an expired PPQ Form 622, General Permit or Protected Plant Permit	Permit (see Application for a Protected Plant Permit on page 2-53)							

TABLE 2-4 Determine Which Documents Are Needed for the Importation of CITES Appendix III Timber Species (continued)

If the timber species is:	And the country of origin is:	And the permittee is:	And the importer:	Then:
Bulnesia sarmientoi (gaiacwood)	Other than Argentina	Not engaged in commercial	REQUIRE one the following Appendix III CITES-issued original ³ documents:	GO to Step 5: Collect the Appropriate Documents Associated with the
		business	◆ Certificate of Origin ⁴	Shipment on page 2-49
			◆ Re-export Certificate designating source code W for specimens collected from the wild; or source code A for artificial propagation (plantation grown)	
			◆ Other Certificate designating Pre-Convention specimens; and designating the date of acquisition or certification the specimens were acquired before the date first included in the CITES appendices	
			Other permits may be required under 7CFR 319.40; see the important advisory at the beginning of this table	
			Lacks the required CITES document	PLACE the shipment on HOLD
				2. GO to <i>Violations</i> , Seizures, and Forfeitures on page 4-1

TABLE 2-4 Determine Which Documents Are Needed for the Importation of CITES Appendix III Timber Species (continued)

If the timber species is:	And the country of origin is:	And the permittee is:	And the importer:	Then:	
Cedrela odorata (Spanish cedar)	Colombia, Guatemala, or Peru ¹ (includes articles originating in Columbia, Guatemala, or Peru that were re-exported from another country)	Engaged in commercial business ²	Presents a USDA-issued PPQ Form 622, Protected Plant Permit, and one of the following CITES-issued original³ Appendix Ill documents: • Export Permit or Re-export Certificate designating source code W for specimens collected from the wild; or source code A for artificial propagation (plantation grown) • Other Certificate designating Pre-Convention specimens; and designating the date of acquisition or certification the specimens were acquired before the date first included in the CITES appendices Other permits may be required under 7CFR 319.40; see the important advisory at the	GO to Step 5: Collect the Appropriate Documents Associated with the Shipment on page 2-49	
				beginning of this table Lacks the required CITES document	PLACE the shipment on HOLD Go to <i>Violations</i> , Seizures, and
			Lacks PPQ Form 622, Protected	Forfeitures on page 4-1 ALLOW the exporter to	
			Plant Permit	apply for a Protected Plant Permit	
				Has an expired PPQ Form 622, General Permit or Protected Plant Permit	(see Application for a Protected Plant Permit on page 2-53)

TABLE 2-4 Determine Which Documents Are Needed for the Importation of CITES Appendix III Timber Species (continued)

If the timber species is:	And the country of origin is:	And the permittee is:	And the importer:	Then:
Cedrela odorata (Spanish cedar)	Colombia, Guatemala, or Peru ¹ (includes articles originating in Columbia, Guatemala, or Peru that were re-exported from another country)		Presents one of the following CITES-issued original³ Appendix III documents: ◆ Export Permit or Re-export Certificate designating source code W for specimens collected from the wild; or source code A for artificial propagation (plantation grown) ◆ Other Certificate designating Pre-Convention specimens; and designating the date of acquisition or certification the specimens were acquired before the date first included in the CITES appendices Other permits may be required under 7CFR 319.40; see the important advisory at the beginning of this table Lacks the required CITES	GO to Step 5: Collect the Appropriate Documents Associated with the Shipment on page 2-49
			document	HOLD 2. GO to <i>Violations</i> , Seizures, and Forfeitures on page 4-1
	Other than Colombia, Guatemala, or Peru		•	REVIEW the shipping documents to verify the country of origin is other than Colombia, Guatemala, or Peru; then this article is not regulated by CITES EXIT this manual

TABLE 2-4 Determine Which Documents Are Needed for the Importation of CITES Appendix III Timber Species (continued)

If the timber species is:	And the country of origin is:	And the permittee is:	And the importer:	Then:
 Dalbergia retusa (Nicaraguan rosewood) Dalbergia stevensonii (Honduran rosewood) 	Guatemala (includes articles originating in Guatemala that were re-exported from another country)	Engaged in commercial business	Presents a USDA-issued PPQ Form 622, Protected Plant Permit, and one of the following CITES-issued original³ Appendix Ill documents: ◆ Export Permit or Re-export Certificate designating source code W for specimens collected from the wild; or source code A for artificial propagation (plantation grown) ◆ Other Certificate designating Pre-Convention specimens; and designating the date of acquisition or certification the specimens were acquired before the date first included in the CITES appendices Other permits may be required under 7CFR 319.40; see the important advisory at the beginning of this table	GO to Step 5: Collect the Appropriate Documents Associated with the Shipment on page 2-49
			Lacks the required CITES document	PLACE the shipment on HOLD Go to Violations, Seizures, and Forfeitures on page 4-1
			Lacks PPQ Form 622, Protected Plant Permit	ALLOW the exporter to apply for a <i>Protected Plant</i>
			Has an expired PPQ Form 622, General Permit or Protected Plant Permit	Permit (see Application for a Protected Plant Permit on page 2-53)

TABLE 2-4 Determine Which Documents Are Needed for the Importation of CITES Appendix III Timber Species (continued)

If the timber species is:	And the country of origin is:	And the permittee is:	And the importer:	Then:
 ◆ Dalbergia retusa (Nicaraguan rosewood) ◆ Dalbergia stevensonii (Honduran rosewood) 	Guatemala (includes articles originating in Guatemala that were re-exported from another country)	Not engaged in commercial business	Presents one of the following CITES-issued original³ Appendix III documents: ◆ Export Permit or Re-export Certificate designating source code W for specimens collected from the wild; or source code A for artificial propagation (plantation grown) ◆ Other Certificate designating Pre-Convention specimens; and designating the date of acquisition or certification the specimens were acquired before the date first included in the CITES appendices Other permits may be required under 7CFR 319.40; see the important advisory at the beginning of this table Lacks the required CITES document	1. PLACE the shipment on HOLD 2. GO to Violations,
				Seizures, and Forfeitures on page 4-1
 ◆ Dalbergia retusa (Nicaraguan rosewood) ◆ Dalbergia stevensonii (Honduran rosewood) 	Other than Guatemala		•	REVIEW the shipping documents to verify the country of origin is other than Guatemala; this article is not regulated by CITES EXIT this manual

TABLE 2-4 Determine Which Documents Are Needed for the Importation of CITES Appendix III Timber Species (continued)

If the timber species is:	And the country of origin is:	And the permittee is:	And the importer:	Then:
panamensis Nica (inc orig Cos Nica wer from	Costa Rica or Nicaragua (includes articles originating in Costa Rica or Nicaragua that were re-exported from another country)	licaragua commercial business ² riginating in osta Rica or licaragua that vere re-exported om another	Presents a USDA-issued PPQ Form 622, General Plant Permit or Protected Plant Permit, and one of the following CITES-issued original ³ Appendix III documents: • Export Permit or Re-export Certificate designating source code W for specimens collected from the wild; or source code A for artificial propagation (plantation grown) • Other Certificate designating Pre-Convention specimens;	GO to Step 5: Collect the Appropriate Documents Associated with the Shipment on page 2-49
			and designating the date of acquisition or certification the specimens were acquired before the date first included in the CITES appendices	1. PLACE the shipment on HOLD 2. GO to Violations, Seizures, and Forfeitures on page 4-1
			Other permits may be required under 7CFR 319.40; see the important advisory at the beginning of this table	
			Lacks the required CITES document	
		Lacks PPQ Form 622, Protected Plant Permit	1. ALLOW the exporter to apply for a <i>Protected</i>	
			Has an expired PPQ Form 622, General Permit or Protected Plant Permit	Plant Permit 2. GO Application for a Protected Plant Permit on page 2-53

TABLE 2-4 Determine Which Documents Are Needed for the Importation of CITES Appendix III Timber Species (continued)

If the timber species is:	And the country of origin is:	And the permittee is:	And the importer:	Then:
Dipteryx panamensis (almendro)	(includes articles comm	Not engaged in commercial business	Presents one of the following CITES-issued original ³ Appendix III documents: • Export Permit or Re-export Certificate designating source code W for specimens collected from the wild; or source code A for artificial propagation (plantation grown) • Other Certificate designating Pre-Convention specimens;	GO to Step 5: Collect the Appropriate Documents Associated with the Shipment on page 2-49
			and designating the date of acquisition or certification the specimens were acquired before the date first included in the CITES appendices Other permits may be required	
		under 7CFR 319.40; see the important advisory at the beginning of this table		
			Lacks the required CITES document	1. PLACE the shipment on HOLD 2. GO to Violations, Seizures, and Forfeitures on page 4-1

TABLE 2-4 Determine Which Documents Are Needed for the Importation of CITES Appendix III Timber Species (continued)

If the timber species is:	And the country of origin is:	And the permittee is:	And the importer:	Then:				
Dipteryx panamensis (almendro)	Other than Costa Rica or Nicaragua	Engaged in commercial business ²	Presents a USDA-issued PPQ Form 622, General Plant Permit or Protected Plant Permit, and one of the following CITES-issued original ³ Appendix III documents:	GO to Step 5: Collect the Appropriate Documents Associated with the Shipment on page 2-49				
			◆ Certificate of Origin ⁴					
			◆ Export Permit or Re-export Certificate designating source code W for specimens collected from the wild; or source code A for artificial propagation (plantation grown)					
			 Other Certificate designating Pre-Convention specimens; and designating the date of acquisition or certification the specimens were acquired before the date first included in the CITES appendices 					
							Other permits may be required under 7CFR 319.40; see the important advisory at the beginning of this table	
			Lacks the required CITES document	PLACE the shipment on HOLD				
					2. GO to <i>Violations</i> , Seizures, and Forfeitures on page 4-1			
		Lacks PPQ Form 622, Protected Plant Permit	ALLOW the exporter to apply for a Protected Plant					
		Has an expired PPQ Form 622, General Permit or Protected Plant Permit	Permit (see Application for a Protected Plant Permit on page 2-53)					

TABLE 2-4 Determine Which Documents Are Needed for the Importation of CITES Appendix III Timber Species (continued)

If the timber species is:	And the country of origin is:	And the permittee is:	And the importer:	Then:																
Dipteryx panamensis (almendro)	namensis Rica or	Not engaged in commercial business	Presents one of the following CITES-issued original ³ Appendix III documents:	GO to Step 5: Collect the Appropriate Documents Associated with the																
			◆ Certificate of Origin ⁴	Shipment on page 2-49																
			◆ Export Permit or Re-export Certificate designating source code W for specimens collected from the wild; or source code A for artificial propagation (plantation grown)																	
			◆ Other Certificate designating Pre-Convention specimens; and designating the date of acquisition or certification the specimens were acquired before the date first included in the CITES appendices																	
													ľ							Other permits may be required under 7CFR 319.40; see the important advisory at the beginning of this table
			Lacks the required CITES document	PLACE the shipment on HOLD																
				2. GO to <i>Violations</i> , <i>Seizures</i> , <i>and Forfeitures</i> on page 4-1																

TABLE 2-4 Determine Which Documents Are Needed for the Importation of CITES Appendix III Timber Species (continued)

If the timber species is:	And the country of origin is:	And the permittee is:	And the importer:	Then:
 ◆ Magnolia liliifera var. obovata ◆ Podocarpus neriifolius (podocarp) ◆ Tetracentron sinense (Tetracentron) 	a var. (includes articles originating in Nepal that were re-exported from another country) centron se	business ²	Presents a USDA-issued PPQ Form 622, Protected Plant Permit, and one of the following Appendix III CITES-issued original ³ documents: • Export Permit or Re-export Certificate designating source code W for specimens collected from the wild; or	GO to Step 5: Collect the Appropriate Documents Associated with the Shipment on page 2-49
			source code A for artificial propagation (plantation grown) ◆ Other Certificate designating Pre-Convention specimens; and designating the date of acquisition or certification the specimens were acquired before the date first included in the CITES appendices Other permits may be required under 7CFR 319.40; see the important advisory at the beginning of this table	
			Lacks the required CITES document	1. PLACE the shipment on HOLD 2. GO to Violations, Seizures, and Forfeitures on page 4-1
			Lacks PPQ Form 622, Protected Plant Permit Has an expired PPQ Form 622,	ALLOW the exporter to apply for a <i>Protected Plant Permit</i> (see <i>Application</i>
			General Permit or Protected Plant Permit	for a Protected Plant Permit on page 2-53)

TABLE 2-4 Determine Which Documents Are Needed for the Importation of CITES Appendix III Timber Species (continued)

If the timber species is:	And the country of origin is:	And the permittee is:	And the importer:	Then:
◆ Magnolia liliifera var. obovata	Nepal (includes articles originating in Nepal that were re-exported from another country)	Not engaged in commercial business	Presents one of the following Appendix III CITES-issued original ³ documents:	GO to Step 5: Collect the Appropriate Documents Associated with the Shipment on page 2-49
 ◆ Podocarpus neriifolius (podocarp) ◆ Tetracentron sinense (Tetracentron) 			◆ Export Permit or Re-export Certificate designating source code W for specimens collected from the wild; or source code A for artificial propagation (plantation grown)	
(Tetraceritron)			◆ Other Certificate designating Pre-Convention specimens; and designating the date of acquisition or certification the specimens were acquired before the date first included in the CITES appendices	
			Other permits may be required under 7CFR 319.40; see the important advisory at the beginning of this table	
			Lacks the required CITES document	PLACE the shipment on HOLD GO to Violations, Seizures, and Forfeitures on page 4-1

TABLE 2-4 Determine Which Documents Are Needed for the Importation of CITES Appendix III Timber Species (continued)

If the timber species is:	And the country of origin is:	And the permittee is:	And the importer:	Then:						
◆ Magnolia liliifera var. obovata	Other than Nepal	Engaged in commercial business ²	commercial	commercial	Presents a USDA-issued PPQ Form 622, Protected Plant Permit, and one of the following Appendix III CITES-issued	GO to Step 5: Collect the Appropriate Documents Associated with the Shipment on page 2-49				
◆ Podocarpus neriifolius			original³ documents: ◆ Certificate of Origin⁴	Shipment on page 2-47						
◆ Tetracentron sinense (Tetracentron)	sinense		Export Permit or Re-export Certificate designating source code W for specimens collected from the wild; or source code A for artificial propagation (plantation grown)							
			◆ Other Certificate designating Pre-Convention specimens; and designating the date of acquisition or certification the specimens were acquired before the date first included in the CITES appendices							
			Other permits may be required under 7CFR 319.40; see the important advisory at the beginning of this table							
									Lacks the required CITES document	PLACE the shipment on HOLD Go to Violations, Seizures, and Forfeitures on page 4-1
			Lacks PPQ Form 622, Protected Plant Permit	ALLOW the exporter to apply for a Protected Plant						
			Has an expired PPQ Form 622, General Permit or Protected Plant Permit	Permit (see <i>Application</i> for a <i>Protected Plant Permit</i> on page 2-53)						

TABLE 2-4 Determine Which Documents Are Needed for the Importation of CITES Appendix III Timber Species (continued)

If the timber species is:	And the country of origin is:	And the permittee is:	And the importer:	Then:
 Magnolia liliifera var. obovata Podocarpus neriifolius (podocarp) Tetracentron sinense (Tetracentron) 	Other than Nepal	Not engaged in commercial business	REQUIRE one of the following Appendix III CITES-issued original³ documents: ◆ Certificate of Origin⁴ ◆ Export Permit or Re-export Certificate designating source code W for specimens collected from the wild; or source code A for artificial propagation (plantation grown) ◆ Other Certificate designating Pre-Convention specimens; and designating the date of acquisition or certification the specimens were acquired before the date first included in the CITES appendices Other permits may be required under 7CFR 319.40; see the important advisory at the beginning of this table	GO to Step 5: Collect the Appropriate Documents Associated with the Shipment on page 2-49
			Lacks the required CITES document	PLACE the shipment on HOLD Go to Violations, Seizures, and Forfeitures on page 4-1

¹ Listed on CITES Appendix III by Colombia for Cedrela odorata populations of Colombia only, by Guatemala for populations of Guatemala only, and by Peru for Cedrela odorata populations of Peru only. Cedrela odorata trees cut in any country other than Colombia, Guatemala, or Peru are not regulated by CITES.

² Engaged in commercial business is defined as trade for the purpose of selling, bartering, collecting, or otherwise as a livelihood for gain or profit.

³ A CITES-issued original is defined as an original CITES document issued by a CITES Management Authority or an authority authorized by a CITES Management Authority.

⁴ Some CITES Management Authorities will issue a CITES Export Permit in place of a CITES Certificate of Origin.

Step 5: Collect the Appropriate Documents Associated with the Shipment

Collect the following documents associated with the shipment:

- ◆ Original CITES Export documents issued by the exporting country's CITES Management Authority
- ◆ USDA-issued *Protected Plant Permit*, for importers engaged in the commercial trade of CITES listed plants (see *PPQ Form 622*, *Protected Plant Permit* on page A-17 and *PPQ Form 621*, *Application for Protected Plant Permit to Engage in Business of Importing, Exporting, or Re-exporting...* on page A-13)
 - If the importer does not have a permit, then you may allow the importer to apply for one (see Step 7: Ensure the Protected Plant Permit Has Not Expired on page 2-53 and follow the directions for allowing the importer to renew an expired permit)
- Cargo paperwork associated with the shipment (such as bill of lading, air waybill, U.S. Customs entry, invoice, and dimensional specification sheets²)

Timber for Importation that Has Been Re-exported from Another Country You may encounter CITES regulated timber species, or logs or articles made from regulated timber species and offered for importation that have been re-exported from another country.

EXAMPLE

A shipment of Mexican lignum vitae (*Guaiacum officinale*) lumber may be re-exported from Canada to the U.S. In this case, the shipment requires a CITES Re-export Certificate from the Canadian Management Authority.

EXAMPLE

A shipment of Peruvian Spanish cedar (*cedrela odorata*) lumber may be re-exported from Bolivia to the U.S. In this case, the shipment requires a CITES Re-export Certificate from the Bolivian Management Authority.

For such re-exported shipments continue using these guidelines, but verify the validity of the Re-export Certificate from the Management Authority in the country from which the shipment is being re-exported rather than a CITES document from where the lumber was cut.

Continue to **Step 6: Verify the CITES Document Is Authentic and Acceptable** on page 2-50.

² Dimensional specification sheets are used for articles that are imported in quantities expressed in cubic meters, square meters, or board feet, and inventory the size of each piece of lumber or veneer in each bundle shipped. Usually there will be more than one dimensional inventory sheet with each shipment.

Step 6: Verify the CITES Document Is Authentic and Acceptable Compare the CITES document accompanying the shipment to an official example of that country's document provided in *Appendix D* to verify that they match. If an example of a CITES document for a particular country is **not** provided, then see the *Standard CITES*Form on page D-8, and pay close attention to the instructions for *Block 6* in Table 2-5.



Do not accept a CITES Permit or Certificate that is altered, modified, or crossed-out unless the modification or crossing out has been authenticated by the stamp and signature of the authority issuing the document.

If you are presented with an altered or questionable CITES document, then place the shipment on HOLD and contact a PPQ Regional Botantist through proper channels for assistance.

See the instructions in **Table 2-5 on page 2-51** to verify that the CITES document is valid.

TABLE 2-5 Instructions for CITES Document Verification and Validation

Standardized Block No.		Instructions		
IMPORT	numbers may vary a	rdized Block No. above refers to the block location on a standard CITES form; these ccording to the difference in format used by each country.		
1	Permit Number and Type of Document Issued	VERIFY the type of CITES document presented (Export Permit/Certificate, Certificate of Origin, Re-export Certificate, or Other) corresponds with the category of trade		
2	Expiration Date	VERIFY that the document has not expired. The validity of a CITES document expires at midnight (local time at the place of presentation) on the date indicated on the document. All activities, including but not limited to transport and presentation for import must be completed before that time If the document has expired or was issued retrospectively, then STOP processing the importation PLACE the shipment on HOLD and CONTACT a PPQ Regional Botanist (through proper channels) for assistance		
		A CITES Certificate of Origin may be valid for up to 12 months after the issuance date. A CITES Export Permit or Re-export Certificate may be valid for up to 6 months after the issuance date; however, under specific circumstances detailed in <i>Conference Resolution 12.3, Section XI</i> (see page B-4), the CITES Management Authority can extend the expiration date of an Export Permit or Re-export Certificate.		
3 & 4	Name and Address of Importer and Exporter	 VERIFY that the name and address of the importer and exporter matches the information on the accompanying shipping documents VERIFY that the CITES document designates a U.S. consignee If you are presented with a CITES document addressed to a foreign company, then PLACE the shipment on HOLD and CONTACT a PPQ Regional Botanist through proper channels Although Conference Resolution 12.3, Section XI (see page B-4), accommodates for rerouting and a change of destination, this resolution is intended for the sale of logs, lumber, or veneer of CITES Appendix II or III timber species to a U.S. company while a 		
		shipment is in transit. The resolution does not apply to a U.S. company utilizing a CITES document issued to a foreign affiliate's address.		
5	Special Conditions	VERIFY that the shipment meets all special conditions placed on the shipment by the issuing Management Authority		
6	Name and Address of the Issuing Management Authority	 CONFIRM by comparing to an example of that country's CITES document, the name and address on the document is the legitimate issuing authority (<i>Appendix D</i>) If the issuing authority's name and address does not match the example or copy of a CITES document for the country is not provided, then GO to the CI database for a list of names and addresses of all the management authorit (see http://www.cites.org/common/directy/e_directy.html) 		

TABLE 2-5 Instructions for CITES Document Verification and Validation (continued)

Standardized Block No.		Instructions	
7 & 8	Scientific name (genus and species) and common name	VERIFY by review of the shipping documents and later by inspection of the commodity, that the scientific name of the article matches the items being imported	
9	Description of the specimens	VERIFY by review of the shipping documents and later by inspection of the commodity, that the description of the article matches the items being imported	
10	Appendix Number	VERIFY the CITES Appendix number (of the species being imported) listed and found in Table 2-1 agrees with the Appendix number listed on the CITES document	
11	Quantity (including unit)	VERIFY the quantity entered agrees with the quantity declared on the accompanying shipping documents (see Step 8: Verify the Quantities Are Authorized) and by inspection of the commodity (see Step 9: Inspect the Shipment)	
13	Permit/certificate issued by Place/Date/Official Seal	VERIFY the date of issuance is on or prior to the date of lading (date of export). This information can be found on the bill of lading or air waybill If presented with a retrospectively-issued¹ CITES document, then DO NOT ACCEPT; CONTACT your regional CITES Specialist	

¹ A retrospectively-issued CITES document is one that was issued after the date the shipment was exported (date of lading).

If the CITES document is presented to you with incomplete or inaccurate information, or the document has expired³, or the document was issued retrospectively, or you **cannot** verify any item on the document (listed in **Table 2-5**), then STOP processing the importation. Place the shipment on HOLD and contact a PPQ Regional Botanist (through proper channels) for assistance.

If the CITES document is acceptable, then continue to **Step 7: Ensure the Protected Plant Permit Has Not Expired**.

³ The validity of a CITES document expires at midnight (local time at the place of presentation) on the date indicated on the document. All activities, including but not limited to transport and presentation for import must be completed before that time.

If the importer **does not** have a *PPQ Form 622, Protected Plant Permit* or the permit has expired, then continue to *Application for a Protected Plant Permit* below. Previously-issued *General Permits* have now expired.

Application for a Protected Plant Permit

A new application is required for both first-time applicants and upon expiration of the currently-held *General Permit* or *Protected Plant Permit*.



If the importer is a repeat violator who has disregarded your instructions to secure a *Protected Plant Permit*, then go to *Violations of USDA Regulations* on page 4-2 before continuing in this section.

Use the following procedures for having the importer apply for the USDA-issued *PPQ Form 622, Protected Plant Permit:*

- 1. Call the Permit Unit at either 877/770-5990 (toll free number), or 301/734-8332. If using the toll free number, press '3' to reach the Plants Desk and ask for a *Protected Plant Permit* number.
- 2. Write the Protected Plant Permit number at the top of the application, PPQ Form 621, Application for Protected Plant Permit to Engage in the Business of Importing Exporting, or Re-exporting Terrestrial Plants.
- 3. Have the importer complete the application. Collect a check from the importer for \$70, made payable to "Plant Protection and Quarantine".
- 4. Mail the completed PPQ Form 621 along with the check to the following address:

USDA-APHIS-PPQ PPQ Permit Unit 4700 River Road, Unit 136 Riverdale, MD 20737-1236

Once you are satisfied that the importer has submitted the required application and fee, then continue to process the importation.

Step 8: Verify the Quantities Are Authorized

Review the entry paperwork accompanying the shipment to verify the quantity being imported corresponds with the quantity authorized on the CITES document (see *Block 11* on the standard CITES form).

The unit of quantity listed on a CITES document will vary according to the type of article. A list of commodities and the corresponding unit of measure or quantity (as recommended by the Convention or commonly used on CITES documents) follows in **Figure 2-4** below.

Commodity	Unit
Dowels	Cubic meters (m³)
Logs	Cubic meters (m³)
Lumber	Cubic meters (m ³) or board feet (bf)
Miscellaneous (furniture, pool cues, tool handles, and other similar manufactured items)	Cubic meters (m ³), number (no.), or kilograms (kg)
Molding	Cubic meters (m³)
Musical instruments	Number (no.)
Plywood	Square meters (m ²) or cubic meters (m ³)
Veneer	Square meters (m ²) or cubic meters (m ³)

FIGURE 2-4 List of Commodities and Corresponding Units of Measure

For articles that are being imported in quantities recorded in units of cubic meters, square meters, or board feet, review the dimensional specification sheets or dimensional inventory tally sheets to more accurately determine the quantity shipped. To verify that the dimensional calculations on the entry papers equal the total quantity recorded on the CITES document, you may need to convert from one unit of quantity to another. See *Appendix C*, *Conversion Formulas*.

Continue to *Step 9: Inspect the Shipment*, to confirm the actual quantity shipped.

Step 9: Inspect the Shipment

In addition to inspecting for plant pests, physically inspect the shipment to assess the actual quantity being imported.

You may have to overcome the following difficulties in assessing the volume of material being shipped:

- Accessibility of containerized cargo
- **♦** Enormity of the shipment
- ◆ Identity of the pallets comprising the shipment
- ♦ Bundles of lumber consisting of boards of various sizes

To inspect a representative sample of the shipment, assess the quantity of the shipment, and review the invoice, packing list, or dimensional specification sheets accompanying the consignment. Then determine the quantity of the representative unit (such as box, bundle, carton, etc.) of the shipment to sample. Continue to **Table 2-6** below.

TABLE 2-6 Determine the Quantity of a Representative Unit for Inspection

If:	Then:
Quantity recorded on the CITES document is by weight	VERIFY that the weight of the unit you chose to inspect matches the unit's weight as listed on the invoice or packing list
Quantity recorded on the CITES document is by number of pieces	VERIFY that the number of pieces in the unit you chose to inspect matches the unit's number of pieces as listed on the invoice or packing list
Quantity recorded on the CITES document is in cubic meters, square meters, or board feet	CONDUCT a dimensional piece count ¹ to verify that the quantity of the unit you chose to inspect matches the quantity listed for that unit on the invoice, packing list, or dimensional specification sheet
Quantity found by your physical inspection of a representative sample does not match the quantity listed on the invoice, packing list, or dimensional specification sheet	SELECT another representative unit for inspection REPEAT the procedures listed above to determine the extent of the overage

To perform a dimensional piece count, you must measure each piece in the inspectional unit either by length and width; or by length, width, and height (thickness) and then multiply the subtotal by the number of pieces in the unit to calculate the total quantity of the unit. See Conversion Formulas for assistance.

Continue to **Table 2-7 on page 2-56** to determine the action to take based on your inspection.

TABLE 2-7 Determine Action Based on Inspection Results

If your inspection confirms:	Then:		
Quantity is equal to or less than the quantity listed on the CITES documents	CONTINUE to Step 10: Validate the CITES Documents With Stamp and Endorsement		
Quantity is in excess of the quantity listed on the CITES document	Shipment is in violation of CITES regulations and is subject to seizure and forfeiture		
Unauthorized articles (CITES regulated articles that are not recorded on the CITES	 SEE Violations, Seizures, and Forfeitures, for forfeiture procedures, and CONTACT a PPQ Regional Botanist (through proper channels) for assistance with forfeiture procedures 		
document)	2. In addition to seizure and forfeiture of the shipment, the importer may be subject to civil or criminal penalties. COMPLETE <i>PPQ Form 518, Report of Violation</i> , to document the violation and CONTACT a PPQ Regional Botanist (through proper channels) to report the violation		

Step 10: Validate the CITES Documents With Stamp and Endorsement

If the shipment and permits comply with CITES and U.S. import regulations, then endorse the **original** CITES document. Use your DHS-CBP Agriculture Specialist's RELEASED stamp. This stamp **must** bear your port location. **Sign** your name in ink, and write your badge number and the date.

In addition to the original CITES document, the importer or the importer's agent **must** give you two photocopies of the original. **Never** accept a poor quality copy or facsimile. A legible copy of the original CITES document is crucial. If the importer should choose to re-export all or part of this shipment in the future, then the exporter will need this document to prove that the timber or articles entered legally. Endorse the copies the same as you endorse the original.



Being able to read the quantity on the endorsed copies is imperative. **Never** cover critical fields of the CITES document with the DHS-CBP-Agriculture Specialist or USDA-RELEASED stamp.

Step 11: Distribute the CITES Documents

Distribute the CITES documents as follows:

◆ Forward the original, endorsed documents to the following office:

U.S. Fish and Wildlife Service Division of Management Authority 4401 North Fairfax Drive, Room 700 Arlington, VA 22203

- ◆ Return a legible, endorsed copy of the CITES documents to the importer or the importer's agent
- ♦ Keep a copy of the CITES documents and place in your port files (see *Preparation* on **page 2-2**)



CITES files **must** be retained for five years. See *Filing System* on **page 2-2** for directions to maintaining a CITES file.



Re-exportation of CITES Protected Timber Species

Procedures

Contents

```
Introduction page 3-2
Preparation page 3-2
  Filing System page 3-2
Procedures page 3-4
  Step 1: Confirm the Identity of Timber or Articles page 3-5
    Appendix I Timber Species
                               page 3-5
    Appendix II Timber Species page 3-5
    Appendix III Timber Species page 3-6
    CITES Listed Species Database page 3-7
    List of Common Names for CITES Appendix I, Appendix II, and Appendix III Timber
    Species
              page 3-9
  Step 2: Confirm the Article Being Re-exported Is Protected page 3-11
  Step 3: Determine Your Authority page 3-17
  Step 4: Determine Which Documents Are Needed page 3-18
    Required Documents for Re-exportation of Appendix I Timber Species page 3-18
    Required Documents for Re-exportation of Appendix II Timber Species
    page 3-23
    Required Documents for Re-exportation of Appendix III Timber Species
    page 3-31
  Step 5: Collect the Documents Associated with the Shipment
                                                              page 3-40
  Step 6: Ensure the Documents Have Not Expired page 3-42
    Application for a Protected Plant Permit page 3-42
    Renewal of an Expired CITES Re-export Certificate page 3-42
  Step 7: Confirm the Legal Importation page 3-43
  Step 8: Confirm the CITES Re-export Certificate Is Accurate and Complete
    page 3-44
  Step 9: Inspect the Shipment page 3-47
  Step 10: Validate the CITES Documents With Stamp and Endorsement page 3-49
  Step 11: Distribute the CITES Documents page 3-50
Transportation and Exportation (T&E) of CITES Appendix I, Appendix II, Appendix III
  Regulated Timber Species page 3-51
Immediate Exportation (IE) of CITES Appendix I, Appendix II, Appendix III Regulated
  Timber Species page 3-51
```

Introduction

This chapter provides the guidelines for handling the re-exportation of CITES Appendix I, Appendix II, and Appendix III regulated timber species. These guidelines are to be used for the following:

- Confirming that the commodity being re-exported is in a form which is regulated
- ◆ Determining which permits and/or certificates are required for re-export
- ◆ Verifying that the documents are valid
- ◆ Inspecting the commodity to verify that the quantity in the re-export shipment matches the quantity listed on the CITES document
- ◆ Instructing the user on how to validate a CITES document
- Distributing and filing the paperwork

PPQ Plant Health Safeguarding Specialists and Export Certification Specialists should use the guidelines in this chapter in conjunction with the phytosanitary requirements of the country of final destination. (See the *Export Program Manual* and EXCERPT for these requirements.)



A Federal Phytosanitary Certificate for Re-export for CITES Appendix I, Appendix II, or Appendix III Regulated Timber Species can **only** be issued at a designated port that is authorized to re-export CITES-regulated logs and lumber. Issuance of a Federal Phytosanitary Certificate for Re-export of CITES Appendix I, Appendix II, or Appendix III regulated timber is contingent upon compliance with all CITES requirements. Issue a Federal Phytosanitary Certificate for Re-export **only** if all CITES requirements have been satisfied.

Preparation

As with other port documents, copies of CITES documents **must** also be filed in an organized, consistent manner. The CITES files and copies maintained at your port are important in case the originals become lost or destroyed. An accessible filing system will also enable you to comply with requests for information made by other government and non-government agencies, and the general public through the Freedom of Information Act (FOIA).

Filing System

If you already have a filing system for retaining CITES records in place at your port, please review these instructions to be sure your system is functional. If you **do not** have a filing system in place, then follow the instructions on the next page.

To set up a filing system, do as follows:

- Decide on the filing system that is most practical for your location. Select one of the following methods to keep the records complete and accessible:
 - ❖ File alphabetically by permittee's name
 - ❖ File chronologically by month and year
- 2. Select the documents to be filed. At a minimum, you **must** file the following in the order listed below:
 - A. CITES document (**must** be a validated copy)
 - B. Dimensional specification sheets (if applicable)
 - C. Invoice/packing list
 - D. Lading bill or air waybill
 - E. Phytosanitary Certificate (if required)

After you set up your filing system, you **must** maintain each file for a minimum of five years, counting from the date the re-exportation occurred.

EXAMPLE	A file must be maintained until January 24, 2011 for a re-exportation that
	occurred on January 24, 2006.

Procedures

The procedures for handling the re-exportation of CITES Appendix I, Appendix II, and Appendix III regulated timber species are summarized in **Figure 3-1**.

- 1. Confirm that the commodity is a CITES Appendix I, Appendix II, or Appendix III protected timber species.
- 2. Determine if the form of the commodity being re-exported is regulated by CITES.
- 3. Determine if you have the authority to validate the shipment for re-export.
- 4. Determine which CITES documents **must** accompany the shipment.
- 5. Collect all relevant documents associated with the re-exportation.
- 6. Verify that the CITES document accompanying the re-exportation is authentic and acceptable.
- 7. Verify that the USDA-issued PPQ Form 622, Protected Plant Permit, has not expired.
- 8. Compare shipping documents with CITES documents to confirm quantities are authorized.
- 9. Inspect the shipment to make sure quantities are authorized.
- 10. If the shipment is in order, then validate the CITES documents by stamp and endorsement.
- 11. Distribute and file the endorsed documents.

FIGURE 3-1 Summary of Procedures for Handling the Re-exportation of CITES

Appendix I, Appendix II, and Appendix III Regulated Timber Species

Follow the steps below when handling the re-exportation of CITES Appendix I, Appendix II, and Appendix III regulated timber species used for lumber or other wood products.

Step 1: Confirm the Identity of Timber or Articles

Currently, there are six CITES Appendix I species, eleven CITES Appendix II taxa (nine species and two genera), and eight Appendix III species used for lumber or other wood products. The most frequently used common names are shown beside the scientific names that follow. For a list of other common names, see **Figure 3-3 on page 3-9**.

Appendix I Timber Species

The CITES Appendix I regulated species are as follows:

- ◆ *Abies guatemalensis* (Guatemalan fir)
- ◆ Araucaria araucana (monkey puzzle tree)
- ◆ Dalbergia nigra (Brazilian rosewood)
- ♦ Fitzroya cupressoides (alerce)
- ◆ Pilgerodendron uviferum (pilgerodendron)
- ◆ *Podocarpus parlatorei* (Palatore's podocarp)

Appendix II Timber Species

The CITES Appendix II regulated species or genera are as follows:

◆ Caesalpinia echinata (pernambuco)



On September 13, 2007, *Caesalpinia echinata* (pernambuco) was officially listed in Appendix II. On or after this date, any shipment containing logs, sawn wood, veneer, and unfinished wood articles used for the fabrication of bows for stringed musical instruments re-exported from the United States **must** be accompanied by a CITES Appendix II Export Permit or Re-export Certificate.

- ◆ Caryocar costaricense (ajillo)
- ◆ *Gonystylus* spp. (ramin)
- *♦ Guaiacum* spp. (lignum vitae)
- Oreomunnea pterocarpa (gavilan)
- ◆ Pericopsis elata (afrormosia)
- ◆ *Platymiscium pleiostachyum* (cristobal, granadillo)
- ◆ *Pterocarpus santalinus* (red sandalwood, red sanders)
- Swietenia humilis (Pacific Coast mahogany)
- ◆ Swietenia macrophylla (bigleaf mahogany)
- ◆ Swietenia mahogani (Caribbean mahogany)

Appendix III Timber Species

The CITES Appendix III regulated species are as follows:

♦ Bulnesia sarmientoi (gaiacwood)



On February 12, 2008, *Bulnesia sarmientoi* was officially listed in Appendix III by Argentina. On or after this date, any shipment containing logs, plywood, sawn wood, and veneer sheets re-exported from the United States **must** be accompanied by a CITES Appendix III Re-export Certificate (regardless of the country of origin).

◆ Cedrela odorata (Spanish cedar)



On February 12, 2008, *Cedrela odorata* (population of Guatemala) was officially listed in Appendix III by Guatemala. On or after this date, any shipment originating from Guatemala containing logs, sawn wood, and veneer sheets re-exported from the United States **must** be accompanied by a CITES Appendix III Re-export Certificate.

- ◆ Dalbergia retusa (Nicaraguan rosewood)
- ◆ Dalbergia stevensonii (Honduran rosewood)



On February 12, 2008, *Dalbergia retusa* (population of Guatemala) and *Dalbergia stevensonii* (population of Guatemala) were officially listed in Appendix III by Guatemala. On or after this date, any shipment originating from Guatemala containing logs, sawn wood, and veneer sheets re-exported from the United States **must** be accompanied by a CITES Appendix III Re-export Certificate.

- ◆ Dipteryx panamensis (almendro)
- Magnolia liliifera var. obovata
- Podocarpus neriifolius (podocarp)
- ◆ Tetracentron sinense (tetracentron)

To confirm that the re-exportation is of a CITES Appendix I, Appendix II, or Appendix III timber species, review the shipping documents. Regulations require CITES plants be identified to their genus and species by one of the following:

- ♦ Label
- Invoice, or packing list, or tag
- ◆ Other document accompanying the shipment

For a complete list of flora regulated by CITES, see the CITES Appendixes at the following Web site:

http://www.CITES.org/eng/appen/idex.shtml

CITES regulated timber may be manifested or invoiced by a trade name or a local name. If you are given a common name that you **do not** recognize or is **not** listed in **Figure 3-3**, and you want to confirm the scientific name of what is being re-exported or you want to determine whether the wood is listed as regulated, then check the CITES Web site:

http://www.CITES.org/Eng/resources/species.html



The CITES Web site listed above **does not** include all common names for CITES-regulated species. The exporter or the exporter's agent is responsible for providing you with the scientific name of the timber species traded.

CITES Listed Species Database

Follow the steps listed below to use the CITES-listed species database:

- 1. In the left column of the screen, click on "Common name" and "Find it."
- 2. Enter the common name (faster search), or enter part of the name (slower search).
- 3. At "Select a language" select "All" (default).
- 4. At "Select a country" select "All" (default).
- 5. Click on the "Search" button.
- **6**. Select a common name from the list, then click on the "Display details" button.

For timber species commodity recognition and a synopsis of wood identification, see *Appendix F*. For detailed instructions on how to identify wood of CITES regulated species, see the *CITES Identification Guide-Tropical Woods* (available at http://www.cws-scf.ec.gc.ca/enforce/pdf/wood/Cites Wood Guide.pdf).

Urgent Interception Identification

If after inspecting the wood or articles and reviewing the entry paperwork, you are still unable to determine the identity of the wood or articles, or suspect or question that the article is **not** as identified on the manifest or invoice, then do as follows:

- 1. If the port where you are located is staffed with a PPQ Area Botantist/Identifier, then send the wood sample to the Area Botantist.
- 2. If the port where you are located is **not** staffed with a PPQ Area Botantist, then contact the PPQ Area Botanist¹ that services your port. The PPQ Port Botanist will instruct you to send the sample to **one** of the following: a PPQ Area Botanist, a CITES Wood Specialist, or the Forest Products Laboratory.

- 3. Complete *PPQ Form 309A, Interception Record,* for URGENT interceptions, and assign a Port Reference Number for each specimen.
- 4. Enclose the specimen(s) and interception form(s) in an escape-proof package. Affix black and yellow tape to the outside of the package, and ship using an overnight delivery service with tracking capacity.
- 5. If you have been instructed to send the interception(s) to a CITES Wood Specialist, then see **Figure 3-2 on page 3-8**.

Region	CITES Wood Specialist	Phone	FAX
Eastern Region	USDA-APHIS-PPQ Plant Inspection Station Attn: Leo Castaneda, CITES Wood Specialist PO Box 660520 Miami, FL 33266	305/526-2825	305/871-4205
Western Region	USDA-APHIS-PPQ Plant Inspection Station Attn: Jamal Al-Henaid, CITES Wood Specialist 11840 South La Cienega Blvd. Hawthorne, CA 90250	310/725-1916	310/725-1922

FIGURE 3-2 List of PPQ CITES Wood Specialists

6. If the CITES Wood Specialist is on leave or are otherwise unavailable or you are instructed by the PPQ Area Botantist to send the interception directly to the Forest Products Laboratory, then follow the packaging directions above and send the package to the following address:

USDA-Forest Products Laboratory Attn: Alex C. Wiedenhoeft or Michael Wiemann One Gifford Pinchot Drive Madison, WI 53726-2398

Phone: 608/231-9341

¹ To locate the name and phone number of your Area Botanist, see Appendix G, List of Identifiers in the Manual for Agricultural Clearance (available at http://www.aphis.usda.gov/import_export/plants/manuals/ports/mac.shtml).

List of Common Names for CITES Appendix I, Appendix II, and Appendix III Timber Species

Scientific Name	Common Name	Other Common Names
Abies guatemalensis	Guatemalan fir	abeto mexicano, guayami, Mexican fir, pinabete, plumajatzin, plumajillo de montaña, sapin de Guatemala
Araucaria araucana	monkey puzzle tree	apeboom, araucaria du Chile, Chilean pine, chilensk tall, Chili pine, Chili tall, Chilie pine, parana pine, pehuen, pilon, pin du Chili, pino, pino araucaria, pino de Chile, pino de Neuquén, pino de Paraná, piñonero, piñón, sapin du Chili
Bulnesia sarmientoi	gaiacwood	bois de gaic, guajaco, guajakholz, guayacan, palo balsamo, palo santo, Paraguay-lignum-vitae, true guaiac
Caesalpinia echinata	pernambuco	brasileto, Brazilwood, ibirapitanga, orabutā, pau-de-pernambuco, pau-Brasil, pau-de-pernambuco, pau-rosada, peachwood, pernambuco-wood
Caryocar costaricense	ajillo	aji, ajo, almendrillo, almendro, almendro de bajo, almendron, cagui, firme, genenè, manu, maqui-maqui cagui, pequia, pequia brava, pete rana do terra firme, petè, pete-rana, plomillo, rana do terra, swari
Cedrela odorata	Spanish cedar	acajou rouge, akuyari, atoreb, Barbados cedar, Brazilian cedar, British Guiana cedar, British Honduras cedar, cedar, cèdra acajou, cèdre des barbaies, cèdre rouge, cedrela, cedrela wood, cedro, cedro chino, cedro colorado, cedro hembra, cedro macho, cedro obsuro, cedro real, cedro red, cedro rojo, Central American cedar, chujte, cigar-box cedar, cigarbox cedar, Colorado cedro, Cuban cedar, epi, Hondouras cedar, icte, Jamaican cedar, Kalantas, Kapere, Koperi, Kurama, Kurana, Mexican cedar, Nicaraguan cedar, parank, paranka, red cedar, rojas cedar, rosas cedar, South American cedar, Tabasco cedar, tiocuahuitl, Trinidad cedar, Wesindische zedar, West Indian cedar
Dalbergia nigra	Brazilian rosewood	babia rosewood, bahia rosewood, caa-biuna, cabeuna, cabiuna, cabiuna do mato, cabiuna rajada, comore, camboriuna, caviuna, jacaranda, jacarada cabiuna, jacaranda de Brasil, jacaranda wood, jacaranda-bahia, jacaranda-preto, jacaranda-rajado, jacaranda-roxo, jacarandaholz, jacaradanda de Brasil, legno di jacaranda, maera de palisandro, marnut, palisander, Rio rosewood
Dalbergia retusa	Nicaraguan rosewood	cocobolo, cocobolo prieto, granadillo, funera. nambar, palo negro
Dalbergia stevensonii	Honduran rosewood	hagaedwood
Dipteryx panamensis	almendro	almendra, almendro de montaña, amans, choiba, eboe, îbu, iqua, Indian almond, sarrapia, tonca, tonka bean, yapo
Fitzroya cupressoides	alerce	alerzcholz, fitzroy cypress, lahuan, patagonian cypress
Gonystylus spp.	ramin	ampudji, gaharu, gaheu, gara buaja, kaya garu, lanutanbagio,medang keran, melawis, ramin telur, sang su, seriangun
Guaiacum spp.	lignum vitae	guayacan, palo santo
Magnolia liliifera var. obovata	magnolia	balukhat, baranthuri,boramthuri, champak, giogi, harré, safan, siffo, taungme

FIGURE 3-3 List of Common Names for CITES Appendix I, Appendix II, and Appendix III Timber Species

Scientific Name	Common Name	Other Common Names
Oreomunnea pterocarpa	gavilan	campana, engelhardia pterocarpa, gavilán blanco
Pericopsis elata	afrormosia	anyeran, asamela, assamela, assemela, awawai, ayin, baracara, benin satinwood, bohala, bohalala, bonsamdua, devils tree, egbi, ejen, golden afrormosia, iatobahy do igapo, kokriki, kokrodua, liguminosae, mekoe, mohole. obang, ole, olel pardo, peonio, redbark, satinwood, tento, wahala, yellow satinwood
Pilgerodendron uviferum	pilgerodendron	Chilean cedar, ciprés, ciprés de Chile, ciprés de Cordillera,ciprés de las Islas Len, cipresso del Cile, cyprès du Chili, lahuan, lanutanbagio, libocedri dell'america meridion, patagonian cypress, patagonian pilgerodendron, ten, thuja tetragona,
Platymiscium pleiostachym	cristobal graradillo	cachimbo, cristóbal, ñambar, roble colorado
Podocarpus neriifolius	podocarp	amanu, black pine, brown pine, bukiti, jati bukit
Podocarpus parlatorei	Parlatore's podocarp	pino blanco, pino del cerro, pino montano
Pterocarpus santalinus	red sandalwood, redsanders	atti, chandanam, chandanum, honne
Swietenia humilis	Pacific Coast mahogany	caoba, mabu, Pacific mahogany
Swietenia macrophylla	bigleaf mahogany	acajou, acajou Amerique, acajou d'Amerique, acajou du Honduras, adoa, aguano, American mahogany, Americkaans mahonie, Amerikanns mahonie, ara putange, araputanga, bastard lime, bay-mahogany, baywood, belize mahogany, caòba, Honduras mahogany, mara, mogno,
Swietenia mahogani	Caribbean mahogany	acajou, acajou de Cuba, acajou de Saint Domingue, acajou de St. Domingue, acajou des Antilles, aguano, antillen mahogani, bay mahogany, caoba, caoba de santo domingo, caoba dominicana, caobilla, chiculte, cobano, Cuban mahogany, curlet mahogany, Dominican mahogany, echites mahagoni, gateado, Jamaica mahogany, Kuba mahogany, madiera, mahagoni, mahog, mahogany, mahogany du pays, mahogany petites feuilles, mahok, mahoni, mongo, orura, small-leaf mahogany, West Indian mahogany, West Indies mahogany
Tetracentron sinense	tetracentron	shui quing shu

FIGURE 3-3 List of Common Names for CITES Appendix I, Appendix II, and Appendix III Timber Species (continued)

Step 2: Confirm the Article Being Re-exported Is Protected CITES annotates some of the listed timber species to include or exclude certain parts and derivatives. To confirm that the listed article being re-exported is regulated by CITES Appendix I, Appendix II, or Appendix III, inspect the consignment and verify the description of the commodity on the accompanying shipping documents. Then continue to **Table 3-1**.

TABLE 3-1 Determine if a Timber Species Is Regulated by CITES Appendix I, Appendix II, or Appendix III

	тррс	TIUIX III		
If the timber species is:		And the country of origin is:	And the parts or derivatives being re-exported are:	Then:
Other woody species and species that simulate the growth characteristics of w cycads and palms), used solely for medicinal/herbal medicines or as horticultus covered in this manual. See the <i>Miscellaneous and Processed Products Manual</i> www.aphis.usda.gov/import_export/plants/manuals/ports/downloads/miscel Regulated Propagative Material" of the <i>Port of Entry Manual</i> (M319.37).		as horticultural specimens are not oducts Manual (available at http://oads/miscellaneous.pdf or "Table 1:		
Abies guatemal (Guatemalan fi		Any country	All parts and derivatives, including manufactured and finished products ¹	Articles are CITES Appendix I regulated
				GO to Step 3: Determine Your Authority on page 3-17
	Araucaria araucana (Monkey puzzle tree)		All parts and derivatives, including manufactured and finished products ²	Articles are CITES Appendix I regulated
				GO to Step 3: Determine Your Authority on page 3-17
Bulnesia sarmi (gaiacwood)	Bulnesia sarmientoi (gaiacwood)		◆ Logs³ ◆ Lumber⁴	Articles are CITES Appendix III regulated
			◆ Plywood ²¹	GO to Step 3: Determine Your Authority on page 3-17
			◆ Veneer ⁵	
			ron	Articles are CITES Appendix III regulated
			◆ Powder	GO to the Miscellaneous and Processed Products Manual to regulate
			Other than extracts, logs, lumber, plywood, powder, or veneer	VERIFY by physical inspection the articles are not extracts, logs, lumber, plywood, powder, or

veneer; and if so, then they are

not regulated by CITES

2. EXIT this manual

TABLE 3-1 Determine if a Timber Species Is Regulated by CITES Appendix I, Appendix II, or Appendix III (continued)

If the timber species is:	And the country of origin is:	And the parts or derivatives being re-exported are:	Then:
Caesalpinia echinata	Any country	◆ Logs³ ◆ Lumber⁴	Articles are CITES Appendix II regulated
(pernambuco)		◆ Veneer ⁵	GO to Step 3: Determine Your Authority on page 3-17
		 Unfinished articles to be used for making bows for musical instruments⁶ 	
		Other than logs, lumber, and veneer, and unfinished articles for the fabrication of bows for stringed musical instruments	VERIFY by physical inspection the articles are not logs, lumber, or veneer or unfinished articles for the fabrication of bows for stringed musical instruments; and if so, then they are not regulated by CITES EXIT this manual
Caryocar costaricense	Any country	All parts and derivatives, including manufactured and finished products ⁷	Articles are CITES Appendix II regulated
(ajillo)			GO to Step 3: Determine Your Authority on page 3-17
Cedrela odorata (Spanish cedar)	Colombia, Guatemala, or Peru (includes articles originating in Columbia, Guatemala, or Peru that were re-exported from another country) Other than Columbia, Guatemala, or Peru	◆ Logs³ ◆ Lumber⁴	The articles are CITES Appendix III regulated
		◆ Veneer ⁵	GO to Step 3: Determine Your Authority on page 3-17
		Other than logs, lumber, or veneer	VERIFY, by physical inspection, the articles are not logs, lumber, or veneer; and if so, then they are not regulated by CITES EXIT this manual
			REVIEW the shipping documents to verify the country of origin is other than Columbia or Peru; if so, then they are not regulated by CITES EXIT this manual
<i>Dalbergia nigra</i> (Brazilian rosewood)	Any country	All parts and derivatives, including manufactured and finished products ⁸	The articles are CITES Appendix I regulated
			GO to Step 3: Determine Your Authority on page 3-17

TABLE 3-1 Determine if a Timber Species Is Regulated by CITES Appendix I, Appendix II, or Appendix III (continued)

If the timber species is:	And the country of origin is:	And the parts or derivatives being re-exported are:	Then:
Dalbergia retusa (Nicaraguan	Guatemala	◆ Logs³	The articles are CITES Appendix III regulated
rosewood)		◆ Lumber ⁴ ◆ Veneer ⁵	GO to Step 3: Determine Your Authority on page 3-17
	Other than Guatemala	-	REVIEW the shipping documents to verify the country of origin is other than Guatemala if so, then the articles are not regulated by CITES EXIT this manual
Dalbergia stevensonii	Guatemala	◆ Logs³ ◆ Lumber⁴	The articles are CITES Appendix III regulated
(Honduran rosewood)		◆ Veneer ⁵	GO to Step 3: Determine Your Authority on page 3-17
	Other than Guatemala	-	REVIEW the shipping documents to verify the country of origin is other than Guatemala; if so, then the articles are not regulated by CITES EXIT this manual
Dipteryx	Any country	All parts and derivatives, including	The articles are CITES Appendix III
panamensis (almendro)		manufactured and finished products ⁹	regulated GO to Step 3: Determine Your Authority on page 3-17
Fitzroya cupressoides	Any country	All parts and derivatives, including manufactured and finished products ¹⁰	The articles are CITES Appendix I regulated
(alerce)			GO to Step 3: Determine Your Authority on page 3-17
Gonystylus spp. (ramin)	Any country	All parts and derivatives, including manufactured and finished products ¹¹	The articles are CITES Appendix II regulated
			GO to Step 3: Determine Your Authority on page 3-17
Guaiacum spp. (lignum vitae)	Any country	All parts and derivatives, except finished products packaged and ready	The articles are CITES Appendix II regulated
		for retail trade ¹²	GO to Step 3: Determine Your Authority on page 3-17
		Finished products packaged and ready for retail trade	VERIFY by physical inspection that the articles are not finished products packaged and ready for retail trade; and if not , then the articles are not regulated by CITES EXIT this manual

TABLE 3-1 Determine if a Timber Species Is Regulated by CITES Appendix I, Appendix II, or Appendix III (continued)

If the timber species is:	And the country of origin is:	And the parts or derivatives being re-exported are:	Then:
<i>Magnolia liliifera</i> var. obovata	Any country	All parts and derivatives, including manufactured and finished products ¹³	The articles are CITES Appendix III regulated
			GO to Step 3: Determine Your Authority on page 3-17
Oreomunnea pterocarpa	Any country	All parts and derivatives, including manufactured and finished products ¹⁴	The articles are CITES Appendix II regulated
(gavilan)			GO to Step 3: Determine Your Authority on page 3-17
Pericopsis elata (afrormosia)	Any country	◆ Logs³ ◆ Lumber⁴	The articles are CITES Appendix II regulated
		◆ Veneer ⁵	GO to Step 3: Determine Your Authority on page 3-17
		Other than logs, lumber, or veneer	VERIFY, by physical inspection, the articles are not logs, lumber, or veneer; then the articles are not regulated by CITES EXIT this manual
Pilgerodendron uviferum	Any country	All parts and derivatives, including manufactured and finished products ¹⁵	The articles are CITES Appendix I regulated
(pilgerodendron)			GO to Step 3: Determine Your Authority on page 3-17
Platymiscium pleiostachym	Any country	All parts and derivatives, including manufactured and finished products ¹⁶	The articles are CITES Appendix II regulated
(cristobal graradillo)			GO to Step 3: Determine Your Authority on page 3-17
Podocarpus neriifolius	Any country	All parts and derivatives, including manufactured and finished products ¹⁷	The articles are CITES Appendix III regulated
(podocarp)			GO to Step 3: Determine Your Authority on page 3-17
Podocarpus parlatorei	Any country	All parts and derivatives, including manufactured and finished products ¹⁸	The articles are CITES Appendix I regulated
(Parlatore's podocarp)			GO to Step 3: Determine Your Authority on page 3-17
Pterocarpus santalinus	Any country	◆ Logs³ ◆ Wood chips	The articles are CITES Appendix II regulated
(red sandalwood, redsanders)		• wood chips	GO to Step 3: Determine Your Authority on page 3-17
		Other than logs or wood chips	VERIFY by physical inspection that the articles are not logs or wood chips; and if not , then the articles are not regulated by CITES EXIT this manual

TABLE 3-1 Determine if a Timber Species Is Regulated by CITES Appendix I, Appendix II, or Appendix III (continued)

If the timber species is:	And the country of origin is:	And the parts or derivatives being re-exported are:	Then:
Swietenia humilis (Pacific Coast	Any country	All parts and derivatives, including manufactured and finished products ¹⁹	The article is CITES Appendix II regulated
mahogany)			GO to Step 3: Determine Your Authority on page 3-17
Swietenia macrophylla	The Americas ²⁰ (includes	◆ Logs³ ◆ Lumber⁴	The article is CITES Appendix II regulated
(bigleaf mahogany)	articles originating in The Americas that were	◆ Plywood ²¹ ◆ Veneer ⁵	GO to Step 3: Determine Your Authority on page 3-17
	re-exported from another country)	Other than logs, lumber, plywood, or veneer	VERIFY by physical inspection, that the articles are not logs, lumber, plywood, or veneer; and if not , then the articles are not regulated by CITES EXIT this manual
	Other than The Americas	-	REVIEW the shipping documents to verify the country of origin is other than The Americas; then the articles are not regulated by CITES EXIT this manual
Swietenia mahogani (Caribbean	Any country	◆Logs³ ◆ Lumber⁴	The articles are CITES Appendix II regulated
mahogany)		◆ Veneer ⁵	GO to Step 3: Determine Your Authority on page 3-17
		Other than logs, lumber, or veneer	VERIFY, by physical inspection, the articles are not logs, lumber, or veneer; then the articles are not regulated by CITES EXIT this manual
Tetracentron sinense	Any country	All parts and derivatives, including manufactured and finished products ²²	The articles are CITES Appendix III regulated
(tetracentron)			GO to Step 3: Determine Your Authority on page 3-17

- 1 Includes building material, cabinetmaking material, charcoal, firewood, flooring, food containers, fuel wood, furniture, joinery, light construction material, matches, particleboard, plywood, pulp/paper products, roof shingles, and veneer, etc.
- 2 Includes construction material, flooring, furniture, joinery, plywood, pulp railroad ties, and vehicle parts, etc.
- 3 All wood in the rough whether or **not** stripped of bark or sapwood, or roughly squared for processing, notably into sawn wood, pulpwood, or veneer sheets (HS Code 44.03). See *Appendix E, Harmonized System of World Customs Organization (HS) Codes*.
- 4 Wood simply sawn lengthwise or produced by a profile-chipping process; normally exceeds 6mm in thickness (HS Code 44.06, HS Code 44.07). See *Appendix E*.
- 5 Thin layers or sheets of wood of uniform thickness, usually 6mm or less, usually peeled or sliced for use in making plywood, for veneering furniture, veneer containers, etc. (HS Code 44.08). See *Appendix E*.

- 6 Unfinished articles to be used for making bows for musical instruments.
- 7 Includes railroad ties, etc.
- 8 Includes bedroom furniture, billiard-cue butts, boat building (general), bobbins, boxes and crates, brush backs and handles, cabinetmaking material, chairs, chests, decorative plywood, musical instruments (especially guitars) and parts of musical instruments (sides and backs) for the manufacturer, and veneer, etc.
- 9 Includes agricultural implements, bearings and bushings, barge and dock fenders, boat construction articles, chemical derivatives, cogs and shafts, cross ties, fishing rods, flooring, furniture, heavy construction and pulp mill equipment, railroad ties, sporting goods, tool handles, turnery, and veneer, etc.
- 10 Includes agricultural implements, boat building materials (general), boat masts, boxes and crates, cabinetmaking materials, carvings, cigar boxes, construction materials, cooperages, flooring, food containers, fuel wood, furniture, furniture components, joinery, mathematical instruments, mine timbers, musical instruments, particleboard, pencils, piling, plywood, poles, pulp/paper products, shakes, shingles, sporting goods, toys, and vats, etc.
- 11 Includes brush backs, building materials, ceilings, counter tops, door frames, dowels, flooring, furniture, joinery, mouldings, nonstriking handles (such as brooms and umbrellas), paneling, picture frames, plywood, pool cues and racks, rulers, shoji screens, stair treads, stringers, tool handles, toys, trays, tripods, turnery, venetian blinds, window blinds, and window frames, etc.
- 12 *Guaiacum* spp. products include: bearings and bushings, boat building materials (general), brush backs and handles, bush blocks, farm vehicles, furniture, golf club heads, machinery parts, marine construction material, mathematical instruments, naval architecture, pulley sheaves, railroad ties, shade rollers, sporting goods, tables, textile equipment, turnery, and wheels, etc. Regulating depends on whether or **not** they are finished products and packaged and ready for retail trade.
- 13 Trade in this species is rare. If you encounter a regulated article made of this species, then contact the Manuals Unit at 240-529-0357 to add the article to this list.
- 14 Includes a variety of uses within the species' natural range. If you encounter a regulated article made of this species, then contact the Manuals Unit to add the article to this list.
- 15 Includes flooring, furniture, posts, and timber, etc. (Wood is noted for its longevity in moist environments.)
- 16 Includes furniture, musical instruments, timber, and veneer, etc.
- 17 Trade in this species is rare. If you encounter a regulated article made of this species, then contact the Manuals Unit to add the article to this list.
- 18 Includes timber.
- 19 Includes timber.
- 20 The Americas include Central America, North America (includes Mexico only), and South America.
- 21 Consisting of three or more sheets of wood glued and pressed one on the other and generally disposed so that the grains of successive layers are at an angle (HS Code 44.12.13, HS Code 44.12.14, and HS Code 44.12.22). See *Appendix E*.
- 22 Trade in this species is rare. If you encounter a regulated article made of this species, then contact the Manuals Unit to add the article to this list.

Step 3: Determine Your Authority

If you are **not** certain that your port is designated for the re-exportation of CITES regulated timber, then check the list at the appropriate Web site to confirm:

- ◆ Confirm CBP-designated CITES ports at http:// www.aphis.usda.gov/ppq/permits/plantproducts/cites/cbp.pdf
- ◆ Confirm PPQ-designated CITES ports at http:// www.aphis.usda.gov/ppq/permits/plantproducts/cites/list.pdf

If you are located at a CITES-designated port, then continue to **Step 4: Determine Which Documents Are Needed.**

If you are **not** located at a CITES-designated port, then you are **not** authorized to certify the CITES re-export shipment. Provide the re-exporter with the option of having the owner or owner's agent arrange to move the shipment to a designated port (at the owner's expense), and give the name and location of the port. Notify the designated port of the pending arrival.



Currently 50CFR §24 lists the log and lumber ports as designated **only** for the **importation** of CITES regulated timber species. The CFR will eventually be amended to include exportation and re-exportation. In the interim, all ports approved for the importation of logs and lumber are also approved for the exportation and re-exportation of CITES regulated timber species.

Continue to **Step 4: Determine Which Documents Are Needed on page 3-18**.

Step 4: Determine Which Documents Are Needed

To determine which documents are needed for the legal re-exportation of CITES regulated timber, use the appropriate table as follows:

- ◆ CITES Appendix I, see **Table 3-2**
- ◆ CITES Appendix II, see **Table 3-3**
- ◆ CITES Appendix III, see **Table 3-4**



In addition to any CITES re-export documents listed as required in this manual, a Federal Phytosanitary Certificate may also be required. See the *Export Program Manual* (available at http://www.aphis.usda.gov/import_export/plants/manuals/domestic/xpm.shtml) and EXCERPT.

Required
Documents for
Re-exportation
of Appendix I
Timber Species

The re-exportation of CITES Appendix I timber species is permitted when presented with the appropriate CITES documentation for the following categories of trade:

- ◆ Articles derived from trees cut in the wild for non-commercial use (when presented with a USFWS-issued *CITES Re-export Certificate* and a CITES Import Permit)
- ◆ Articles derived from plantation-grown trees (when presented with a USFWS-issued CITES Re-export Certificate designating either source code A for artificially-propagated material being traded for non-commercial purposes; or source code D for artificially-propagated material being traded for commercial purposes)
- ◆ Articles acquired prior to the date the Convention listed the species (when presented with a USFWS-issued CITES Other Certificate designating Pre-Convention specimens; and designating the date of acquisition or certification that the specimens were acquired before the date first included in the CITES appendices)



Commercial trade in CITES Appendix I species originating from the wild is **prohibited**.

See **Table 3-2 on page 3-19** to determine which documents are required for the re-export of CITES Appendix I regulated timber species.

TABLE 3-2 Determine Which Documents Are Needed for the Re-exportation of CITES Appendix I Timber Species

If the article traded comes	And the country of	And the		
from:	origin is:	permittee is:	And the exporter:	Then:



In addition to any CITES re-export documents listed as required in this manual, a Federal Phytosanitary Certificate may also be required. See the *Export Program Manual* (available at http://www.aphis.usda.gov/import_export/plants/manuals/domestic/xpm.shtml) and EXCERPT.

A Federal Phytosanitary Certificate for Re-export for CITES Appendix I, or Appendix III Regulated Timber Species can **only** be issued at a designated port that is authorized to re-export CITES-regulated logs and lumber. Issuance of a Federal Phytosanitary Certificate for Re-export of CITES Appendix I, Appendix II, or Appendix III Protected Timber is contingent upon compliance with all CITES requirements. Issue a Federal Phytosanitary Certificate for Re-export **only** if all CITES requirements have been satisfied.

◆ Abies guatemalensis (Guatemalan fir)	Any country	Engaged in commercial business ¹ , ²	-	GO to page 3-20
 ◆ Araucaria araucana (monkey puzzle tree) 		Not engaged in commercial business		GO to page 3-21
◆ Dalbergia nigra (Brazilian rosewood)				
◆ Fitzroya cupressoides (alerce)			_	
◆ Pilgerodendron uviferum (pilgerodendron)				
◆ Podocarpus parlatorei (Parlatore's podocarp)				

TABLE 3-2 Determine Which Documents Are Needed for the Re-exportation of CITES Appendix I Timber Species (continued)

If the article traded comes from:	And the country of origin is:	And the permittee is:	And the exporter:	Then:
◆ Abies guatemalensis (Guatemalan fir)	Any country	eny country Engaged in commercial business ¹ , ²	Presents a USDA-issued PPQ Form 622, Protected Plant Permit and one of the following USFWS-issued CITES Appendix I	GO to Step 5: Collect the Documents Associated with the Shipment on page 3-40
 ◆ Araucaria araucana (monkey puzzle tree) 			re-export documents ^{3, 4} : Re-export Certificate designating source code D for	
◆ Dalbergia nigra (Brazilian rosewood)			artificially propagated (plantation grown) material being traded for commercial purposes	
◆ Fitzroya cupressoides (alerce)			Other Certificate designating Pre-Convention specimens; and designating the date of	
 ◆ Pilgerodendron uviferum (pilgerodendron) 			acquisition or certification the specimens were acquired before the date first included in the CITES appendices	
◆ Podocarpus parlatorei (Parlatore's podocarp)			A phytosanitary certificate may be required to accompany the shipment; see the important advisory at the beginning of this table	
			Lacks the required CITES document	PLACE the shipment on HOLD
				2. GO to Violations, Seizures, and Forfeitures on page 4-1
			Lacks PPQ Form 622, General Permit or Protected Plant Permit	ALLOW the exporter to apply for a <i>Protected Plant Permit</i>
			Has an expired <i>PPQ Form 622,</i> <i>General Permit</i> or <i>Protected Plant</i> <i>Permit</i>	(see Application for a Protected Plant Permit on page 3-42)
		Not engaged in commercial business	-	GO to page 3-21

TABLE 3-2 Determine Which Documents Are Needed for the Re-exportation of CITES Appendix I Timber **Species (continued)**

If the article traded comes from:	And the country of origin is:	And the permittee is:	And the exporter:	Then:
 ◆ Abies guatemalensis (Guatemalan fir) ◆ Araucaria araucana (monkey puzzle tree) ◆ Dalbergia nigra (Brazilian rosewood) ◆ Fitzroya cupressoides (alerce) ◆ Pilgerodendron uviferum (pilgerodendron) ◆ Podocarpus parlatorei (Parlatore's podocarp) 	Any country	Not engaged in commercial business	Presents both of the following CITES Appendix I documents: USFWS-issued CITES Re-export Certificate 3, 4 designating source code W for specimens collected from the wild Import Permit issued by the Management Authority in the country of destination OR Presents one of the following USFWS-issued CITES Appendix I re-export documents ³ , 4: Re-export Certificate designating source code A for artificially propagated (plantation grown) material being traded for noncommercial purposes Other Certificate designating Pre-Convention specimens; and designating the date of acquisition or certification the specimens were acquired before the first date included in the CITES appendices A phytosanitary certificate may be required to accompany the shipment; see the important advisory at the beginning of this table	GO to Step 5: Collect the Documents Associated with the Shipment on page 3-40
			Lacks the required CITES document	 PLACE the shipment on HOLD GO to Violations, Seizures and Forfeitures on page 4-

¹ Engaged in commercial business is defined as trade for the purpose of selling, bartering, collecting, or otherwise as a livelihood for gain or profit.

² Commercial trade in CITES Appendix I species originating in the wild is **prohibited**.

³ If Block 5, Special Conditions, of the USFWS-issued CITES Re-export Certificate so states, then a CBP/PPQ validated copy of the CITES Export Permit or Certificate issued by the Management Authority in the country of origin is required to be attached (to the USFWS-issued CITES Re-export Certificate).

Procedures •

4 USFWS-DMA is phasing in the issuance of CITES permits and certificates on security paper. The original **must** accompany the shipment. If the permittee intends to export once, then the permittee will be issued a single original certificate. If the permittee intends to export more than one shipment, then the permittee will be issued multiple originals.

Required
Documents for
Re-exportation
of Appendix II
Timber Species

The re-exportation of CITES Appendix II timber species is permitted when presented with the appropriate CITES documentation for the following categories of trade:

- ◆ Articles derived from trees cut in the wild (when presented with a USFWS-issued *CITES Re-export Certificate*)
- ◆ Articles derived from plantation-grown trees (when presented with a USFWS-issued *CITES Re-export Certificate* designating source code A for artificial propagation)
- ◆ Articles acquired prior to the date the CITES Convention listed the species (when presented with a USFWS-issued *CITES Other Certificate* designating Pre-Convention specimens; and designating the date of acquisition or certification that the specimens were acquired before the date first included in the CITES appendices)

See **Table 3-3 on page 3-24** to determine which documents are required for the re-exportation of CITES Appendix II regulated timber species.

TABLE 3-3 Determine Which Documents Are Needed for the Re-exportation of CITES Appendix II Regulated Timber Species

If the article traded comes from:	And the country of origin is:	And the permittee is:	And the re-exporter:	Then:
-----------------------------------	-------------------------------	-----------------------	----------------------	-------



In addition to any CITE's re-export documents listed as required in this manual, a Federal Phytosanitary Certificate may also be required. See the *Export Program Manual* (available at http://www.aphis.usda.gov/import_export/plants/manuals/domestic/xpm.shtml) and EXCERPT.

A Federal Phytosanitary Certificate for Re-export for CITES Appendix I, Appendix II, or Appendix III Regulated Timber Species can **only** be issued at a designated port that is authorized to re-export CITES-regulated logs and lumber. Issuance of a Federal Phytosanitary Certificate for Re-export of CITES Appendix I, Appendix II, or Appendix III Regulated Timber is contingent upon compliance with all CITES requirements. Issue a Federal Phytosanitary Certificate for Re-export **only** if all CITES requirements have been satisfied.

Caesalpinia	Any country	Engaged in		GO to page 3-25
chinata ernambuco)		commercial business ¹	-	
Caryocar costaricense (ajillo)		Not engaged in commercial business		GO to page 3-26
<i>Sonystylus</i> spp. ramin)		busiliess		
<i>Guaiacum</i> spp. Iignum vitae)				
Oreomunnea Oterocarpa Gavilan)				
<i>Pericopsis elata</i> (afrormosia)				
Platymiscium pleiostachyum (cristóbal, granadillo)				
Pterocarpus santalinus red sandalwood, redsanders)				
Swietenia numilis Pacific Coast nahogany)				
Swietenia macrophylla	The Americas ⁶		-	GO to page 3-27
bigleaf mahogany)	Other than The Americas		-	GO to page 3-28
Swietenia nahogani Caribbean nahogani)	Any country		-	GO to page 3-29

TABLE 3-3 Determine Which Documents Are Needed for the Re-exportation of CITES Appendix II Regulated Timber Species (continued)

If the article traded comes from:	And the country of origin is:	And the permittee is:	And the re-exporter:	Then:
◆ Caesalpinia echinata (pernambuco)	Any country	Engaged in commercial business ¹	Presents a USDA-issued PPQ Form 622, Protected Plant Permit, and one of the following USFWS-issued	GO to Step 5: Collect the Documents Associated with the Shipment on
◆ Caryocar costaricense			CITES Appendix II re-export documents ^{2, 3} :	page 3-40
(ajillo) ◆ Gonystylus spp.			◆ Re-export Certificate designating source code W for specimens	
(ramin)			collected from the Wild, or source code A for Artificial	
◆ Guaiacum spp. (lignum vitae)			Propagation (plantation grown)	
◆ Oreomunnea pterocarpa (gavilan)			 Other Certificate designating Pre-Convention specimens; and designating the date of acquisition or certification the 	
◆ Pericopsis elata (afrormosia)			specimens were acquired before the date first included in the CITES appendices	
 Platymiscium pleiostachyum (cristóbal, granadillo) 			A phytosanitary certificate may be required to accompany the shipment; see the important advisory at the beginning of this	
◆ Pterocarpus santalinus			table	
(red sandalwood,			Lacks the required CITES document	PLACE the shipment on HOLD
redsanders)				2. GO to <i>Violations</i> , <i>Seizures</i> , <i>and</i>
◆ Swietenia humilis			Lacks PPQ Form 622, Protected	Forfeitures on page 4-1 ALLOW the exporter to
(Pacific Coast mahogany)			Plant Permit	apply for a <i>Protected Plant</i> Permit (see Application
			Has an expired <i>PPQ Form 622,</i> <i>General Permit</i> or <i>Protected Plant</i> <i>Permit</i> ⁴	for a Protected Plant Permit on page 3-42)
		Not engaged in commercial business	-	GO to page 3-26

TABLE 3-3 Determine Which Documents Are Needed for the Re-exportation of CITES Appendix II Regulated Timber Species (continued)

If the article traded comes from:	And the country of origin is:	And the permittee is:	And the re-exporter:	Then:				
◆ Caesalpinia echinata (pernambuco)	Any country	Not engaged in commercial	Presents one of the following USFWS-issued CITES Appendix II re-export documents ^{2, 3}	GO to Step 5: Collect the Documents Associated with the Shipment on				
◆ Caryocar costaricense (ajillo)		business	◆ Re-export Certificate designating source code W for specimens collected from the Wild, or	page 3-40				
◆ Gonystylus spp. (ramin)			source code A for Artificial Propagation (plantation grown)					
◆ Guaiacum spp. (lignum vitae)			 Other Certificate designating Pre-Convention specimens; and designating the date of 					
Oreomunnea pterocarpa (gavilan)			acquisition or certification the specimens were acquired before the date first included in the					
◆ Pericopsis elata (afrormosia)				CITES appendices A phytosanitary certificate may be required to accompany the shipment; see the important advisory at the beginning of this table			' '	
 ◆ Platymiscium pleiostachyum (cristóbal, granadillo) 					required to accompany the shipment; see the important advisory at the beginning of this			
 Pterocarpus santalinus (red sandalwood, redsanders) 			Lacks the required CITES document	 PLACE the shipment on HOLD GO to <i>Violations</i>, Seizures, and Forfeitures on page 4-1 				
◆ Swietenia humilis (Pacific Coast mahogany)								

TABLE 3-3 Determine Which Documents Are Needed for the Re-exportation of CITES Appendix II Regulated Timber Species (continued)

If the article traded comes from:	And the country of origin is:	And the permittee is:	And the re-exporter:	Then:
◆ Swietenia macrophylla ⁵ (bigleaf mahogany)	macrophylla ⁵ Americas ⁶ (bigleaf (includes mahogany) articles	Americas ⁶ commercial business ¹	Presents a USDA-issued PPQ Form 622, Protected Plant Permit, and one of the following USFWS-issued CITES Appendix II re-export documents ² , ³ :	GO to Step 5: Collect the Documents Associated with the Shipment on page 3-40
	The Americas that were re-exported from another country)		◆ Re-export Certificate designating source code W for specimens collected from the Wild, or source code A for Artificial Propagation (plantation grown)	
			◆ Other Certificate designating Pre-Convention specimens; and designating the date of acquisition or certification the specimens were acquired before the date first included in the CITES appendices	
			A phytosanitary certificate may be required to accompany the shipment; see the important advisory at the beginning of this table	
			Lacks the required CITES document	1. PLACE the shipment on HOLD 2. GO to Violations, Seizures, and Forfeitures on page 4-1
			Lacks PPQ Form 622, Protected Plant Permit	ALLOW the exporter to apply for a <i>Protected Plant</i>
			Has an expired PPQ Form 622, General Permit or Protected Plant Permit ⁴	Permit (see Application for a Protected Plant Permit on page 3-42)

TABLE 3-3 Determine Which Documents Are Needed for the Re-exportation of CITES Appendix II Regulated Timber Species (continued)

If the article traded comes from:	And the country of origin is:	And the permittee is:	And the re-exporter:	Then:
macrophylla ⁵ (ii) (bigleaf mahogany) (ii) al or TI th re fr	The Americas ⁶ (includes articles originating in The Americas that were re-exported from another country)	Not engaged in commercial business	Presents one of the following USFWS-issued CITES Appendix II re-export documents ² , ³ : ◆ Re-export Certificate designating source code W for specimens collected from the Wild, or source code A for Artificial Propagation (plantation grown) ◆ Other Certificate designating Pre-Convention specimens; and designating the date of acquisition or certification the specimens were acquired before the date first included in the CITES appendices A phytosanitary certificate may be required to accompany the shipment; see the important advisory at the beginning of this table	GO to Step 5: Collect the Documents Associated with the Shipment on page 3-40
			Lacks the required CITES re-export document	PLACE the shipment on HOLD CONTACT a PPQ Regional Botanist for assistance
	Other than The Americas		-	GO to page 3-28
◆ Swietenia macrophylla ⁵ (bigleaf mahogany)	Other than The Americas ⁶		Presents either one: ◆ Generic Certificate of Origin ◆ Other conclusive proof of origin A phytosanitary certificate may be required to accompany the shipment; see the important advisory at the beginning of this table Lacks the required document listed in the cell above (does not have conclusive proof of origin)	1. REVIEW the shipping documents to verify that the shipment is not from The Americas 2. If the article is not from The Americas, then the article is not regulated by CITES 3. EXIT this manual 1. PLACE the shipment on HOLD 2. CONTACT a PPQ Regional Botanist for

TABLE 3-3 Determine Which Documents Are Needed for the Re-exportation of CITES Appendix II Regulated Timber Species (continued)

If the article traded comes from:	And the country of origin is:	And the permittee is:	And the re-exporter:	Then:	
◆ Swietenia mahogani (Caribbean mahogany)	Any country	Engaged in commercial business ¹	Presents a USDA-issued PPQ Form 622, Protected Plant Permit, and one of the following USFWS-issued CITES Appendix II re-export documents ² , ³ :	GO to Step 5: Collect the Documents Associated with the Shipment on page 3-40	
			◆ Re-export Certificate designating source code W for specimens collected from the Wild, or source code A for Artificial Propagation (plantation grown)		
			◆ Other Certificate designating Pre-Convention specimens; and designating the date of acquisition or certification that the specimens were acquired before the date first included in the CITES appendices		
				A phytosanitary certificate may be required to accompany the shipment; see the important advisory at the beginning of this table	
				Lacks the required CITES document	PLACE the shipment on HOLD Go to Violations, Seizures, and Forfeitures on page 4-1
			Lacks PPQ Form 622, Protected Plant Permit	ALLOW the exporter to apply for a <i>Protected Plant</i>	
			Has an expired PPQ Form 622, General Permit or Protected Plant Permit ⁴	Permit (see Application for a Protected Plant Permit on page 3-42)	

TABLE 3-3 Determine Which Documents Are Needed for the Re-exportation of CITES Appendix II Regulated Timber Species (continued)

If the article traded comes from:	And the country of origin is:	And the permittee is:	And the re-exporter:	Then:
◆ Swietenia mahogani (Caribbean	Any country	Not engaged in commercial	Presents one of the following USFWS-issued CITES Appendix II re-export documents ² , ³ :	GO to Step 5: Collect the Documents Associated with the Shipment on
mahogany)		business	◆ Re-export Certificate designating source code W for specimens collected from the Wild, or source code A for Artificial Propagation (plantation grown)	page 3-40
			◆ Other Certificate designating Pre-Convention specimens; and designating the date of acquisition or certification the specimens were acquired before the date first included in the CITES appendices	
			A phytosanitary certificate may be required to accompany the shipment; see the important advisory at the beginning of this table.	
			Lacks the required CITES document	PLACE the shipment on HOLD
				2. GO to <i>Violations</i> , Seizures, and Forfeitures on page 4-1

- 1 Engaged in commercial business is defined as trade for the purpose of selling, bartering, collecting, or otherwise as a livelihood for gain or profit.
- 2 If *Block 5, Special Conditions*, of the USFWS-issued CITES Certificate so states, then a CBP/PPQ validated copy of the CITES Export Permit or Certificate issued by the Management Authority in the country of origin is required to be attached (to the USFWS-issued CITES Certificate).
- 3 USFWS-DMA is phasing in the issuance of single-use permits and certificates. Single-use certificates are printed on security paper and the original **must** accompany the shipment.
- 4 The validity of a CITES document expires at midnight (local time at the place of presentation) on the date indicated on the document. All activities, including but **not** limited to transport and presentation for import **must** be completed before that time.
- 5 Listed by the Convention to include the *Swietenia macrophylla* populations of The Americas **only**. *Swietenia macrophylla* trees cut in any country **other than** The Americas are **not** regulated by CITES.
- 6 The Americas includes Central America, North America (includes Mexico **only**), and South America. Includes articles originating in the Americas that were re-exported from another country

Required
Documents for
Re-exportation
of Appendix III
Timber Species

The re-exportation of CITES Appendix III timber species is permitted when presented with the appropriate documentation for the following categories of trade:

- ◆ Articles derived from trees cut in the wild (when presented with a USFWS-issued *CITES Re-export Certificate*)
- ◆ Articles derived from plantation-grown trees (when presented with a USFWS-issued *CITES Re-export Certificate* designating source code A for Artificial Propagation)
- ◆ Articles acquired prior to the date the CITES Convention listed the species (when presented with a USFWS-issued *CITES Other Certificate* designating Pre-Convention specimens; and designating the date of acquisition or certification the specimens were acquired before being the date first included in the CITES appendices)

See **Table 3-4 on page 3-32** to determine which documents are required for the re-exportation of CITES Appendix III timber species.

TABLE 3-4 Determine Which Documents Are Needed for the Re-exportation of CITES Appendix III Regulated Timber Species

If the timber	And the country	And the		
species is:	of origin is:	permittee is:	And the exporter:	Then:



In addition to any CITES re-export documents listed as required in this manual, a Federal Phytosanitary Certificate may also be required. See the *Export Program Manual* (available at http://www.aphis.usda.gov/import_export/plants/manuals/domestic/xpm.shtml) and EXCERPT.A Federal Phytosanitary Certificate for Re-export for CITES Appendix I, Appendix II, or Appendix III Protected Timber Species can **only** be issued at a designated port that is authorized to re-export CITES-regulated logs and lumber. Issuance of a Federal Phytosanitary Certificate for Re-export of CITES Appendix I, Appendix II, or Appendix III Protected Timber is contingent upon compliance with all CITES requirements. Issue a Federal Phytosanitary Certificate for Re-export **only** if all CITES entry requirements have been satisfied.

	7			
Bulnesia sarmientoi (gaiacwood)	Any country	Engaged in commercial business ²	-	GO to page 3-38
		Not engaged in commercial business	-	GO to page 3-39
Cedrela odorata (Spanish cedar)	Colombia, Guatemala, or Peru ¹	Engaged in commercial business ²	-	GO to page 3-34
	(includes articles originating in Columbia, Guatemala, or Peru that were re-exported from another country)	Not engaged in commercial business	-	GO to page 3-35
	Other than Columbia, Guatemala, or Peru		•	GO to page 3-35
◆ Dalbergia retusa (Nicaraguan	Guatemala (includes articles originating in	Engaged in commercial business ²	-	GO to page 3-36
rosewood) • Dalbergia Stevensonii (Honduran	Guatemala that were re-exported from another country)	Not engaged in commercial business	-	GO to page 3-36
rosewood)	Other than Guatemala		•	GO to page 3-37

TABLE 3-4 Determine Which Documents Are Needed for the Re-exportation of CITES Appendix III Regulated Timber Species (continued)

If the timber species is:	And the country of origin is:	And the permittee is:	And the exporter:	Then:
◆ Dipteryx panamensis (almendro)	Any country	Engaged in commercial business ²	-	GO to page 3-38
Magnolia liliifera var. obovata		Not engaged in commercial business		GO to page 3-38
Podocarpus neriifolius (podocarp)			•	
◆ Tetracentron sinense (Tetracentron)				

TABLE 3-4 Determine Which Documents Are Needed for the Re-exportation of CITES Appendix III Regulated Timber Species (continued)

If the timber species is:	And the country of origin is:	And the permittee is:	And the exporter:	Then:
Cedrela odorata (Spanish cedar)	Colombia, Guatemala, or Peru ¹ (includes articles originating in Columbia, Guatemala, or Peru that were re-exported from another country)	Engaged in commercial business ²	Presents a USDA-issued PPQ Form 622, Protected Plant Permit, and one of the following USFWS-issued CITES Appendix III re-export documents ^{3, 4} : ◆ Re-export Certificate designating source code W for specimens collected from the Wild, or source code A for Artificial	GO to Step 5: Collect the Documents Associated with the Shipment on page 3-40
			Propagation (plantation grown)	
			◆ Other Certificate designating Pre-Convention specimens; and designating the date of acquisition or certification the specimens were acquired before the date first included in the CITES appendices	
			A phytosanitary certificate may be required to accompany the shipment; see the important advisory at the beginning of this table	
			Lacks the required CITES document	PLACE the shipment on HOLD GO to Violations, Seizures, and Forfeitures on page 4-1
			Lacks PPQ Form 622, Protected Plant Permit	ALLOW the exporter to apply for a <i>Protected Plant Permit</i>
			Has an expired PPQ Form 622, General Permit or Protected Plant Permit ⁴	(see Application for a Protected Plant Permit on page 3-42)
		Not engaged in commercial business	-	GO to page 3-35
	Other than Columbia, Guatemala, or Peru		-	GO to page 3-35

TABLE 3-4 Determine Which Documents Are Needed for the Re-exportation of CITES Appendix III Regulated Timber Species (continued)

If the timber species is:	And the country of origin is:	And the permittee is:	And the exporter:	Then:
Cedrela odorata (Spanish cedar)	Colombia, Guatemala, or Peru ¹	Not engaged in commercial business	Presents one of the following USFWS-issued CITES Appendix III re-export documents ^{3, 4} :	GO to Step 5: Collect the Documents Associated with the Shipment on page
	(includes articles originating in Columbia, Guatemala, or Peru that were re-exported from another country)		◆ Re-export Certificate designating source code W for specimens collected from the Wild, or source code A for Artificial Propagation (plantation grown)	3-40
			◆ Other Certificate designating Pre-Convention specimens; and designating the date of acquisition or certification the specimens were acquired before the date first included in the CITES appendices	
			A phytosanitary certificate may be required to accompany the shipment; see the important advisory at the beginning of this table	
			Lacks the required CITES document	PLACE the shipment on HOLD GO to Violations, Seizures, and Forfeitures on page 4-1
	Other than Colombia, Guatemala, or Peru		Presents either one: ◆ Generic Certificate of Origin ◆ Other conclusive proof of origin	REVIEW the shipping documents to verify the article is not from Columbia, Guatemala, or Peru ⁵
		-	A phytosanitary certificate may be required to accompany the shipment; see the important advisory at the beginning of this table	If the shipment is not from Columbia, Guatemala, or Peru, then the article is not regulated by CITES EXIT this manual
			Lacks the conclusive proof of origin	PLACE the shipment on HOLD CONTACT a PPQ Regional Botanist for action

TABLE 3-4 Determine Which Documents Are Needed for the Re-exportation of CITES Appendix III Regulated Timber Species (continued)

If the timber species is:	And the country of origin is:	And the permittee is:	And the exporter:	Then:
 ◆ Dalbergia retusa (Nicaraguan rosewood) ◆ Dalbergia stevensonii 	Guatemala	Engaged in commercial business ²	Presents a USDA-issued PPQ Form 622, Protected Plant Permit, and one of the following USFWS-issued CITES Appendix III re-export documents ^{6, 7} :	GO to Step 5: Collect the Documents Associated with the Shipment on page 3-40
(Honduran rosewood)			◆ Re-export Certificate designating source code W for specimens collected from the Wild, or source code A for Artificial Propagation (plantation grown)	
			◆ Other Certificate designating Pre-Convention specimens; and designating the date of acquisition or certification the specimens were acquired before the date first included in the CITES appendices	
			A phytosanitary certificate may be required to accompany the shipment; see the important advisory at the beginning of this table	
			Lacks the required CITES document	PLACE the shipment on HOLD GO to Violations, Seizures, and Forfeitures on page 4-1
			Lacks PPQ Form 622, Protected Plant Permit	ALLOW the exporter to apply for a <i>Protected Plant Permit</i>
			Has an expired PPQ Form 622, General Permit or Protected Plant Permit ⁴	(see Application for a Protected Plant Permit on page 3-42)

TABLE 3-4 Determine Which Documents Are Needed for the Re-exportation of CITES Appendix III Regulated Timber Species (continued)

If the timber species is:	And the country of origin is:	And the permittee is:	And the exporter:	Then:
 ◆ Dalbergia retusa (Nicaraguan rosewood) ◆ Dalbergia stevensonii (Honduran rosewood) 	Guatemala	Not engaged in commercial business	Presents one of the following USFWS-issued CITES Appendix III re-export documents ^{3, 4} : Re-export Certificate with designating source code W for specimens collected from the Wild, or source code A for Artificial Propagation (plantation grown) Other Certificate designating Pre-Convention specimens; and designating the date of acquisition or certification the specimens were acquired before the date first included in the CITES appendices A phytosanitary certificate may be required to accompany the shipment; see the important advisory at the beginning of this table Lacks the required CITES document	GO to Step 5: Collect the Documents Associated with the Shipment on page 3-40 1. PLACE the shipment on HOLD
			dodanisht	2. GO to <i>Violations</i> , Seizures, and Forfeitures on page 4-1
	Other than Guatemala		Presents either one: ◆ Generic Certificate of Origin ◆ Other conclusive proof of origin A phytosanitary certificate may be required to accompany the shipment; see the important advisory at the beginning of this table Lacks the conclusive proof of	1. REVIEW the shipping documents to verify the article is not Guatemala, ⁸ 2. If the shipment is not from Guatemala, then the article is not regulated by CITES 3. EXIT this manual 1. PLACE the shipment on
			origin	HOLD 2. CONTACT a PPQ Regional Botanist for action

TABLE 3-4 Determine Which Documents Are Needed for the Re-exportation of CITES Appendix III Regulated Timber Species (continued)

If the timber species is:	And the country of origin is:	And the permittee is:	And the exporter:	Then:
◆ Bulnesia sarmientoi (gaiacwood)	Any country	Engaged in commercial business ²	Presents a USDA-issued PPQ Form 622, Protected Plant Permit, and one of the following USFWS-issued CITES	Step 5: Collect the Documents Associated with the Shipment on page 3-40
◆ Dipteryx panamensis (almendro)			Appendix III re-export documents ^{3, 4} :	3-40
◆ Magnolia liliifera var. obovata			◆ Re-export Certificate designating source code W for specimens collected from the Wild, or source	
◆ Podocarpus neriifolius (podocarp)			code A for Artificial Propagation (plantation grown)	
◆ Tetracentron sinense (Tetracentron)			◆ Other Certificate designating Pre-Convention specimens; and designating the date of acquisition or certification the specimens were acquired before the date first included in the CITES appendices	
			A phytosanitary certificate may be required to accompany the shipment; see the important advisory at the beginning of this table	
			Lacks the required CITES document	PLACE the shipment on HOLD GO to Violations, Seizures, and
				Forfeitures on page 4-1
			Lacks PPQ Form 622, Protected Plant Permit	ALLOW the exporter to apply for a Protected Plant Permit
			Has an expired PPQ Form 622, General Permit or Protected Plant Permit ⁴	(see Application for a Protected Plant Permit on page 3-42)

TABLE 3-4 Determine Which Documents Are Needed for the Re-exportation of CITES Appendix III Regulated Timber Species (continued)

If the timber species is:	And the country of origin is:	And the permittee is:	And the exporter:	Then:
◆ Bulnesia sarmientoi (gaiacwood)	Any country	Not engaged in commercial business	Presents one of the following USFWS-issued CITES Appendix III re-export documents ^{3, 4} :	GO to Step 5: Collect the Documents Associated with the Shipment on page
◆ Dipteryx panamensis (almendro)			◆ Re-export Certificate designating source code W for specimens collected	3-40
◆ Magnolia liliifera var. obovata			from the Wild, or source code A for Artificial Propagation (plantation grown)	
◆ Podocarpus neriifolius (podocarp)			 Other Certificate designating Pre-Convention specimens; and designating the date of 	
◆ Tetracentron sinense (Tetracentron)			acquisition or certification the specimens were acquired before the date first included in the CITES appendices	
			A phytosanitary certificate may be required to accompany the shipment; see the important advisory at the beginning of this table	
			Lacks the required CITES document	PLACE the shipment on HOLD
				2. GO to <i>Violations</i> , Seizures, and Forfeitures on page 4-1

- 1 Listed on CITES Appendix III by Colombia for Cedrela odorata populations of Colombia only, by Guatemala for Cedrela odorata populations of Guatemala only, and by Peru for Cedrela odorata populations of Peru only. Cedrela odorata trees cut in any country other than Colombia or Peru are not regulated by CITES.
- 2 Engaged in commercial business is defined as trade for the purpose of selling, bartering, collecting, or otherwise as a livelihood for gain or profit.
- 3 If Block 5, Special Conditions, of the USFWS-issued CITES Certificate so states, then a CBP/PPQ validated copy of the CITES Export Permit or Certificate issued by the Management Authority in the country of origin is required to be attached (to the USFWS-issued CITES Certificate).
- 4 USFWS-DMA is phasing in the issuance of CITES permits and certificates printed on security paper. The original must accompany the
- 5 A USFWS-issued CITES Re-export Certificate is **not** required if the article does **not** originate from Columbia, Guatemala, or Peru.
- 6 If Block 5, Special Conditions, of the USFWS-issued CITES Certificate so states, then a CBP/PPQ validated copy of the CITES Export Permit or Certificate issued by the Management Authority in the country of origin is required to be attached (to the USFWS-issued CITES Certificate).
- 7 USFWS-DMA is phasing in the issuance of CITES permits and certificates printed on security paper. The original must accompany the
- 8 A USFWS-issued CITES Re-export Certificate is **not** required if the article does **not** originate from Columbia or Peru.

Step 5: Collect the Documents Associated with the Shipment Check to see if *Block 5, Special Conditions,* of the USFWS-issued CITES Re-export Certificate or Other Certificate requires that the permittee attach a copy of the CITES Export Permit or Certificate issued by the Management Authority in the country of origin.

If so, then as part of the re-export validation process, you **must** verify that the CITES Appendix I, Appendix II, or Appendix III regulated timber or articles were originally legally imported into the U.S. The permittee **must** provide you with a legible copy of a valid foreign CITES Export Permit or Certificate that was previously endorsed (stamped, released, signed, and dated by a PPQ Plant Health Safeguarding Specialist or PPQ Export Certification Specialist) at the CITES-designated port where the shipment was originally imported.



European Union (EU)¹ countries require an **original** USFWS-issued CITES Re-export Certificate printed on security paper **must** accompany the shipment.

Since multi-use certificates or permits are **not** accepted by the EU, **never** validate them for shipments to EU countries.

1 As of May 1, 2004, EU countries include Austria, Belgium, Cyprus, Czech Republic, Denmark, Estonia, Finland, France, Germany, Greece, Hungary, Ireland, Italy, Latvia, Lithuania, Luxembourg, Malta, The Netherlands, Poland, Portugal, Slovakia, Slovenia, Spain, Sweden, and United Kingdom.



In addition to any CITES re-export documents listed as required in this manual, a Federal Phytosanitary Certificate may also be required. See the *Export Program Manual* (available at http://www.aphis.usda.gov/import_export/plants/manuals/domestic/xpm.shtml) and EXCERPT.

A Federal Phytosanitary Certificate for Re-export for CITES Appendix I, Appendix II, or Appendix III Regulated Timber Species can **only** be issued at a designated port that is authorized to re-export CITES-regulated logs and lumber. Issuance of a Federal Phytosanitary Certificate for Re-export of CITES Appendix I, Appendix II, or Appendix III Regulated Timber is contingent upon compliance with all CITES requirements. Issue a Federal Phytosanitary Certificate for Re-export **only** if all CITES requirements have been satisfied.

Collect the following valid documents associated with the shipment:

- ◆ CITES Re-export Certificate or CITES Other Certificate (FWS Form 3-201A) issued by U.S. Fish & Wildlife Service-Division of Management Authority (USFWS-DMA)
- ◆ If the condition in *Block 5, Special Conditions,* of the USFWS-issued CITES Certificate so states, then the permittee **must** provide you with a legible copy of a valid foreign CITES Export Permit or Certificate that was previously endorsed (stamped, released, signed, and dated by a PPQ Plant Health Safeguarding Specialist or PPQ Export Certification Specialist) at the CITES-designated port where the shipment was originally imported

- If the re-exporter is engaged in a commercial business, a copy of the USDA-issued PPQ Form 622, Protected Plant Permit, for the re-exporter to engage in the commercial trade of CITES listed plants (see PPQ Form 622, Protected Plant Permit on page **A-17**). If the re-exporter **does not** have a permit, you may allow the re-exporter to apply for one (see **Step 6: Ensure the Documents Have Not Expired on page 3-42**; and follow the directions for allowing the re-exporter to apply for a new **Protected Plant Permit)**
- Cargo paperwork associated with the shipment (such as bill of lading, air waybill, invoice. and dimensional specification sheets²)



PPQ Form 622, Protected Plant Permit (formerly titled PPQ Form 622, General Permit) has been issued since October 5, 2005.

All previously-issued General Permits have now expired.

² Dimensional specification sheets (or dimensional tally inventory sheets) are used for articles that are imported in quantities expressed in cubic meters, square meters, or board feet, and inventory the size of each piece of lumber or veneer in each bundle shipped. Usually there will be more than one dimensional inventory sheet with each shipment.

Step 6: Ensure the Documents Have Not Expired

To verify that the documents have **not** expired, check the bottom left-hand corner of the USDA-issued *PPQ Form 622, Protected Plant Permit,* and *Block 2* of the CITES Re-export Certificate or Other Certificate.

The validity of a CITES document expires at midnight (local time at the place of presentation) on the date indicated on the document. All activities, including but **not** limited to transport and presentation for import **must** be completed before that time.



PPQ Form 622, Protected Plant Permit (formerly titled PPQ Form 622, General Permit) has been issued since October 5, 2005.

All previously-issued General Permits have now expired.

Application for a Protected Plant Permit A new application is required for both first-time applicants and upon expiration of the currently-held *General Permit* or *Protected Plant Permit*. Use the following procedures for having the exporter apply for the USDA-issued *PPQ Form 622*, *Protected Plant Permit*:

- 1. Call the Permit Unit at either 877/770-5990 (toll free number), or 301/734-8332. If using the toll free number, press '3' to reach the Plants Desk and ask for a *Protected Plant Permit* number.
- 2. Write the Protected Plant Permit number at the top of the application, PPQ Form 621, Application for Protected Plant Permit to Engage in the Business of Importing Exporting, or Re-exporting Terrestrial Plants.
- 3. Have the exporter complete the application. Collect a check from the importer for \$70, made payable to "Plant Protection and Quarantine".
- 4. Mail the completed PPQ Form 621 along with the check to the following address:

USDA-APHIS-PPQ PPQ Permit Unit 4700 River Road, Unit 136 Riverdale, MD 20737-1236

Renewal of an Expired CITES Re-export Certificate If the CITES Re-export Certificate has expired, then stop processing the re-export. Have the permittee contact the U.S. Fish & Wildlife Service, Division of Management Authority, 4401 North Fairfax Drive, Room 700, Arlington, VA 22203, to have the permittee's CITES Re-export Certificate or Other Certificate reissued.

Step 7: Confirm the Legal Importation

If the CITES Re-export Certificate, *Block 5*, *Special Conditions*, requires the permittee to attach a copy of the CITES Export Permit or Certificate from the country of origin (where the article originated) or the country of last re-export, then confirm that the copy is attached.

To verify that the timber or articles legally entered, ensure that the copy presented to you is valid (compare and match the copy with the example from the country of origin or the country of last re-export shown in **CITES Documents** on page **D-1**).

If there is **no** example of the foreign CITES document present, then see the following Web site http://www.cites.org/common/directy/e_directy.html. Compare the name and address of the Management Authority of the foreign CITES document with the official offices and addresses of management authorities at this Web site.

Then verify that the CITES Export Permit or Export Certificate was previously inspected and stamped "RELEASED" by a CPB Agriculture Specialist, a PPQ Plant Health Safeguarding Specialist, or a PPQ Export Certification Specialist. If you are given a copy of an **invalid** document, then **stop** processing the re-export and inform the permittee of the correct document requirements.

If the copy of the CITES Export Permit presented to you is illegible or was **not** previously endorsed by the CPB Agriculture Specialist, PPQ Plant Health Safeguarding Specialist, or PPQ Export Certification Specialist, then contact CBP personnel at the port where the timber logs, lumber, or article originally entered to determine if the material was legally imported.

After a CBP Agriculture Specialist at the port of entry confirms that the material was legally imported, then have the CBP Agriculture Specialist endorse the CITES Export Permit and forward a copy to your office.

If you learn that the original importation was **illegal**, then the shipment may be subject to forfeiture. Contact a PPQ Regional Botanist (CBP contact a PPQ Regional Botanist through proper channels) for assistance.

Step 8: Confirm the CITES Re-export Certificate Is Accurate and Complete

See **CITES Documents** on page **D-1** for examples of USFWS-issued CITES documents for re-export. Use **Table 3-5** to check the designated blocks of the CITES Re-export Certificate to ensure that the certificate is accurate and complete.



Do not accept a CITES Re-export Certificate that is altered, modified, or crossed-out unless the modification or crossing out has been authenticated by the stamp and signature of the authority issuing the document.

If you are presented with an altered or questionable CITES Re-export Certificate, then place the shipment on HOLD and contact your PPQ Regional Botantist (CBP contact a PPQ Regional Botanist through proper channels) for assistance.

TABLE 3-5 Verify that the CITES Re-export Certificate Is Accurate and Complete

	Information	
Block	entered by	Instructions



Single-use USFWS-issued CITES Re-export certificates are valid for six months.

Multi-use USFWS-issued CITES Re-export certificates are generally valid for two years.

2	Expiration Date	Division of Management Authority (DMA)	VERIFY the certificate has not expired. The validity of a CITES document expires at midnight (local time at the place of presentation) on the date indicated on the document. All activities, including but not limited to transport and presentation for import must be completed before that time	
3	Name and Address of Permittee	DMA	VERIFY the name and address listed on the permit match the information on the accompanying shipping document	
4	Name and Address of Consignee	Permittee or DMA	VERIFY the consignee's name and address matches the information listed on the accompanying shipping document; the permittee's name and address must match the exporter or re-exporter of record declared on the shipping document (bill of lading, air waybill, booking confirmation document, etc.)	
5	Special Conditions	DMA	 ORIENT yourself to any special conditions with which the permittee must comply to properly use this document If this block directs the permittee to complete specific portions of the certificate, then you must VERIFY the blocks are complete and correct (see example below) If this block instructs the permittee to attach a copy of the CITES document used to import the article into the U.S., then FOLLOW the guidelines in Step 7: Confirm the Legal Importation 	
			EXAMPLE The quantity in <i>Block 11</i> must be reported in cubic meters.	
6	U.S. Management Authority	DMA	 CONFIRM the U.S. Management Authority address reads: Division of Management Authority U.S. Fish and Wildlife Department of the Interior Washington, DC 20240 USA COMPARE the issuance date in this block (6) to the expiration date in Block 2 (a single-use USFWS-issued CITES certificate is valid for 6 months; a multi-use USFWS-issued CITES certificate is usually valid for 2 years) 	
7	Scientific name (genus and species)	DMA	VERIFY by review of the shipping documents (and later by inspection of the commodity), the scientific name recorded matches what is being re-exported	
9	Description of the part or derivative, including identifying marks	DMA	VERIFY by review of the shipping documents (and later by inspection of the commodity), the description and identifying marks match what is being recorded	
10	Appendix Number	DMA	VERIFY the CITES Appendix number (of the species being re-exported) listed and found in Table 3-1 agrees with the Appendix number listed on the CITES document	

TABLE 3-5 Verify that the CITES Re-export Certificate Is Accurate and Complete (continued)

Block		Information entered by	Instructions	
11	Quantity (including unit)	Permittee or DMA	 VERIFY the quantity listed agrees with the quantity declared on the invoice and cargo papers accompanying the shipping documents If Block 5, Special Conditions, directs the permittee to use a specific unit of quantity, or if Block 9, Description of Specimens, denotes the unit of quantity in the description of the commodity, then VERIFY that the specified unit of quantity is also in this block (11) If the accompanying paper work declares quantities other than directed, then see Appendix C, Conversion Formulas If the instructions in Block 5 direct the permittee to attach a copy of the CITES document used to import the commodity, then COMPARE the quantity listed in this block with the quantity listed on the attached foreign CITES document 	
			quantity listed on the attached foreign CITES document. If this occurs, then STOP processing the shipment.	
			5. If the quantity listed in this block exceeds the quantity listed on the attached foreign CITES document, then STOP processing the shipme and give the permittee the opportunity to remove excess material an amend his/her paperwork or present you with an amended CITES Re-export Certificate ¹	
12	Country of Origin and Permit No.	Permittee or DMA	If <i>Block 5, Special Conditions,</i> requires a copy of the foreign CITES import document be attached, then VERIFY the country of origin, the permit or certificate number, and the date of issuance on the attached document coincides with the information recorded in this block	

- 1 To amend a CITES Certificate, the quantity listed in Block 11 must be changed in the following manner:
 - ◆ If the document is printed on security paper (and, therefore, **cannot** be photocopied), then the permittee **must** present a new original with the correct quantity; **do not** accept alterations or modifications
 - ◆ If the document is a multi-use certificate, then the permittee can use photocopies. The permittee must present a new copy of the certificate with the correct quantity listed; do not accept a document that has alterations or modifications

If a CITES Re-export Certificate is presented to you with incomplete or inaccurate information or the document has expired³, then **STOP** processing the re-exportation. Place the shipment on HOLD and contact your PPQ Regional Botanist (CBP contact a PPQ Regional Botanist through proper channels) for assistance.

If the CITES document is acceptable, then continue to **Step 9: Inspect the Shipment**.

³ The validity of a CITES document expires at midnight (local time at the place of presentation) on the date indicated on the document. All activities, including but not limited to transport and presentation for import must be completed before that time.

Step 9: Inspect the Shipment

Inspect the shipment to assess the actual quantity of material being re-exported. You may have to overcome the following difficulties in assessing the volume of material being shipped:

- Accessibility of containerized cargo
- **♦** Enormity of the shipment
- ◆ Identity of the pallets comprising the shipment
- ♦ Bundles of lumber consisting of boards of various sizes

When the size of commercial shipments makes impossible the inspection of the entire consignment to assess its quantity, then review the invoice, packing list, or dimensional specification sheets accompanying the consignment and determine the quantity of a representative unit (such as box, bundle, carton, etc.), for the shipment. Continue to **Table 3-6** below.

TABLE 3-6 Determine the Quantity of a Representative Unit for Inspection

If:	Then:
Quantity recorded on the USFWS-issued CITES document is by weight	VERIFY that the weight of the unit you chose to inspect matches the unit's weight as listed on the invoice or packing list
Quantity recorded on the USFWS-issued CITES document is by number of pieces	VERIFY that the number of pieces in the unit you chose to inspect matches the unit's number of pieces as listed on the invoice or packing list
Quantity recorded on the USFWS-issued CITES document is in cubic meters, square meters, or board feet	CONDUCT a dimensional piece count ¹ to VERIFY the quantity of the unit you chose to inspect matches the quantity listed for that unit on the invoice, packing list, or dimensional specification sheet
Quantity as found by your physical inspection of a representative sample does not match the quantity listed on the invoice, packing list, or dimensional specification sheet	SELECT another representative sample to inspect REPEAT the procedures listed above to determine the extent of the overage

To perform a dimensional piece count, you must measure each piece in the inspectional unit either by length and width; or by length, width, and height (thickness); and then multiply the subtotal by the number of pieces in the unit to calculate the total quantity of the unit. See Appendix C, Conversion Formulas for assistance.

Continue to **Table 3-7** to determine the action to take based on your inspection.

TABLE 3-7 Determine the Action Based on the Inspection Results

If your inspection confirms:	Then:	
Exporter or re-exporter deliberately attempted to mislead you or concealed unauthorized articles	In addition to seizure and forfeiture of the shipment, the importer may be subject to civil or criminal penalties. COMPLETE <i>PPQ Form 518, Report of Violation</i> (see <i>Appendix A</i> for instructions) to document the violation CONTACT a PPQ Regional Botanist (CBP contact a PPQ Regional Botanist through proper channels) to report the violation	
Quantity is equal to or less than the quantity listed on the USFWS-issued CITES Certificate	CONTINUE to Step 10: Validate the CITES Documents With Stamp and Endorsement	
Quantity in excess of the quantity listed on the USFWS-issued CITES Certificate	Shipment is in violation of CITES Regulations and is subject to seizure and forfeiture. SEE <i>Violations</i> , <i>Seizures</i> , <i>and Forfeitures</i> , for forfeiture procedures	
Unauthorized articles (CITES regulated articles that are not recorded on the CITES document)	CONTACT a PPQ Regional Botanist (CBP contact a PPQ Regional Botanist through proper channels) for assistance with forfeiture procedures	

Step 10: Validate the CITES Documents With Stamp and Endorsement

The CITES Re-export Certificate **is not** valid until a PPQ Plant Health Safeguarding Specialist or PPQ Export Certification Specialist completes *Blocks 13, 14,* and *15* of this form. If the shipment complies with the USFWS-issued CITES Re-export Certificate and the procedures listed in *Steps 1* through *9* of this chapter, then endorse the **original** CITES document. Use your "USDA-APHIS-PPQ Inspected and Released" or "USDA-APHIS-PPQ Released" stamp. The stamp **must** bear your port location. **Sign** your name in ink, and write your badge number and the date. Validate by stamping and endorsing the re-export certificate blocks as shown in **Table 3-8**.

TABLE 3-8 Instructions for Validation and Endorsement of CITES Re-export Certificate

Bloc	k	Completed by	Instructions		
13	Export/Re-export Endorsement	PPO Plant Health Safeguarding Specialist or PPO Export Certification Specialist	LIST in the box row corresponding with <i>Block</i> 7, the quantity of material being re-exported; this must be equal to or less than the quantity entered in <i>Block</i> 11 LINE OUT the remaining unused rows		
14	Bill of Lading/ PPQ Plant Health Air Waybill Number Safeguarding		LIST the bill of lading or air waybill LIST the port of re-exportation city		
	Port of Exportation/ Re-exportation	Specialist or PPQ Export Certification	and State 3. LIST the total number of shipping		
	Total No. of Shipping Containers	Specialist	containers, pallets, or bundles		
15	Inspecting Official's Stamp, Signature, and Date	PPQ Plant Health Safeguarding Specialist or PPQ Export Certification Specialist	ENDORSE the certificate with an official "USDA-APHIS-PPQ Inspected and Released" or "USDA-APHIS-PPQ Released" stamp which bears the name of your port location SIGN and date the certificate (use ink)		
			3. LIST your badge number		

Step 11: Distribute the CITES Documents

When *Block 5, Special Conditions,* states the permittee **must** attach a copy of the foreign CITES Export Permit or Certificate, then distribute as follows:

- 1. Send the validated **original** USFWS-issued CITES Certificate with a copy of the foreign CITES Export Permit or Certificate attached, to the permittee with the following instructions:
 - A. Permittee is to forward the documents with the shipment (documents must accompany shipment).
 - B. Permittee may make and keep a photocopy of the documents.
- 2. Send a **copy** of the validated original USFWS-issued CITES Certificate with a copy of the foreign CITES Export Permit or Certificate attached, to the following office:

U.S. Fish and Wildlife Service Division of Management Authority 4401 North Fairfax Drive, Room 700 Arlington, VA 22203

3. Keep a **copy** of the validated original USFWS-issued CITES Certificate with a copy of the foreign CITES Export Permit or Certificate attached, in the port file.



CITES files **must** be retained for five years. See *Filing System* on page 2-2 for directions on how to set up and maintain files.

Transportation and Exportation (T&E) of CITES Appendix I, Appendix II, Appendix III Regulated Timber Species

Canada or Mexico

Follow the steps listed below when releasing the shipment for transportation and exportation (T&E) of CITES Appendix I, Appendix II, or Appendix III regulated timber species to Canada or Mexico:

- 1. Verify that the shipment is accompanied by CBP Form 7512 or other accepted in-bond document.
- Stamp the CBP paperwork, "Released for Exportation."
 Do not stamp the CITES document; this will be done by the Canadian or Mexican authorities.
- 3. Apply any necessary safeguards.
- 4. Allow the shipment to proceed.



If the CBP paperwork designates both a U.S. Company (middle man) and a Canadian or Mexican consignee, then review the CITES document to verify that the consignee is actually Canadian or Mexican and **not** U.S. If the CITES document declares a U.S. company as the consignee, then the T&E **must** be handled as a CITES re-export.

Immediate Exportation (IE) of CITES Appendix I, Appendix II, Appendix III Regulated Timber Species

Follow these steps for the immediate exportation (IE) of CITES Appendix I, Appendix II, and Appendix III regulated timber species:

- 1. Verify the shipment is accompanied by CBP Form 7512 or other accepted export document.
- Stamp the CBP paperwork, "Released for Exportation."
 Do not stamp the CITES document; this will be done by the authorities at the country of destination.
- 3. Apply any necessary safeguards.
- 4. Allow the shipment to proceed.

Re-exportation of CITES Protected Timber Species: Procedures
Immediate Exportation (IE) of CITES Appendix II, Appendix II, Appendix III Regulated Timber Species



Violations, Seizures, and Forfeitures

Procedures

Contents

```
Introduction page 4-1
Procedures
             page 4-2
Violations of USDA Regulations page 4-2
  Step 1: Determine if a Violation of USDA Regulations Concerning CITES Regulated
    Plants Exists page 4-2
  Step 2: Complete PPQ Form 518, Notice of Violation page 4-3
Violations of CITES Regulations page 4-4
  Step 1: Confirm a Violation of CITES Exists and Warrants Seizure and Forfeiture
    page 4-4
  Step 2: Hold the Regulated Timber or Articles and Notify Parties page 4-7
  Step 3: Estimate the Retail Value of the Timber or Articles Moving in Violation of the
    Legislation page 4-7
  Step 4: Start the Forfeiture Procedures
                                          page 4-7
    Forfeiture Procedures for Seizures Valued at $10,000 or Less
    Forfeiture Procedures for Seizures Valued Greater than $10,000
  Step 5: Safeguard the Seized Timber or Articles page 4-13
    Request for Services to Transport, Store, and/or Dispose of Shipments
      page 4-13
  Step 6: Forfeit Seized or Abandoned Material Valued at $10,000 or Less
    page 4-15
    Procedures for Forfeiting Seized Property page 4-16
    Procedures to Follow Upon Receipt of PPQ Form 625, Claim and Bond
      page 4-17
    Procedures to Follow Upon Receipt of PPQ Form 626, Petition for Remission or
      Mitigation of Forfeiture page 4-18
  Step 7: Await Court Decision for Seized or Forfeited Material Valued Greater Than
    $10,000 page 4-19
  Step 8: Start the Process for Disposal of Forfeited Material Valued at $10,000 or
    Request Transport, Storage, and Disposal of Forfeited Material Being Held
      page 4-20
Maintenance of CITES Documents page 4-21
  Filing System for Violations, Seizures, and Forfeitures
                                                        page 4-21
```

Introduction

This chapter provides the procedures for processing violations of CITES Appendix I, Appendix II, and Appendix III protected timber species, and for seizure and forfeiture of CITES regulated timber species (including articles made from protected timber).

Procedures

The procedures which follow have been established to report violations and initiate seizure and forfeiture for regulated plants, including their parts and derivatives when offered for or traded in contravention CITES.

Violations of USDA Regulations

Violations of USDA species regulations concerning CITES plants (7CFR 355) will generally result in the issuance of *PPQ Form 518*, *Report of Violation*.

Repeat violations of 7CFR 355 or deliberate attempts to circumvent regulations will result in seizure and forfeiture of CITES regulated material. To determine if seizure and forfeiture is warranted, verify that the violator is a repeat offender or deliberately attempted to circumvent regulations. Contact the PPQ CITES Specialist¹ in your region for advice. CBP Agriculture Specialists (CBP-AS) **must** go through proper channels.

EXAMPLE	If a violator's Protected Plant Permit (or previously issued General Permit) is		
	revoked and the violator attempts to import, export, or re-export CITES		
	regulated material, then seizure and forfeiture is warranted.		

Step 1: Determine if a Violation of USDA Regulations Concerning CITES Regulated Plants Exists

A violation of the USDA regulations concerning CITES regulated plants exists when a party (importer, exporter, or re-exporter) commits one or more of the following:

- ◆ Engages in commercial business as an importer, exporter, or re-exporter **without** *PPQ Form 622, Protected Plant Permit*, issued by the USDA
- ◆ Fails to notify CBP or PPQ promptly upon the arrival or prior to the export or re-export of regulated material, by such means as a manifest, Customs' (CBP) entry, invoice, or waybill, with the genus and species of the regulated material listed
- ◆ Fails to provide the genus and species of regulated material by such means as a tag, invoice. or packing list, or identification on the shipping container

¹ Regional CITES Specialists are John Arcery (for PPQ Eastern Region), e-mail john.n.arcery@aphis.usda.gov; and Timothy Torbett (for PPQ Western Region), e-mail timothy.j.torbett@aphis.usda.gov.

- ◆ Fails (for any person engaged in business as an importer, exporter, or re-exporter) to maintain records for the trade of regulated material for a period of five years
- ◆ Fails or denies (for any person engaged in business as an importer, exporter, or re-exporter) to provide CBP or PPQ access to examine such records or inventory of regulated material
- ♦ Moves regulated material from the Customs' (CBP) area (pertaining to imports) or from the designated port (pertaining to exports or re-exports) **without** submitting the original CITES document to CBP or PPQ for validation (for re-exported material when the CITES certificate is **not** endorsed, then the foreign CITES management authority may seize the property)

If there are other violations in addition to those listed above, then continue to *Violations of CITES Regulations*.

Step 2: Complete PPQ Form 518, Notice of Violation
See **PPQ Form 518, Report of Violation** on page A-8 for an example, and page A-9 for directions on completing the form. If the PPQ Form 518 is available on-line, then complete the form electronically as appropriate.

Violations of CITES Regulations

Violations of CITES regulations (50CFR 23, 24 and 16 USC 1538) for plants (including their parts or derivatives) listed by the Convention will generally result in both a report of violation (*PPQ form 518, Report of Violation*), and seizure and forfeiture of the illegally-traded material.

Step 1: Confirm a Violation of CITES Exists and Warrants Seizure and Forfeiture

A violation of CITES regulations exists when a party (importer, exporter, or re-exporter) does one or more of the following:

- ◆ Imports², exports³, re-exports⁴, or possesses plants listed in CITES Appendix I, Appendix II, or Appendix III, with invalid CITES documentation or **without** a CITES document
- Imports, exports, or re-exports regulated plants in quantities that exceed the quantity recorded on the CITES permit or certificate
- Imports, exports, or re-exports regulated plants into or out of a port that has **not** been designated for the movement of such plants

To confirm that a violation exists and warrants forfeiture and seizure of the timber or articles, see **Table 4-1**.

^{2 (}Importer, importing, importation) to land on, bring into, introduce into, or attempt to land on, bring into, or introduce into any place subject to the jurisdiction of the United States.

^{3 (}Exporter, exporting, exportation) to carry, send, take, transport, or otherwise remove, or attempt to carry, send, take, transport or otherwise remove from any place subject to the jurisdiction of the United States

^{4 (}Re-exporter, re-exporting, re-exportation) to export following importation.

TABLE 4-1 Confirm the Violation Warrants Seizure and Forfeiture

If you have:	And the:	And you determine:	Then:
Attempt to import into the United States with an invalid CITES document or without a CITES document		-	CONTINUE processing the violation and complete <i>PPQ Form 518, Notice of Violation</i> ; seizure and forfeiture is warranted
			2. GO to Step 2: Hold the Regulated Timber or Articles and Notify Parties
Attempt to import into the United States and the importer claims the CITES document was lost or destroyed during shipping		-	PLACE the shipment on HOLD; do not proceed with seizure and forfeiture CONTACT a PPQ Regional Botanist for assistance ¹
Attempt to export or re-export from the United States with an invalid CITES document or without a valid CITES document	-	Person is knowledgeable ²	CONTINUE processing the violation and complete <i>PPQ Form 518</i> , <i>Notice of Violation</i> ; seizure and forfeiture is warranted GO to <i>Step 2: Hold the Regulated Timber or Articles and Notify Parties</i>
	Re-exporter presents regulated articles to you for the purpose of inquiring about CITES ³	There is no deliberate attempt to defraud or violate the regulations	PROVIDE the person with the required information to obtain the necessary CITES documents; seizure and forfeiture is not warranted
Attempt to import, export, or re-export regulated material through a non-designated port		Person is knowledgeable ¹	CONTINUE processing the violation and complete <i>PPQ Form 518</i> , <i>Notice of Violation</i> ; seizure and forfeiture is warranted GO to <i>Step 2: Hold the Regulated Timber or Articles and Notify Parties</i>
	Person is unaware of the designated port requirement ⁴	There is no obvious attempt to defraud or violate the regulations	PROVIDE the person with the required information and allow to arrange to have the shipment rerouted to a designated port at the owner's expense
Evidence that a permit, certificate, or other official document was altered or forged to gain advantage		-	CONTINUE processing the violation and complete <i>PPQ Form 518</i> , Notice of Violation; seizure and forfeiture is warranted
Quantities in excess of the quantity recorded on the CITES document		-	2. GO to Step 2: Hold the Regulated Timber or Articles and Notify Parties
Unauthorized regulated material (CITES regulated articles that are not recorded on the CITES document)		-	
Violation other than listed in the cells above		-	STOP processing the violation CONTACT a PPQ Botanist through proper channels

- 1 PPQ Regional Botanists (John Arcery, PPQ Eastern Region, E-mail john.n.arcery@aphis.usda.gov; or Timothy Torbett, PPQ Western Region, E-mail timothy.j.torbett@aphis.usda.gov).
- 2 Consider a person knowledgeable if any of the following apply: the person was given prior information regarding CITES regulations; is a *Protected Plant Permit (PPP)* holder; deliberately attempted to conceal CITES-regulated material; or is a repeat violator.
- 3 The lack of a CITES document by a re-exporter may be due, in part to a lack of knowledge about the regulations.
- 4 An attempt to import or re-export through a non-designated port may be due, in part to the person's lack of knowledge about the regulations.

Step 2: Hold the Regulated Timber or Articles and Notify Parties If you have **not** already done so, then place the material moving in violation of CITES regulations on HOLD. Notify all parties involved that the material is **not** to be moved **without** CBP's or PPQ's permission. Continue to **Step 3: Estimate the Retail Value of the Timber or Articles Moving in Violation of the Legislation**.

Step 3: Estimate the Retail Value of the Timber or Articles Moving in Violation of the Legislation

If the same wood or article as the property on hold is sold in the United States, then use the price asked by the nearest retailer to estimate the value. If the same wood or article as the property on hold is **not** sold in the United States or if impractical to contact a retailer, then use the material's invoiced value. Continue to **Step 4: Start the Forfeiture Procedures**.

Step 4: Start the Forfeiture Procedures

The forfeiture procedures will allow you to seize (gain legal custody) and take possession of the material, and to facilitate prosecution by CBP, PPQ, or USFWS-Division of Management Authority (DMA).

After you have obtained the value of the material, then see **Table 4-2** to determine the forfeiture procedures to use.

TABLE 4-2 Determine Forfeiture Procedures to Use for Seized Timber or Articles

lf:	And you estimate the value of the seized material to be:	Then:
Seized timber or articles	\$10,000 or less	GO to Forfeiture Procedures for Seizures Valued at \$10,000 or Less
	More than \$10,000	GO to Forfeiture Procedures for Seizures Valued Greater than \$10,000

Once **PPQ Form 624, Notice for Seizure and Proposed Forfeiture of Property Valued at \$10,000 or Less** or **PPQ Form 624A, Notice for Seizure of Property Valued Greater Than \$10,000** is completed and issued to the owner of the material, then the status of the material moves from held to seized and is now officially in the custody of CBP or PPQ.

Forfeiture Procedures for Seizures Valued at \$10,000 or Less When the seizure is valued at \$10,000 or less, follow these steps and continue processing the violation:

- Allow the owner to either waive title (by completing PPQ Form 623, Waiver of Forfeiture Procedures by Owner of Seized Property) to the material moving in violation of the legislation or to challenge the forfeiture of that material.
- 2. Advise the owner that the material becomes forfeited after 21 days.
- 3. Complete **PPQ Form 624, Notice for Seizure and Proposed Forfeiture of Property Valued at \$10,000 or Less** (see the examples on **page A-22** and **page A-26**; instructions for completing the **Part 1** on **page A-23**, and **Part 5** on **page A-27**) for material seized under CITES legislation.

Then do as follows:

- A. Verify that the file number is listed on all applicable forms (see *Filing System for Violations*, *Seizures*, *and Forfeitures* on page 4-21).
- B. Make certain to record the date and time of posting PPQ Form 624: in *Block 7* of *Part 1-PPQ Headquarters*, and in *Block 7a* of *Part 5-PPQ/CBP Port Worksheet*.
 - i. **Immediately** post PPQ Form 624, *Part 3-Port Copy (for posting)* at the CBP or PPQ office (where the material was seized) in a conspicuous place that is accessible to the public; and keep *Part 3-Port Copy* posted for 21 days.
 - ii. Make certain you enter the appropriate dates and times in *Blocks 6* and 7 on *Part 5-PPQ/CBP Port Worksheet* of PPQ Form 624.
- 4. Distribute PPQ Form 623 and PPQ Form 624 as follows:
 - A. If the owner or owner's agent is present and signs **PPQ Form** 623, Waiver of Forfeiture Procedures by Owner of Seized Property, then distribute the forms as follows:
 - ➤ Hand Part 2 of PPQ Form 623 to the owner or agent
 - ➤ File Part 1 of PPQ Form 623 in the CBP or PPQ port file
 - ➤ Keep *Part 4* of *PPQ Form 624* in the port file (**not** necessary to provide the owner or agent with this copy)
 - B. If the owner or owner's agent is present and **did not** sign PPQ Form 623 or is **not** present, then send PPQ form 624, *Part* 4-Owner, by **Certified** or **Registered Mail** with **Return**

Receipt Requested together with the following, to all persons believed to be owners or to have an interest in the seized material⁵:

- ➤ PPQ Form 623, Waiver of Forfeiture Procedures by Owner of Seized Property, Part 2
- ➤ PPQ Form 625 Claim and Bond
- ➤ PPQ Form 626, Petition for Remission or Mitigation of Forfeiture
- C. Make certain you enter the appropriate dates and times in *Blocks 6* and 7 on *Part 5-PPQ/CBP Port Worksheet* of PPQ Form 624.



If the owner or owner's agent is present and requests a copy of *PPQ Form 624*, *Notice for Seizure and Proposed Forfeiture of Property Valued at \$10,000 or Less*, then make a photocopy of *Part 4* and give the photocopy to the owner or owner's agent. You **must** also send the **original** *Part 4-Owner*, PPQ Form 624 to the owner or owner's agent by **Certified** or **Registered Mail** with **Return Receipt Requested** to comply with the regulations.



If multiple owners or agents are identified, then you may send photocopies of the required forms in lieu of the actual forms.

5. Send (using overnight shipment with next-day delivery) the *Part 1-PPQ Headquarters* **original** PPQ Form 624, to PPQ Headquarters at the following address:

National CITES Coordinator USDA-APHIS-PPQ 4700 River Road, Unit 52, 4D-04.20 Riverdale, MD 20737-1236

- **6**. File and retain the following completed forms:
 - A. After 21 days, remove, file, and retain the posted *Part 3-Port Copy* of PPQ Form 624.
 - B. File and retain *Part 5-PPQ/CBP Port Worksheet* copy of PPQ Form 624, to know what has happened, who was notified, and when the next step is to be taken. Update *Part 5* as necessary.
 - C. Make certain that all relevant documents have been collected and filed; and update the documents in the file as necessary.

⁵ Those that may have an interest include interested parties such as the owner's agent, shipping line, or supplier. These people are identified on PPQ Form 624, Part 4 (worksheet), Block 6.

For detailed instructions on completing forms for seizures valued at \$10,000 or less, see the following in **Appendix A**:

- ◆ PPQ Form 621, page A-13 through page A-14
- ◆ PPQ Form 623, page A-19 through page A-21
- ◆ PPQ Form 624, Part 1, page A-22 through page A-25
- ◆ PPQ Form 624, Part 5-PPQ/CBP Port Worksheet, page A-26 through page A-29
- ◆ PPQ Form 625, page A-37 through page A-38
- ◆ PPQ Form 626, page A-39 through page A-41

If you need additional guidance, contact the PPQ Botanist at your port or the PPQ Botanist whose area of coverage services your port (see *Appendix G* in the *Manual for Agricultural Clearance* (MAC) at http://www.aphis.usda.gov/import_export/plants/manuals/ports/mac.shtml).

Continue to **Step 5: Safeguard the Seized Timber or Articles**.

Forfeiture Procedures for Seizures Valued Greater than \$10,000 When the seizure is valued greater than \$10,000, follow these forfeiture procedures, then continue processing the violation:

- Complete PPQ Form 624A, Notice for Seizure of Property Valued Greater Than \$10,000. (See the examples on page A-30 and page A-34; and the instructions in Table A-4 on page A-31 and in Table A-5 on page A-35).
- 2. Make certain you enter the appropriate dates in *Block 7 PPQ Form 624A*, *Part 1 through 4*.
- 3. Make certain you enter the appropriate dates in *Blocks 6* and 7 of **PPQ Form 624A, Part 5-PPQ/CBP Port Worksheet**.
- 4. Proofread the completed *PPQ Form 624A* to ensure that there are **no** inaccuracies or omissions.
- 5. Make sure that all relevant documents have been collected and filed. Update the file as necessary.
- **6**. Write a narrative report of all relevant facts and circumstances of the violation, as follows:
 - Include the names of any witnesses
 - Cite the laws believed to have been violated
 - Prepare the narrative report on CBP or PPQ letterhead
 - ➤ CBP or PPQ letterhead **must** be dated and bear your name, signature, and title
 - ➤ CBP or PPQ Letterhead **must** be used since the seizure will be brought before a U.S. District Court by the U.S. Attorney's Office

If you need additional guidance, contact your PPQ Botanist through proper channels.

- 7. The Officer signs the *PPQ Form 624A*. Assemble the following documents for **overnight shipment** to the USDA National CITES Coordinator:
 - ❖ Narrative report original (written by CBP Agriculture Specialist, or PPQ Plant Health Safeguarding Specialist. or PPQ Export Certification Specialist)
 - ❖ PPQ Form 624A, Part 1-PPQ Headquarters original
 - Correspondence and documents that accompanied the shipment
- 8. Send (via **overnight** shipment for next-day delivery) the assembled documents (identified in 7, above), to the following address:

National CITES Coordinator USDA-APHIS-PPQ 4700 River Road, Unit 52, 4D-04.20 Riverdale, MD 20737-1236

- 9. Use **Certified** or **Registered Mail** with **Return Receipt Requested** to send the following forms to all persons believed to be owners or to have an interest in the seized material⁶:
 - ❖ PPQ Form 624A, Notice for Seizure of Property Valued Greater Than \$10,000, Part 4-Owner only
 - ❖ PPQ form 626, Petition for Remission or Mitigation of Forfeiture
- 10. Retain the PPQ Form 624A, Notice for Seizure of Property Valued Greater Than \$10,000, Part 2-PPQ/CBP Port File and Part 5-PPQ/CBP Port Worksheet in your Port file for five years.



If multiple owners or agents are identified, then you may send photocopies of the forms in lieu of the actual forms.

For detailed instructions on completing forms for seizures valued greater than \$10,000, see the following in *Appendix A*:

- ◆ PPQ Form 624A, Notice for Seizure of Property Valued Greater Than \$10,000 on page A-30 through page A-33
- ◆ PPQ Form 624A, Notice for Seizure of Property Valued Greater Than \$10,000 on page A-30 through page A-36
- ◆ PPQ Form 626, Petition for Remission or Mitigation of Forfeiture on page A-39 through page A-41

Go to **Step 5: Safeguard the Seized Timber or Articles on** page 4-13.

⁶ Those that may have an interest include interested parties such as owner's agent, shipping line, or supplier. These people are identified on *PPQ Form 624A, Part 5, Block 6*.

Step 5: Safeguard the Seized Timber or Articles



Notify all parties involved that the seized material is **not** to be moved without CBP's or PPQ's permission.

Safeguard the seized protected timber or articles until the material leaves your (CBP Agriculture Specialist (CBP-AS), PPQ Plant Health Safeguarding Specialist (PHSS), or PPQ Export Certification Specialist (PPQ ECS)) care. Make sure that **no** part of the shipment is lost.

Request for Services to Transport, Store, and/or Dispose of Shipments Forfeiture procedures can take a lengthy amount of time and considerable storage costs may accumulate. When material is seized after being placed on hold pending final U.S. Government forfeiture, the CBP-AS, PPQ-PHSS, or PPQ-ECS **must immediately** contact the proprietor of the facility and inquire if there is room to continue to hold the shipment at the facility and if storage fees apply to CBP or PPQ.

If any of the following conditions apply, then **immediately** complete a **Request for Services to Transport, Store, and/or Dispose of Seized or Forfeited Shipments**:

- ◆ Room is **not** available to hold the shipment at the port facility
- ◆ Storage fees apply to USDA-PPQ at the port facility where the seized items are being held

Go to http://www.aphis.usda.gov/import_export/plants/manuals/ports/downloads/request_for_services.pdf to obtain a fillable copy of the Request for Services to Transport, Store, and/or Dispose of Seized or Forfeited Shipments. See page A-4 for an example and instructions on completing the request.

Fax the completed Request for Services to Transport, Store, and/or Dispose of Seized or Forfeited Shipments to:

Attention: National CITES Coordinator FAX # 301-734-3560

The contractor will contact the CBP or PPQ Point-of-Contact Officer to schedule an appointment to have the loading of the seized material supervised.

If room is available to hold and store the shipment at the port facility and storage fees **do not** apply, then contact your Regional CITES Specialist (John Arcery, PPQ Eastern Region, E-mail

john.n.arcery@aphis.usda.gov or Timothy Torbett, PPQ Western Region, E-mail timothy.j.torbett@aphis.usda.gov), to determine if other temporary storage is necessary.

For seizures valued at \$10,000 or less, continue to **Step 6: Forfeit Seized or Abandoned Material Valued at \$10,000 or Less**.

For seizures valued greater than \$10,000, continue to **Step 7: Await Court Decision for Seized or Forfeited Material Valued Greater Than \$10,000**.

Step 6: Forfeit Seized or Abandoned Material Valued at \$10,000 or Less

If *PPQ Form 625, Claim and Bond* is **not** received by your office within 20 days⁷ after posting the *Notice of Proposed Forfeiture*, or if the importer or re-exporter **does not** present an acceptable CITES document, then you may forfeit seized or abandoned property valued at \$10.000 or less.

If PPQ Form 625, Claim and Bond, is received directly by your office within 20 days after posting the Notice of Proposed Forfeiture, then go to Procedures to Follow Upon Receipt of PPQ Form 625, Claim and Bond on page 4-17.



If *PPQ Form 625, Claim and Bond,* was received by the PPQ Deputy Administrator's Office, then you will be notified by PPQ. If storage is available at the port facility at **no** charge, then continue to safeguard the seizure. You will be notified by PPQ of when the seized property can be forfeited; and you may be asked to serve papers issued by the U.S. Marshals Service.

If a CITES document is presented by an importer or exporter during the forfeiture process, then the document can **only** be accepted if the document was issued in accordance with *Conference Resolution 12.3*, *Section I*, paragraphs p), and q), (for replacement documents); and Section XIII, paragraphs a), b), and c), (for retrospective issue of permits and certificates). See *Conference Resolution 12.3*, *Permits and Certificates on page B-4*. Contact your Regional CITES Specialist⁸ to assist you with determining if the CITES document is acceptable.

⁷ The Deputy Administrator may extend the 20-day period with an appropriate statement on the posted notice of proposed forfeiture, if necessary, to allow a person deemed to have an interest in the property at least 10 days to file such a claim and bond after receipt of a notice of proposed forfeiture.

⁸ Regional CITES Specialists are John Arcery (for PPQ Eastern Region), e-mail john.n.arcery@aphis.usda.gov; and Timothy Torbett (for PPQ Western Region), e-mail timothy.j.torbett@aphis.usda.gov.

Procedures for Forfeiting Seized Property

If 20 days after posting **PPQ Form 624**, **Notice for Seizure and Proposed Forfeiture of Property Valued at \$10,000 or Less**, you **did not** receive **PPQ Form 625 Claim and Bond**; or you did **not** receive notification from the PPQ-HQ/Deputy Administrator's office that **PPQ Form 625** was received; or you did **not** receive an acceptable CITES document, then the seized property shall be forfeited as follows:

 If PPQ Form 626, Petition for Remission or Mitigation of Forfeiture, was not received, then complete PPQ Form 627, Declaration of Forfeiture. See the example on page A-42 and the dates recorded on PPQ Form 624 Part 3-Port Copy, and Part 5-PPQ/CBP Port Worksheet.



If PPQ Form 626 is received prior to the completion of PPQ Form 627, then continue on to *Procedures to Follow Upon Receipt of PPQ Form 626, Petition for Remission or Mitigation of Forfeiture* on page 4-18.

If **PPQ Form 623, Waiver of Forfeiture Procedures by Owner of Seized Property**, was signed by the owner or agent, then completing PPQ Form 627 is **not** necessary.

2. Send *Part 2-Owner*, *PPQ Form 627*, *Declaration of Forfeiture*, by **Certified** or **Registered Mail** with **Return Receipt Requested**, to the owner(s) of the forfeited material. (If more than one owner, then send *Part 3-Owner* to the additional owner.)



The seized material is now the property of the United States Government.

- 3. Retain Part 1-PPQ Port File copy of PPQ Form 627 in the port file.
- 4. Record in *Block 6* of *PPQ Form 624, Part 5-PPQ/CBP Port Worksheet*, the date and time you mail PPQ Form 627.

Continue to **Step 8: Start the Process for Disposal of Forfeited Material Valued at \$10,000 or Less on page 4-20**.

Procedures to Follow Upon Receipt of PPQ Form 625, Claim and Bond If *PPQ Form 625, Claim and Bond*, is received by your office within 20 days after the date of posting, then do as follows:

- 1. Record in *Block 6* of *PPQ Form 624, Part 5-PPQ/CBP Port Worksheet*. the date PPQ Form 625 is received.
- 2. Make a photocopy of PPQ Form 625 and retain the copy in your files.
- 3. Send the **original** PPQ Form 625 (using **overnight** shipment for next day delivery) to the National CITES Coordinator at the following address:

National CITES Coordinator USDA-APHIS-PPQ 4700 River Road, Unit 52, 4D-04.20 Riverdale, MD 20737-1236

The National CITES Coordinator will handle referral of PPQ Form 625 to the Deputy Administrator's Office. Continue to HOLD and safeguard the shipment.

- 4. The forfeiture process is now transferred from an APHIS administrative procedure to the Office of the U.S. District Court in the State where the seizure was made.
- 5. You will be notified by PPQ Headquarters of when to take custody of the seized or abandoned material. You may be asked to serve papers issued by the U.S. Marshals Service.



If *PPQ Form 625, Claim and Bond*, was received by the PPQ Deputy Administrator's Office, then you will be notified by PPQ Headquarters.

If the shipment is being stored at the port facility, then ask the proprietor if room is available to continue to store the shipment at **no** charge to DHS-CBP or USDA-PPQ (see *Request for Services to Transport, Store, and/or Dispose of Shipments* on page 4-13).

Since PPQ Form 625 has been received, the administrative forfeiture procedure ceases; **do not** mail *PPQ Form 627, Declaration of Forfeiture*, to the owner.

If either PPQ Form 625 or PPQ Form 626 has been received, then **do not** continue to **Step 8: Start the Process for Disposal of Forfeited Material Valued at \$10,000 or Less** until you have been notified by PPQ Headquarters to do so.

If **both** PPQ Form 625 and PPQ Form 626 were **not** received or you have been notified by PPQ Headquarters to start the process for disposal, then continue to **Step 8: Start the Process for Disposal of Forfeited Material Valued at \$10,000 or Less**.

Procedures to Follow Upon Receipt of PPQ Form 626, Petition for Remission or Mitigation of Forfeiture If *PPQ Form 626, Petition for Remission or Mitigation of Forfeiture*, is received by your office, then do as follows:

- 1. Record in *Block 6* of *PPQ Form 624, Part 5-PPQ/CBP Port Worksheet*, the date PPQ Form 626 is received.
- 2. Make a photocopy of PPQ Form 626 and retain the copy in your files.
- 3. Send the **original** PPQ Form 626 (using overnight shipment for next day delivery), to the National CITES Coordinator at the following address:

National CITES Coordinator USDA-APHIS-PPQ 4700 River Road, Unit 52, 4D-04.20 Riverdale, MD 20737-1236

The National CITES Coordinator will handle referral of PPQ Form 626 to the Deputy Administrator's Office.

4. Continue to safeguard the seized or forfeited property. A decision will be made by the Deputy Administrator to grant or deny the Petition for Remission or Mitigation of Forfeiture.



Important

If you did **not** receive *PPQ Form 625*, *Claim and Bond*, but you have received *PPQ Form 626*, *Petition for Remission or Mitigation of Forfeiture*, and you did **not** already issue PPQ Form 627, then modify PPQ Form 627, *Block 6*, by adding, "A decision will be made pursuant to review of the received *Petition for Remission or Mitigation* by the Deputy Administrator." Issue the modified PPQ Form 627. CBP or PPQ **must** continue to safeguard the material until a final decision is made by the Deputy Administrator to grant or deny the petition.

If the shipment is being held at the port facility, then the CBP-AS or PPQ-PHSS or PPQ-ECS **must** immediately contact the proprietor of the port facility and re-inquire if space is still available to continue to store the shipment at **no** charge to DHS-CBP or USDA-PPQ.

If storage fees apply or space is **not** available at the port facility, then to continue to safeguard and store the shipment at the port, then complete the Request for Services to Store, Transport, and/or Dispose of Seized or Forfeited Shipments (a fillable request is available at http://www.aphis.usda.gov/import_export/plants/manuals/ports/downloads/request_for_services.pdf). See Request for Services to Transport, Store, and/or Dispose of Shipments on page 4-13 for distribution of the completed request.

Do not make arrangements to dispose of the material until you receive notification from PPQ Headquarters to do so. CBP or PPQ **must** continue to HOLD and safeguard the material until final notification.

If PPQ Form 626 is received by the PPQ Deputy Administrator, then you will be notified by PPQ Headquarters.

Step 7: Await Court Decision for Seized or Forfeited Material Valued Greater Than \$10,000

Proceedings for seizures valued greater than \$10,000 are forwarded to the U.S. Attorney's office in the State where the seizure occurred. Disposition of the seized material is decided upon by the U.S. District Court. Depending on case load, the judicial forfeiture process can take several months or longer.



If the shipment is being stored at the port facility, then the CBP-AS or PPQ-PHSS or PPQ-ECS **must** immediately contact the proprietor of the port facility and re-inquire if space is still available to continue to hold the shipment at **no** charge to DHS-CBP or USDA-PPQ.

If storage fees apply or space is **not** available to continue to safeguard and store the shipment at the port, then complete the *Request for Services to Store, Transport, and/or Dispose of Seized or Forfeited Shipments* (a fillable request is available at http://www.aphis.usda.gov/import_export/plants/manuals/ports/downloads/request_for_services.pdf. See *Request for Services to Transport, Store, and/or Dispose of Shipments* on page 4-13 for distribution of the completed request.

If the District Court rules in favor of the Agency that made the seizure, then the seized material becomes the property of the U.S. Government, and can be disposed of. In most cases after the U.S. District Court makes their ruling, the forfeiture process is transferred to the U.S. Marshal's Service. The U.S. Marshals Service (**not** CBP or PPQ) finalizes custody and disposal of the forfeited material. You may be asked to serve papers issued by the U.S. Marshals Service.

Step 8: Start the Process for Disposal of Forfeited Material Valued at \$10,000 or Less

Seized material becomes the property of the U.S. Government 20 days after **PPQ Form 627, Declaration of Forfeiture**, is mailed.

If CITES Appendix I material is forfeited, then contact your PPQ Regional Botanist (John Arcery, PPQ Eastern Region, E-mail john.n.arcery@aphis.usda.gov; Timothy Torbett, PPQ Western Region, E-mail timothy.j.torbett@aphis.usda.gov, to discuss disposal options. Forfeited CITES Appendix I material **cannot** be sold and **must** be disposed of by other means.

If CITES Appendix II and Appendix III material is forfeited, the material is routinely sold at auction 60 days after the seized material becomes U.S. Government property.

Request Transport, Storage, and Disposal of Forfeited Material Being Held When the shipment is currently being held at the port facility, then the CBP-AS or PPQ-PHSS **must** contact the facility to determine if there is still room at the port to hold the shipment with **no** charge to DHS-CBP or USDA-PPQ. If space is **no** longer available or storage fees apply, then immediately complete a **Request for Services to Transport**, **Store**, **and/or Dispose of Seized or Forfeited Shipments** available at http://www.aphis.usda.gov/import_export/plants/manuals/ports/downloads/request_for_services.pdf).

Fax the completed *Request for Services to Store, Transport, and/or Dispose of Seized or Forfeited Shipments* to the National CITES Coordinator:

Attention: National CITES Coordinator

FAX: 301-734-3560

The contractor will contact the CBP or PPQ Point-of-Contact Officer to schedule an appointment to have the loading of the forfeited material supervised.

If the shipment is already being held in contract storage, then **do not** complete another *Request for Services to Store, Transport, and/or Dispose of Seized or Forfeited Shipments* as the National CITES Coordinator will use the initial form.

Maintenance of CITES Documents

The CBP Agriculture Specialists, PPQ Plant Health Safeguarding Specialists, or PPQ Export Certification Specialists at the port should file and maintain associated CITES documents for the following reasons:

- Facilitate a civil or criminal proceeding
- ◆ Give immediate access to prior actions taken on seized material (in case you are asked questions about a particular action)
- **♦** Identify repeat offenders


Filing System for Violations, Seizures, and Forfeitures To set up a filing system for violations, seizures, and forfeitures paperwork, use the following process:

- 1. Give each shipment found in violation of the legislation a separate file.
- 2. Label each file by first listing your port name, then the last two digits of the year followed by a hyphen, then the seizure number. The seizure number starts with 01 for the first seizure of the year. Each subsequent seizure will be numbered consecutively.

EXAMPLE	The Port of Miami's first file for 2006 would be: Miami 06-01.
	The second file would be numbered Miami 06-02.

- 3. Place Part 5-PPQ/CBP Port Worksheet, of PPQ Form 624, Notice for Seizure and Proposed Forfeiture of Property Valued at \$10,000 or Less, in the front of each file and update as necessary. Add all applicable forms, such as the following:
 - PPQ Form 623, Waiver of Forfeiture Procedures by Owner of Seized Property (if used)
 - PPQ Form 625, Claim and Bond (if used)
 - PPQ Form 626, Petition for Remission or Mitigation of Forfeiture (if used)
 - **❖** *PPQ Form 627, Declaration of Forfeiture* (if used)
 - Other relevant documents (i.e., Officer's Statement)

Retain each file for 5 years after the last documented action is taken.



Appendix A

Forms and Permits

Contents

```
Introduction page A-2
Instructions for CBP to Order USDA Forms page A-2
Request for Services to Transport, Store, and/or Dispose of Seized or Forfeited
 Shipments page A-4
List of Violations page A-7
PPQ Form 518, Report of Violation page A-8
  Purpose page A-9
  Instructions page A-9
  Distribution of PPQ Form 518 page A-12
PPQ Form 621, Application for Protected Plant Permit to Engage in Business of
 Importing, Exporting, or Re-exporting... page A-13
  Purpose page A-14
  Instructions page A-14
  Distribution of PPQ Form 621 page A-14
PPQ Form 622, General Permit page A-15
  Purpose page A-16
  Instructions page A-16
  Distribution of PPQ Form 622, General Permit page A-16
PPQ Form 622, Protected Plant Permit page A-17
  Purpose page A-18
  Instructions page A-18
  Distribution of PPQ Form 622, Protected Plant Permit page A-18
PPQ Form 623, Waiver of Forfeiture Procedures by Owner of Seized Property
 page A-19
  Purpose page A-20
  Instructions page A-20
  Distribution and Retention of PPQ Form 623 page A-21
PPQ Form 624, Notice for Seizure and Proposed Forfeiture of Property Valued at
 $10,000 or Less page A-22
  PPQ Form 624, Parts 1 through 4 page A-22
  Purpose page A-23
  Instructions for Completing PPQ Form 624, Parts 1 through 4 page A-23
  Distribution and Retention of PPQ Form 624, Parts 1 through 4 page A-25
  PPQ Form 624, Part 5-PPQ/CBP Port Worksheet page A-26
  Purpose page A-27
  Instructions for Completing PPQ Form 624, Part 5-PPQ/CBP Port Worksheet
    page A-27
  Distribution and Retention of PPQ Form 624, Part 5-PPQ/CBP Port Worksheet
    page A-29
PPQ Form 624A, Notice for Seizure of Property Valued Greater Than $10,000
 page A-30
  PPQ Form 624A, Part 1 through 4 page A-30
  Purpose page A-31
  Instructions for Completing PPQ Form 624A, Parts 1 through 4 page A-31
```

Distribution and Retention of PPQ Form 624A, Notice for Seizure of Property Valued Greater Than \$10,000, Parts 1-4 page A-33

Purpose page A-35

Instructions for Completing PPQ Form 624A, Part 5-PPQ/CBP Port Worksheet page A-35

Distribution and Retention of PPQ Form 624A, Part 5-PPQ/CBP Port Worksheet page A-36

PPQ Form 625 Claim and Bond page A-37

Purpose page A-38

Instructions page A-38

Distribution of PPQ Form 625 page A-38

Seizures Valued at \$10,000 or Less page A-38

PPQ Form 626, Petition for Remission or Mitigation of Forfeiture page A-39

Purpose page A-40

Instructions page A-40

Distribution of PPQ Form 626 page A-41

Seizures Valued at \$10,000 or Less page A-41

Seizures Valued Greater than \$10,000 page A-41

PPQ Form 627, Declaration of Forfeiture page A-42

Purpose page A-43

Instructions page A-43

Forfeitures Valued at \$10,000 or Less page A-43

Distribution and Retention of PPQ Form 627 page A-44

Introduction

This appendix provides the reference list of violations to cite on PPQ forms, and examples and instructions for completing, distributing, and retaining PPQ forms.

Instructions for CBP to Order USDA Forms

CBP Field Offices may order USDA forms by following the procedures below:

- 1. Obtain a Director Field Operations (DFO) Customer Identification Number by providing the following information to the USDA forms point-of-contact via e-mail to Karen.A.Stratchko@aphis.usda.gov:
 - A. Full name of the person responsible for ordering USDA forms in the DFO Office.
 - B. Full mailing address of the DFO office (no P.O. box).
 - C. Telephone number of the point-of-contact in the Field Office.
 - D. Facsimile number of the point-of-contact in the Field Office.
 - **E**. E-mail address of the point-of-contact in the Field Office.

- A DFO Customer Identification Number will be assigned to the CBP Field Office; and the designated point-of-contact in the CBP Field Office will be notified of the DFO Customer Identification Number.
- 3. Once the DFO Customer Identification Number has been assigned, the CBP Field Office person responsible for ordering USDA forms is strongly encouraged to order USDA forms via the Internet at www.bsc.usda.gov. As a last resort, the CBP Field Office person responsible for ordering USDA forms may FAX the order to the USDA point-of-contact (Ms. Karen Stratchko, FAX 301/734-5319; phone 301/734-7908); however, ordering USDA forms by FAX could lead to delays.
- 4. The CBP Field Office person ordering USDA forms **must** use the same DFO Customer Identification Number for all forms orders. Order **only** the forms and quantity needed and reorder when necessary. **Do not** order large quantities of USDA forms. Forms take approximately 5-10 days to arrive after receipt of order.

Request for Services to Transport, Store, and/or Dispose of Seized or Forfeited Shipments

1. Seizure Number (see Forfeiture Number/Port	File Number) PHL-06	03	
2. Description of Commod (example: rough-sawn lun	Irough sawn I	umber	
3. Quantity and Unit list lumber in cubic meters; (examples: 340 cubic meter 10,000 pieces in 250 boxes	s; 100 square meters; 25	0 cartons, 40 boxes; 1,500 dowels;	31.32 cubic meters
4. Common Name of Wood	bigleaf mahogany		
5. Scientific Name of Wood	Swietenia macrophyll	a	
6. Country of Origin Belize		7. Weight i	in Kilograms 15,600 kgs.
			print a service
neasure as one unit, then er height in feet to determine transport the shipment	nter the length, width, a		idth 8' Height 5'
height in feet to determine	nter the length, width, a the truck size needed to	10 a. Is the shipment on pa	illets? © YES C NO
measure as one unit, then er height in feet to determine transport the shipment	nter the length, width, a the truck size needed to		allets? © YES (NO
measure as one unit, then er height in feet to determine transport the shipment	ister the length, width, a the truck size needed to so ister the length, width, a the truck size needed to so ister the length, width, a to size needed to	10 a. Is the shipment on pa	illets? © YES C NO
measure as one unit, then enheight in feet to determine transport the shipment 9. Value of Shipment \$ 62,3	iter the length, width, a the truck size needed to iso implete address Philad	10 a. Is the shipment on pa 10b. If YES, are pallets part reet Bonded Warehouse by Street ephia, PA	illets? © YES C NO
measure as one unit, then en height in feet to determine transport the shipment 9. Value of Shipment \$ 62,3 11. Location of Seized Matername of the facility and co	ial mplete address Bay St 123 Bay Philad	10 a. is the shipment on pa 10b. If YES, are pallets part reet Bonded Warehouse by Street ephia, PA	of the shipment? • YES NO

FIGURE A-1 Example of Request for Services to Transport, Store, and/or Dispose of Seized or Forfeited Shipments

The Request for Services to Transport, Store, and/or Dispose of Seized or Forfeited Shipments worksheet is part of the process to obtain the transportation, storage, and if applicable, disposal cost of seized or forfeited material. See **page 4-13** through **page 4-20** for additional information,

Instructions

Obtain a fillable copy of *Request for Services to Transport, Store, and/or Dispose of Seized or Forfeited Shipments* (available at http://www.aphis.usda.gov/import_export/plants/manuals/ports/downloads/request_for_services.pdf), and complete the request as instructed in **Table A-1** below.

TABLE A-1 Instructions for Completing Request for Services to Transport, Store, and/or Dispose of Seized or Forfeited Shipments

Block		Instructions	
1	Seizure Number	ENTER the forfeiture number or port file number	
2	Description of Commodity	ENTER a description of the material seized or forfeited	
3	Quantity and Unit	LIST the quantity and unit of the material seized	
4	Common Name of Wood	LIST the common name of the wood the material or articles are derived	
5	Scientific Name	LIST the scientific name of the seized wood	
6	Country of Origin	LIST the country where the wood originated	
7	Weight in Kilograms	LIST, in kilograms, the weight of the shipment or wood seized or forfeited	
8	Dimensions of the Shipment	MEASURE the material seized as one entire unit, and ENTER the dimensions in feet	
9	Value of Shipment	LIST the value of the items seized or forfeited	
10a	Is the shipment on pallets?	CLICK the appropriate YES or NO button	
10b	If YES, are pallets part of the shipment?	If the pallets were removed and seized as part of the shipment then click YES; if not, click NO	
11	Location of Seized Material	LIST the name of the facility where the seized material is currently located, and the complete address of the facility	
12	CBP or PPQ Point-of-contact	◆ If CBP is the point-of-contact, then CLICK the CBP button and ENTER the CBP point-of-contact's name and phone number	
		◆ If PPQ is the point-of-contact, then CLICK the PPQ button and ENTER the PPQ point-of-contact's name and phone number	

TABLE A-1 Instructions for Completing Request for Services to Transport, Store, and/or Dispose of Seized or Forfeited Shipments (continued)

Block		Instructions	
13	Storage Charges Accrued-to-date	◆ If there are any storage costs as of today, then LIST the storage costs	
		◆ If there are no storage costs as of today, then ENTER a O	
14	Amount the dock, pier, or warehouse will continue to charge on a daily basis	ASK the dock, pier, or warehouse how much they will continue to charge each day for storing the shipment	
15	Date the Forfeited Property Valued at \$10,000 or Less can Be Disposed	If the shipment is valued at \$10,000 or under, COUNT from the date PPQ Form 627 was sent plus 60 days and ENTER the disposal date	
		If the forfeited property is valued grater than \$10,000, then PPQ Headquarters will notify the contractor of the disposal date	

Distribution of Request for Services to Transport, Store, and/or Dispose of Seized or Forfeited Shipments

Fax the completed worksheet to the National CITES Coordinator:

Attn: National CITES Coordinator FAX #301-734-3560

The contractor will contact the CBP or PPQ Point-of-contact Officer to schedule an appointment to have the loading of the forfeited material supervised.

List of Violations

Use the violations listed in **Figure A-2** as a reference for the citation of regulations for CITES violations when completing PPQ Form 518, and the seizure and forfeiture forms PPQ Form 623, PPQ Form 624, PPQ Form 624A, and PPQ Form 627.

Regulation	Violation	Acceptable forms to cite regulation as appropriate	
16 USC 1538(c)(1)	Any violation of CITES	◆ PPQ Form 518	
50 CFR 23.11	Any violation of CITES	◆ PPQ Form 623	
30 011(23.11	This violation of ones	◆ PPQ Form 624	
50 CFR 23.12 (a)(1)	CITES violations involving the importation of Appendix I species	◆ PPQ Form 624A ◆ PPQ Form 627	
50 CFR 23.12(b)(1)	CITES violations involving the exportation or re-exportation of Appendix I and Appendix II species	◆ PPQ FORM 627	
50 CFR 23.12(a)(2)	CITES violations involving the importation of Appendix II species		
50 CFR 23.12(a)(3)	CITES violations involving the importation of Appendix III species		
50 CFR 23.12(b)(2)(i)	CITES violations involving the exportation or re-exportation of species listed in Appendix III by the United States		
50 CFR 23.12(b)(2)(ii)	CITES violations involving the exportation or re-exportation of species not listed in Appendix III by the United States		
50 CFR 24.11 & 24.12	Violations involving the import, export, or re-export of any		
16 USC 1538(f)(1)	CITES species through a non-designated port		
7CFR 355.11	Violations of the <i>Protected Plant Permit (PPP)</i> requirement for commercial importation, exportation, or re-exportation of CITES species	◆ PPQ Form 518 ¹	
7 CFR 355.20	Violations of the marking and notification requirements for CITES species imported, exported, or re-exported by means other than the mail		
7 CFR 355.21	Violations of the marking and notification requirements for CITES species imported, exported, or re-exported by mail		
7 CFR 355.22(a)	Violations of the requirement to have CITES documentation validated prior to the movement of an import of a CITES species from the Customs inspection area		
7 CFR 355.22(b)	Violations of the requirement to have CITES documentation validated prior to the exportation or re-exportation of a CITES species		
7 CFR 355.23	Violations of the requirements involving record keeping, access, and reports for the commercial importation, exportation, or re-exportation of CITES species		

FIGURE A-2 Reference for CITES Violations Citation of Regulations on Applicable PPQ Forms 518, 623, 624, 624A, and 627

¹ If the violation warrants seizure and forfeiture, then citation of 7CFR 355 may be used on PPQ Forms 623, 624, 624A, and 627. See *Step 1: Determine if a Violation of USDA Regulations Concerning CITES Regulated Plants Exists* on page 4-2.

PPQ Form 518, Report of Violation

U. S. DEPARTMENT OF AGRICULTURE ANIMAL AND PLANT HEALTH INSPECTION SERVICE	SERIAL NO. A 98255
REPORT OF VIOLATION	1. DATE VIOLATION DISCOVERED June 28, 2004 2. VIOLATED - REGICOMPL. AGREEMENT *See Block 15, REMARKS
HERE INTERCEPTED (City or Port. end State; elso county if domestic) Jamaica, New York	A CHINGIN OF ARTICLE (Include county if domestic) Brasil
ATICLE MOVED IN VIOLATION OF REGULATIONS CITES Regulated timber	8. IDENTITY OF ARTICLE (Seriel No., Weybill No., description, etc.) Guitar parts BL MOLU-82534A36-0
NAME AND BUSINESS ADDRESS OF VIOLATOR (Shipper, caterer, cleaner, lerbage handler, servicing agent, broker, ship's agent, etc. Identify which.)	8. VIOLATOR HAD Compliance Yes No Permit? X Yes No
effrey's Guitars 40 Pine Ridge Road Celray Beach, FL 33446	9. IF NO, VIOLATOR WAS AWARE OF REGULATION Yes No Unknown If "Yes" - how informed and when?
NAME AND BUSINESS ADDRESS OF CARRIER DHL 1345 Main Street Memphis, TN 38103	11. CARRIER WAS AWARE OF REGULATION Yes X No Unknown If "Yes" - how informed and when?
DENTITY OF CARRIER DHL DL72	13. NAME AND BUSINESS ADDRESS OF CONSIGNEE
PLANE Acft., No. Flight No. Flight No.	Same as Block 7
SHIP Flag Name	
ROAD VEHICLE License No	
ROAD VEHICLE License No OKSPOSITION OF PEST RISK (i.e., articles named in Item 5 were furnigated, destroyed, etc.) N/A SEMANYS (Attack additional chart if seed if	C 1538(c)(i), 7CFR 355.20, 50CFR 23.11, 50 CFR 23.12(a)(i)
PROAD VEHICLE License No. DISPOSITION OF PEST RISK (i.e., articles named in Item 5 were fumigated, destroyed, etc.) N/A REMARKS (Attach additional sheet, if needed) • 2. VIOLATED REG. 16 US the violator attempted to import .5 M² of Dalbergie migra (Branifo) to crimentation. The wood was not listed as rose wood or Palbergie st, or markings on the shipping container. The importer did not not included to provide the genus and species of the regulated material. VIOLATOR OR CANMER'S STATEMENT OF VIOLATION (Attach additional sheet, if needed in Violator stated he was unaware of the regulations. OFFICER'S STATEMENT: Must attach a detailed, signed and dated agreement cited in Item 2. Describe fully the facts of the violation	ian reserveed) weed without CITES is nigres on the tag, invoice, packing outify CBP. Therefore, the importer
PROAD VEHICLE License No. DISPOSITION OF PEST RISK (i.e., articles named in Item 5 were fumigated, destroyed, etc.) N/A REMARKS (Attach additional sheet, if needed) • 2. VIOLATED REG. 16 US the violator attempted to import .5 M² of Dalbergie migra (Branifort, or markings on the shipping container. The importer did not no ided to provide the genus and species of the regulated material. VIOLATOR OR CARMER'S STATEMENT OF VIOLATION (Attach additional sheet, if needed in Violator stated he was unaware of the regulations. OFFICER'S STATEMENT: Must attach a detailed, signed and dated agreement cited in Item 2. Describe fully the facts of the violation what, and where. 19. PRINTED NAM	in received) weed without CTTES in ways on the tag, invoice, packing outify CBP. Therefore, the importer ientify who gave statement) I statement. State how the action violated the regulations or compliance in from discovery through disposition of pest risk including when, who, E OF OFFICER AND WORK UNIT 20. DATE REPORT COMPLETED
PROAD VEHICLE License No. DISPOSITION OF PEST RISK (i.e., articles named in Item 5 were fumigated, destroyed, etc.) N/A REMARKS (Attach additional sheet, if needed) * 2. VIOLATED REG. 16 US the violator attempted to import .5 M² of Dulbergie migre (Branifor) to or markings on the shipping container. The importer did not no ided to provide the genus and species of the regulated material. Violator or carmer's statement of violation (Attach additional sheet, if needed in Violator stated he was unaware of the regulations. OFFICER'S STATEMENT: Must attach a detailed, signed and dated agreement cited in Item 2. Describe fully the facts of the violation what, and where. SEGNATURE OF INITIATING OFFICER 19. PRINTED NAM. TONY	in received) weed without CITES is migre on the tag, invoice, packing botify CBP. Therefore, the importer ientify who gave statement) I statement. State how the action violated the regulations or compliance in from discovery through disposition of pest risk including when, who,
PROAD VEHICLE License No. DISPOSITION OF PEST RISK (i.e., articles named in Item 5 were fumigated, destroyed, etc.) N/A REMARKS (Attach additional sheet, if needed) * 2. VIOLATED REG. 16 US the violator attempted to import .5 M² of Dulbergie migre (Branifor) to or markings on the shipping container. The importer did not no ided to provide the genus and species of the regulated material. Violator or carmer's statement of violation (Attach additional sheet, if needed in Violator stated he was unaware of the regulations. OFFICER'S STATEMENT: Must attach a detailed, signed and dated agreement cited in Item 2. Describe fully the facts of the violation what, and where. SEGNATURE OF INITIATING OFFICER 19. PRINTED NAM. TONY	in received) weed without CTTES in ways on the tag, invoice, packing outify CBP. Therefore, the importer ientify who gave statement) I statement. State how the action violated the regulations or compliance in from discovery through disposition of pest risk including when, who, E OF OFFICER AND WORK UNIT 20. DATE REPORT COMPLETED

FIGURE A-3 Example of PPQ Form 518, Report of Violation

PPQ Form 518, Report of Violation, as relates to CITES is used to report violations of 7CFR 355, 50CFR 23, and 50CFR 24, and becomes part of the total case file together with the Officer's Statement.

Instructions

Follow the instructions in **Table A-2** to complete PPQ Form 518 for CITES violations.

TABLE A-2 Instructions for Completing PPQ Form 518, Report of Violation

Block		Instructions	
1	DATE VIOLATION DISCOVERED	LIST the date the violation was discovered If discovered after the violation occurred, then EXPLAIN in <i>Block</i> 15, REMARKS	
2	VIOLATED-REG/COMPL AGREEMENT	CITE the regulations violated; see A-2, Reference for CITES Violations Citation of Regulations on Applicable PPQ Forms 518, 623, 624, 624A, and 627, on page A-A-7	
3	WHERE INTERCEPTED	LIST the name of the port where the violation occurred	
4	ORIGIN OF ARTICLE (include country if domestic)	LIST the name of the country where the article originated or the timber was grown	
5	ARTICLE MOVED IN VIOLATION OF REGULATIONS	LIST the name of the CITES regulated articles	
6	IDENTITY OF ARTICLE	LIST the waybill number, serial number, etc.	
7	NAME AND ADDRESS OF VIOLATOR	LIST the violator's name and business address	
8	VIOLATOR HAD	CHECK the applicable box	
	Compliance agreement	LEAVE blank; not applicable	
	Permit	◆ If the violator had a permit, then CHECK YES	
		◆ If the violator did not have a permit, then CHECK NO	
9	IF NO, VIOLATOR WAS AWARE OF REGULATION	COMPLETE as applicable	
	If YES, how informed and when	COMPLETE as applicable	
10	NAME AND BUSINESS ADDRESS OF CARRIER	LIST the carrier's name and business address	
11	CARRIER WAS AWARE OF REGULATION	CHECK the applicable box	
12	IDENTITY OF CARRIER	COMPLETE as appropriate	
13	NAME AND BUSINESS ADDRESS OF CONSIGNEE	LIST the name and address of the violator (same as Block 7)	
14	DISPOSITION OF PEST RISK	LEAVE blank; not applicable	

TABLE A-2 Instructions for Completing PPQ Form 518, Report of Violation (continued)

Block		Instructions
15	REMARKS	ENTER any pertinent remarks
16	VIOLATOR OR CARRIER'S STATEMENT OF VIOLATION	If applicable, do the following: 1. ASK the violator to provide an explanation of the incident and get a written statement as soon as possible 2. GET statements from the carrier, agent, importer, or any other party involved 3. TITLE the statement "Violator's Statement" or "Agent's Statement", etc., and GIVE the statement an exhibit number and ENTER the words "See attached [Violator/Carrier/Agent/Importer's] Statement" in this block 4. If the person refuses to write a statement, then DO as follows: ASK the person to tell you what happened relative to the violation WRITE down exactly what the person says INDICATE the statement was transcribed by you, the officer and use your transcription as the statement 5. If the person gives you only a few brief remarks, then LIST these
17	OFFICER'S STATEMENT	An Officer's Statement must be written and accompany each completed PPQ Form 518 submitted. 1. WRITE your explanation of the violation on a separate sheet of paper and title "Officer's Statement" 2. GIVE this statement an exhibit number 3. DESCRIBE all the facts that resulted in the article listed in Block 5 being in violation of the regulation listed in Block 2 4. STATE all the facts including who, what, when, where, how 5. INCLUDE the following information where appropriate: • When and where the violation occurred • How the violation occurred • Identify the owner of the regulated articles • Refer to your exhibits and explain their relevance to the case • If you witnessed the violation, state so 6. Officer SIGNS and DATES the statement 7. If more than one officer was involved with the violation, then each
18	SIGNATURE OF INITIATING OFFICER	officer must WRITE a separate statement Initiating officer SIGNS this block
19	PRINTED NAME AND WORK UNIT	PRINT the initiating officer's name and work unit

TABLE A-2 Instructions for Completing PPQ Form 518, Report of Violation (continued)

Block		Instructions
20	DATE REPORT COMPLETED	LIST the date this form is completed
21	OFFICER IN CHARGE COMMENTS	LIST any additional information that may help to substantiate the case, such as previous warning letters and dates sent, any known previous civil penalties, case numbers, and dates and amounts of penalties assessed
		2. LIST your recommendation for one of the following:Warning letter
		◆ Civil penalty
		◆ Criminal penalty
22	SIGNATURE OF OFFICER IN CHARGE	Officer-in-charge (Port Director) signs
23	PRINTED NAME OF OFFICER IN CHARGE AND WORK UNIT	PRINT the name and work unit of officer-in-charge (Port Director)
24	DATE SIGNED	LIST the date the officer-in-charge signed Block 22

Distribution of PPQ Form 518

Include *PPQ form 518, the Officer's Statement*, and any other attached statements in the case file in the distribution shown in **Table A-3**.

TABLE A-3 Distribution of PPQ Form 518 Case File

If you are:	Then:
СВР	SEND through channels
PPQ Plant Health Safeguarding Specialist or PPQ Export Certification Specialist	MAKE a copy for your file GIVE or SEND the originals of the entire case file to the Port Director
Port Director	If you made a separate statement concerning the violation, then ATTACH the statement to the top of the file
	GIVE or SEND the entire case file to the Plant Health Director of the State where the violation originated
State Plant Health Director	1. ARRANGE the contents of the case file in the following order: a. Port Director's Statement b. PPQ Form 518 c. List of Exhibits d. Officer's Statement e. Clear readable copies of all other documents in the file f. Photographs and other physical evidence g. Warning letter or other information about previous violations 2. SEND the entire case file (originals) to Investigative and Enforcement Services at the following address: USDA-APHIS-IES 4700 River Road, Unit 85

PPQ Form 621, Application for Protected Plant Permit to Engage in Business of Importing, Exporting, or Re-exporting...

	ation.		
ANIMAL	J.S. DEPARTMENT OF AGRICULTURE . AND PLANT HEALTH INSPECTION SERV LANT PROTECTION AND QUARANTINE	ICE	MAIL COMPLETED APPLICATION WITH CHEC
APPLICATION FOR PROTECT IMPORTING, EXPORTI	ED PLANT PERMIT TO ENG NG OR RE-EXPORTING TER		OF USDA-APHIS-PPQ-Permit Unit 4700 River Road, Unit 136 Riverdale, Maryland 20737-1236 (877) 770-5990
	ULATED BY 50 CFR 17.12 AND 23.2		
	porting wood products, "Regulate	d under 7 CFR 319.40", plea	or \$70.00 made payable to: Plant Protection and ase complete PPQ Form 585. If you are importing
1. NAME AND UNITED STATES A	DDRESS OF APPLICANT:	2. NAME	OF BUSINESS:
Woodrow J. Willow		WJV	V Lumber Company, Inc.
10 S. Main Street Willow, WI 54811		3. TELEP	PHONE NO.: 512-555-4321
		4. FAX N	o.: 512-555-4333
5. FORM OF BUSINESS ("X" one i	f applying as a business)		
✓ Corporation	Firm	Partnership	Other (specify)
5(a). Describe the Nature of Your	Activities Relating to Importing	, Exporting, or Reexporting	Plants Regulated by 50 CFR 17.12 and 23.23.
Import bigleaf mahogany (Swieten	ia macrophylla) to manufacture p	lywood	
5(b). List the Name and Address of Managerial or Executive Capacity			% or More of Voting Stock, and Employee in
Managerial or Executive Capacity Woodrow J. Willow		ace is needed) Lauren N. Wille	ow
Managerial or Executive Capacity Woodrow J. Willow 10 S. Main Street		ace is needed) Lauren N. Will 10 S. Main Str	ow reet
Managerial or Executive Capacity Woodrow J. Willow		ace is needed) Lauren N. Wille	ow reet
Managerial or Executive Capacity Woodrow J. Willow 10 S. Main Street Willow, WI 54811	(use plain papér if additional sp	ace is needed) Lauren N. Will 10 S. Main Str Willow, WI 548	ow reet 811
Managerial or Executive Capacity Woodrow J. Willow 10 S. Main Street Willow, WI 54811	(use plain paper if additional sp	ace is needed) Lauren N. Will 10 S. Main Str Willow, WI 548	ow reet
Managerial or Executive Capacity Woodrow J. Willow 10 S. Main Street Willow, WI 54811 6. Address(es) Where Plants Reg	(use plain paper if additional sp ulated by 50 CFR 17.12 and 23.2 Conducted:	ace is needed) Lauren N. Will 10 S. Main Str Willow, WI 548	ow reet 811
Managerial or Executive Capacity Woodrow J. Willow 10 S. Main Street Willow, WI 54811 6. Address(es) Where Plants Regi Related to Such Plants Would be 6	(use plain paper if additional sp ulated by 50 CFR 17.12 and 23.2 Conducted:	ace is needed) Lauren N. Will 10 S. Main Str Willow, WI 548	ow reet 811
Managerial or Executive Capacity Woodrow J. Willow 10 S. Main Street Willow, WI 54811 6. Address(es) Where Plants Reg Related to Such Plants Would be 0 10 S. Main Street, Willow, WI 5481	(use plain paper if additional sp ulated by 50 CFR 17.12 and 23.2 Conducted:	ace is needed) Lauren N. Will 10 S. Main Str Willow, WI 548	ow reet 811
Managerial or Executive Capacity Woodrow J. Willow 10 S. Main Street Willow, WI 54811 6. Address(es) Where Plants Reg Related to Such Plants Would be 0 10 S. Main Street, Willow, WI 5481 5050 Willow Wood Lane, Willow, V 7. Street Address Where Books of Importation, Exportation or Reexp	ulated by 50 CFR 17.12 and 23.2 Conducted: 1 VI 54811 r Records Concerning the orting of Plants Regulated by	Lauren N. Will Lauren N. Will 10 S. Main Str Willow, WI 548 3 Would be Grown or Stor	ow reet 811
Managerial or Executive Capacity Woodrow J. Willow 10 S. Main Street Willow, WI 54811 6. Address(es) Where Plants Reg Related to Such Plants Would be 0 10 S. Main Street, Willow, WI 5481 5050 Willow Wood Lane, Willow, V 7. Street Address Where Books of Importation, Exportation or Reexp 50 CFR 17.12 and 23.23 will be key	ulated by 50 CFR 17.12 and 23.2 Conducted: 1 VI 54811 r Records Concerning the orting of Plants Regulated by	Lauren N. Willow 8. Name and Address of Inventories Available for Lauren N. Willow	ow reet 811 red and Any Other Location Where Activities the Person Authorized to Make Records or Pla
Managerial or Executive Capacity Woodrow J. Willow 10 S. Main Street Willow, WI 54811 6. Address(es) Where Plants Reg Related to Such Plants Would be 0 10 S. Main Street, Willow, WI 5481 5050 Willow Wood Lane, Willow, V 7. Street Address Where Books of Importation, Exportation or Reexp	ulated by 50 CFR 17.12 and 23.2 Conducted: 1 VI 54811 r Records Concerning the orting of Plants Regulated by	Lauren N. Willow 8. Name and Address of Inventories Available for Lauren N. Willow 10 S. Main Street	ow reet 811 red and Any Other Location Where Activities the Person Authorized to Make Records or Pla
Managerial or Executive Capacity Woodrow J. Willow 10 S. Main Street Willow, WI 54811 6. Address(es) Where Plants Reg Related to Such Plants Would be 6 10 S. Main Street, Willow, WI 5481 5050 Willow Wood Lane, Willow, V 7. Street Address Where Books o Importation, Exportation or Reexp 50 CFR 17.12 and 23.23 will be key 10 S. Main Street	ulated by 50 CFR 17.12 and 23.2 Conducted: 1 VI 54811 r Records Concerning the orting of Plants Regulated by	Lauren N. Willow 8. Name and Address of Inventories Available for Lauren N. Willow	ow reet 811 red and Any Other Location Where Activities the Person Authorized to Make Records or Pla
Managerial or Executive Capacity Woodrow J. Willow 10 S. Main Street Willow, WI 54811 6. Address(es) Where Plants Reg Related to Such Plants Would be 6 10 S. Main Street, Willow, WI 5481 5050 Willow Wood Lane, Willow, V 7. Street Address Where Books o Importation, Exportation or Reexp 50 CFR 17.12 and 23.23 will be key 10 S. Main Street	ulated by 50 CFR 17.12 and 23.2 Conducted: 1 VI 54811 r Records Concerning the orting of Plants Regulated by	Lauren N. Willow 8. Name and Address of Inventories Available for Lauren N. Willow 10 S. Main Street	ow reet 811 red and Any Other Location Where Activities the Person Authorized to Make Records or Pla
Managerial or Executive Capacity Woodrow J. Willow 10 S. Main Street Willow, WI 54811 6. Address(es) Where Plants Reg Related to Such Plants Would be 6 10 S. Main Street, Willow, WI 5481 5050 Willow Wood Lane, Willow, V 7. Street Address Where Books o Importation, Exportation or Reexp 50 CFR 17.12 and 23.23 will be key 10 S. Main Street	ulated by 50 CFR 17.12 and 23.2 Conducted: 1 VI 54811 r Records Concerning the orting of Plants Regulated by	Lauren N. Willow 8. Name and Address of Inventories Available for Lauren N. Willow 10 S. Main Street	ow reet 811 red and Any Other Location Where Activities the Person Authorized to Make Records or Pla
Managerial or Executive Capacity Woodrow J. Willow 10 S. Main Street Willow, WI 54811 6. Address(es) Where Plants Reg Related to Such Plants Would be 0 10 S. Main Street, Willow, WI 5481 5050 Willow Wood Lane, Willow, V 7. Street Address Where Books of Importation, Exportation or Reexp 50 CFR 17.12 and 23.23 will be key 10 S. Main Street	ulated by 50 CFR 17.12 and 23.2 Conducted: 1 VI 54811 r Records Concerning the orting of Plants Regulated by	Lauren N. Will 10 S. Main Str Willow, WI 548 3 Would be Grown or Stor 8. Name and Address of Inventories Available for Lauren N. Willow 10 S. Main Street Willow, WI 54811	ow eet 811 red and Any Other Location Where Activities the Person Authorized to Make Records or Pla Examination by Inspectors:
Managerial or Executive Capacity Woodrow J. Willow 10 S. Main Street Willow, WI 54811 6. Address(es) Where Plants Reginelated to Such Plants Would be of the second of th	ulated by 50 CFR 17.12 and 23.2 Conducted: 1 VI 54811 r Records Concerning the orting of Plants Regulated by	Lauren N. Will 10 S. Main Str Willow, WI 548 3 Would be Grown or Stor 8. Name and Address of Inventories Available for Lauren N. Willow 10 S. Main Street Willow, WI 54811 Telephone Number (Include	ow eet 811 red and Any Other Location Where Activities the Person Authorized to Make Records or Pla Examination by Inspectors:
Managerial or Executive Capacity Woodrow J. Willow 10 S. Main Street Willow, WI 54811 6. Address(es) Where Plants Reg Related to Such Plants Would be 6 10 S. Main Street, Willow, WI 5481 5050 Willow Wood Lane, Willow, V 7. Street Address Where Books o Importation, Exportation or Reexp 50 CFR 17.12 and 23.23 will be key 10 S. Main Street Willow, WI 54811	ulated by 50 CFR 17.12 and 23.2 Conducted: 1 VI 54811 r Records Concerning the orting of Plants Regulated by ot:	Lauren N. Willow, WI 548 8. Name and Address of Inventories Available for Lauren N. Willow, WI 54811 Telephone Number (Include e and accurate to the best of ct to civil penalties of up to	ow reet 811 red and Any Other Location Where Activities the Person Authorized to Make Records or Pla Examination by Inspectors: Area Code): 512-555-4321 of my knowledge and belief, WARNING: Any s \$250,000 (7 U.S.C 7734(b)) or punishable by a
Managerial or Executive Capacity Woodrow J. Willow 10 S. Main Street Willow, WI 54811 6. Address(es) Where Plants Reg Related to Such Plants Would be 6 10 S. Main Street, Willow, WI 5481 5050 Willow Wood Lane, Willow, V 7. Street Address Where Books o Importation, Exportation or Reexp 50 CFR 17.12 and 23.23 will be key 10 S. Main Street Willow, WI 54811 I hereby certify that the informatio alteration, forgery, or unauthorize	ulated by 50 CFR 17.12 and 23.2 Conducted: 1 VI 54811 r Records Concerning the orting of Plants Regulated by ot: in in this application is completed use of this document is subject prisonment of not more than stif a business)	Lauren N. Willow, WI 548 8. Name and Address of Inventories Available for Lauren N. Willow, WI 54811 Telephone Number (Include e and accurate to the best of ct to civil penalties of up to	ow reet 811 red and Any Other Location Where Activities the Person Authorized to Make Records or Pla Examination by Inspectors: Area Code): 512-555-4321 of my knowledge and belief, WARNING: Any s \$250,000 (7 U.S.C 7734(b)) or punishable by a

FIGURE A-4 Example of PPQ Form 621, Application for Protected Plant Permit to Engage in the Business of Importing, Exporting, or Re-exporting Terrestrial Plants

PPQ Form 621, Application for Protected Plant Permit to Engage in the Business of Importing, Exporting, or Re-exporting Terrestrial Plants, is used to apply for a PPQ Form 622, Protected Plant Permit.

The previous edition and title, *PPQ Form 621, Application for General Permit to Engage in the Business of Importing, Exporting, or Re-exporting Terrestrial Plants*, is obsolete.

Instructions

The permittee completes this form.

Distribution of PPQ Form 621

The permittee sends the completed form along with a \$70 check or money order made payable to "Plant Protection and Quarantine" to the PPQ Permit Unit at the following address:

USDA-APHIS-PPQ Permit Unit 4700 River Road, Unit 136 Riverdale, MD 209737-1236

PPQ Form 622, General Permit

The previously-issued General Permit is obsolete, and has been replaced by **PPQ Form 622, Protected Plant Permit**.



FIGURE A-5 Example of PPQ Form 622, General Permit (expired)

PPQ Form 622, has been renamed and is now issued as PPQ Form 622, Protected Plant Permit. See **PPQ Form 622, Protected Plant Permit** on **page A-17**.

Instructions

All previously-issued General Permits have expired. If an expired General Permit is presented, **do not** accept the expired permit. See *PPQ Form 622, Protected Plant Permit Instructions* on **page A-18**.

Distribution of PPQ Form 622, General Permit

PPQ Form 622, General Permit, was issued and distributed by the USDA-APHIS-PPQ Permit Services until October 4, 2005. Retain General Permits that are part of your port files for the standard time period.

PPQ Form 622, Protected Plant Permit

USDA	No
United States Department of Agriculture	Protected Plant Permit
Animal and	To engage in the business of
Plant Health Inspection Service	importing, exporting, or reexporting terrestrial plants
Plant Protection and Quarantine	regulated by 50 CFR 17.12 or 23.23
	Issued to:
	Expiration Date Approving Official
-	

FIGURE A-6 Example of PPQ Form 622, Protected Plant Permit (blank)

PPQ Form 622, Protected Plant Permit (PPP), is one document required for importers, exporters, and re-exporters to engage in the commercial trade of CITES listed plants.

PPQ Form 622 was formerly titled *General Permit* (GP). All previously-issued *General Permits* have now expired.

Instructions

Applicants **must** first complete and submit PPQ Form 621 before obtaining a *Protected Plant Permit*.

Distribution of PPQ Form 622, Protected Plant Permit *PPQ Form 622, Protected Plant Permit,* is issued and distributed by USDA-APHIS-PPQ Permit Services. Retain copies of the PPP in your port files for the standard time period.

PPQ Form 623, Waiver of Forfeiture Procedures by Owner of Seized Property The following example is for seizures valued at \$10,000 or less.

Filing of this waiver is voluntary, and waives the requirement at each step of the legal proceedings (7 CFR 356). U.S. DE	PARTMENT OF AGRICULTURE	erse side for additional information.	FORM APPROVED OMB NO. 0579-0076 FILE NO.
ANIMAL AND F PLANT P	MANT HEALTH INSPECTION SERVICE PROTECTION AND QUARANTINE	en nnoneem	Miami 04-03
1. The property described below was seized at (place). Pier 17, Port of Miami at .Miami, Florida	by the U. S. Department of Agricultureand is now in the custody of the O	re on <i>(date)</i> .06/28/04 Officer in Charge of Plant Pro	at (time) .1430 otection and Quarantine, in 7 CFR 356.1 - 356.9.
	2. DESCRIPTION OF PROPERTY		
Common Name	Scientifi	ic Name	Number of Plants or Parts
Bigleaf Mahogany	Swietenia macrophyd	lia	30 cubic meters
3. DESCRIPTION OF PROPERTY OTHER THAN PLANTS (Included)			<u> </u>
10 bundles of lumber stenciled BLC	in red paint		
4. THIS PROPERTY WAS SEIZED BECAUSE			
The CITES document presented had	•		
THIS WAS IN VIOLATION OF 16 USC 1538(c)(i), 5			·····
5. PLANTS NOW LOCATED AT	6. ARRIVED ON (Car	rrier) 06/24/04	
Pier 17, Port of Miami	7. WAYBILL NO.	MOLU37560 A7-5	
expenses of the proceedings to obtain received in the above mentioned Plant Proseizure and proposed forfeiture and shall at 2. The right to file a petition for remissional and Plant Health Insp. Washington, DC 20250, in accordance with the process of the proces	otection and Quarantine Office within state claimant's interest in the proper sion or mitigation of forfeiture with ection Services, U. S. Department of the procedures in 7 CFR 356.7 (co	n 20 days after the posting orty. In the Deputy Administrator of Agriculture, Room 302-E Apopy of this section of the re	of a copy of a notice of Plant Protection and Administration Building, gulation is reproduced
on the reverse of this form). This does nunder 50 CFR Chapter I. I have read and understand the rights state	ted above and knowingly waive all	of plants that are without of my claims to, interests in	focumentation required , and further rights or
proceedings relative to such plants, including mitigation of forfeiture.		actions and the right to pe	CHARGE FOR LOUISSION OF
8. NAME AND ADDRESS OF OWNER(S) Frederick Bowman, Bowm	nan's Lumber Company, 167 Indu	stry Blvd., Delray Beach,	FL 33446
9. SIGNATURE OF OWNER(S)		10. BATE	
Freder	ich Bowman	06/28/0	4
11. SIGNATURE OF WITNESS Drys & Bo	wna	12. DATE 06/28/04	
13. DISPOSITION OF PLANTS			
Lumber on HOI	D and Safeguarded at Pier 17,	Port of Miami	•
		-	

FIGURE A-7 Example of PPQ Form 623, Waiver of Forfeiture Procedures by Owner of Seized Property

PPQ Form 623, Waiver of Forfeiture Procedures by Owner of Seized Property, is used to allow the owner to waive title to the material moving in violation of the legislation. This form is used for seizures valued at \$10,000 or less.

Instructions

Complete PPQ Form 623 as shown in **Table A-1** below.

TABLE A-1 Instructions for Completing PPQ Form 623, Waiver of Forfeiture Procedures by Owner of Seized Property (for seizures valued at \$10,000 or less)

Bloc	k	Instructions				
	FILE NO.	List the port file number (see <i>Filing System for Violations</i> , <i>Seiz Forfeitures</i>)	ures, and			
1	The property described below was seized by the U.S. DA on [date] at [time] at [place]	 LIST the date and time CBP or PPQ determines a shipment warrants forfeiture procedure and verifies the physical location of the shipment as either in a CBP- or PPQ-owned, leased, or approved facility, or within a Customs bonded operation (seizure date) LIST the name of the port, city and State where the seizure occurred 				
		3. LIST the city and state where the property is being held				
2	DESCRIPTION OF PROPERTY	1. LIST the common name of the wood the article or lumber is from				
		2. LIST the scientific name of the wood the article is derived from3. LIST the quantity seized (number of pieces, cubic meters, squares meters, etc. according to commodity)				
3	DESCRIPTION OF PROPERTY	1. MODIFY this block by crossing out or lining out the words "O THAN PLANTS"	THER			
		2. WRITE a description of the article (include identifying marks. number, etc.)	serial			
4	THIS PROPERTY WAS SEIZED BECAUSE	WRITE a description of the violation				
	523,1662	EXAMPLE The CITES document presented has expired.				
	THIS WAS IN VIOLATION OF	WRITE the CFR number and USC number of the regulation viola (see <i>List of Violations</i> on page A-7, Figure A-2)	ted			
5	PLANTS NOW LOCATED AT	LIST the location of the plants, plant parts, or derivatives (such lumber, or articles made from wood)	as wood,			
6	ARRIVED ON	LIST the carrier's name				
7	WAYBILL NO	LIST the waybill number				
8	NAME AND ADDRESS OF OWNER(S)	Owner COMPLETES this block and LISTS name and address				
9	SIGNATURE OF OWNER(S)	Owner SIGNS this block				
10	DATE	Owner LISTS the date signed				

TABLE A-1 Instructions for Completing PPQ Form 623, Waiver of Forfeiture Procedures by Owner of Seized Property (for seizures valued at \$10,000 or less) (continued)

Block		Instructions				
11	SIGNATURE OF WITNESS	CBP Agriculture Specialist, PPQ Plant Health Safeguarding Specialist, or PPQ Export Certification Specialist SIGNS as a WITNESS to the owner signing <i>Block 9</i> ; otherwise, another person should sign as witnessing the signing of <i>Block 9</i>				
12	DATE	Witness (to the signing of Block 9) ENTERS the date Block 11 is signed				
13	DISPOSITION OF PLANTS	CBP Agriculture Specialist, PPQ Plant Health Safeguarding Specialist, or PPQ Export Certification Specialist RECORDS the status of the seizure				
		EXAMPLE Lumber is on HOLD at Pier 17.				

Distribution and Retention of PPQ Form 623 Distribute and retain PPQ Form 623 as follows:

- ◆ If the owner or owner's agent is present and signs PPQ Form 623, Waiver of Forfeiture Procedures by Owner of Seized Property, then distribute the form as follows:
 - ❖ FILE *Part 1* in the Port file and retain for 5 years
 - ❖ GIVE *Part 2 t*o the owner or agent
- ◆ If the owner or owner's agent is present but will **not** sign the form or is **not** present, then send *PPQ Form 623, Waiver of Forfeiture* by **Certified** or **Registered Mail** with **Return Receipt Requested**, together with the following forms to all persons believed to be the owner or owners or to have an interest in the seized material¹:
 - ❖ PPQ Form 624, Notice for Seizure and Proposed Forfeiture of Property Valued at \$10,000 or Less, Part 4-Owner
 - PPQ Form 625, Claim and Bond
 - ❖ PPQ Form 626, Petition for Remission or Mitigation of Forfeiture

¹ Those that may have an interest include interested parties such as the owner's agent, shipping line, or supplier. These people are identified in PPQ Form 624, Part 5-PPQ/CBP Port Worksheet, Block 6.

PPQ Form 624, Notice for Seizure and Proposed Forfeiture of Property Valued at \$10,000 or Less

PPQ Form 624, Parts 1 through 4

NO	TICE FOR SE	U.S. DEPARTMENT OF A ANIMAL AND PLANT HEALTH II PLANT PROTECTION ANIE IZURE AND PROPOSE VALUED AT \$10,0	NSPECTION SERVICE D QUARANTINE ED FORFEITURE OF F	PROPERTY	FILE NO. MI 07-53	
1. The property des	scribed below was	seized by USDA or OHS (please	circle one) on (date). April 1	9, 2007at	(time)1300	
at (place)	12, Port of Miami		and is now in the custody	of an Officer of PPQ	or CBP)(please circle o	one)
at. Miaimi, Flo	rida		This property is subject to pro	cedures relating to for	feitures in 7 CFR 356.	1 - 356.9.
		2. Di	ESCRIPTION OF PROPERTY			
Commo	n Name	Origin	Scientific Na	me Append Numbe		Number of Plants, Parts, or Weigh
Ramin		Malaysia	Gonystylus sp.	11	Wild	1,158 cubic meters
	Is 100,000 piec	ude any identifying numbers) es 100 boxes marked ''Ord	der No. 04-07643''			
	empted to import	CAUSE without the required CITES d USC 1538(c)(1); 50CFR 23.11;				
	WAS ADDDAISED					
		IN ACCORDANCE WITH 7 CFR	356.2 AND THE VALUE HAS E	EEN DETERMINED TO	BE APPROXIMATEL	Y
\$ 1,790 Any person clain of \$250, with sure obliger shall passuch office with Administrator mallow a person of forfeiture.	ming the seized reties to be appr y all the costs ar in 20 days after ay extend the 20 leemed to have a mg an interest in procedures in 7	property may file, with the coved by the Deputy Administ dexpenses of the proceeding osting of the notice of projuday period with an appropan interest in the property at the property specified in Ite CFR 356.7. This does	office specified in Item 1 ab strator, conditioned that in ngs to obtain such conden posed forfeiture and shall s riate statement on the post t least 10 days to file such	ove, a claim to the case of condemnat nnation. Any claim tate claimant's inte ed notice of propos a claim and bond a	property and a bond ion of the articles s and bond must be rest in the property and forfeiture, if new iter receipt of a not mitigation of forfei	d in the amoun o claimed the received in . The Deputy sessary, to ice of proposed
\$ 1,790 Any person clain of \$250, with sure obliger shall passuch office with Administrator mallow a person of forfeiture. Any person having accordance with under 50 CFR Ch	ming the seized reties to be appr all the costs a fin 20 days after ay extend the 20 leemed to have a mg an interest in procedures in 7 apter 1.	property may file, with the coved by the Deputy Adminis de expenses of the proceedi posting of the notice of proporty an interest in the property at the property specified in life	office specified in Item 1 ab strator, conditioned that in ngs to obtain such conden posed forfeiture and shall s riate statement on the post t least 10 days to file such em 1 above may file a petiti allow remission or mitigation	ove, a claim to the case of condemnat nnation. Any claim state claimant's inteed notice of proposa claim and bond a confor remission or on of plants that are	property and a bond ion of the articles s and bond must be rest in the property ed forfeiture, if ned ter receipt of a not mitigation of forfeit without document	d in the amoun to claimed the received in . The Deputy tessary, to ice of proposed ture in ation required
\$ 1,790 Any person clain of \$250, with sure obliger shall passuch office with Administrator mallow a person of forfeiture. Any person having accordance with under 50 CFR Ch	ming the seized reties to be appr all the costs a fin 20 days after ay extend the 20 leemed to have a mg an interest in procedures in 7 apter 1.	property may file, with the coved by the Deputy Adminis de expenses of the proceedi posting of the notice of proportion of the property at the property specified in Ite CFR 356.7. This does not a	office specified in Item 1 ab strator, conditioned that in ngs to obtain such conden posed forfeiture and shall s riate statement on the post t least 10 days to file such em 1 above may file a petiti allow remission or mitigation	ove, a claim to the case of condemnat nnation. Any claim state claimant's inteed notice of proposa claim and bond a confor remission or on of plants that are	property and a bond ion of the articles s and bond must be rest in the property ed forfeiture, if ned ter receipt of a not mitigation of forfeit without document	d in the amoun to claimed the received in . The Deputy tessary, to ice of proposed ture in ation required
\$ 1,790 Any person clain of \$250, with sure obliger shall passuch office with Administrator mallow a person of forfeiture. Any person having accordance with under 50 CFR Ch	ming the seized reties to be appr all the costs a fin 20 days after ay extend the 20 leemed to have a mg an interest in procedures in 7 apter 1.	property may file, with the coved by the Deputy Adminis de expenses of the proceedi posting of the notice of proportion of the property at the property specified in Ite CFR 356.7. This does not a	office specified in Item 1 ab strator, conditioned that in ngs to obtain such conden posed forfeiture and shall s riate statement on the post t least 10 days to file such em 1 above may file a petiti allow remission or mitigation	ove, a claim to the case of condemnat nnation. Any claim state claimant's inteed notice of proposa claim and bond a confor remission or on of plants that are	property and a bond ion of the articles s and bond must be rest in the property ed forfeiture, if ned ter receipt of a not mitigation of forfeit without document	d in the amount o claimed the received in . The Deputy ressary, to ice of proposedure in ation required
\$ 1,790 Any person clain of \$250, with sun obliger shall pay such office with Administrator mallow a person of forfeiture. Any person havin accordance with under 50 CFR Ch. The Animal and I Reform Act of 20	ming the seized reties to be appr all the costs a fin 20 days after ay extend the 20 leemed to have a mg an interest in procedures in 7 apter 1.	property may file, with the coved by the Deputy Adminis de expenses of the proceedi posting of the notice of proportion of the property at the property specified in Ite CFR 356.7. This does not a	office specified in Item 1 ab strator, conditioned that in ngs to obtain such conden posed forfeiture and shall s riate statement on the post it least 10 days to file such em 1 above may file a petiti- allow remission or mitigation oppropriate action in accord	ove, a claim to the case of condemnat nnation. Any claim state claimant's inteed notice of proposa claim and bond a confor remission or on of plants that are	property and a bond on of the articles s and bond must be rest in the property ed forfeiture, if ned ter receipt of a not mitigation of forfeit without document	d in the amoun to claimed the received in . The Deputy tessary, to ice of proposed ture in ation required
\$ 1,790 Any person clain of \$250, with sun obliger shall pay such office with Administrator mallow a person of forfeiture. Any person havin accordance with under 50 CFR Ch. The Animal and I Reform Act of 20	ming the seized reties to be appr all the costs ar in 20 days after ay extend the 20 leemed to have an interest in procedures in 7 apter 1. Plant Health Insi 00.	property may file, with the coved by the Deputy Adminis de expenses of the proceedi posting of the notice of propoday period with an appropan interest in the property at the property specified in Ite CFR 356.7. This does not a pection Service shall take approper to the property of the property of the property specified in Ite CFR 356.7. This does not a pection Service shall take appropriate the property of the property of the property specified in Ite CFR 356.7. This does not a pection Service shall take appropriate the property of the	office specified in Item 1 ab strator, conditioned that in ngs to obtain such conden posed forfeiture and shall s riate statement on the post it least 10 days to file such em 1 above may file a petiti- allow remission or mitigation oppropriate action in accord	ove, a claim to the case of condemnat nnation. Any claim state claimant's inteed notice of propos a claim and bond a con for remission or on of plants that are ance with 7 CFR 35	property and a bond on of the articles s and bond must be rest in the property ed forfeiture, if ned ter receipt of a not mitigation of forfeit without document	d in the amoun to claimed the received in . The Deputy tessary, to ice of proposed ture in ation required

FIGURE A-8 Example of PPQ Form 624, Notice for Seizure and Proposed Forfeiture of Property Valued at \$10,000 or Less (Part 1; Parts 2 through 4 are duplicates)

PPQ Form 624, Notice for Seizure and Proposed Forfeiture of Property Valued at \$10,000 or Less (OCT 2006), is now issued for seizures whose value is \$10,000 or less **only**, and is used to notify the violator of the intended forfeiture of the violator's seized property. PPQ Form 624 is a multi-part (5-page) carbon form. Parts 2 through 4 are duplicates of Part 1; Part 5 is a port worksheet. (See **PPQ Form 624, Part 5-PPQ/CBP Port Worksheet.**)



Do not use or modify PPQ Form 624 for seizures greater than \$10,000 value. Use the new form, *PPQ Form 624A*, *Notice for Seizure of Property Valued Greater Than \$10,000*, for seizures over \$10,000 value. See page A-30.

Previous editions of PPQ Form 624 are obsolete.

Instructions for Completing PPQ Form 624, Parts 1 through 4 Complete *PPQ Form 624*, *Part 1* (*Parts 2*, *3*, and *4* are duplicates) as shown in **Table A-2** for seizure and proposed forfeitures valued at \$10,000 or less.

TABLE A-2 Instructions for Completing PPQ Form 624, Notice for Seizure and Proposed Forfeiture Valued at \$10,000 or Less

Block		Instructions
	FILE NO.	ENTER the port file number (see <i>Filing System for Violations</i> , <i>Seizures</i> , <i>and Forfeitures</i>)
1	The property described below was seized by USDA or DHS	If PPQ seized the article or lumber, then circle USDA If CBP seized the article or lumber, then circle DHS
	on (date) at (time)	After you verify this shipment warrants forfeiture and is placed in a CBP- or PPQ-owned, leased, or approved facility or is within a Customs-bonded operation, then ENTER the date you are completing this form (completion of this form constitutes seizure)
	at	LIST the name of the place (pier, port, etc.) where the seizure occurred
	and is now in the custody of an Officer of PPQ or CBP	 If the property is in the custody of a PPQ Officer, then circle PPQ If the property is in the custody of a CBP Officer, then circle CBP
	at	ENTER the name of the city and State where the seized property is being held

TABLE A-2 Instructions for Completing PPQ Form 624, Notice for Seizure and Proposed Forfeiture Valued at \$10,000 or Less (continued)

Block		Instructions		
2	DESCRIPTION OF PROPERTY	<u>'</u>		
	Common Name	LIST the common name of the wood that the article or lumber is derived		
	Origin	LIST the wood's country of origin		
	Scientific Name	LIST the scientific name of the wood that the article is derived		
	Appendix Number	LIST the wood's CITES Appendix number (I, II, III)		
	Source	If the wood is from plantation-grown trees, then LIST "Artificially Propagated"		
		2. If the wood is from trees in the wild, then LIST "Wild"		
3	DESCRIPTION OF PROPERTY (include any identifying numbers)	LIST a description of the article and any identifying marks (such as stencil marks, order number, box markings, serial number, etc.)		
4	THIS PROPERTY WAS SEIZED BECAUSE	LIST a description of the violation		
		EXAMPLE The owner attempted to import regulated wood without the required CITES document.		
	THIS WAS IN VIOLATION OF	LIST the CFR number and USC number of the regulation violated (see <i>List of Violations</i> , Figure A-2)		
5	NAME AND ADDRESS OF APPARENT OWNER OF DESCRIBED PROPERTY	LIST the owner's name (person or company) and address		
6	THE PROPERTY WAS APPRAISED IN ACCORDANCE WITH 7 CFR 356.2 AND THE VALUE HAS BEEN DETERMINED TO BE APPROXIMATELY \$	If the same wood or articles as those seized are sold in the U.S., then LIST the estimated value (of those sold) at the nearest retail store (see Step 3: Estimate the Retail Value of the Timber or Articles Moving in Violation of the Legislation on page 4-7) If the same wood or articles are not sold in the U.S., then LIST the invoiced amount		
7	NOTICE POSTED DATE/TIME	ENTER the date and time the notice is posted at the port		
8	PRINT NAME OF OFFICER	PRINT the name of the officer who seized the article and completed this form		
9	SIGNATURE OF OFFICER	Officer completing form SIGNS		

Instructions for completing **PPQ Form 624, Part 5-PPQ/CBP Port Worksheet** are on **page A-26**.

Distribution and Retention of PPQ Form 624, Parts 1 through 4 Distribute and retain **PPQ Form 624**, **Notice for Seizure and Proposed Forfeiture of Property Valued at \$10,000 or Less**, as follows:

1. Send (using overnight shipping for next-day delivery) *Part 1-PPQ Headquarters* to the following address:

National CITES Coordinator USDA-APHIS-PPQ 4700 River Road, Unit 52, 4D.04.20 Riverdale, MD 20737-1236

- 2. Place Part 2-PPQ/CBP Port File in the PPQ or CBP port file.
- 3. Post *Part 3-Port Copy (for posting)* at the port; after the posting period of 21 days has ended, then remove and place this copy in the PPQ or CBP port file.
- 4. Mail *Part 4-Owner* together with following forms, to all persons believed to be owners or to have an interest in the seized material² with a **Return Receipt Requested**:
 - PPQ Form 623, Waiver of Forfeiture Procedures by Owner of Seized Property
 - * PPQ Form 625, Claim and Bond
 - PPQ Form 626, Petition for Remission or Mitigation of Forfeiture



If the owner or owner's agent is present and requests a copy of *PPQ Form 624*, *Notice for Seizure and Proposed Forfeiture of Property Valued at \$10,000 or Lessor Less*, then make a photocopy of *Part 4-Owner* and give the photocopy to the owner or owner's agent. You **must** also send the **original** *Part 4-Owner* of PPQ Form 624, to the owner or owner's agent by **Certified** or **Registered Mail** with **Return Receipt Requested** to comply with the regulations.



If multiple owners or agents are identified, then you may send photocopies of the required forms in lieu of the actual forms.

 Use and maintain Part 5 as the port worksheet. Continue to Instructions for Completing PPQ Form 624, Part 5-PPQ/CBP Port Worksheet on page A-27, and Distribution and Retention of PPQ Form 624A, Part 5-PPQ/CBP Port Worksheet on page A-36.

² Those that may have an interest include interested parties such as owner's agent, shipping line, or supplier. These people are identified on PPQ Form 624, PPQ Form 624, Part 5-PPQ/CBP Port Worksheet, Block 6.

PPQ Form 624, Part 5-PPQ/CBP Port Worksheet

NOTICE FOR	U.S. DEPARTMENT OF A ANIMAL AND PLANT HEALTH IN PLANT PROTECTION AND R SEIZURE AND PROPOSE VALUED AT \$10,00	SPECTION SERVICE OUARANTINE D FORFEI	TURE OF	PROPE	RTY		: NO . VII 07-53	
The property described below Pier 12, Port of Mi at (place)	was seized by USDA or DHS (please iami	•	` '		•			 e)
atMiami, Florida		his property is	s subject to p	rocedures re	lating to forfe	itures in 7 CF	FR 356.1 -	356.9.
	2. DE	SCRIPTION OF	PROPERTY					
Common Name	Origin		Scientific N	Name	Appendix Number	Source (Art Propagate Wild)	ed or	Number of Plants, Parts, or Weig
Ramin	Malaysia	Gony	stylus sp.		II	Wild		I,158 cubic neters
3. DESCRIPTION OF PROPERTY	(Include any identifying numbers)							
	pieces 100 boxes marked "Order	No. 04-07643	ı					
4. THIS PROPERTY WAS SEIZED. The owner attempted to im	D BECAUSE port without the required CITES do	ocument.						
THIS WAS IN VIOLATION OF	16 USC 1538(c)(1); 50CFR 23.11;	50CFR 23 12	(a)(iii)					
5. APPRAISED VALUE \$ 1, 790						_		
6. NAME OF PERSONS KNO	OWN TO HAVE AN INTEREST		7		E IN BLOCKS			
	OWN TO HAVE AN INTEREST	PPQ 623 SIGNED	PPQ 624 SENT		E IN BLOCKS Q 625 Received		Q 626 Receive	
NAME OF PERSONS KING			PPQ 624	PP	Q 625	PPC	Q 626	ed SENT
NAME OF PERSONS KNO IN THE AR			PPQ 624 SENT	PP Sent	Q 625	PP0 Sent	Q 626	ed SENT
NAME OF PERSONS KNO IN THE AR			PPQ 624 SENT	PP Sent	Q 625	PP0 Sent	Q 626	ed SENT
NAME OF PERSONS KNO IN THE AR			PPQ 624 SENT	PP Sent	Q 625	PP0 Sent	Q 626	ed SENT
NAME OF PERSONS KNO IN THE AR			PPQ 624 SENT	PP Sent	Q 625	PP0 Sent	Q 626	ed SENT
NAME OF PERSONS KNO IN THE AR			PPQ 624 SENT	PP Sent	Q 625	PP0 Sent	Q 626	ed SENT
NAME OF PERSONS KNO IN THE AR	ITICLES SEIZED	SIGNED	PPQ 624 SENT 04/19/07	PP Sent 04/19/07	Q 625	PP0 Sent	Q 626	ed SENT
NAME OF PERSONS KNO IN THE AR	ITICLES SEIZED		PPQ 624 SENT 04/19/07	PP Sent 04/19/07	Q 625	PP(Sent 04/19/07	Q 626 Receiv	04/19/0
Henry Patterson	ITICLES SEIZED	SIGNED	PPQ 624 SENT 04/19/07	PP Sent 04/19/07	Q 625	PP0 Sent	Q 626	04/19/0
Henry Patterson A. PPQ 624 Posted	7. RECC	SIGNED	PPQ 624 SENT 04/19/07	PP Sent 04/19/07	Q 625	PP(Sent 04/19/07	Q 626 Receiv	04/19/0°
a. PPQ 624 Posted	7. RECC	SIGNED SIGNED SIGNED	PPQ 624 SENT 04/19/07	PP Sent 04/19/07	Q 625 Received	PP(Sent 04/19/07 DATE 04/19/07	Q 626 Receive	O4/19/0
a. PPQ 624 Posted	7. RECC	SIGNED SIGNED SIGNED SIGNED SIGNED SIGNED SIGNED	PPQ 624 SENT 04/19/07	PP Sent 04/19/07	Q 625 Received	PPC Sent 04/19/07 DATE 04/19/07 05/10/07	TIME 1500 1500	SENT O4/19/0
a. PPQ 624 Posted	7. RECC	SIGNED	PPQ 624 SENT 04/19/07	PP Sent 04/19/07	Q 625 Received	DATE 04/19/07 DATE 04/19/07 05/10/07	TIME 1500 1500 1500	INITIAL RL TR TR
a. PPQ 624 Posted	7. RECC	SIGNED RD OF STEPS At before d.)	PPQ 624 SENT 04/19/07	PP Sent 04/19/07	Q 625 Received	DATE 04/19/07 DATE 04/19/07 05/10/07 05/09/07	TIME 1500 1500	INITIAL AL TWL
a. PPQ 624 Posted	7. RECC 20 days)	SIGNED RD OF STEPS At before d.)	PPQ 624 SENT 04/19/07	PP Sent 04/19/07	Q 625 Received	DATE 04/19/07 DATE 04/19/07 05/10/07 05/09/07	TIME 1500 1500	INITIAL RE PRE

FIGURE A-9 Example of PPQ Form 624, Notice for Seizure and Proposed Forfeiture of Property (Part 5-PPQ/CBP Port Worksheet)

Purpose

PPQ Form 624, Part 5-PPQ/CBP Port Worksheet of **PPQ Form 624, Notice for Seizure and Proposed Forfeiture of Property Valued at \$10,000 or Less** is used to document which forms have been sent and received, who was notified, and the date the next step is to be taken.

Instructions for Completing PPQ Form 624, Part 5-PPQ/CBP Port Worksheet

Complete Part 5-PPQ/CBP Port Worksheet of PPQ Form 624, Notice for Seizure and Proposed Forfeiture of Property Valued at \$10,000 or Less, as directed in **Table A-3**. (See also **Forfeiture Procedures for Seizures Valued at \$10,000 or Less** on **page 4-8**.)

TABLE A-3 Instructions for Completing PPQ Form 624, Part 5-PPQ/CBP Port Worksheet

Block		Instructions
	FILE NO.	Blocks 1-4 have been filled out during the process of completing Part 1
1	The property described below was seized by USDA or DHSon (date)at (time)at (place)and is now in the custody of PPQ or CBP (please circle one) at	
2	DESCRIPTION OF PROPERTY Common Name/Origin/Scientific Name/Appendix Number/Source (Artificially Propagated or Wild)/ Number of Plants, Parts, or Weight	
3	DESCRIPTION OF PROPERTY OTHER THAN PLANTS	
4	THIS PROPERTY WAS SEIZED BECAUSE	
	THIS WAS IN VIOLATION OF	
5	APPRAISED VALUE \$	LIST the appraised value of the seizure from Part 1-Headquarters, Block 6
	BASIS OF APPRAISAL	LIST the source of the appraised value (see Step 3: Estimate the Retail Value of the Timber or Articles Moving in Violation of the Legislation on page 4-7)

TABLE A-3 Instructions for Completing PPQ Form 624, Part 5-PPQ/CBP Port Worksheet (continued)

Block		Instructions
6	NAME OF PERSONS KNOWN TO HAVE AN INTEREST IN THE ARTICLE SEIZED	LIST the names of all persons believed to be owners or to have an interest in the seized material
	INSERT DATE IN BLOCKS THAT APPLY	Y
	PPQ 623 SIGNED	◆ If PPQ Form 623 was returned signed by the violator, then LIST the date received
		◆ If PPQ Form 623 not signed and returned from the violator, then draw a line through the block
	PPQ 624 SENT	◆ If PPQ Form 624 was sent to the violator, then LIST the date sent
		◆ If not sent to the violator, then draw a line through the block
	PPQ 625 SENT	◆ If PPQ Form 625 was sent to the violator, then LIST the date sent
		◆ If not sent to the violator, then draw a line through the block
	PPQ 625 RECEIVED	◆ If PPQ Form 625 was returned signed from the violator, then enter the date received
		◆ If PPQ Form 625 was not signed and returned from the violator, then draw a line through the block
	PPQ 626 SENT	◆ If PPQ Form 626 was sent to the violator, then LIST the date sent
		◆ If not sent to the violator, then draw a line through the block
	PPQ 626 RECEIVED	◆ If PPQ Form 626 was returned signed from the violator, then ENTER the date received
		◆ If PPQ Form 626 was not signed and returned from the violator, then draw a line through the box
7	RECORD OF STEPS COMPLETED	
	a. PPQ 624 mailed by registered or certified mail to person(s) identified in 6 above	LIST the date and time PPQ Form 624 was posted, and INITIAL the corresponding block
	b. PPQ 624 Removed (a + 21 days) Date/Time/Initials	LIST the date and time PPQ Form 624 was removed (date listed in Block 7a plus 21 days), and INITIAL the corresponding block
	c. Deadline for receiving PPQ 625 (a + 20 days)	LIST the date and time PPQ Form 625 must be received (date sent + 20 days), and INITIAL the corresponding block
	d. PPQ 627 Declaration of Forfeiture prepared and sent (not before c)	LIST the date and time PPQ Form 627 was sent, and INITIAL the corresponding block
	e. Property forfeited to the United States of America for disposition according to law (not before d)	LIST the date and time the property is forfeited, and INITIAL the corresponding block

Distribution and Retention of PPQ Form 624, Part 5-PPQ/CBP Port Worksheet

File and retain the completed yellow Part 5-PPQ/CBP Port Worksheet of **PPQ Form 624**, Notice for Seizure and Proposed Forfeiture of **Property Valued at \$10,000 or Less** in the port file, and retain for 5 years.

PPQ Form 624A, Notice for Seizure of Property Valued Greater Than \$10,000 PPQ Form 624A, Part 1 through 4

		U.S. DEPARTMENT OF AGRIC ANIMAL AND PLANT HEALTH INSPE PLANT PROTECTION AND QU	ECTION SERVICE		FILE NO. MI 07-60	
	NOTIC	E FOR SEIZURE OF PR GREATER THAN \$				
	cribed below was se	eized by USDA or OHS)(please circ	May 3, 2007 le one) on (date)			
Miami, Flori	da	This	property is subject to procedures	relating to forfei	tures in 7 CFR 356.1	- 356.9.
		2 DESC	RIPTION OF PROPERTY			
Common	Name	Origin	Scientific Name	Appendix Number	Source (Artificially Propagated or Wild)	Number of Plants, Parts, or Weight
Bigleaf mahogany	1	Nicaragua	Swietenia macrophylla	П	Wild	15.2 cubic meters
3 DESCRIPTION OF	PROPERTY (Inclus	de any identifying numbers)				
Dimension maho	ogany lumber; 8 b	oundles stenciled with "ITT" (Int MOLU-6758326-A-02	ternational Tropical Timber) in i	red		
4. THIS PROPERTY	WAS SEIZED BEC	AUSE				
The owner attem	pted to import wi	ithout the required CITES docur	ment.			
THIS WAS IN VIOL	LATION OF 16 US	SC 1538(c)(1); 50CFR 23.12.(a)(3)			
Frederick Hartm	nan opical Timber (ITT e	IT OWNER OF DESCRIBED PROPI T)	ERTY			
	WAS APPRAISED IN	N ACCORDANCE WITH 7 CFR 356.	.2 AND THE VALUE HAS BEEN DE	ETERMINED TO E	BE APPROXIMATELY	(
\$ 14,700						
Any person having	procedures in 7 C	he property specified in Item CFR 356.7. This does not allo	1 above may file a petition for w remission or mitigation of p	r remission or plants that are	mitigation of forfe without documen	iture in tation required
Any person having accordance with punder 50 CFR Cha	orocedures in 7 C apter 1. lant Health Inspe	he property specified in Item CFR 356.7. This does not allo ection Service shall take appro	w remission or mitigation of p	olants that are	without documen	tation required
Any person having accordance with p under 50 CFR Cha	orocedures in 7 C apter 1. lant Health Inspe	CFR 356.7. This does not allo	w remission or mitigation of p	olants that are	without documen	tation required
Any person having accordance with punder 50 CFR Cha	orocedures in 7 C apter 1. lant Health Inspe	CFR 356.7. This does not allo	w remission or mitigation of p	olants that are	without documen	tation required
Any person having accordance with punder 50 CFR Cha	orocedures in 7 C apter 1. lant Health Inspe	CFR 356.7. This does not allo	w remission or mitigation of p	olants that are	without documen	tation required
Any person having accordance with punder 50 CFR Cha	orocedures in 7 C apter 1. lant Health Inspe	CFR 356.7. This does not allo	w remission or mitigation of p	olants that are	without documen	tation required
Any person having accordance with punder 50 CFR Cha	orocedures in 7 C apter 1. lant Health Inspe	CFR 356.7. This does not allo	w remission or mitigation of p	olants that are	without documen	tation required
Any person having accordance with punder 50 CFR Cha	orocedures in 7 C apter 1. lant Health Inspe	CFR 356.7. This does not allo	w remission or mitigation of p	olants that are	without documen	tation required
Any person having accordance with punder 50 CFR Cha	orocedures in 7 C apter 1. lant Health Inspe	CFR 356.7. This does not allo	w remission or mitigation of p	olants that are	without documen	tation required
Any person having accordance with punder 50 CFR Cha	orocedures in 7 C apter 1. lant Health Inspe	CFR 356.7. This does not allo	w remission or mitigation of p	olants that are	without documen	tation required
Any person having accordance with punder 50 CFR Cha	orocedures in 7 C apter 1. lant Health Inspe	CFR 356.7. This does not allo	w remission or mitigation of p	olants that are	without documen	tation required
Any person having accordance with punder 50 CFR Cha	orocedures in 7 Capter 1. lant Health Inspe 0.	CFR 356.7. This does not allo	w remission or mitigation of p	olants that are	and the Civil Ass	tation required
Any person having accordance with punder 50 CFR Cha The Animal and PI Reform Act of 2000	orocedures in 7 Capter 1. lant Health Inspe 0.	CFR 356.7. This does not allo	w remission or mitigation of popriate action in accordance v	olants that are	and the Civil Ass	tation required

FIGURE A-10 Example of PPQ Form 624A, Notice for Seizure of Property Valued Greater Than \$10,000 (Part 1; Parts 2 through 4 are duplicates)

Purpose

PPQ Form 624A, Notice for Seizure of Property Valued Greater Than \$10,000 is used to notify the violator of the intended forfeiture of the violator's seized property when the value is over \$10,000. PPQ Form 624A is a multi-part (5-page) carbon form. *Parts 2* through 4 are duplicates of *Part 1*; *Part 5* is used as a port worksheet.



PPQ Form 624A, Notice for Seizure of Property Valued Greater Than \$10,000 is a new form and **must** be used for seizures over \$10,000 value.

Do not modify or use *PPQ Form 624, Notice for Seizure and Proposed Forfeiture of Property Valued at \$10,000 or Less*, for seizures greater than \$10,000 value.

Instructions for Completing PPQ Form 624A, Parts 1 through 4 Complete PPQ Form 624A, Part 1 (Parts 2 through 4 are duplicates) according to the instructions in **Table A-4**. (See also **Forfeiture Procedures for Seizures Valued Greater than \$10,000** on **page 4-11** for detailed instructions.)

TABLE A-4 Instructions for Completing PPQ Form 624A, Notice for Seizure of Property Valued Greater Than \$10,000, Part 1 (Parts 2-4 are duplicates)

Block		Instructions
	FILE NO.	LIST the port file number (see <i>Filing System for Violations, Seizures, and Forfeitures</i>)
1	The property described below was seized by USDA or DHS	If PPQ seized the article or lumber, then circle USDA If CBP seized the article or lumber, then circle DHS
	on (date) at (time)	After you verify this shipment warrants forfeiture and is placed in a CBP- or PPQ-owned, leased, or approved facility or is within a Customs-bonded operation, then LIST the date and time you are completing this form (completion of this form constitutes seizure)
	at (place)	LIST the name of the place (pier, port, etc.) where the seizure occurred
	and is now the custody of an Officer of PPQ or CBP	I. If the property is in the custody of a PPQ Officer, then CIRCLE PPQ If the property is in the custody of a CBP Officer, then CIRCLE CBP
	at	LIST the name of the city and State where the seized property is being held

TABLE A-4 Instructions for Completing PPQ Form 624A, Notice for Seizure of Property Valued Greater Than \$10,000, Part 1 (Parts 2-4 are duplicates)

Block		Instructions		
2	DESCRIPTION OF PROPERTY			
	Common Name	LIST the common name of the wood that the article or lumber is derived		
	Origin	LIST the wood's country of origin		
	Scientific Name	LIST the scientific name of the wood that the article is derived		
	Appendix Number	LIST the wood's CITES Appendix number (I, II, or III)		
	Source (Artificially Propagated or Wild)	If the wood is from plantation-grown trees, then LIST "Artificially Propagated" If the wood is from trees in the wild, then LIST "Wild"		
	Number of Plants, Parts, or Weight	LIST the quantity seized (number of pieces, cubic meters, square meters, etc. according to commodity)		
3	DESCRIPTION OF PROPERTY (include any identifying numbers)	LIST a description of the article and any identifying marks (such as stencil marks, order number, box markings, serial number, etc.)		
4	THIS PROPERTY WAS SEIZED	ENTER a description of the violation		
	BECAUSE	EXAMPLE The owner attempted to import regulated wood without the required CITES document.		
	THIS WAS IN VIOLATION OF	ENTER the CFR section and USC section of the regulation violated (see <i>List of Violations</i> , Figure A-2)		
5	NAME AND ADDRESS OF APPARENT OWNER OF DESCRIBED PROPERTY	LIST the owner's name (person or company) and address		
6	THE PROPERTY WAS APPRAISED IN ACCORDANCE WITH 7CFR 356.2 AND THE VALUE HAS BEEN DETERMINED TO BE APPROXIMATELY \$	If the same wood or articles as those seized are sold in the U.S., then LIST the estimated value (of those sold) at the nearest retail store (see Step 3: Estimate the Retail Value of the Timber or Articles Moving in Violation of the Legislation on page 4-7) If the same wood or articles are not sold in the U.S., then LIST the invoiced amount		
7	NOTICE SENT	ENTER the date and time the notice is sent to the owner or company		
8	PRINT NAME OF OFFICER	PRINT the name of officer seizing the wood or articles and completing this form		
9	SIGNATURE OF OFFICER	Officer completing the form SIGNS		

Distribution and Retention of PPQ Form 624A, Notice for Seizure of Property Valued Greater Than \$10,000, Parts 1-4
Distribute Parts 1 through 4 of PPQ Form 624A, Notice for Seizure of Property Valued Greater Than \$10,000, as listed below (see Forfeiture Procedures for Seizures Valued Greater than \$10,000 on page 4-11 for more information):

- 1. Assemble the following documents:
 - ❖ PPQ Form 624A, Part 1-PPQ Headquarters original
 - Narrative report original (written by CPB Agriculture Specialist, PPQ Plant Health Safeguarding Specialist, or PPQ Export Certification Specialist)
 - Correspondence and documents that accompanied the shipment

Send the documents (using **overnight shipment** for next day delivery) to the following address:

National CITES Coordinator USDA-APHIS-PPQ 4700 River Road, Unit 52, 4D-04.20 Riverdale, MD 20737-1236

- 2. Mail by **Certified** or **Registered Mail** with **Return Receipt Requested**, the following forms to all persons believed to be owners or to have an interest in the seized material³:
 - ❖ PPQ Form 624A, Part 4-Owner
 - PPQ Form 626, Petition for Remission or Mitigation of Forfeiture



If multiple owners or agents are identified, then you may send photocopies of the required forms in lieu of the actual forms.

3. File the *PPQ Form 624A Part 2-PPQ/CBP Port File*, and *Part 5-PPQ/CBP Port Worksheet*, **original** in the port files and retain for 5 years.



If the owner or owner's agent is present and requests a copy of the PPQ Form 624A, then make a photocopy of *Part 4-Owner* and give the photocopy to the owner or owner's agent. You **must** also send the **original** *Part 4* of PPQ Form 624A to the owner or owner's agent by **Certified** or **Registered Mail** with **Return Receipt Requested** to comply with the regulations.

³ Those that may have an interest include interested parties such as the owner's agent, shipping line, or supplier. These people are identified on the PPQ Form 624A, Part 5-PPQ/CBP Port Worksheet, Block 6.

PPQ Form 624A, Part 5-PPQ/CBP Port Worksheet

N	U.S. DEPARTMENT OF A ANIMAL AND PLANT HEALTH IN PLANT PROTECTION AND OTICE FOR SEIZURE OF	NSPECTION SERVICE D QUARANTINE		FILE I	NO . 07-60	
N	GREATER THA					
	was seized by USDA or DHS (please	circle one) on (date)	07 at (1	1030 time)		
	iami	and is now in the custody o	f an Officer of PPQ or	CBP (please c	ircle one	·)
Miami, Florida at		This property is subject to proce	dures relating to forfe	eitures in 7 CFR	R 356.1 - :	356.9.
	2. DE	SCRIPTION OF PROPERTY				
Common Name	Origin	Scientific Nam	e Appendix Number		d or	Number of Plants, Parts, or Weigh
Bigleaf Mahogany	Nicaragua	Swietenia macrophyll	а ІІ	Wild		5.2 cubic neters
3. DESCRIPTION OF PROPERTY	(include any identifying numbers)			1		
Dimension mahogany lumbe on the end grain. Bill of ladi	r; 8 bundles stenciled with "ITT" (International Tropical Timbe	r) in red			
5 g 2 5						
4. THIS PROPERTY WAS SEIZED	BECAUSE	-	<u> </u>			
	ort without the required CITES do	ocument.				
THIS WAS IN VIOLATION OF	16 USC 1538(c)(1); 50CFR 23.12(a	a)(3)				
5. APPRAISED VALUE \$ 14 700						1.5
5. APPRAISED VALUE \$ 14,700		* · · · · · · · · · · · · · · · · · · ·				
5. APPRAISED VALUE \$ 14,700 BASIS OF APPRAISAL Invoice	ed amount	The second secon		,	······································	
BASIS OF APPRAISAL Invoic	ed amount KNOWN TO HAVE AN INTEREST IN	THE ARTICLES SEIZED	PPQ 624A SENT	PPQ 626 SENT	5	PPQ 626 RECEIVED
BASIS OF APPRAISAL Invoic		THE ARTICLES SEIZED			6	
BASIS OF APPRAISAL Invoic		THE ARTICLES SEIZED	SENT	SENT	6	
BASIS OF APPRAISAL Invoic		THE ARTICLES SEIZED	SENT	SENT	3	
BASIS OF APPRAISAL Invoic		THE ARTICLES SEIZED	SENT	SENT	3	
BASIS OF APPRAISAL Invoic		THE ARTICLES SEIZED	SENT	SENT	3	
BASIS OF APPRAISAL Invoic		THE ARTICLES SEIZED	SENT	SENT	3	
BASIS OF APPRAISAL Invoic		THE ARTICLES SEIZED	SENT	SENT	3	
BASIS OF APPRAISAL Invoic		THE ARTICLES SEIZED	SENT	SENT	5	
BASIS OF APPRAISAL Invoic		THE ARTICLES SEIZED	SENT	SENT	5	
BASIS OF APPRAISAL Invoic		THE ARTICLES SEIZED	SENT	SENT	5	
BASIS OF APPRAISAL Invoic	KNOWN TO HAVE AN INTEREST IN	THE ARTICLES SEIZED	SENT	SENT	3	
BASIS OF APPRAISAL Invoic	KNOWN TO HAVE AN INTEREST IN		SENT	SENT	TIME	RECEIVED
BASIS OF APPRAISAL Invoice 6. NAME OF PERSONS Frederick Hartman	KNOWN TO HAVE AN INTEREST IN	DRD OF STEPS COMPLETED	SENT 5-3-07	5-3-07		RECEIVED
BASIS OF APPRAISAL Invoic 6. NAME OF PERSONS Frederick Hartman a. PPQ 624A mailed by registered o	7. RECO	DRD OF STEPS COMPLETED #6 above	SENT 5-3-07	5-3-07	TIME	RECEIVED
BASIS OF APPRAISAL Invoic 6. NAME OF PERSONS Frederick Hartman a. PPQ 624A mailed by registered o b. Date of final disposition of forfeiter	KNOWN TO HAVE AN INTEREST IN	DRD OF STEPS COMPLETED #6 above	SENT 5-3-07	5-3-07	TIME	RECEIVED

FIGURE A-11 Example of PPQ Form 624A, Notice for Seizure of Property Valued Greater Than \$10,000 (Part 5-PPQ/CBP Port Worksheet)

Purpose

PPQ Form 624A, Part 5-PPQ/CBP Port Worksheet, is a port worksheet used to document the seizure's appraised value and appraisal source, which forms have been sent and received, and who was notified.

Instructions for Completing PPQ Form 624A, Part 5-PPQ/CBP Port Worksheet

Complete **PPQ Form 624A, Part 5-PPQ/CBP Port Worksheet**, as shown in **Table A-5**.

TABLE A-5 Instructions for Completing PPQ Form 624A, Part 5-PPQ/CBP Port Worksheet

Block		Instructions
FILE NO).	VERIFY Blocks 1 through 4 of Part 5 -PPQ/CBP Port Worksheet are filled in (previously completed for Part 1)
1	The property described below was seized by USDA or DHS on	
2	DESCRIPTION OF PROPERTY Common Name/Origin/Scientific Name/ Appendix Number/Source (Artificially Propagated or Wild)/Number of Plants, Parts, or Weight	
3	DESCRIPTION OF PROPERTY (include any identifying numbers)	
4	THIS PROPERTY WAS SEIZED BECAUSE	
	THIS WAS IN VIOLATION OF	
5	APPRAISED VALUE \$	LIST the appraised value (see Part 1, Block 6 of PPQ Form 624A)
	BASIS OF APPRAISAL	LIST the source of the appraisal (see Step 3: Estimate the Retail Value of the Timber or Articles Moving in Violation of the Legislation on page 4-7)
6	NAME OF PERSONS KNOWN TO HAVE AN INTEREST IN THE ARTICLES SEIZED	LIST the names of all persons believed to be owners or to have an interest in the seized material
	PPQ 624A SENT	LIST the date PPQ Form 624A, Part 4-Owner was mailed
	PPQ 626 SENT	LIST the date <i>PPQ Form 626, Petition for Remission or Mitigation of Forfeiture</i> of Forfeiture was mailed to the violator
	PPQ 626 RECEIVED	If PPQ Form <i>PPQ Form 626, Petition for Remission or Mitigation of Forfeiture</i> , is signed and returned from the violator, then LIST the date PPQ Form 626 is received

TABLE A-5 Instructions for Completing PPQ Form 624A, Part 5-PPQ/CBP Port Worksheet (continued)

Block		Instructions			
7	RECORD OF STEPS COMPLETED				
	a. PPQ 624A mailed by registered or certified mail to person(s) listed in 6., above	List the date and time <i>Part 4-Owner</i> is mailed to the person(s) listed in <i>Block 6</i> of PPQ Form 624A, and INITIAL in the corresponding block			
	b. Date of final disposition of forfeited property according to law, or transfer of custody of property to other U.S. Government Agency (fill in name of agency)	When you receive notification of final disposition of the property, or notification the custody is transferred to another government agency, then LIST and the name of the government agency on the dotted line, and LIST the date and time, and INITIAL in the corresponding block			
	RETAIN this form and copies of PPQ Form applicable to this shipment for 5 years.	624A (Parts 2, 3, and 5), PPQ Form 626, and any other documents			

Distribution and Retention of PPQ Form 624A, Part 5-PPQ/CBP Port Worksheet

File the yellow *Part 5-PPQ/CBP Port Worksheet*, of *PPQ Form 624A*, *Notice for Seizure of Property Valued Greater Than \$10,000*, in the port file and retain for 5 years.

PPQ Form 625 Claim and Bond

U.S. DEPARTMENT OF AGRICULTURE ANIMAL AND PLANT HEALTH INSPECTION ERRVICE PLANT PROTECTION AND QUARANTINE	FILE NO. MI 07-53
CLAIM AND BOND	
I,, hereby file a claim and bond as specified in 7 C interest in this property is as follows:	FR 356.4(c)(2). My
IST OR SCHEDULE CONTAINING A DESCRIPTION OF SEIZED ARTICLES, CLAIM FOR WHICH IS COVERED BY THE WITHIN BOND:	
THE FOREGOING LIST IS CORRECT CLAIMANT	· · · · · · · · · · · · · · · · · · ·
CLAIMANI	
ATTEST	
ATTEST	
I understand that this claim and bond does not entitle me to possession of the property. I also case of condemnation of the articles claimed, the claimant shall pay all costs and expenses of obtain such condemnation.	o understand that in the proceedings to
PO FORM 625 Previous edition may be used. (JUN 89)	

FIGURE A-12 Example of PPQ Form 625, Claim and Bond

Purpose

PPQ form 625, Claim and Bond, is used for seizures valued at \$10,000 or less as part of a legal process in which the owner of the seized property attempts to regain custody of the property.



A bonded release will **not** be made if such an action would frustrate the purpose of the Act or Convention. As an example, 7CFR 356 **does not** allow the release of CITES regulated plants that are without the documentation required under 50CFR Chapter I.

Instructions

The CBP Agriculture Specialist (CBP-AS), PPQ Plant Health Safeguarding Specialist (PPQ-PHSS) or PPQ Export Certification Specialist (PPQ-ECS) lists the Port file number in the *FILE NO*. block. **Do not** complete any other blocks on this form.

If the owner decides to file a Claim and Bond, then the owner will complete the form.

Distribution of PPQ Form 625

Seizures Valued at \$10,000 or Less

If the owner or owner's agent signs *PPQ Form 623, Waiver of Forfeiture Procedures by Owner of Seized Property*, then *PPQ Form 625. Claim and Bond*, is **not** sent.

If the owner or owner's agent is present and will **not** sign PPQ Form 623 or is **not** present, then send *PPQ Form 625, Claim and Bond*, together with the following documents, by **Certified** or **Registered Mail** with **Return Receipt Requested** to the owner or owner's agent at the last known address:

- ◆ PPQ Form 623, Waiver of Forfeiture Procedures by Owner of Seized Property
- ◆ Part 4-Owner of PPQ Form 624, Notice for Seizure and Proposed Forfeiture of Property Valued at \$10,000 or Less
- ◆ PPQ Form 626, Petition for Remission or Mitigation of Forfeiture



If multiple owners or agents are identified, then you may send photocopies of the required forms in lieu of the actual forms.

Keep or make a copy of PPQ Form 625 and PPQ Form 626 for the port file prior to sending.

PPQ Form 626, Petition for Remission or Mitigation of Forfeiture

	ANII	MAI AND PLANT F	ENT OF AGRICULTU	RE	e for additional in		FILE NO.
		PLANT PROTECT	TION AND QUARAN	NNE			MI 07-53
	PETITION FOI	REMISSIO	ON OR MITIC	GATION OF FOI	RFEITURE		
TO:				-		1. DATE AND TIME OF	SEIZURE
	A-APHIS Protection and Quarant						
, igin	Totection and Guarant	ii ve				2. PLACE OF SEIZURI	
	City		State and Z	ip Code			
3. DESCRIPTION OF PROPERT	ry						
· · · · · · · · · · · · · · · · · · ·							
	•						
4. NAME AND ADDRESS OF P	ETITIONER	 					
	•						
•							
	•						
	-						
CTATEMENT OF ALL SACTO		ELIED UPON BY TI		JUSTIFY REMISSION OR	MITIGATION OF	THE CORFEITURE	
S. STATEMENT OF ALL FACTS	AND CIRCUMSTANCES R		ie remonen to				
S. STATEMENT OF ALL FACTS	AND CIRCUMSTANCES RI		iz remonento.				
	AND CIRCUMSTANCES RI		in Fermionen 10				
	AND CIRCUMSTANCES RI		ie remotes (o				
	AND CIRCUMSTANCES RI						
	and circumstances ri						
	AND CIRCUMSTANCES RI						
	AND CIRCUMSTANCES RI						
	AND CIRCUMSTANCES RI		,				
	AND CIRCUMSTANCES RI						
	AND CIRCUMSTANCES RI						
	AND CIRCUMSTANCES RI						
	AND CIRCUMSTANCES RI						
	AND CIRCUMSTANCES RI						

FIGURE A-13 Example of PPQ Form 626, Petition for Remission or Mitigation of Forfeiture

Purpose

PPQ Form 626, Petition for Remission or Mitigation of Forfeiture, can be used by the owner or owner's agent in the process of attempting to have the Deputy Administrator grant relief of the forfeited property. This form is used for seizures valued at \$10,000 or less, and for seizures valued greater than \$10,000.



Remission and mitigation will **not** be made if such an action would frustrate the purpose of the Act or Convention. As an example, 7CFR 356 **does not** allow for remission or mitigation with respect to CITES regulated plants that are without the documentation required under 50CFR Chapter I.

Instructions

The CPB Agriculture Specialist, PPQ Plant Health Safeguarding Specialist, or PPQ Export Certification Specialist lists the Port file number in the block labeled *FILE NO*. **Do not** complete any remaining blocks on this form. (If the owner decides to file the petition, then the owner completes the form.)

Distribution of PPQ Form 626

Seizures Valued at \$10,000 or Less

For seizures valued at \$10,000 or less if the owner signs PPQ Form 623, then *PPQ Form 626, Petition for Remission or Mitigation of Forfeiture.* is **not** sent.

If the owner or owner's agent is present and **did not** sign PPQ Form 623, or is **not** present, then the The CPB Agriculture Specialist, PPQ Plant Health Safeguarding Specialist, or PPQ Export Certification Specialist will send **PPQ Form 626, Petition for Remission or Mitigation of Forfeiture** together with the following documents, by **Certified** or **Registered Mail** with **Return Receipt Requested** to all persons believed to be owners or agents:

- ◆ PPQ Form 623, Waiver of Forfeiture Procedures by Owner of Seized Property
- ◆ PPQ Form 624, Notice for Seizure and Proposed Forfeiture of Property Valued at \$10,000 or Less, Part 4-Owner
- ◆ PPQ Form 625, Claim and Bond

Keep or make a copy of PPQ Form 625 and PPQ Form 626 for the port file prior to sending.



If multiple owners or agents are identified, then you may send photocopies of the identified forms in lieu of the actual forms or blocks.

Seizures Valued Greater than \$10,000 For seizures valued greater than \$10,000, the CPB Agriculture Specialist, PPQ Plant Health Safeguarding Specialist, or PPQ Export Certification Specialist will send *PPQ Form 626, Petition for Remission or Mitigation of Forfeiture*, together with the *Part 4-Owner*, of *PPQ Form 624A, Notice for Seizure of Property Valued Greater Than \$10,000*, by **Certified** or **Registered Mail** with **Return Receipt Requested** to all persons believed to be owners or agents at the last known address.

Keep or make a copy for the port file prior to sending.



If multiple owners or agents are identified, then you may send photocopies of the identified forms in lieu of the actual forms or blocks.

PPQ Form 627, Declaration of Forfeiture

This example below is for seizures valued at \$10,000 or less.

	PARTMENT OF AGRICULTURE PLANT HEALTH INSPECTION SERVICE ROTECTION AND QUARANTINE ARATION OF FORFEITURE	Miami 04-02
at (place) PIET 12, POR OI MILLINI	y the U.S. Department of Agriculture on (date) .07! and is now in the custody of the Officer in Charge This property is subject to procedures relating to the	of Plant Protection and Quarantine,
	2. DESCRIPTION OF PROPERTY	
Common Name	Scientific Name	Number of Plants or Parts
Ramin	Gonystylus sp.	1.158 cubic meters
3. DESCRIPTION OF PROPERTY OTHER THAN 1	PLANTS (Include any identifying numbers) 0 boxes, marked: Order No. 04-07643	
	**	
The owner attempted to import with	out the required CITES document.	
	c)(1), 50CFR 23.11, 50 CFR 23.12(a)(iii)	
5. A NOTICE OF SEIZURE AND PROPOSED FOR	PEITURE WAS POSTED AT THE PLANT PROTECTION A	ND QUARANTINE OFFICE
AT (location) Miami, Florida	FROM (date & time)	07/06/04 1430
TO (date & time) 07/27/04 1430		
6. COPIES OF THE NOTICE WERE MAILED OR P	NANDED TO THE FOLLOWING PERSONS (Show alleged in	terest in seized property)
Henry Pattison, Owner, H.P. Hardwood, In	ac.	
		,
	•	
	proper claim and bond were received within the 20 da ed to admit the truth of the allegations of the notice.	ys specified in 7 CFR 356.4(c)(2).
8. The above described property is hereby ordered or	ondemned and is forfeited to the United States of America fo	
SIGNATURE OF PLANT PROTECTION AND Q	HADANTINE OFFICED	10. DATE

FIGURE A-14 Example of PPQ Form 627, Declaration of Forfeiture (for forfeitures valued at \$10,000 or less)

Purpose

PPQ Form 627, Declaration of Forfeiture, is used to take custody of seized material that is valued at \$10,000 or less.

Instructions

Forfeitures Valued at \$10,000 or Less For forfeitures valued at \$10,000 or less, complete PPQ Form 627 as instructed in **Table A-6**.

TABLE A-6 Instructions for Completing PPQ Form 627, Declaration of Forfeiture

Bloc	- k	Instructions
	FILE NO.	LIST the port file number (see <i>Filing System for Violations</i> , <i>Seizures</i> , <i>and Forfeitures</i>)
1	The property	LIST in the appropriate blanks the date, time, place, city, and State where the property was seized
2	DESCRIPTION OF PROPERTY	
	Common Name	LIST the common name of the article/wood seized
	Scientific Name	LIST the scientific name of the article/wood seized
	Number of Plants or Parts	LIST the number of plants or parts seized (see <i>Conversion Formulas</i>)
3	DESCRIPTION OF PROPERTY	List a description of the article seized
4	THIS PROPERTY WAS SEIZED BECAUSE	LIST the reasons the articles were seized
	THIS WAS IN VIOLATION OF	LIST the CFR section and USC section of the regulation violated (see <i>List of Violations</i> on page A-7, Figure A-2)
5	A NOTICE OF SEIZURE AND PROPOSED FORE OFFICE	EITURE WAS POSTED AT THE PLANT PROTECTION AND QUARANTINE
	AT	LIST the location the notice was posted (city, State)
	FROM	LIST the date and time the notice was posted
	ТО	LIST the date and time the notice was removed
6	COPIES OF THE NOTICE WERE MAILED OR HANDED TO THE FOLLOWING PERSONS	LIST each person's name, interest in property, and business name that copies of the notice were mailed or given to
		2. If the owner or owner's agent requests a copy of PPQ Form 627, then MAKE a photocopy and GIVE the owner or owner's agent the photocopy. You must also send the owner or owner's agent the original PPQ Form 627 by Certified or Registered Mail with Return Receipt Requested to comply with regulations
7	In response	LEAVE blank; do not write in this block
8	The above	LEAVE blank; do not write in this block

TABLE A-6 Instructions for Completing PPQ Form 627, Declaration of Forfeiture (continued)

Block	«	Instructions
9	SIGNATURE OF PLANT PROTECTION AND QUARANTINE OFFICER	CBP Agriculture Specialist, PPQ Plant Health Safeguarding Specialist, or PPQ Agriculture Specialist SIGNS this block
10	Date	LIST the date Block 9 is signed

Distribution and Retention of PPQ Form 627 After 21 days, distribute and retain PPQ Form 627 as follows:

- ◆ File *Part 1* in the port file and retain for 5 years
- ◆ Send *Part 2* and *Part 3* by **Certified** or **Registered Mail** with **Return Receipt Requested**, to the owner or owners of the seized material at their last known address



If the owner or owner's agent requests a copy of PPQ Form 627, then make a photocopy and give the owner or owner's agent the photocopy. You **must** also send the **original** *Parts* 2 and 3 to the owner or owner's agent by **Certified** or **Registered Mail** with **Return Receipt Requested**, to comply with regulations.



If multiple owners or agents are identified, then you may send photocopies of the identified forms in lieu of the actual forms or blocks.



Appendix B

Resolutions of CITES Conference of the Parties

Contents

Introduction page B-1

Conference Resolution 10.13 Implementation of the Convention for Timber Species page B-1

Addendum to Conference Resolution 10.13 page B-3

Conference Resolution 12.3, Permits and Certificates page B-4

Annex 1, Information that Should Be Included in CITES Permits and Certificates page B-16

Annex 2, Standard CITES Form page B-17

Introduction

This appendix contains the text of two current CITES Conference Resolutions which apply to CITES Appendix I, Appendix II, and Appendix III protected timber species. The CITES Conference is a biennial gathering of CITES member countries where the members review how a treaty is working, resolve policy issues, and determine which lists of species need amending.

Conference Resolution 10.13 Implementation of the Convention for Timber Species

An excerpt from Conference Resolution 10.13, Implementation of the Convention for Timber Species, is shown in **Figure B-1**. To view all CITES Conference Resolutions, go to the Web site http://www.cites.org/eng/res/index.shtml.

Regarding parts and derivatives

c) the following definitions be applied with respect to annotations in the CITES Appendices:

i) Loas

All wood in the rough, whether or not stripped of bark or sapwood, or roughly squared, for processing notably into sawn wood, pulpwood or veneer sheets (HS code 44.03);

ii) Sawn wood

Wood simply sawn lengthwise or produced by a profile-chipping process. Sawn wood normally exceeds 6mm in thickness (HS code 44.06, HS code 44.07); and

iii) Veneer sheets

Thin layers or sheets of wood of uniform thickness, usually 6 mm or less, usually peeled or sliced, for use in making plywood, for veneering furniture, veneer containers, etc. (HS code 44.08); and

d) for the purpose of annotations to the Appendices for parts and derivatives of species traded as timber, definitions to be used should, to the extent possible, be based on the tariff classifications of the Harmonized System of the World Customs Organization;

[See Addendum to Conference Resolution 10.13 on page B-3]

Regarding amendment proposals for timber species

- e) proposals for the inclusion of timber species in Appendix II or III indicate clearly which parts and derivatives should be regulated; and
- f) where these parts and derivatives are not logs, sawn wood and veneer sheets, the proponent also propose the relevant amendment to Resolution Conf. 12.3 if the procedures for extending the period of validity of, and/or changing the destination on, the export permit or re-export certificate should apply;

Regarding the definition of artificially propagated

g) timber taken from trees grown in monospecific plantations be considered as being artificially propagated in accordance with the definition contained in Resolution Conf. 11.11

FIGURE B-1 Excerpt from CITES Conference Resolution 10.13, Implementation of the Convention for Timber Species

Addendum to Conference Resolution 10.13

The definition and applicable HS codes for plywood listed in **Figure B-2** were proposed and accepted by the Convention and will be included as an addendum to Conference Resolution 10.13.

Plywood is defined as:

consisting of three or more sheets of wood glued and pressed one on the other and generally disposed so that the grains of successive layers are at an angle.

SUB-CODE	PRODUCT DESCRITPION
4412.13	Plywood consisting solely of sheets of wood, each ply not exceeding 6 mm in thickness, and with at least one outer ply of tropical wood specified in subheading note 1 to this chapter*
4412.14	Plywood consisting solely of sheets of wood, each ply not exceeding 6 mm in thickness, and with at least one outer ply of non-coniferous wood
4412.22	Other (meaning one ply, or more, that is greater than 6 mm in thickness), with at least one outer ply of non-coniferous wood, and with at least one ply of tropical wood specified in subheading note 1 to this chapter *

*Subheading Note 1: For the purposes of subheadings 4403.41 to 443.49, 4407.24 to 4407.29, 4408.31 to 4408.39, and 4412.13 to 4412.99, the expression etropical woodi means one of the following types of wood: Abura, Acajou d'Afrique, Afrormosia, Ako, Alan, Andiroba, Aningre, Avodire, Azobe, Balau, Balsa, Bosse Clair, Bosse Fonce, Cativo, Cedro, Dabema, Dark Red Meranti, Dibetou, Doussie, Framire, Freijo, Fromager, Fuma, Geronggang, Ilomba, Imbuia, Ipe, Iroko, Jaboty, Jelutong, Jequitiba, Jongkong, Kapur, Kempas, Keruing, Kosipo, Kotibe, Koto, Light Red Meranti, Limba, Louro, Macaranduba, Mahogany, Makore, Mandioquiera, Mansonia, Mengkulang, Meranti Bakau, Merawan, Merbau, Merpauh, Mersawa, Moabi, Niangon, Nyatoh, Obeche, Okoume, Onzabili, Orey, Ovengkol, Ozigo, Padauk, Paldao, Palissandre de Guatemala, Palissandre de Para, Palissandre de Rio, Palissandre de Rose, Pau Amarelo, Pau Marfim, Pulai, Punah, Quaruba, Ramin, Sapelli, Saqui-Saqui, Sepetir, Sipo, Sucupira, Suren, Teak, Tauari, Tiama, Tola, Virola, White Lauan, White Meranti, White Seraya, Yellow Meranti.

FIGURE B-2 Addendum to Conference Resolution Document 10.13

Conference Resolution 12.3, Permits and Certificates

An excerpt from Conference Resolution 12.3, Permits and Certificates, is shown in **Figure B-3**. To view all CITES Conference Resolutions, see the following Web site http://www.cites.org/eng/res/index.shtml.

I. Regarding standardization of CITES permits and certificates

AGREES that:

- a) to fulfil the requirements of Article VI of the Convention and relevant Resolutions, export and import permits, re-export and pre-Convention certificates, certificates of origin and certificates of captive breeding and artificial propagation (except where phytosanitary certificates are used for this purpose) should include all the information specified in Annex 1 of the present Resolution;
- b) every form should be printed in one or more of the working languages of the Convention (English, Spanish, French) and in the national language if it is not one of the working languages;
- c) every form should indicate which type of document it is (e.g. import or export permit, re-export or pre-Convention certificate, etc.);
- d) if a permit or certificate form includes a place for the signature of the applicant, the absence of the signature should render the permit or certificate invalid; and
- e) if an annex is attached to a permit or certificate as an integral part of it, this and the number of pages should be clearly indicated on the permit or certificate, and each page of the annex should include the following:
 - i) the number of the permit or certificate and its date of issue; and
 - ii) the signature and the stamp or seal, preferably embossed, of the authority issuing the document; and

RECOMMENDS that:

- a) Parties wishing to modify their permit and certificate forms, to reprint existing documents or to introduce new documents, first ask the Secretariat for advice;
- b) Parties adapt the contents and, to the extent practicable, the format of their permits and certificates to the standard form attached to the present Resolution as Annex 2;
- c) for tracking and annual reporting purposes, permit and certificate numbers be limited, if possible, to 14 characters in the format:

WWxxYYYYYY/zz

where WW represents the last two digits of the year of issuance; xx represents the two-letter ISO code of the country; YYYYYY represents a six-digit serial number; and zz represents two digits or letters, or a combination of a digit and a letter, that a Party may use for national informational purposes;

- d) Parties state, on each of their permits and certificates, the purpose of the transaction using the following codes:
 - T Commercial
 - **Z** Zoos
 - **G** Botanical gardens

FIGURE B-3 Excerpt from CITES Conference Resolution 12.3, Permits and Certificates (page 1 of 11)

- **Q** Circuses and travelling exhibitions
- S Scientific
- **H** Hunting trophies
- P Personal
- M Medical (including biomedical research)
- E Educational
- N Reintroduction or introduction into the wild
- B Breeding in captivity or artificial propagation
- L Law enforcement / judicial / forensic;
- e) the following codes be used to indicate the source of the specimens:
 - W Specimens taken from the wild
 - R Specimens originating from a ranching operation
 - **D** Appendix-I animals bred in captivity for commercial purposes and Appendix-I plants artificially propagated for commercial purposes, as well as parts and derivatives thereof, exported under the provisions of Article VII, paragraph 4, of the Convention
 - A Plants that are artificially propagated in accordance with Resolution Conf. 11.11, paragraph a), as well as parts and derivatives thereof, exported under the provisions of Article VII, paragraph 5, of the Convention (specimens of species included in Appendix I that have been propagated artificially for non-commercial purposes and specimens of species included in Appendices II and III)
 - C Animals bred in captivity in accordance with Resolution Conf. 10.16 (Rev.), as well as parts and derivatives thereof, exported under the provisions of Article VII, paragraph 5, of the Convention (specimens of species included in Appendix I that have been bred in captivity for non-commercial purposes and specimens of species included in Appendices II and III)
 - **F** Animals born in captivity (F1 or subsequent generations) that do not fulfil the definition of 'bred in captivity' in Resolution Conf. 10.16 (Rev.), as well as parts and derivatives thereof
 - U Source unknown (must be justified)
 - I Confiscated or seized specimens
 - O Pre-Convention specimens;
- f) in cases where codes are used on permits and certificates to indicate the type of specimen, these conform to the codes provided in the Secretariat's most recent *Guidelines for the preparation and submission of annual reports* and that the units of measurement used also conform to these Guidelines;

FIGURE B-4 Excerpt from CITES Conference Resolution 12.3, Permits and Certificates (page 2 of 11)

- g) all Parties consider issuing permits and certificates printed on security paper;
- h) Parties that do not already do so affix a security stamp to each permit and certificate;
- i) when a security stamp is affixed to a permit or certificate, it be cancelled by a signature and a stamp or seal, preferably embossed and the number of the stamp also be recorded on the document;
- j) when issuing permits and certificates, the Parties follow the standard nomenclatures adopted by the Conference of the Parties to indicate the names of species (see Resolution Conf. 12.11);
- k) Parties that have not yet done so communicate to the Secretariat the names of the persons empowered to sign permits and certificates, as well as three specimens of their signatures, and that all the Parties communicate, within one month of any change thereto, the names of persons who have been added to the list of those already empowered to sign, the names of persons whose signatures are no longer valid and the dates the changes took effect;
- I) when the means of transport used requires a bill of lading or an air way-bill, the number of such document be stated on the permit or certificate;
- m) each Party inform the other Parties, direct or through the Secretariat, of any stricter internal measures it has taken under Article XIV, paragraph 1 (a), of the Convention, and that, when a Party is informed of this, it refrain from issuing permits and certificates that run counter to these measures;
- n) when a permit or certificate has been cancelled, lost, stolen or destroyed, the issuing Management Authority immediately inform the Management Authority of the country of destination, as well as the Secretariat regarding commercial shipments; and
- o) when a permit or certificate is issued to replace a document that has been cancelled, lost, stolen or destroyed, or that has expired, it indicate the number of the replaced document and the reason for the replacement;

II. Regarding export permits and re-export certificates

AGREES that a re-export certificate should also specify:

- a) the country of origin, the number of the export permit of the country of origin and its date of issue; and
- b) the country of last re-export, the number of the re-export certificate of that country and its date of issue;
- or if the case arises:
- c) justification for the omission of any of the aforementioned information; and

RECOMMENDS that:

a) exported specimens and re-exported specimens not appear on the same document, unless it is clearly indicated which specimens are being exported and which re-exported;

FIGURE B-5 Excerpt from CITES Conference Resolution 12.3, Permits and Certificates (page 3 of 11)

- b) when re-export certificates are issued for specimens whose form has not changed since being imported, the unit of measure used be the same as that used on the permit or certificate accepted when they were imported;
- c) the provisions of Article III, paragraph 3, Article IV, paragraph 4, Article V, paragraph 3, and Article VI, paragraph 2, of the Convention be understood to mean that an export permit or re-export certificate shall be valid for a period of no more than six months from the date on which it was granted and that it may not be accepted to authorize export, re-export or import except during the period of validity;
- d) after the expiry of the said six-month period of validity, an export permit or re-export certificate be considered as void and of no legal value whatsoever, except in the case referred to in section XI relating to timber species;
- e) no export permit or re-export certificate be issued for a specimen known to have been acquired illegally, even if it has been imported in accordance with the national legislation, unless the specimen has previously been confiscated; and
- f) Parties not authorize the import of any specimen if they have reason to believe that it was not legally acquired in the country of origin;

III. Regarding import permits

AGREES that an import permit for specimens of species included in Appendix I may carry, among other things, certification that the specimens will not be used for primarily commercial purposes and, in the case of live specimens, that the recipient has suitable facilities to house and care for them; and

RECOMMENDS that:

- a) the provisions of Article III, paragraphs 2 and 4, of the Convention be understood to mean that an import permit shallbe valid for a period of not more than 12 months from the date on which it was granted and that it may not be accepted to authorize import except during the period of validity; and
- b) after the expiry of the said 12-month period of validity, an import permit be considered as void and of no legal value whatsoever;

IV. Regarding pre-Convention certificates

AGREES that a pre-Convention certificate should also specify:

- a) that the specimen covered by the certificate is pre-Convention; and
- b) the date of acquisition of the specimen as defined in Resolution Conf. 5.11 adopted at the fifth meeting of the Conference of the Parties (Buenos Aires, 1985);

V. Regarding certificates of origin

RECOMMENDS that:

a) certificates of origin for export of specimens of species listed in Appendix III only be issued by a designated Management Authority or by the competent authority if trade is from a State not a Party to the Convention, and that Parties not accept certificates of origin unless they are issued by such authorities;

FIGURE B-6 Excerpt from CITES Conference Resolution 12.3, Permits and Certificates (page 4 of 11)

- b) the provisions of Article V, paragraph 3, of the Convention be understood to mean that a certificate of origin shall be valid for a period of not more than 12 months from the date on which it was granted, and that it may not be accepted to authorize export or import except during the period of validity; and
- c) after the expiry of the said 12-month period of validity, a certificate of origin be considered as void and of no legal value whatsoever;

VI. Regarding travelling-exhibition certificates

RECOMMENDS that:

- a) each Party issue a travelling-exhibition certificate for CITES specimens belonging to a travelling exhibition based in its State, registered with the Management Authority and wishing to transport specimens of CITES species to other States for exhibition purposes only, on the condition that they were legally acquired and will be returned to the State in which the exhibition is based and that they were
 - i) acquired before 1 July 1975 or before the date of inclusion of the species in any of the Appendices of the Convention;
 - ii) bred in captivity as defined in Resolution Conf. 10.16 (Rev.); or
 - iii) artificially propagated as defined in Resolution Conf. 11.11;
- b) travelling-exhibition certificates should be based on the model included in Annex 3 of the present Resolution. They should be printed in one or more of the working languages of the Convention (English, French, Spanish) and in the national language if it is not one of these;
- c) travelling-exhibition certificates should contain the purpose code 'Q' and include in block 5, or in another block if the model form is not used, the following language: "The specimen/s covered by this certificate may not be sold or otherwise transferred in any State other than the State in which the exhibition is based and registered. This certificate is non-transferable. If the specimen/s dies, is/are stolen, destroyed, lost, sold or otherwise transferred, this certificate must be immediately returned by the owner to the issuing Management Authority";
- d) a separate travelling exhibition certificate must be issued for each live animal;
- e) for travelling exhibitions of specimens other than live animals, the Management Authority should attach an inventory sheet that contains all of the information in blocks 9 through 16 of the model form for each specimen;
- f) travelling-exhibition certificates should be valid for not more than three years from the date on which they were granted to allow multiple imports, exports and re-exports of the individual specimens that they cover;
- g) Parties consider such travelling-exhibition certificates as proof that the specimens concerned have been registered with the issuing Management Authority and allow the movement of such specimens across their borders;
- h) at each border crossing, Parties endorse travelling-exhibition certificates with an authorized stamp and signature by the inspecting official and allow the certificates to remain with the specimens;

FIGURE B-7 Excerpt from CITES Conference Resolution 12.3, Permits and Certificates (page 5 of 11)

- i) Parties check travelling exhibitions closely, at the time of export/re-export and import, and note especially whether live specimens are transported and cared for in a manner that minimizes the risk of injury, damage to health or cruel treatment;
- j) Parties require that specimens be marked or identified in such a way that the authorities of each State into which an exhibition enters can verify that the travelling-exhibition certificates correspond to the specimens being imported;
- k) when, during a stay in a State, an animal in possession of an exhibition gives birth, the Management Authority of that State be notified and issue a Convention permit or certificate as appropriate;
- I) when, during a stay in a State, a travelling-exhibition certificate for a specimen is lost, stolen or accidentally destroyed, only the Management Authority which has issued the document may issue a duplicate. This duplicate will bear the same number, if possible, and the same date of validity as the original document, and contain the following statement: "This certificate is a true copy of the original"; and
- m) Parties include in their annual reports a list of all travelling-exhibition certificates issued in the year concerned;

VII. Regarding phytosanitary certificates

RECOMMENDS that:

- a) any Party having considered the practices governing the issue of its phytosanitary certificates for export of artificially propagated Appendix-II specimens, and having determined that such practices provide adequate assurance that the specimens are artificially propagated (as defined in Resolution Conf. 11.11), may consider these documents as certificates of artificial propagation in accordance with Article VII, paragraph 5, of the Convention. Such certificates must include the scientific name of the species and the type and quantity of the specimens and bear a stamp, seal or other specific indication stating that the specimens are artificially propagated as defined by CITES;
- b) any Party using phytosanitary certificates as certificates of artificial propagation inform the Secretariat and provide copies of the certificates, stamps, seals, etc. that are used; and
- c) phytosanitary certificates be used exclusively for the purpose of export from the country of artificial propagation of the specimens concerned;

VIII. Regarding permits and certificates for species subject to quotas

RECOMMENDS that:

- a) when a Party has voluntarily fixed national export quotas for specimens of species included in Appendix I, for non-commercial purposes, and/or in Appendices II and III, it inform the Secretariat of the quotas before issuing export permits and of any changes thereto as soon as they are made and it state on each export permit the total number of specimens already exported in the current year (including those covered by the permit in question) and the quota for the species concerned;
- b) when a Party has export quotas allocated by the Conference of the Parties for specimens of species included in Appendices I and II, it state on each export permit the total number of specimens already exported in the current year (including those covered by the permit in question) and the quota for the species concerned; and

FIGURE B-8 Excerpt from CITES Conference Resolution 12.3, Permits and Certificates (page 6 of 11)

c) Parties send to the Secretariat copies of permits issued for species subject to quotas if so requested by the Conference of the Parties, the Standing Committee or the Secretariat;

XI. Regarding permits and certificates for timber species included in Appendices II and III with the annotation 'Designates logs, sawn wood and veneer sheets'

RECOMMENDS that the validity of the export permit or re-export certificate may be extended beyond the normal maximum of six months after the date of issue, on the condition that:

- a) the shipment has arrived in the port of final destination before the date of expiration indicated on the permit or certificate and is being held in Customs bond (i.e. is not considered as imported);
- b) the time extension does not exceed six months from the date of expiration of the permit or certificate and no previous extension has been granted;
- c) the appropriate enforcement personnel has included the date of arrival and the new date of expiration in the box relating to special conditions, or an equivalent place, on the export permit or re-export certificate, certifying the modification with an official stamp or seal and signature;
- d) the shipment is imported for consumption from the port where it was located when the extension was approved and before the new date of expiration; and
- e) a copy of the export permit or re-export certificate as amended in accordance with subparagraph c) above is sent to the country of export or re-export, allowing it to amend its annual report, and to the CITES Secretariat; and

FURTHER RECOMMENDS that any permit or certificate that indicates the complete names and addresses of the (re-)exporter and importer, in conformity with Annex 1, paragraph d), to this Resolution, not be accepted for import into a country other than the one for which it was issued, except under the following conditions:

- a) the actual quantity of specimens exported or re-exported is included in the designated box on the permit or certificate, certified by the stamp or seal and signature of the authority that carried out the inspection at the time of export or re-export;
- b) the exact quantity referred to under a) is imported;
- c) the number of the bill of lading of the shipment is included on the permit or certificate;
- d) the bill of lading of the shipment is presented to the Management Authority together with the original of the permit or certificate at the time of import;
- e) the import takes place within six months after the issue of the export permit or re-export certificate or within 12 months after the issue of a certificate of origin;
- f) the period of validity of the permit or certificate has not already been extended;
- g) the Management Authority of the importing country includes on the permit or certificate, in the box relating to special conditions, or an equivalent place, the following text, certified by its stamp or seal and signature:

"import into [name of country] permitted in accordance with Resolution Conf. 12.3 (section XI) on [date]"; and

FIGURE B-9 Excerpt from CITES Conference Resolution 12.3, Permits and Certificates (page 7 of 11)

h) a copy of the permit or certificate as amended in accordance with sub-paragraph g) above is sent to the country of export or re-export, allowing it to amend its annual report, and to the CITES Secretariat:

XII. Regarding the use of simplified procedures to issue permits and certificates

RECOMMENDS that:

- a) Parties use simplified procedures to issue permits and certificates to facilitate and expedite trade that will have a negligible impact, or none, on the conservation of the species concerned, e.g.:
 - i) where biological samples of the type and size specified in Annex 4 of this Resolution are urgently required:
 - A. in the interest of an individual animal;
 - B. in the interest of the conservation of the species concerned or other species listed in the Appendices;
 - C. for judicial or law enforcement purposes;
 - D. for the control of diseases transferable between species listed in the Appendices; or
 - E. for diagnostic or identification purposes;
 - ii) for the issuance of pre-Convention certificates in accordance with Article VII, paragraph 2, of the Convention;
 - iii) for the issuance of certificates of captive breeding or artificial propagation in accordance with Article VII, paragraph 5, of the Convention or for the issuance of export permits or reexport certificates in accordance with Article IV of the Convention for specimens referred to in Article VII, paragraph 4; and
 - iv) in other cases judged by a Management Authority to merit the use of simplified procedures;
- b) Parties, in order to simplify procedures concerning the issuance of permits and certificates under the circumstances outlined above:
 - i) maintain a register of persons and bodies that may benefit from simplified procedures, as well as the species that they may trade under the simplified procedures;
 - ii) provide to registered persons and bodies partially completed permits and certificates that remain valid for a period of up to six months for export permits, 12 months for import permits or re-export certificates, and three years for pre-Convention certificates and certificates of captive breeding or artificial propagation; and
 - iii) authorize the registered persons or bodies to enter specific information on the face of the CITES document when the Management Authority has included in box 5, or an equivalent place, the following:

FIGURE B-10 Excerpt from CITES Conference Resolution 12.3, Permits and Certificates (page 8 of 11)

A. a list of the boxes that the registered persons or bodies are authorized to complete for each shipment; if the list includes scientific names, the Management Authority must have included an inventory of approved species on the face of the permit or certificate or in an attached annex;

- B. any special conditions; and
- C. a place for the signature of the person who completed the document;
- c) concerning trade in biological samples of the type and size specified in Annex 4 of this Resolution, where the purpose is among those specified in paragraph a) of this section, permits and certificates be accepted that were validated at the time the documents were granted, rather than at the time a shipment was exported or re-exported provided that the container bears a label, such as a Customs label, that specifies 'CITES Biological Samples' and the CITES document number; and
- d) when processing applications for the export of biological samples of the type and size and for the use specified in Annex 4 to this Resolution, Scientific Authorities develop generic non-detriment advice that would cover multiple shipments of such biological samples, taking into account the impacts of the collection of the specimens of species included in Appendix I or II to determine whether the export or import of biological samples would be detrimental to the survival of the species;

XIII. Regarding retrospective issue of permits and certificates

RECOMMENDS that:

- a) a Management Authority of an exporting or re-exporting country:
 - i) not issue CITES permits and certificates retrospectively;
 - ii) not provide exporters, re-exporters and/or consignees in importing countries with declarations about the legality of exports or re-exports of specimens having left its country without the required CITES documents; and
 - iii) not provide exporters, re-exporters and/or consignees in importing countries with declarations about the legality of permits or certificates which at the time of export, re-export or import did not meet the requirements of the Convention;
- b) a Management Authority of an importing country, or of a country of transit or transhipment, not accept permits or certificates that were issued retrospectively;
- c) exceptions from the recommendations under a) and b) above not be made with regard to Appendix-I specimens, and be made with regard to Appendix-II and -III specimens only where the Management Authorities of both the exporting (or re-exporting) and the importing countries are, after a prompt and thorough investigation in both countries and in close consultation with each other, satisfied:
 - i) that the irregularities that have occurred are not attributable to the exporter (or reexporter) or the importer; and
 - ii) that the export (or re-export) and import of the specimens concerned are otherwise in compliance with the Convention and with the relevant legislation of the countries of export (or re-export) and import; and

FIGURE B-11 Excerpt from CITES Conference Resolution 12.3, Permits and Certificates (page 9 of 11)

- d) whenever exceptions are made:
 - i) the permit or certificate clearly indicate that it is issued retrospectively; and
 - ii) the reasons for the relaxation, which should come within the purview of paragraph c), sub-paragraphs i) and ii) above, are specified on the permit or certificate and a copy sent to the Secretariat: and

XIV. Regarding acceptance and clearance of documents and security measures

RECOMMENDS that:

- a) the Parties refuse to accept permits and certificates if they have been altered (by rubbing out, scratching out, etc.), modified or crossed out, unless the alteration, modification or crossing-out has been authenticated by the stamp and signature of the authority issuing the document;
- b) whenever irregularities are suspected, the Parties exchange issued and/or accepted permits or certificates to verify their authenticity;
- c) when a security stamp is affixed to a permit or certificate, the Parties refuse the document if the security stamp is not cancelled by a signature and a stamp or seal;
- d) the Parties refuse to accept any permit or certificate that is invalid, including authentic documents that do not contain all the required information as specified in this Resolution or that contain information that brings into question the validity of the permit or certificate;
- e) the Parties refuse to accept permits and certificates that do not indicate the scientific name of the species concerned (including subspecies when appropriate), except in the case where:
 - i) the Conference of the Parties has agreed that the use of higher-taxon names is acceptable;
 - ii) the issuing Party can show it is well justified and has communicated the justification to the Secretariat;
 - iii) certain manufactured products contain pre-Convention specimens that can not be identified to the species level; or
 - iv) worked skins or pieces thereof of *Tupinambis* species that were imported before 1 August 2000 are being re-exported, in which case it is sufficient to use the indication *Tupinambis* spp.;
- f) when a Party refuses to accept a permit or certificate, it keep the original or, if this is against its national laws, it cancel the document indelibly, preferably by perforation, particularly the security stamp;
- g) when a Party refuses to accept a permit or certificate issued for export or re-export, it immediately inform the exporting or re-exporting country;
- h) when a Party is informed that a permit or certificate it has issued for export or re-export has been refused, it take measures to ensure that the specimens in question do not enter into illegal trade; and

FIGURE B-12 Excerpt from CITES Conference Resolution 12.3, Permits and Certificates (page 10 of 11)

trade authorized, it is prevent the illegal us	returned by the pe	ermittee to th	or certificate is not ne issuing Manage	used by the permitt ment Authority in or	tee for ti der to		
REPEALS the Resolutions lis	EALS the Resolutions listed hereunder: esolution Conf. 8.16 (Kyoto, 1992) – Travelling live-animal exhibitions; and						
a) Resolution Conf. 8.16 (Ky							
b) Resolution Conf. 10.2 (Re	v.) (Harare, 1997,	as amended	at Gigiri, 2000) –	Permits and certification	ates.		
		,					
	•						
			*				
			. •				
					•		
	•						

Annex 1, Information that Should Be Included in CITES Permits and Certificates

Annex 1 Information that should be included in CITES permits and certificates

- a) The full name and the logo of the Convention
- b) The complete name and address of the Management Authority issuing the permit
- c) A unique control number
- d) The complete names and addresses of the exporter and importer
- e) The scientific name of the species to which the specimens belong (or the subspecies when it is relevant in order to determine in which Appendix the taxon concerned is included) in accordance with the adopted standard nomenclature
- f) The description of the specimens, in one of the Convention's three working languages, using the nomenclature of specimens distributed by the Secretariat
- g) The numbers of the marks appearing on the specimens if they are marked or if a Resolution of the Conference of the Parties prescribes marking (specimens from ranches, subject to quotas approved by the Conference of the Parties, originating from operations which breed animals included in Appendix I in captivity for commercial purposes, etc.)
- h) The Appendix in which the species or subspecies or population is listed
- i) The source of the specimens
- j) The quantity of specimens and, if appropriate, the unit of measure used
- k) The date of issue and the date of expiry
- I) The name of the signatory and his/her handwritten signature
- m) The embossed seal or ink stamp of the Management Authority
- n) A statement that the permit, if it covers live animals, is only valid if the transport conditions comply with the CITES Guidelines for Transport of Live Animals or, in case of air transport, with the IATA Live Animals Regulations
- o) The registration number of the operation, attributed by the Secretariat, when the permit involves specimens of a species included in Appendix I that originate from an operation practising breeding in captivity or artificial propagation for commercial purposes (Article VII, paragraph 4, of the Convention), and the name of the operation when it is not the exporter
- p) The actual quantity of specimens exported, certified by the stamp or seal and signature of the authority that carried out the inspection at the time of the exportation
- q) When specimens are marked with microchip transponders, all microchip codes, together with the trade mark of the transponder manufacturer, and, where possible, the location of the microchip in the specimen

To be included in certificates of origin only

r) A statement that the specimens originate in the country that issued the certificate

FIGURE B-14 Annex 1, Information That Should Be Included in CITES Permits and Certifications

Annex 2, Standard CITES Form

CONVENTION ON INTERNATIONAL TRADE IN ENDANGERED SPECIES OF WILD FAUNA AND FLORA		PERMIT/CERTIFICATE No. EXPORT RE-EXPORT IMPORT OTHER:		Original 2. Valid until	
3.	Importer (name and address)		Exporter/re-exporter (n.	ame, address and count	(ry)
3a.	Country of import		1		
					Signature of the applicant
5.	Special conditions		6. Name, address, national	al seal/stamp and count	ry of Management Authority
	~		1 1		
	ive animals, this permit or certificate is onlowing to the Guidelines for Transport of Live		×		\
trans	sport, to the IATA Live Animals Regulation	s	1		
	Purpose of the transaction (see reverse)	5b. Security stamp no.			
		. 14		7	
7./8.	Scientific name (genus and species) and common name of animal or plant	Description of specimens, including identifying marks or numbers (age/sex if live)	10. Appendix no. and sole (see reverse)	11. Quantity (in	cluding unit) 11a. Total exported/Quota
	7./8.	9.	10	110	11a.
A	12. Country of origin * Permit no.	Date	12e Country of last Gerti	ficate no.	12b. No. of the operation ** or date of acquisition **
	7./8.	9.	10.	11.	11a.
В	12. Country of origin * Permit no.	Des	12a. Country of last Certi	ficete no. Date	12b. No. of the operation ** or date of acquisition **
	7./8.		1	11.	11a.
С	12. Country of origin * Permit no.	Oste	12a. Country of last Certi re-export	ficate no. Date	12b. No. of the operation ** or date of acquisition **
_	7./8.	9.	10.	11.5.	11a.
D	12. Country of origin * Permit no.	Date	12a. Country of last Certi re-export	ficate no. Date	12b. No. of the operation ** or date of acquisition **
:.	Country in which the specimens were tall Only for specimens of Appendix-I species	en from the wild, bred in captivity bred in captivity or artificially prop	or artificially propagated (only agated for commercial purpose	n case of re-export)	
•••	For pre-Convention specimens This permit/certificate is issued by:				
13.	This permitted threate is issued by.				
	75.				
14	Place	Date 15. Bill of Lading/Air waybill	number:	Security s	stamp, signature and official seal
14.	Export endorsement:	15. Bill of Lading/Air Waybill	municipal :		
	lock Quantity				
	B				
			Sign		Official stamp and title

FIGURE B-15 Annex 2, Standard CITES Form (front)

Instructions and explanations

(These correspond to block numbers on the form)

- Tick the square which corresponds to the type of document issued (export permit, re-export certificate, import permit or other). If the box other" has been ticked, the type of document must be indicated. The original number is a unique number allocated to each document by the Management Authority.
- For export permits and re-export certificates, the date of expiry of the document may not be more than six months after the date of issuance (one year for import permits).
- 3. Complete name and address of the importer.
- 3a. The name of the country must be written in full.
- 4. Complete name and address of the exporter/re-exporter. The name of the country must be stated. The absence of the signature of the applicant renders the permit or certificate invalid.
- Special conditions may refer to national legislation or special conditions placed on the shipment by the issuing Management Authority. This block can also be used to justify the omission of certain information.
- 5a. The following codes should be used: T for commercial, Z for zoos, G for botanical gardens, Q for circuses and travelling exhibitions, S for scientific purposes, H for hunting trophies, P for personal, M for medical, E for education, N for reintroduction or introduction into the wild, and B for breeding in captivity or artificial propagation, L for law enforcement / judicial / forensic.
- 5b. Indicate the number of the security stamp affixed in block 13.
- 6. The name, address and country of the issuing Management Authority should already be prints on the form.
- 7-8. Indicate the scientific name (genus and species, where appropriate subspecies) of the an Appendices or the reference lists approved by the Conference of the Parties, and the common of the Parties. nal or plant as it appears in the Convention nimal or plant as known in the ame of t country issuing the permit.
- Describe, as precisely as possible, the specimens entering trade (live animals, skins, flanks, wal specimen is marked (tags, identifying marks, rings, etc.), whether or not this is required by a Resolution of the Conference in a ranching operation, specimens subject to quotas approved by the Conference of the Parties, specimens the Parties os of Appendix-I species bred in The sex and age of the is should be recorded, if captivity for commercial purposes, etc.), indicate the number and type of
- 10. Enter the number of the Appendix of the Convention (I, II or III) in what

Use the following codes to indicate the source:

- W . Specimens taken from the wild
- Specimens originating from a ranching operation
- endix-I plants artificially propagated for commercial purposes, D Appendix-I animals bred in captivity for commercial purpo is of Article VII, paragraph 4, of the Convention as well as parts and derivatives thereof, exporte der the i
- on Conf. 11.11, paragraph a), as well as parts and derivatives Plants that are artificially propagated in accorda ith Res pecimens of species included in Appendix I that have been thereof, exported under the provisions of Articl ragraph cies included in Appendices II and III) propagated artificially for non-commen
- Animals bred in captivity in accordance 0.16 (Rev.), as well as parts and derivatives thereof, exported under included in Appendix I that have been bred in captivity for nonthe provisions of Article VII, paragraph 5 (sp commercial purposes and spe s II and III) imens of speci
- Animals born in captivity subsequent a do not fulfil the definition of 'bred in captivity' in Resolution Conf. 10.16 (Rev.), as well as derivative
- Source unknown (must be justif
- Confiscated or seized specimens
- Pre-Conventig (may be used with source c
- m to the most recent version of the Guidelines for the preparation and submission of annual 11. The quantity and units indicated should co
- in the current calendar year (including those covered by the present permit) and the erned (for example 500/1000). This should be done for the national quotas as well as for those for the species co current annual quota determined by the Conference of the Par
- 12. The country of origin is the country in hich the specimens were taken from the wild, bred in captivity or artificially propagated. Indicate of the exporting country and the date of issuance. If all or part of the information is not known, this the number of the permit oncertificate s block must only be completed in case of re-exports. should be justified in block 5.
- 12a. The country of last re-export is the country from which the specimens were re-exported before entering the country in which the present document is issued. Enter the number of the re-export certificate of the country of last re-export and its date of issuance. If all or part of the information is not known, this should be justified in block 5. This block must only be completed in case of re-export of specimens previously re-exported.
- 12b. The "No. of the operation" is the number of the registered captive-breeding or artificial propagation operation. The "date of acquisition" is defined in Resolution Conf. 5.11 and is required only for pre-Convention specimens.
- 13. To be completed by the official who issues the permit. The name of the official must be written in full. The security stamp must be affixed in this block and must be cancelled by the signature of the issuing official and a stamp or seal. The seal, signature and security-stamp number should be clearly legible.
- 14. To be completed by the official who inspects the shipment at the time of export or re-export. Enter the quantities of specimens actually exported or re-exported. Strike out the unused blocks.
- 15. Enter the number of the bill of lading or air way-bill if the method of transport used requires the use of such a document.

The document must be written in one of the three working languages of the Convention (English, Spanish or French) or must include a full translation into one of these three languages. Exported and re-exported specimens should not appear on the same document unless it is clearly indicated which specimens are being exported and which re-exported.

AFTER USE THIS DOCUMENT MUST BE RETURNED TO A MANAGEMENT AUTHORITY OF THE IMPORTING COUNTRY.

FIGURE B-16 Annex 2, Standard CITES Form (back)



Appendix C

Conversion Formulas

Contents

Conversion Formulas for Timber and Timber Products
Board Feet of Lumber to Cubic Meters page C-1
Cubic Feet of Lumber to Cubic Meters page C-2
Conversion Formulas for Veneer page C-2
Square Feet of Veneer to Square Meters page C-2
Square Meters of Veneer to Cubic Meters page C-3
Cubic Feet of Veneer to Cubic Meters page C-3
Conversion Formula for Dowel Rods page C-4
Volume of a Cylinder in Inches to Cubic Meters page C-4

Conversion Formulas for Timber and Timber Products

Use the following formulas to assist you with verifying that the quantity recorded on the CITES Permit or Certificate matches the quantity invoiced on the accompanying shipping documents.

These conversions should also be made by the importer or exporter so that the total quantity of CITES regulated material recorded on the shipping documents is expressed in the same unit of measurement found on the CITES Permit or Certificate.

Board Feet of Lumber to Cubic Meters

There are 424 board feet per cubic meter. To convert board feet of lumber to cubic meters, divide the board feet of lumber by 424 board feet. See the equation in **Figure C-1** below.

<u>Total board feet of lumber</u> = cubic meters of lumber 424 board feet

FIGURE C-1 Formula to Convert Board Feet of Lumber to Cubic Meters

Some countries may express board feet in pie tablares (PT.). Since 1 PT. is equal to one board foot, change the total PT to total board feet of lumber, then continue using the formula in **Figure C-1** above to convert to cubic meters of lumber.

EXAMPLE

A shipment of 1000 board feet of lumber arrives at your port. Use the following calculation to convert this shipment to cubic meters of lumber:

 $\frac{\text{(1000 board feet of lumber)}}{\text{(424 board feet)}} = 2.36 \text{ cubic meters of lumber}$

Cubic Feet of Lumber to Cubic Meters

The conversion of cubic feet of lumber to cubic meters may be difficult because the formula depends upon the multiplication of the number of square meters and the thickness of wood, which could be variable. In this case, the CPB Agriculture Specialist, PPQ Plant Health Safeguarding Specialist, or PPQ Export Certification Specialist should have the permittee perform the conversion and then have the permittee supply the CPB Agriculture Specialist, PPQ Plant Health Safeguarding Specialist, or PPQ Export Certification Specialist with a copy of calculations. See **Figure C-2** for the conversion formula.

Cubic feet of lumber = (lumber length in feet) x (lumber width in feet) and (lumber thickness in feet) = (lumber thickness in inches/12)

FIGURE C-2 Formula to Convert Cubic Feet of Lumber to Cubic Meters

EXAMPLE

A shipment of 10,000 square feet of lumber approximately 1 inch thick arrives at your port. Use the following calculation to convert this shipment to cubic meters:

 $(10.000 \text{ square feet of lumber}) \times 1 \times (0.02832) = 23.6 \text{ cubic meters}$

Conversion Formulas for Veneer

Square Feet of Veneer to Square Meters

Use the formula below to convert square feet of veneer to square meters.

Where: (square feet of veneer) = (length of veneer in feet) x (width of veneer in feet) (square feet of veneer) x (0.0929) = square meters of veneer

FIGURE C-3 Formula to Convert Square Feet of Veneer to Square Meters

EXAMPLE

A shipment of 25,000 square feet of veneer arrives at your port. Use the following calculation to convert this shipment to square meters:

(25,000 square feet of veneer) x (0.0929) = 2322.5 square meters

Square Meters of Veneer to Cubic Meters

Use the formula in **Figure C-4** to convert square meters of veneer to cubic meters.

(Square meters of veneer) x (Veneer thickness in meters) = Cubic meters of veneer

FIGURE C-4 Formula to Convert Square Meters of Veneer to Cubic Meters



Where: (square meters of Veneer) = (length of veneer in meters) x (width of veneer in meters)

veneer thickness in meters= (veneer thickness in millimeters) /1000

This conversion formula depends on the multiplication of the number of square meters and the thickness of wood, which could be variable. In this case, have the permittee perform the conversion and provide you with a copy of the calculations.

EXAMPLE

A shipment of 25,000 square meters of veneer 0.6 millimeters thick arrives at your port. Use the following calculation would convert this shipment to cubic meters:

(25,000 square meters of veneer) x (0.6) meter = 15 cubic meters of veneer 1000

Cubic Feet of Veneer to Cubic Meters

To convert cubic feet of veneer to cubic meters, use the formula in **Figure C-5**.

(cubic feet of veneer) x (veneer thickness in feet) x (0.02832) = cubic meters of veneer

FIGURE C-5 Formula to Convert Cubic Feet of Veneer to Cubic Meters



Where: (cubic feet of veneer) = (length of veneer in feet) x (width of veneer in feet) and veneer thickness in feet = (veneer thickness in a fraction of an inch)/12

This conversion formula depends on the multiplication of the number of cubic feet and the thickness of wood, which could be variable. In this case, have the permittee perform the conversion and provide you with a copy of the calculations.

EXAMPLE

A shipment of 25,000 square meters of veneer 1/16 of an inch thick arrives at your port. Use the following calculation to convert this shipment to cubic meters.

 $(25,000 \text{ square meters of veneer}) \times ((1/16)) =$

12

130.21 square feet x 0.2832 = 3.687 cubic meters

Conversion Formula for Dowel Rods

Volume of a Cylinder in Inches to Cubic Meters To convert cubic inches of dowel to cubic meters, use the formula in Figure C-6.

(Cubic inches of dowel) x (.0000164) = cubic meters of dowel

FIGURE C-6 Formula to Convert Volume of a Cylinder in Inches to Cubic Meters



Where volume of cylinder in cubic inches =

 π (3.14) x (radius of dowel in inches)² x (length of dowel in inches) x (total number of dowels)

EXAMPLE A shipment of containing 100,000 ramin dowels (each measure 1/4 inch in diameter by 16 inches in length) arrives at your port. Use the following formula to convert this shipment to cubic meters:

> Radius = 1/2 diameter $R = 1/4 = .25 \times 1/2 = .125$

(3.14) x $(.125)^2$ x 16 inches x 100,000 = 78,500 cubic inches of dowel

 $(78,500 \text{ cubic inches of dowel}) \times (.0000164) = 1.287 \text{ cubic meters of dowel}$



Appendix D

CITES Documents

Contents

Introduction page D-2 FWS Form 3-201A CITES Other Certificate (Pre-Convention) page D-3 FWS Cover Letter to CITES Re-export Certificate Permittee page D-4 FWS Form 3-201A, CITES Re-export Certificate page D-5 FWS CITES Special Permit Condition page D-6 Information That Should Be Included in CITES Permits and Certificates page D-7 Standard CITES Form page D-8 Argentina CITES Permit/Certificate for Export/Re-export page D-10 Barbados CITES Permit/Certificate for Export/Re-export/Import/Other page D-11 Belize CITES Permit/Certificate for Export/Re-export/Import/Other page D-12 Bolivia CITES Permit for Export/Re-export page D-13 Brazil CITES Permit for Import/Export/Re-export/Other page D-14 Cameroun CITES Permit/Certificate for Export/Re-export/Import page D-15 Canada Export Permit page D-16 Central African Republique CITES Permit for Export/Re-export/Import page D-17 Chile CITES Permit for Export/Re-export/Import page D-18 China CITES Permit/Certificate for Export/Re-export/Import/Other page D-19 Colombia CITES Permit/Certificate for Export/Re-export/Import/Other page D-20 Congo CITES Permit for Export/Import page D-21 Congo CITES Permit/Certificate for Export/Re-export/Import/Other page D-22 Costa Rica CITES Permit for Export/Re-export page D-23 Cote d'Ivoire CITES Permit/Certificate for Export/Re-export/Import/Other page D-24 Cuba CITES Permit for Export/Re-export/Import page D-25 Ecuador CITES Permit for Export/Re-export/Import page D-26 El Salvador CITES Permit for Export/Re-export/Import page D-27 European Community CITES Export Permit page D-28 France European Community CITES Permit/Certificate for Import/Export/ Re-export page D-29 Germany European Community CITES Permit/Certificate for Import/Export/ Re-export page D-30 Ghana CITES Permit/Certificate for Export/Re-export/Import/Other page D-31 Guatemala CITES Permit for Export/Re-export/Import page D-32 Guyana CITES Permit/Certificate for Export/Re-export/Import/Other page D-33 Honduras CITES Permit/Certificate for Export/Re-export/Import/Other page D-34 Indonesia CITES Permit for Export/Import/Re-export/Other page D-35 Italy European Community CITES Permit/Certificate for Import/Export/ Re-export page D-36 Japan CITES Permit for Export page D-37 Malaysia CITES Permit/Certificate for Export/Re-export/Import/Other page D-38 Malaysia CITES Permit/Certificate for Export/Re-export/Import/Other page D-39 Mexico CITES Permit/Certificate for Import/Export/Re-export/Other page D-40 Nepal CITES Permit/Certificate for Export/Re-export/Other page D-41 Nicaragua CITES Permit for Export/Re-export/Import page D-42 Panama CITES Permit for Export/Re-export/Import page D-43 Paraguay CITES Permit/Certificate for Export/Re-export/Import/Other page D-44

Peru CITES Permit/Certificate for Export/Re-export/Import/Other United States CITES Permit/Certificate for Export/Re-export/Other United States CITES Permit/Certificate for Export/Re-export/Other United States CITES Permit/Certificate for Export/Re-export/Other United States CITES Permit for Export/Re-export Page D-48

Introduction

This appendix provides an example of a standard CITES permit, examples of USFWS-issued CITES certificates, and examples of selected CITES permits and certificates from countries you will most likely encounter. These examples are intended to assist the CPB Agriculture Specialist, PPQ Plant Health Safeguarding Specialist, or PPQ Export Certification Specialist with verifying the documents presented to them are authentic.

FWS Form 3-201A CITES Other Certificate (Pre-Convention)

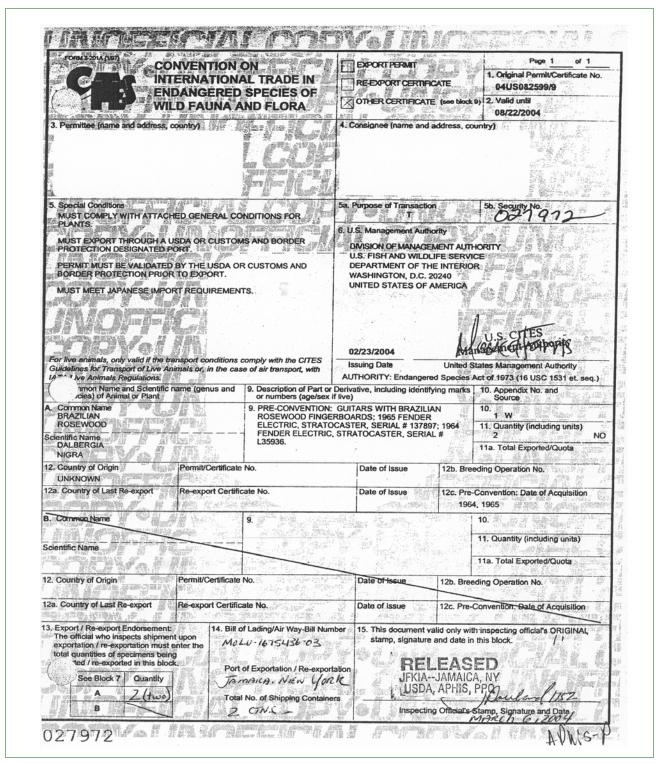


FIGURE D-1 Example of FWS CITES Other Certificate (Pre-Convention) (printed on security paper)



United States Department of the Interior

FISH AND WILDLIFE SERVICE Washington, D.C. 20240

Dear Bigleaf Mahogany re-export permittee:

Enclosed is your U.S. CITES re-export certificate. <u>Please be sure to read the permit conditions and use the re-export certificate correctly, as follows:</u>

- Make a copy of the U.S. re-export certificate.
- On the U.S. re-export certificate copy, complete:
 - Block 4: Write in the name and address of the Consignee on the copy.
 - Block 5: Write the shipment number. Each shipment must have a unique number in this blank.
 - Block 11: Write in the quantity (must be in cubic meters) being re-exported.
 - Block 12: Write in the name of the Country from whom you imported the lumber (ex. Bolivia, Peru, etc.); write in the Country of origin CITES permit or certificate number and the date the country of origin permit or certificate was issued. This must be the CITES permit or certificate that the lumber was imported under.

Note:List only <u>one</u> Country of origin CITES document on <u>each copy</u> of the U.S. re-export certificate. You can have multiple re-export certificates validated for a shipment. You must list the exact Country of Origin CITES document under which material was imported on the re-export certificate.

- Attach a copy of the Country of origin CITES permit or certificate of origin to the U.S. CITES
 re-export certificate. Please note the country of origin CITES document should have been
 stamped USDA/APHIS/PPQ "Inspected and Released". If you are concerned about the
 Consignee seeing the name of your supplier on the attached Country of origin CITES document
 you may redact (black out) their name and address on the copy.
- Make an additional copy of the completed U.S. re-export certificate, with the attached country of
 origin CITES document, that will be mailed to our office by the USDA/APHIS/PPQ Inspecting
 official. You may also want to make a copy for your records.
- Have the U.S. re-export certificate copies validated by a USDA/APHIS/PPQ Inspecting official: one to accompany the shipment and one to be mailed to our office.
- Your U.S. re-export is only valid for a 6 month period (see block 2 for the expiration date of your certificate). Your re-export certificate must be valid for you to re-export bigleaf mahogany lumber. A renewal application may be obtained from http://forms.fws.gov, form 3-200-52.
 Please allow 30 days for the processing of the renewal.

If you have questions, contact Amy Brisendine, at the Division of Management Authority, 4401 North Fairfax Drive, Room 700, Arlington, Virginia 22203, (703-358-2441).

FIGURE D-2 Example of FWS Re-export Certificate Cover Letter to Permittee

FWS Form 3-201A, CITES Re-export Certificate

FOR	RM 3-201A (1/87)	INTE END	DANGER	ONA RED	ON LL TRADE IN SPECIES OF ND FLORA	⊠'	EXPORT PERMIT RE-EXPORT CERTIFIC OTHER CERTIFICATE		
3. Рет	mittee (name and					4. Cc	nsignee (name and a	address, cou	08/22/2004 intry)
•		ITH ATTACH	IED GENERA	L PERM	IIT CONDITIONS FOR	5a. P	urpose of Transaction T	n	50 Security No.
THIS	PLANTS. MUST EXPORT TH CERTIFICATE MAY RETAIN ORIGINAL. PERMITTEE MUST A. ON CERTIFICAT. (COUNTRY OF ORI B. ATTACH A COP INTO THE U.S.; C. LIST SHIPMENT D. HAVE COMPLE: VALIDATED BY TH QUANTITY IN BLOC AMENOS AND REP	ROUGH A U / BE COPIED E COPY, CO IGIN, PERMIT Y OF THE CI # TED COPY C E USDA PRI CK 11 MUST LACES 03US	JSDA DESIGN D FOR MULTII DMPLETE BLC ITM, DATE OF ITMS DOCUM ; AND OF U.S. RE-E9 OR TO EACH BE REPORTI S812188/9 ISS	NATED I PLE SH DCKS 4, ISSUE) MENT US XPORT I SHIPM ED IN C SUED 9	PORT. IPMENTS; PERMITTEE TO 11 (QUANTITY), AND 12 SED TO IMPORT WOOD CERTIFICATE ENT. UBIC METERS (M3). 128/03.	DI U. DI W. UI	S. Management Author VISION OF MANAGE S. FISH AND WILD EPARTMENT OF TH ASHINGTON, D.C. 2 NITED STATES OF A	MENT AUTH IFE SERVICE INTERIOR 0240	Æ
					omply with the CITES	les	uino Date	I Inited St	tates Management Authority
Guideli IATA L	lines for Transport Live Animals Regu ommon Name and	of Live Anial lations. Scientific n	imals or, in ti	he cas	e of air transport, with 9. Description of Part o	AU1		d Species A	tates Management Authority act of 1973 (16 USC 1531 et. seq. 10. Appendix No. and
A. Com HOL LIGN Scientific	lines for Transport Live Animals Regu- perior Name and secies) of Animal of monon Name LYWOOD NUM VITAE IC Name	of Live Anial lations. Scientific n	imals or, in ti	he cas	e of air transport, with	AU1 r Deriva if live)	HORITY: Endangere tive, including identify	d Species A	act of 1973 (16 USC 1531 et. seq 10. Appendix No. and Source 10. 2 W 11. Quantity (including units)
A. Com HOL LIGN Scientific GUA	lines for Transport Live Animals Regu- ommon Name and secies) of Animal o nemon Name LYWOOD NUM VITAE	of Live Anial lations. Scientific n	Permit/Cer	tificate	9. Description of Part o or numbers (age/sex 9. RE-EXPORT: DIME. No.	AU1 r Deriva if live)	HORITY: Endangere tive, including identification including identification. LUMBER.	d Species A	act of 1973 (16 USC 1531 et. seq 10. Appendix No. and Source 10. 2 W 11. Quantity (including units)
A. Com HOL LIGN Scientific SAN	lines for Transport Live Animals Regu pommon Name and pecies) of Animal o mmon Name LYWOOD NUM VITAE LIC Name AIACUM ICTUM	of Live Ani lations. Scientific nor Plant	Permit/Cer	and tificate	9. Description of Part of or numbers (age/sex 9. RE-EXPORT: DIME. No.	AU1 r Deriva if live)	HORITY: Endangere tive, including identif LUMBER.	d Species A	10. Appendix No. and Source 10. 2 W 11. Quantity (including units) 11a. Total Exported/Quota
A. Com HOL LIGH Scientific GUA SAN 12. Cour B. Com BIGL MAH Scientific	lines for Transport Live Animals Regu ommon Name and ecies) of Animal o ommon Name	of Live Ani lations. Scientific nor Plant	Permit/Cer	and tificate	9. Description of Part of or numbers (age/sex 9. RE-EXPORT: DIME. No.	AUT r Deriva if live) NSION	HORITY: Endangere tive, including identify LUMBER. Date of Issue O[[15]2004 Date of Issue	d Species A ring marks 12b. Bree 12c. Pre-6	act of 1973 (16 USC 1531 et. seq 10. Appendix No. and Source 10. 2 W 11. Quantity (including units) 5/1 11a. Total Exported/Quota ding Operation No. Convention: Date of Acquisition 10. 2 W 11. Quantity (including units)
A. Com HOL LIGh Scientific GUA Scientific GUA 12. Cour MI 12. Cour SUB BLA BLA BLA BLA BLA BLA BLA BLA BLA BL	lines for Transport Live Animals Regu pommon Name and ecies) of Animal o amon Name LYWOOD NUM VITAE LIC Name ALACUM LICTUM LICTU	of Live Ani lations. Scientific nor Plant	Permit/Cer	tificate	9. Description of Part or or numbers (age/sex 9. RE-EXPORT: DIME	AUT r Deriva if live) NSION	HORITY: Endangere tive, including identify the including identification including	d Species A ring marks	nct of 1973 (16 USC 1531 et. seq 10. Appendix No. and Source 10. 2 W 11. Quantity (including units) 11a. Total Exported/Quota Iding Operation No. Convention: Date of Acquisition 10. 2 W 11. Quantity (including units)
A. Communication of the control of t	ines for Transport Live Animals Required process of Animal of Anim	of Live Anialations. Scientific nor Plant	Permit/Cer AO Re-export	tificate	9. Description of Part or or numbers (age/sex 9. RE-EXPORT: DIME. No. 9. RE-EXPORT: DIME. 9. RE-EXPORT: DIME.	AUT r Deriva if live) NSION	HORITY: Endangere tive, including identify LUMBER. Date of Issue OI IS ZOOY Date of Issue	12b. Bree	act of 1973 (16 USC 1531 et. seq. 10. Appendix No. and Source 10. 2 W 11. Quantity (including units) 11a. Total Exported/Quota 10. 2 W 11a. Total Exported/Quota
A. Commercial Commerci	ines for Transport Live Animals Regu mommon Name and ecies) of Animal o mon Name LYWOOD NUM VITAE IC Name AIACUM INTUM INTY OF Origin EXI CO unitry of Last Re-e unon Name LEAF HOGANY C Name ETENIA CROPHYLLA Intry of Origin	of Live Anialations. Scientific nor Plant xport xport torsement: ts shipment timens being	Permit/Cer Re-export (Re-export (t upon enter the g	tificate 4.32 Certific	9. Description of Part or or numbers (age/sex 9. RE-EXPORT: DIME. No. 9. RE-EXPORT: DIME. 9. RE-EXPORT: DIME.	AUT Deriva if live) NSION I	THORITY: Endangere tive, including identify the including identification including	12b. Breed 12c. Pre-Calid only with and date in	act of 1973 (16 USC 1531 et. seq 10. Appendix No. and Source 10. 2 W 11. Quantity (including units) 4 J 11a. Total Exported/Quota In Quantity (including units) 2 W 11. Quantity (including units) 10. 2 W 11. Quantity (including units) 12 W 13. Total Exported/Quota In Including Operation No. Convention: Date of Acquisition In inspecting official's ORIGINAL
A. Commercial Commerci	ines for Transport Live Animals Regul morning Name and ecies) of Animal o mon Name LYWOOD NUM VITAE IC Name AIACUM INTO Origin LEX/CO unitry of Origin LEX/CO unitry of Last Re-e mon Name LEAF IOGANY C Name ETENIA CROPHYLLA ntry of Origin DEX/U unitry of Last Re-e craft / Re-export End official who inspec retation / re-export quantitre of speci reted / re-exported See Block 7	of Live Anialations. Scientific nor Plant xport xport torsement: ts shipment timens being	Permit/Cer Re-export (Re-export (t upon enter the g	tificate 4.6 7 Certificate 4.8 Bill o	9. Description of Part of or numbers (age/sex 9. RE-EXPORT: DIME) No. 75 ate No. 9. RE-EXPORT: DIME! No. 1476 3 2157-0	NSION I	Date of Issue OI 15 27 2004 Date of Issue OI 27 2004 Date of Issue	12b. Breed 12c. Pre-Calid only with and date in	act of 1973 (16 USC 1531 et. seq 10. Appendix No. and Source 10. 2 W 11. Quantity (including units) 4 J 11a. Total Exported/Quota In Quantity (including units) 2 W 11. Quantity (including units) 10. 2 W 11. Quantity (including units) 12 W 13. Total Exported/Quota In Including Operation No. Convention: Date of Acquisition In inspecting official's ORIGINAL

FIGURE D-3 Example of USFWS Form 3-201A, CITES Re-export Certificate (with Special Conditions)

FWS CITES Special Permit Condition



United States Department of the Interior

FISH AND WILDLIFE SERVICE Washington, D.C. 20240

PRT-032756

SPECIAL PERMIT CONDITION

BRAVO International Hardwoods

- 1. Permittee must attach copies of the Country of origin CITES permit or certificate, under which the lumber was imported, to the copy of U.S. CITES re-export certificate. The copies of the Country of origin CITES document should have the USDA-APHIS-PPQ Inspected & Released stamp. To protect proprietary business information, the permittee may redact the supplier's name and address on the Country of origin document copy which is attached to the U.S. re-export certificate accompanying the shipment.
- A copy of the Country of origin CITES document, with the USDA-APHIS-PPQ Inspected & Released stamp,
 must also be attached to the copy of the U.S. re-export certificate that is mailed to the Division of
 Management Authority by the inspecting official.
- 3. List only one Country of origin CITES document on each copy of the U.S. re-export certificate and attach the corresponding copy of the Country of origin CITES document.
- 4. On the U.S. re-export certificate copy, complete:
 - Block 4: Write in the name and address of the Consignee on the copy.
 - Block 5: Write the shipment number. Each shipment must have a unique number in this
 - Block 11: Write in the quantity (must be in cubic meters) being re-exported.
 - Blocks 12: Write in the name of the Country from whom you imported the lumber (ex. Bolivia, Brazil, etc.); write in the Country of origin CITES permit or certificate number and the date the country of origin permit or certificate was issued. This must be the CITES permit or certificate that the lumber was imported under.

DATE	BRANCH OF PERMITS
	U.S. MANAGEMENT AUTHORITY

FIGURE D-4 Example of FWS CITES Special Permit Condition

Information That Should Be Included in CITES Permits and Certificates

Information that should be included in CITES permits and certificates is listed in **Figure D-5** below. For further information in regards to Conference Resolution 12.3, see **Conference Resolution 12.3**, **Permits and Certificates on page B-4**.

Annex 1

Information that should be included in CITES permits and certificates

- a) The full name and the logo of the Convention
- b) The complete name and address of the Management Authority issuing the permit
- c) A unique control number
- d) The complete names and addresses of the exporter and importer
- e) The scientific name of the species to which the specimens belong (or the subspecies when it is relevant in order to determine in which Appendix the taxon concerned is included) in accordance with the adopted standard nomenclature
- f) The description of the specimens, in one of the Convention's three working languages, using the nomenclature of specimens distributed by the Secretariat
- g) The numbers of the marks appearing on the specimens if they are marked or if a Resolution of the Conference of the Parties prescribes marking (specimens from ranches, subject to quotas approved by the Conference of the Parties, originating from operations which breed animals included in Appendix I in captivity for commercial purposes, etc.)
- h) The Appendix in which the species or subspecies or population is listed
- i) The source of the specimens
- j) The quantity of specimens and, if appropriate, the unit of measure used
- k) The date of issue and the date of expiry
- I) The name of the signatory and his/her handwritten signature
- m) The embossed seal or ink stamp of the Management Authority
- n) A statement that the permit, if it covers live animals, is only valid if the transport conditions comply with the CITES Guidelines for Transport of Live Animals or, in case of air transport, with the IATA Live Animals Regulations
- o) The registration number of the operation, attributed by the Secretariat, when the permit involves specimens of a species included in Appendix I that originate from an operation practising breeding in captivity or artificial propagation for commercial purposes (Article VII, paragraph 4, of the Convention), and the name of the operation when it is not the exporter
- p) The actual quantity of specimens exported, certified by the stamp or seal and signature of the authority that carried out the inspection at the time of the exportation
- q) When specimens are marked with microchip transponders, all microchip codes, together with the trade mark of the transponder manufacturer, and, where possible, the location of the microchip in the specimen

To be included in certificates of origin only

r) A statement that the specimens originate in the country that issued the certificate

FIGURE D-5 Information That Should be Included in CITES Permits and Certificates (Annex 1 to Conference Resolution 12.3)

Standard CITES Form

The location of blocks in the Standard CITES form may be in different locations depending on the country issuing the form.

	CONVENT	ION ON	PERMIT/CERTIFIC	ATE No.		Original
	ENDANGE	TIONAL TRADE IN TRED SPECIES OF TINA AND FLORA	EXPORT RE-EXPORT IMPORT OTHER:		2	. Valid until
3. Ir	mporter (name and address)		4. Exporter/re-exporte	er (name, address	and country)	
3a. C	Country of import				_	Signature of the applicant
5. S	Special conditions		6. Name, address, na	tional seal/stamp	and country of Ma	
	-					•
For liv	e animals, this permit or certificate is or	nly valid if the transport conditions				
confor	rm to the Guidelines for Transport of Livery, to the IATA Live Animals Regulation	ve Animals or, in the case of air				A .
	Purpose of the transaction see reverse)	5b. Security stamp no.			K	
		100	A	-		
7./8. S	Scientific name (genus and species) and common name of animal or plant	Description of specimens, including identifying marks or numbers (age/sex if live)	10. Appendix no. and (see reverse)	11. O	uantity (including	unit) 11a. Total exported/Quota
	7./8.	9.	10	. 11		11a.
A	12. Country of origin • Permit no.	Date	124 Country of last of	ertificate no.		12b. No. of the operation ** or date of acquisition **
	7./8.	9.	10.	11.		11a.
В	12. Country of origin * Permit no.	Day	12a. Country of last re-export	Pertificate no.	Date	12b. No. of the operation ** or date of acquisition **
	7./8.		10	11.		11a. ·
С	12. Country of origin * Permit no.		12a. Country of last C re-export	Certificate no.	Date	12b. No. of the operation ** or date of acquisition **
	7./8.	9.	10.	11.5		11a.
D	12. Country of origin * Permit no.	Date	12a. Country of last of re-export	Certificate no.	Date	12b. No. of the operation ** or date of acquisition **
:. 8	Country in which the specimens were to Only for specimens of Appendix-I special	aken from the wild, bred in captivity es bred in captivity or artificially propi	or artificially propagated (o agated for commercial pur	only in case of re-e	xport)	
6	For pre-Convention specimens This permit/certificate is issued by:					
	,,,,,,,,,,,,,,,,,,,,,,,,,,,,,,,,,,,,,,,					
	75.					
· -	Place	Date	_		Security stamp =	ignature and official seal
14. E	Export endorsement:	15. Bill of Lading/Air waybill	number:		Suburity starry, 5	grande end official 300
- Bi-	ock Quantity					
Blo	Quantity					

FIGURE D-6 Example of Standard CITES Form (front) (Annex 2, Conference Resolution 12.3)

Instructions and explanations

(These correspond to block numbers on the form)

- Tick the square which corresponds to the type of document issued (export permit, re-export certificate, import permit or other). If the box "other" has been ticked, the type of document must be indicated. The original number is a unique number allocated to each document by the Management Authority.
- For export permits and re-export certificates, the date of expiry of the document may not be more than six months after the date of issuance (one year for import permits).
- Complete name and address of the importer.
- 3a. The name of the country must be written in full.
- 4. Complete name and address of the exporter/re-exporter. The name of the country must be stated. The absence of the signature of the applicant renders the permit or certificate invalid.
- Special conditions may refer to national legislation or special conditions placed on the shipment by the issuing Management Authority. This block can also be used to justify the omission of certain information.
- 5a. The following codes should be used: T for commercial, Z for zoos, G for botanical gardens, Q for circuses and travelling exhibitions, S for scientific purposes, H for hunting trophies, P for personal, M for medical, E for education, N for reintroduction or introduction into the wild, and B for breeding in captivity or artificial propagation, L for law enforcement / judicial / forensic.
- 5b. Indicate the number of the security stamp affixed in block 13.
- 6. The name, address and country of the issuing Management Authority should already be printed on the form.
- 7-8. Indicate the scientific name (genus and species, where appropriate subspecies) of the animal or plant as it appears in the Convention Appendices or the reference lists approved by the Conference of the Parties, and the common name of the animal or plant as known in the country issuing the permit.
- 9. Describe, as precisely as possible, the specimens entering trade (live animals, skins, flanks, wallets, shoes, etc.). If a specimen is marked (tags, identifying marks, rings, etc.), whether or not this is required by a Resolution of the Conference of the Parties (specimens originating in a ranching operation, specimens subject to quotas approved by the Conference of the Parties, specimens of Appendix-I species bred in captivity for commercial purposes, etc.), indicate the number and type of mark. The sex and age of the live animals should be recorded, if possible.
- 10. Enter the number of the Appendix of the Convention (I, II or III) in which the species is listed

Use the following codes to indicate the source:

- W . Specimens taken from the wild
- R Specimens originating from a ranching operation
- D Appendix-I animals bred in captivity for commercial purposes and Appendix-I plants artificially propagated for commercial purposes, as well as parts and derivatives thereof, exported under the provisions of Article VII, paragraph 4, of the Convention
- A Plants that are artificially propagated in accordance with Resolution Conf. 11.11, paragraph a), as well as parts and derivatives thereof, exported under the provisions of Article VII, paragraph 5 (specimens of species included in Appendix I that have been propagated artificially for non-commercial purposes and specimens of species included in Appendices II and III)
- Animals bred in captivity in accordance with Resolution Cont. 10.16 (Rev.), as well as parts and derivatives thereof, exported under the provisions of Article VII, paragraph 5 (specimens of species included in Appendix I that have been bred in captivity for non-commercial purposes and specimens of species included in Appendices II and III)
- F Animals born in captivity (£1 or subsequent generations) that do not fulfil the definition of 'bred in captivity' in Resolution Conf. 10.16 (Rev.), as well as parts and derivatives thereof
- U Source unknown (must be justified)
- I Confiscated or seized specimens
- O Pre-Convention (may be used with other source codes
- 11. The quantity and units indicated should conform to the most recent version of the Guidelines for the preparation and submission of annual reports.
- 11a. Indicate the total number of specimens exported in the current calendar year (including those covered by the present permit) and the current annual quota for the species concerned (for example 500/1000). This should be done for the national quotas as well as for those determined by the Conference of the Parties.
- 12. The country of origin is the country in which the specimens were taken from the wild, bred in captivity or artificially propagated. Indicate the number of the permit or certificate of the exporting country and the date of issuance. If all or part of the information is not known, this should be justified in block 5. This block must only be completed in case of re-exports.
- 12a. The country of last re-export is the country from which the specimens were re-exported before entering the country in which the present document is issued. Enter the number of the re-export certificate of the country of last re-export and its date of issuance. If all or part of the information is not known, this should be justified in block 5. This block must only be completed in case of re-export of specimens previously re-exported.
- 12b. The "No. of the operation" is the number of the registered captive-breeding or artificial propagation operation. The "date of acquisition" is defined in Resolution Conf. 5.11 and is required only for pre-Convention specimens.
- 13. To be completed by the official who issues the permit. The name of the official must be written in full. The security stamp must be affixed in this block and must be cancelled by the signature of the issuing official and a stamp or seal. The seal, signature and security-stamp number should be clearly legible.
- 14. To be completed by the official who inspects the shipment at the time of export or re-export. Enter the quantities of specimens actually exported or re-exported. Strike out the unused blocks.
- 15. Enter the number of the bill of lading or air way-bill if the method of transport used requires the use of such a document.

The document must be written in one of the three working languages of the Convention (English, Spanish or French) or must include a full translation into one of these three languages. Exported and re-exported specimens should not appear on the same document unless it is clearly indicated which specimens are being exported and which re-exported.

AFTER USE THIS DOCUMENT MUST BE RETURNED TO A MANAGEMENT AUTHORITY OF THE IMPORTING COUNTRY.

FIGURE D-7 Example of Standard CITES Form (back) Annex 2 (to Conference Resolution 12.3)

Argentina CITES Permit/Certificate for Export/Re-export

		CONVENCION SOUR DE ESPECIES AMENAZA CONVENTION E ENDANGEREO SPEC	EY 22344 E EL COMERCIO INTERNACIONAL DAS DE FAUNA Y FLORA SILVESTRE: IN INTERNATIONAL TRADE IN JES OF WILD FAUNA AND FLORA		PERMISO ORIGINAL ORIGINAL PERMIT Nº 000071
MINISTERIO DE AGRICULTU: DIRECCIOR NACIONAL DE FA REPUBLICA ARC	IDDA SILVESTRE	C	ITES	2. VALIDO HASTA EL	
2. DESTINATARIO (NOMBRE Conseguer (nome and address	Y DIRECCION, PAI	is)	4. TITULAR (NOMBRE Y DIRE) Consigner (name and addrsss, a	CCION, PAIS)	
\$ CONDICIONES ESPECIALE: Special conditions	•		B. NOMBRE, DIRECCION, SELU- ADMINISTRATIVA Name, address, med/astronal sta DIRECCION NAC PASEO CC 1063 BUENC	CIONAL DE FAU DLON 922 -	INA SILVESTRE - 2º PISO
7. NOMBRE COMUN DEL ANI O PLANTA Converse natur of the animal or plant	MAL E. NOMBRE I O PLANTA Scientific a GENERO Games	Y	S. DESCRIPCION PARTE O DERIVAD MARCAS O NUMEROS DE IDENTII CACION (EDAD, SEXO SI VIVOS) Description morta e identity number (aga/urx if alver)	O 18. APENDICE Nº Y	11. CANTIDAD: NUMER DE ESPECIMENES Y/O PESO NETO (Kg Cuartity number of specimens und/or weight (Kg.)
A				PAIS DE ORIGEN Country of origin	PERMISO NT
•		ANN	ULE	PAIS DE ORIGEN Gountry et orspen	PERMISO N°
c				PAIS DE ORIGEN Coustry of origin	PERMISO NT
D				PAIS DE ORIGEN Country of steps	PERMISO NT
12. PAIS EN EL CUAL LOS REPRODUCIDOS ARTIFIC Country where specimens to 11. ESTE PERMISD ES EMITIC This permit is given by the (O POR LA AUTOR	Macted in the wild, born on	RECOLECTADOS EN LA NATURALI d reservé la coptivity er reproduced arti-	zielty.	
LUGAR Pleas 14. APROBACION DE LA EXP	ORTAGION	FECHA Deta	FIRMA Signature	SELLO Y Seel and E EMBARQUE/CARTA DE	CARGOS OFICIALES
Approbation of expert VER ITEM 7 CANTI See items 7 Countri A	DAD	1.	Knowledge of ember	etion/curd of air deportmen	T ASTEU
в с					

FIGURE D-8 Example of Argentina CITES Permit for Export/Re-export

Barbados CITES Permit/Certificate for Export/Re-export/Import/Other

1777/27		GOVERNMENT OF E			EXP/	REEXP/IN
		CITES PERM	NITS	ERMIT/CERT	• .	
CONVEN	TION ON				FIGALE NO.	
INTERNA	TIONAL TRADE IN ERED SPECIES OF UNA AND FLORA				in the second of	
WILD FA	UNA AND FLORA		1	(PUHI		
		• •			45	
•	•		ند الله	IPORT	2. Valid unti	11 1 57 1 1 1
		en e		THER		
	<u></u>		1 5	er toeme and addr		2 2
3. Importer (name and ac	(dress)		4. Equ			en f
er e					rika in inggrapa na Argan Tanggrapa	
	િ કે કાર્યક્રિક જિલ્લા છે. અર્જીક સ્થારિક જ્યારા છે. સ	The second of th	1 2 2 2 2			-
	· · · · · · · · · · · · · · · · · · ·	refull terms of the control of the c			ignature of the applica	
3a. Country of Import		*			seel/stamp and count	
5. Special conditions .	Company and the		Auth	rity		
ana Salah merenggalan dari dari dari dari dari dari dari dari	± . ≥ r			₹	P.S. (ENVIRONM MINISTRY OF H	ENT DIVISION)
For the points. This on	mit or certificate is only valid if t	ransport conditions conform	l		ENVIRONMENT	
to the Guidance for Tran	sport of Live Ammais or, at the G			13.55 X	BRIDGETOWN,	BARBADOS
		5b. Security Stamp No.		No.		
5a. Purpose of the trans		9. Description of specimens,	including 10	A	in Constitu	11a. Total export
7./8. SCIENTIFIC NAM AND COMMO	E (Genus and species) N NAME OF ANIMAL OR PLANT		urs (age/sex	and source (see reverse)	(Including unit)	Quota
7./8.		9.	12.1 (i) 14.1 (i) 15.1 (i) 15.1 (ii) 15.1 (iii)	1 1	New Jacks	11=
12. Country of origin*	Permit No. Date	12a.Country of last re-export			12b. No. of operation date of acquisition	m or
	<u> </u>		1	,/	11.	11a.
7./6.		9.	["	* /		
B 12. Country of origin*	Permit No. Date	12a.Country of last re-export	Certificate No. D	ate /	12b. No. of operation date of acquisition	or
12 Coom, 0.04		`-\	1 1.		* Fig. 2	
7./8.	<u> </u>	9.	1	0.	11.	11a.
c	<u> </u>				12b. No. of operation	
12. Country of origin*	Permit No. Date	12s Country of last re-export	Certificate No. (late	date of acquisiti	on ****. **
				0.	11.	110
7./8.		9.				
D 12. Country of origin*	Permit No. Date	12s.Country of last re-export)ate	12b. No. of operation date of acquisit	or or
	1	and the second second	1.	- 3.4. - <u> </u>	Land Same	-, #1-41#
* Country to which t	he specimens were taken from t	he wild, bred in captivity or artificially	propagated (only in	case of re-export)	terristani	· ·
Only for speciments for pre-Convention	s of Appendix I species bred in c	aptivity for commercial purposes				March L
	NCULTURE TO THE		ja – arteidel	er Style et Jak	ा सिक्स्य सम्बद्धाः । जन्म	Special Control
	Cadificate	100 25 mm = 3 15 15 1				
		A second			Office Stamp	erita interior
c) Sumai	110	en para filipi, e primer e la como de la como		عليات والداء المحلاوة	<u></u>	
14. THIS PERMIT IS	ISSUED BY:	and the second second	94,45			agadenya Arenda
A Company of the Company		ार्क्सीक्ष्मिकको थिन है। इति १ सम्बद्धीयको १९५४	en e			រូវ ខេត្ត
Plac		Date		Security st	emp, signature and off	icial coal
			•			<u> </u>
	100 to 10	of Lading/Air Waybill Number			Office TIFICATE No.	
1	Quantity					
^						ಕರಿಸಿ ಹಾಗ್ಯಟ್ಟ್ ಟ್ರಾಪ್ಟ್ ಕ
D	Por	t of Export Date		Signature S PERMIT/CER	Offici	al Stamp and title
	_					

FIGURE D-9 Example of Barbados CITES Permit/Certificate for Export/Re-export/Import/Other

Belize CITES Permit/Certificate for Export/Re-export/Import/Other

1	CONVENTION ON INTERNATIONAL TRADE IN ENDANGERED SPECIES OF WILD FAUNA AND FLORA	EXPORT RE-EXPORT		Officinal	006
	FAUNA AND FLUNA	IMPORT OTHER:		2. Valid until	:
3.	Imponer (name and address) er consignee	4. Experter (name and	address, country)		
			7,72,1		-
3a	Country of import	·	Sig	nature of the Applica	aht
5.	Special Conditions	8. " Hame, address, næ " Manegement Autho	tional sea/stamp an	d country of	
	For live animals, this permit or certificate is only valid if the transport conditions conform to the Quidelines for Transport of Live Animals or, in the case of air transport, to the IATA Live Animals Regulations.		Forest Dep	f Natural Resou	rces
54.	Purpose of the transaction (see reverse) 5b. Security stamp No.	1			• •.
7./8	SCIENTIFIC NAME (genus and species) 9. Description of chading identification of chading identifi	fying marks or and	pendix No. 11. source reverse)	Quantity 1ta. To (Inciteding Quant)	otal ext
	7./8.	3	11.	110.	
	77.4				
^	12. Country of ongin # Permit No. Date (Section 12.)	ob organic Contricted No	o. Date	12b. No. of the breeding op	
				date of acquistion w	* *
	7.78.	10.	ST 11.	11a.	
			<u> </u>		
В	12. Country of origin # Person No. Date - AREA Country of task	manufacture N	Date	12b. No. of the operation	***
			b	of acquisition # #	*
	7./8.	- 32 -40.	A 1 11.	11a.	-
			a de		
С	12. Country of origin # Permittee. Date 12m-Poster 12m-	Cordicate N	Pare	12b. No. of the operation	
			1	of acquisition # # :	*
	7.10.	10.11	11.	11a.	
D			<i>"</i>		
	12. Country of origin # Permit No. Date: 2a. Countries lass	Cordicate N	o. Date	12b. No. of the operation of acquisition *	**
			i l	or econstition * *	*
Π.	Country in which the specimens were taken from the wild, bred in captivity Only for specimens of Appendix-I species bred in captivity or artificially pri	or artificially propagated (only opagated for commercial purpo	in case of re-export)	
*	<u></u>		 	<u>. '</u>	
13.	THIS PERMIT IS ISSUED BY:		1.	÷	
	4				
	Place Data	Security star	np, signature and	f official seal	
14.	EXPORT ENDORSEMENT: 15. Bill of Lading/Air Way	ybill Number:			
1					
•	lock Quantity				
	8				
	C Port of Export	Date S	ignature	Official stamp	end 1

FIGURE D-10 Example of Belize CITES Permit/Certificate for Export/Re-export/Import/Other

Bolivia CITES Permit for Export/Re-export

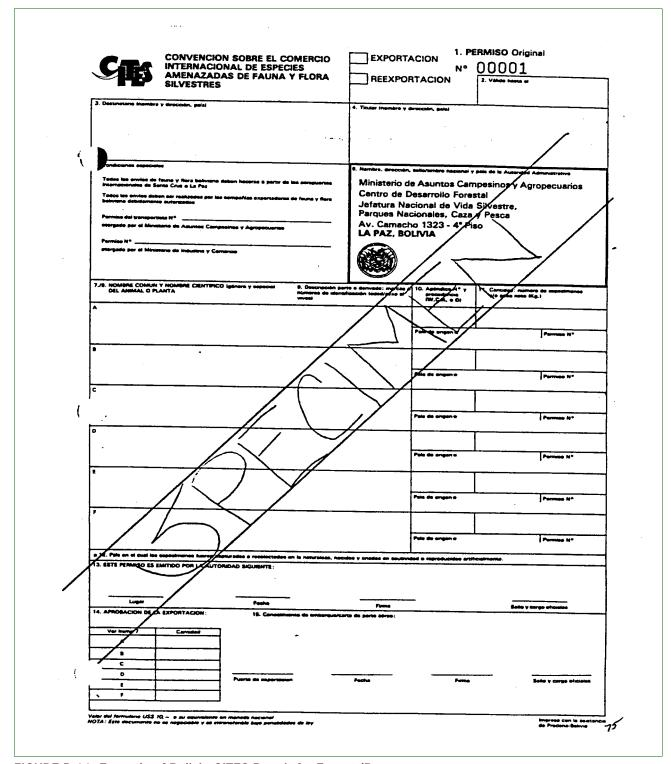


FIGURE D-11 Example of Bolivia CITES Permit for Export/Re-export

Brazil CITES Permit for Import/Export/Re-export/Other

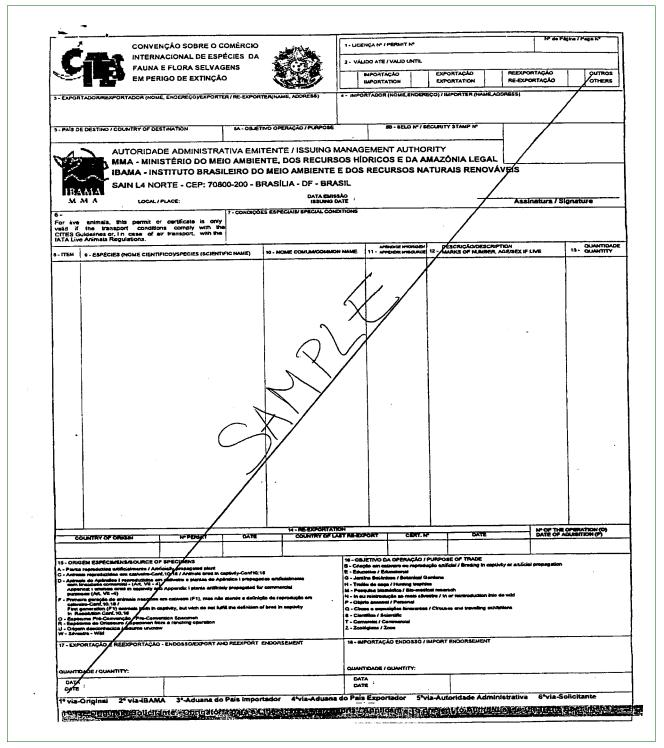


FIGURE D-12 Example of Brazil CITES Permit for Import/Export/Re-export/Other

Cameroun CITES Permit/Certificate for Export/Re-export/Import

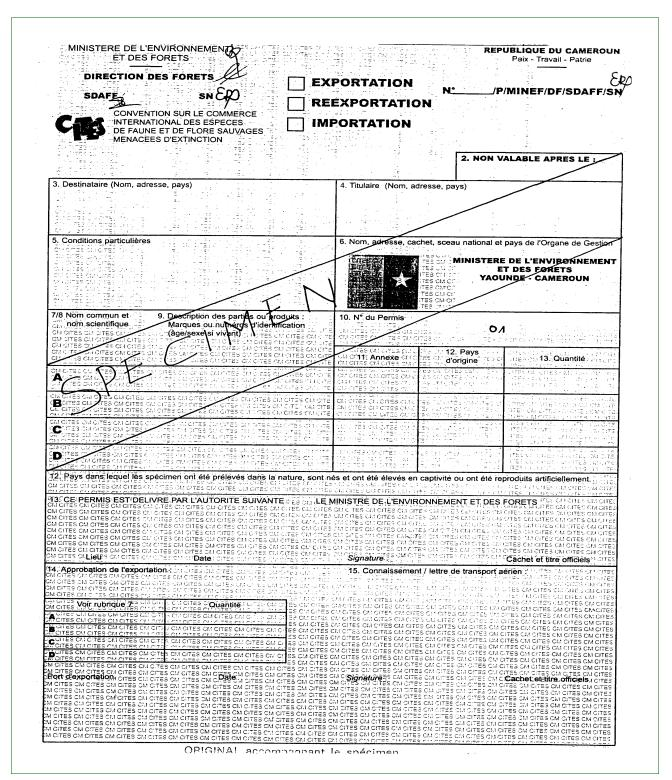


FIGURE D-13 Example of Cameroun CITES Permit/Certificate for Export/Re-export/Import

Canada Export Permit

	of Fernige Afters Michaele des Marel Trade at the Comme	Affaire designate Per inservation for the Designate de la C	Comenten en mernete Comprison per la comenca	pasi Trada in End po empresteral e	angered Species of les occiones de laur	Wild Found and no at do Rore sau	Flore Marie Maraniga d'action
(1) Expense	\$10/ma, autorosa, talephone)	Especialista (years, delevene, edi	Consum Consum Internal Endong	IT PERMIT tiph on long! Trade in and Species of		Convertion s -international faute et de S	EXPORTATION our le commerce des connectes ons connectes
	•	•	<u> </u>	une and Flore	•	mentendes d'a	nationalus Date:
(2) Consign	es et final destination	Omeleanies à Fullime despesai		nts reference ha. Warence de requ reent na. :	nårane	L	
(name.	address)	(nom, advance)	No.	do fespédillen:			
			Cote	· · · · · · · · · · · · · · · · · · ·			
			Pen	Principal Control Cont		Licence Applie	, e 1 y a fire, à empyerà part 🔲 Respita
(3) Applica	स ही वर्कक केवन कावाधन)	Requirem (al autre que l'aspe	(6) Blood	ring Pro-Inco/To	ritory	Produc	Tonibin equipmen
		•		very of Enal depair			
			Pays	do desiration A plan part where	nale >		
40.5				et ontry will be pr	PÒ	RT dealers	iden då sam prisantie fot d'experision
irdement Tree and	artighed heroby cortilos ovet all ion given in dris application is correct.	Lo soussigné comple que pus à neighements definée dans cou de demande zont carets.		ne Artific Nature Comi		d / reproduite:	s artificiellement (D)
		at a second		may of Origin		Page de	44.
	Se		1. 3. 11 36 € 3.		CAN		
Appendix Annese	Martin Marques	(V) Description (scient Description (norm scie	lic name, type, out) ratique, genre, out.)		(3) Quantity Quantité	Sec.	Size and Age Talks
	Section 1		CELLED NULÉE		identillett in b		
co	IDITIONS HUST CO	Parinit is valid only given up I valide selesment lorser and MPTY WITH THE CONDITION CONFORMER AUX CONDITION			TED ON THE ECRITES AUX	PEVEASE S	
Sleener and	stamp of Signal		nd stamp of importing	Tampon de la	douane du pays	Permit No.	No. de te l
SAVING SUTTON	-	fs délivrent la licance country	,	Importations		CA-CW-	EX-XXXX-XX
isolita angles			•			Date of issue	Dots d'im
issuing author		1					
issuing avener	Hoter of Customs Vertice seared for Gueto minios		ETPO OF BOT OF	Timbre è dete validation	du bulbay do	Explry Date	Code d'aug

FIGURE D-14 Example of Canada Export Permit

Central African Republique CITES Permit for Export/Re-export/Import

REPUBLIQUE CENTRAFRICAINE Unité - Dignité - Travail	•	MINISTERE DE L'ENVIRON <u>NEMENT</u> DES EAUX, FORETS, CHASSES ET PECHE
CONVENTION SUR LE COMMERCE INTERNATIONAL DES ESPECES DE FAUNE ET DE FLORE SAUVAGES MENACEES D'EXTINCTION (C.I.T.E.S)		ORIGINAL
,	h	N°(CF)
PERMIS D' EXPORTATION		Pays d' origine
PERMIS DE REEXPORTATION	F	REF. PERMIS
PERMIS D' IMPORTATION		
VALIDITE	······	
Destinataire (Nom, Adresse, Pays)	Titulaire :	
·····		
On this way were		
Conditions particulières	Organe de gestion B.P 830 BANGUI	: Direction de la faune (rép. Centrafricaine)
	η \ Tél (236	61.79.21
Nom Scientifique du		
Specmen Nom Comm	un Description (Quantité Annexe
	3 2.	
	•	
VISA DOUANES	VICA DIL FONDO	DE DEVELOPES : To the
/ I SOUNTED		DE DEVELOPPEMENT ET TOURISTIQUE
.		
Nom, Adresse, Cachet et Titre Officiel	Signature Autorisée	Date

FIGURE D-15 Example of Central Africa (CentraAfricaine) Permit for CITES Export/Re-export/Import

Chile CITES Permit for Export/Re-export/Import

CONVENCION SOBI INTERNACIONAL DI AMENAZADAS DE F SILVESTRES	ESPECIES .	TG EXPORTAL REEXPOR	TACION ORIG	RMISO BINAL Nº 0000201
3 Destinatorio (nombre y dirección, pais)		4 Titular (nombre y		
5 Condiciones especiales A - DECRETO LEY Nº 873 DE 20 ENERO 1975 MINISTERIO DE RELACIONES EX B - DECRETO SUPREMO Nº 141 DE 19 FEBRERO 1 MINISTERIO DE RELACIONES EX OTRAS	75	6 Nombre greccx	REPUBLIC MINISTERIO DI SERVICIO AGRIC DIRECCIO AVENDA GENER	A DE CHILE A AGRICULTURA COLA Y GANADERO NEJECUTIVA IAL BULNES Nº 140 BANTIAGO - CHILE
7 8 NOMBRE COMUN Y NOMBRE CIENTIFICO (gener DEL ANIMAL O PLANTA	mercas o	on parte o derivado numeros de identifi - lad sexo si vivos)	10 Apéndice Nº y procedencia (W.C.A e O)	11 Cantidad numero de especimenes y o peso neto IKg 1
c			Pais de origen «	Permiso N'
D			Pais de origen «	Permisc Ni
			Pais de origen «	Perm sc V
a 12 Pais en el cual especimenes fueron capturados o 13 ESTE PERMISO ES EMITIDO POR LA AUTORIDAD LUDA:			ividad o reproducidos a	Se term
14 APROBACION DE LA EXPORTACION Ver item 7 Centidad A B C D	15 Congermients de emb			

FIGURE D-16 Example of Chile CITES Permit for Export/Re-export/Import

China CITES Permit/Certificate for Export/Re-export/Import/Other

TRADE IN ENDANGERED SPECIES OF WILL FAUNA AND FLORA! PERMITTCERTIFICATE FOR IMPORTIVE/PORT & REEXPORT				ON INTERNATIONAL			
BR	(RE-EXPORT	「再出口 1.PERMIT/CEF	RTIFICATE No. iz
PERMIT/CERTIFICATE FOR IMPORTIZEXPORT & REEKPORT					IMPORT #		
3.Importer(Name, Address and Country) までよう。 社会の日本 (1997) 4 名 (1998) 4 名 (19	PEF		2 2 22 3 4	XPORT & REEXPORT		2.Valid Until 7	数期至
3a.Import Pon 述 ロ ル ター		允许进	生出口 i	正明书	OTHER 其它		
3a.Import Port きロロ 本 5.HS Code and Special Conditions 表 及外野原産 株元表本作業を表現を表現を表現を表現を表現を表現を表現を表現を表現を表現を表現を表現を表現を	3.lmp				4.Exporter (Name, Addr	ress and Country) 出口者(名件。	地址和国家)
3a.Import Port 註 ロ 月		•					
5.HS Code and Special Conditions 多 多							
5.HS Code and Special Conditions 多 多			A PARA				
For live animals, this permit or certificate is only valid if the transport conditions confirm to the Guidelines for Transport of Une Animals or, in case of air transport, to the IATA Live Animals regulations. This permit/orent/filects is only valid for ONE entity exit. 中于46条的。 凡者 意思条件符号 化等价的设置 100 members 100 membe						THE PERSON NAMED AND ADDRESS OF THE PERSON NAMED AND ADDRESS O	
For live animals, this permit or certificate is only valid if the transport conditions confirm to the Guidelines for Transport of Live Animals or, in case of air ransport, to the IATA Live Animals or, or, in case of air ransport, to the IATA Live Animals regulations. This permit/certificate is only valid or of the Appeller of the Appller of the Appeller of the Appller of the	-					and sure	حبرث
Place 地志 Date 目前 Signature ままま Security Stamp and Official Seal 余全年表来全年 及り、For Customs Official Use Only 日本の Date 目前 Signature まま Security Stamp and Official Seal 余全年表本全					7.42	Import and Export Ma	nagement Office
Place 地志 Date 目前 Signature ままま Security Stamp and Official Seal 余全年表来全年 及り、For Customs Official Use Only 日本の Date 目前 Signature まま Security Stamp and Official Seal 余全年表本全					国制危物种 进	of the People's Repub	lic of China
transport, to the IATA Live Animals Regulations. This permit/certificate is only valid for ONE entrylyekt. オテキ条券が、天音を観音を持ちている。 A Suppose of Transaction また。 大き行き カーカー 大き 大きな 大きな 大きな 大きな 大きな 大きな 大きな 大きな 大きな						The People's Repub	iic of China
指向) 本文法体升音 LATA (保存的体域情報用) 未其的情况下,本证明本方 表、末证有CRD 一位 100714 5a. Purpose of Transaction	transp	port, to the IATA Live Ani	imals Regulations. T	This permit/certificate is only		Fax: 86-10-64214180, 64	299515
表表・基子収集 - 大性保護・							
表 中元十	有效.	本证书仅限一次性使用。	•		433		
No. Species (Chinese & Scientific) Name Appendis Source Description Quantity or Weight (Unit At 1) 中央							
#			7-4				
B.THIS PERMIT/CERTIFICATE IS ISSUED BY まは大 Security Stamp and Official Seal 未全年を入ぐ本 Security Stamp and Official Seal 未全年を入ぐ本 Security Stamp and Official Seal 未全年を入ぐ本 日のは III Quantity/Unit 女士/女 人 日のは III Quantity/Unit 女士/女 A 日のは III Quantity/Unit A 日のは III Quantity/Unit A 日のは III Quantity/Unit A 日のは II Quantity/Unit A 日のは	字号	种名 (中主	文名、学名)		'标本类型	数量或净重/单位	原产国
Place 地点 Date 日期 Signature 签名 Security Stamp and Official Seal 安全中花及企章 9. For Customs Officinal Use Only 海头签注 9. For Customs Officinal Use Only 海头签注 9a. Bill of Lading/Airway-bill Number 模单/变速单号 Block 栏目 Quantity/Unit 教量/单位 A B C Port of Im/Export Date Stonature	- 1		_ ', '	-	=		ALSO THE
Place 地点. Place 地点. Date 目期 Signature 签名 Security Stamp and Official Seal 安全印花及企业 9. For Customs Officinal Use Only 海关多注 Block 社員 Quantity/Unit 教士/单位 A B B C Port of InvExport Date Signature Scientific Stamp and Title	- 1				**	(Teach of the Control of the Contro	
Place 地点. Place 地点. Date 目期 Signature 签名 Security Stamp and Official Seal 安全印花及企业 9. For Customs Officinal Use Only 海关多注 Block 社員 Quantity/Unit 教士/单位 A B B C Port of InvExport Date Signature Scientific Stamp and Title							
Place 地点 Date 目期 Signature 答名 Security Stamp and Official Seal 安全年花及全章 9. For Customs Officinal Use Only 海关方法 9a. Bill of Lading/Airway-bill Number 技学/空途学号 Block 柱目 Quantity/Unit 教士/学位 A B B C Port of Inv/Export Date Signature Screening Official Stamp and Title					\wedge		
Place 地点 Date 目射 Signature 答名 Security Stamp and Official Seal 全全年花及全章 9. For Customs Officinal Use Only					\bigcap	1	
Place 地点 Date 目射 Signature 答名 Security Stamp and Official Seal 全全年花及全章 9. For Customs Officinal Use Only			engi Jeografia		Ω_{α}	The second of th	
Place 地点 Date 目射 Signature 答名 Security Stamp and Official Seal 全全年花及全章 9. For Customs Officinal Use Only			(1) (1) (2) (1) (1) (2) (3) (4) (4) (4) (4) (4) (4) (4) (4) (4) (4		De		#4
Place 地点 Date 目期 Signature 答名 Security Stamp and Official Seal 安全年花及全章 9. For Customs Officinal Use Only 海关方法 9a. Bill of Lading/Airway-bill Number 技学/空途学号 Block 柱目 Quantity/Unit 教士/学位 A B B C Port of Inv/Export Date Signature Screening Official Stamp and Title		, sd			ple		
Place 地点 Date 目射 Signature 答名 Security Stamp and Official Seal 全全年花及全章 9. For Customs Officinal Use Only		, vd			ple		
Place 地点 Date 目期 Signature 答名 Security Stamp and Official Seal 安全年花及全章 9. For Customs Officinal Use Only 海关方法 9a. Bill of Lading/Airway-bill Number 技学/空途学号 Block 柱目 Quantity/Unit 教士/学位 A B B C Port of Inv/Export Date Signature Screening Official Stamp and Title		, sd			ple		表。 (1) 1 (2) 1 (3) 1 (4) 1 (4
Place 地点. Place 地点. Date 目期 Signature 签名 Security Stamp and Official Seal 安全印花及企业 9. For Customs Officinal Use Only 海关多注 Block 社員 Quantity/Unit 教士/单位 A B B C Port of InvExport Date Signature Scientific Stamp and Title		. vd		n Dan	ple		
Place 地点. Place 地点. Date 目期 Signature 签名 Security Stamp and Official Seal 安全印花及企业 9. For Customs Officinal Use Only 海关多注 Block 社員 Quantity/Unit 教士/单位 A B B C Port of InvExport Date Signature Scientific Stamp and Title		. Ad) Dan	ple		
Place 地点 Date 目期 Signature 答名 Security Stamp and Official Seal 安全年花及全章 9. For Customs Officinal Use Only 海关方法 9a. Bill of Lading/Airway-bill Number 技学/空途学号 Block 柱目 Quantity/Unit 教士/学位 A B B C Port of Inv/Export Date Signature Screening Official Stamp and Title		_ vd		Man	ple		
Place 地点. Place 地点. Date 目期 Signature 签名 Security Stamp and Official Seal 安全印花及企业 9. For Customs Officinal Use Only 海关多注 Block 社員 Quantity/Unit 教士/单位 A B B C Port of InvExport Date Signature Scientific Stamp and Title					ple		
Place 地点 Date 日期 Signature 签名 Security Stamp and Official Seal 安全年花及企業 9. For Customs Officinal Use Only		A Took Seeking 24		J. Pan	ple		
Place 地点 Date 日期 Signature 签名 Security Stamp and Official Seal 安全年花及企業 9. For Customs Officinal Use Only			E IS ISSUED BY		ple		
Place 地点 Date 日期 Signature 签名 Security Stamp and Official Seal 安全年花及企業 9. For Customs Officinal Use Only			E IS ISSUED BY		ple		
Place 地点 Date 日期 Signature 签名 Security Stamp and Official Seal 安全年花及企業 9. For Customs Officinal Use Only			E IS ISSUED BY		ple		
Place 地点 Date 日期 Signature 签名 Security Stamp and Official Seal 安全年花及企本 9. For Customs Officinal Use Only 海关签注 9a. Bill of Lading/Airway-bill Number 模单/空途单号 8 Ouantity/Unit 数量/单位 A B C Port of Im/Export Date Signature Signature Official Stamp and Title					ple		
海关签注 Block 注意 Quantity/Unit 教士/单位 A B C Port of Im/Export Date Signature Official Stamp and Title				transmission salah s	🕶 ar si wakata a masa yak		STATE OF
Block 社员 Quantity/Unit 教士/单位 A B C Port of Im/Export Date Signature Official Stamp and Title	发 i	E机关:The control of the control of t		grunnen officer office egyptic (A. 1996) Thirtiga, hydrogholasi oligan <u>i forfice</u> r Thirtiga	and the second s		######################################
A B C Port of invExcert Date Signature Official Stamp and Title	发i 9. Foo	Place 地点		Date 日期 9a. Bill of Lading/Airway-bill	Signature	Security Stamp and Official Seal	安全印花及公章
C Port of Im/Export Date Signature Official Stamp and Title	发让 9. Fot 海子	Place 地点 r Customs Officinal Use 长答注	Only	Date 日期 9a. Bill of Lading/Airway-bill 投单/空途单号	Signature 签名 Number	Security Stamp and Official Seal	安全印花及公章
Date Signature Official Stamp and Title 进出地口序 日期 答案 公士	发让 9. For 海 Block	Place 地点 r Customs Officinal Use 长答注 【記】 Quantity/U	Only	Date 日期 9a. Bill of Lading/Airway-bill 技学/女选学号	Signature 签名 Number	Security Stamp and Official Seal	安全印花及公章
	发让 9. Foo 海 Block	Place 地点 r Customs Officinal Use 长弦 红色 Quantity/U	Only Init 我量/单位	Date 日期 9a. Bill of Lading/Airway-bill 提单/空途单号	Signature	Security Stamp and Official Seal	· 本金印花及公章

FIGURE D-17 Example of China CITES Permit for Export/Re-export/Import/Other

Colombia CITES Permit/Certificate for Export/Re-export/Import/Other




FIGURE D-18 Example of Colombia CITES Permit/Certificate for Export/Re-export/Import/Other

Congo CITES Permit for Export/Import

ONVENTION SUR LE COMMERCE TERNATIONAL DES ESPECES E FAUNE ET DE FLORE		No DELETION No	PERMISTORIĞINAL Valable jusqu'au
UVAGE MENACEE EXTINCTION			
B. DESTINATAIRE (nom et Adresse, pays)	4. TITULAI.	RE (nom et adresse,p	pays)
5. Conditions particulières	6. Noms, ac et pays de l	irese, cachel sceau n'organe de gestion.	ational
· .			11. Quantité
SCIENTIFIQUE (genre et espèce de la plante) partie marq didei	escription des es ou produits uses ou numeros ntification sexe si vivant)	Annexe et provenance (W,C,A ou O)	Nombre de specimen et ou poids net (Kg)
A		Pays d'origine	Permis N°
В /		Pays d'origine	Permis N°
,	一人		•
c / (Pays d'origine	Permis N*
D /		Pays d'origine	Permis N*
12. pays dans lesquels les spécimen ont été p	prélevés dans la r	acture, sont nés et ont	été élevés en captivité
ou été reproduits artificiellement.			•
12. CE PERMIS EST DELIVRE PAR L'AUT	TORTTE SUIVAN	VTE:	
Lien Date	/ s	ignature	Cachet et titre officiel
14. APPROBATION DE L'EXPLOITATION	· ·	15. Connaissement	Lettre de transport aér
Voir rubrique 7 : Quantité			
A			
B /			
C			
D	•		

FIGURE D-19 Example of Congo CITES Permit for Export/Import

Congo CITES Permit/Certificate for Export/Re-export/Import/Other

9	FA FA	TERNATIO	ON SUR LE CO DNAL DES ESI E FLORE SAL D'EXTINCTIO	PÈCES DE JVAGES	EXPORTA REEXPOR	TATION	/ CERTIFICAT N° Origi	
					AUTRE:		2. Valable juscu	••
3. ir	mportateur tnom et adret	ise)			1. Exportateur (nom	et adresse, pays:		
3a. F	Pays d'importation				-			
F	Conditions particulieres Pour les animaux vivants transport sont conformes n cas de transport aérier	aux Liones direct	rices pour le transport	ges animaux vivants ou.	6. Nom, adresse, car	Ministè environ 15, aver	re des affaires fo nement et touris nue Papa ILEO (e SA/GOMBE ique Démocratiq	me x Cliniques)
5a. 6	But de la transaction (voi	au dos)	5b. N° du timbre de	securite				
7./8.	NOM COMMUN ET NOM DE L'ANIMAL OU DE LA	SCIENTIFIQUE (genre et espece)	 Description des products ou num (âgersexe si vival) 	eros d'identification	10. Annexé et source (voir au dos)	11. Quantite (y compris l'unite)	11a. Total exporte quota
	7./8.			9.		10.	11.	11a.
1	12. Pays d'origine ≠	N* permis	Date	12a. Pays de proven	ance N° certificat	Date	12b. Nº de l'etablissi date de l'acquis	ement + + ou sition + + +
-	7.18.		:	9.		10.	11.	11a.
3 -	12. Pays d'origine *	N* permis	Date .	12a. Pays de proven	ance N° certificat	Date	12b. N° de l'etabliss date de l'acqui	ement * * Ou
i	7 :8.	<u> </u>	1	9.	•	10.	11.	11a.
= -	12. Pays d'origine *	N* permis	Date	12a. Pays de proven	iance N° certificat	Date	12b. N° de l'établiss date de l'acqui	ement * * ou sition * * *
1	7.a.B.		1	9.		10.	11.	11a.
D	12. Pavs d'origine *	N* permis	Date	12a. Pays de prover	nance N° certificat	Date	12b. N* de l'établiss date de l'acqui	
	Pays dans lequel let Uniquement pour le Pour les specimens CE PERMIS EST DELIVRE	pre-Convention	Annexe I nes et eleves	ure, sont nes et ont ete en en captivité ou reproduits	eves en captivite ou reprod s artificiellement a des fins	uits artificiellement (se commerciales	ulement en cas de reexportat	ion)
14.	APPROBATION DE L'EXE	PORTATION	Date 15. Connaisse	ement/Lettre de transport		mbre de securité, signat	ture et cachet officiel	
	A	Quantite						
	9							

FIGURE D-20 Example of Congo Republic CITES Permit/Certificate for Export/Re-export/Import/Other

Costa Rica CITES Permit for Export/Re-export

Ić	XI
CONVENCION SOBRE EL COMERCIO INTERNACIONAL DE ESPECIES AMENAZADAS DE FAUNA Y FLORA SILVESTRES	EXPORTACION 1. PERMISO Original No.
3. Destinataria (mombre y dirección, país)	4. Titular (nombre y directén, pols)
> Condiciones especiales	8. Remore, erreccion, selle/timore nacional y pais de la Autoriese Asminstrat Ban Jesé, Coete Rice Appel. 191.04 REPUBLICA DE COSTA RICE Ministerio de Recursos Naturales, Energía y Minas Autoridad Administrativa CITES
7./6NOMBRE COMUN Y NOMBRE CIENTIFICO (género y ospecio) S. Descripción BEL ANIMAL O PLANTA elém todos/com olém todos/com	perts e derivede: 10. Apéndice No. 7 11. Cantidadi namere de especimenes procederie (M.C.A. 8 0) 9/8 (800 note (Ng)
	Polo de origen * Permiso No.
	Pale de origen * Permise No.
· /	Pala de origen * Permiso No.
D	
12 Pals on al cual ospeciments fueron capturados o resolectados de la Referbi	Pale de origen " Pormise No.
13. ESTE PERMISO ES EMITIDO POR LA AUTORIDAD SIGUIDATE:	Tentence y where an Equipment & Tentence of Infrastructure
Linger Pezze 14. APROBACION DE LA EXPORTACION: 18. Congelimiento de emberqui Ver stems 7 Contidos B C D	Pirms Bollo y sarge eficieles e/carte de perte edite:
1	Firms Selie y cargo pricipio

FIGURE D-21 Example of Costa Rica CITES Permit for Export/Re-export

Cote d'Ivoire CITES Permit/Certificate for Export/Re-export/Import/Other

1		ITERNATIO	N SUR LE CO NAL DES ESF	PÈCES DE	EXPORTA		/CERTIFICAT N°	00000	
	F M	AUNE ET DI IENACÉES I	E FLORE SAU D'EXTINCTIO	N	REEXPORTATION Original				
					AUTRE:		2. Valable jusqu	rau	
3. (Importateur (nom et adre	rese)				ortateur (nom et adress	se, pays)		
							•		
3a.	Pays d'importation							÷	
	Conditions perticulières				6. Norn, adresse, ca	chet/sceau netional et p	ays de l'organe de gestion		
	Pour les animeux vivants transport sont conforme en cas de transport aérie But de la transaction (vo	s aux Lignes directi in, à la Réglementa	icae acur la transport :	des animaux vivants ou, des animaux vivants.	FORETS CJ	Direction of Ministère et de la Fo B.P. V 178 Abidjan CÔTE D'IV		e la nature ent	
7./6	B. NOM COMMUN ET NO DE L'ANIMAL OU DE L	M SCIENTIFIQUE (A PLANTE	genre et espèce)	Description des pa marques ou numé (âge/sexe si vivant	ras d'identification	10. Annexe et source (voir au dos)	11. Quantité (et unité)	11a. Total exporte quota	
П	7./8.			9.	•	10.	11.	11a.	
^	12. Pays d'origine * N° du permis Date 12a. Pays de p			12a. Pays de provena	nce N° du certificat	Dete	12b. N° de l'établissement ★ ★ ou date de l'acquisition ★ ★		
Н	7./8.			9.		10.	11.	11a.	
В						<u> </u>	1	1	
	12. Pays d'origine ★	N° du permis	Date	12s. Pays de provena	nce N° du certifics	t Date	12b. Nº de l'établis date de l'acqu		
Н	7./8.			9.		10.	11.	11a.	
С	12. Pays d'origine *	N° du permis	Date	12s. Pays de provens	nce N° du certifica	t Date	12b. N° de l'établis date de l'acqu	sement * * ou visition * * *	
_	7./8.			9.		10.	1 11.	1fa.	
	.,								
P	12. Pays d'origine *	N° du permis	Date	12a. Pays de provens	nce N° du certifica	R Date	12b. N° de l'établis date de l'acqu	sement * * ou visition * * *	
\vdash	* Pays dans lequel * Uniquement pour	les spécimens ont é les spécimens cou	té prélevés dans la nat verts par l'Annexe i né	ure, sont nés et ont été éle s et élevés en captivité ou r	vés en captivité qu repro eproduits artificiellemen	duits artificiellement (se t à des fins commercial	sulement en cas de reéxporte es	etion)	
-	* * * Pour les spécimen	ns pré-Convention							
"	3. CE PERMIS EST DÉLIV	NE PAR L'AUTORIT	E SUIVANTE:						
								•	
	Lieu		Date		ı	imbre de sécurité, signi	nture et cachet officiel		
[4. APPROBATION DE L'E	EXPORTATION:	15. Connaiss	ement/Lettre de transport	sérien :		-		
F	Bloc 4	Quantité	¬						
H	A B		4						
L	c								

FIGURE D-22 Example of Cote d'Ivorie CITES Permit/Certificate for Export/Re-export/Import/Other (blank)

Cuba CITES Permit for Export/Re-export/Import

		PERM	NISO Nº A0	0000
CONVENCION SOBRE EL COMERCIO INTERNACIONAL DE ESPECIES	EXPORTAC	CION Origin		
AMENAZADAS DE FAUNA Y FLORA	RE-EXPOR	_	2. Válido hasta el	
SILVESTRES	IMPORTAC	NON		
	4. Titular (nombre y			
3. Destinatario (nombre y dirección)	T. MALE (NOTE)	Automat pant,		
		•		
3a. País de destino				
5. Condiciones especiales	5. Nombre, direction	, pello/timbre hacional	y pale de la Autoridad Adi	THING TRATIVE
Para animales vivos: Este permiso es válido sele al las condiciones de transporte se ajus- tan a las directures crise sobre el transporte de animales vivos q, en caso del transporte séreo, a la reglamentación de la IATA sobre el transporte de aremales vivos.		Conill y A Plaza de l CIUDAD	o de la Agricultu Ne. Independen la Revolución DE LA HABANA	cia
Estampilla de segunded N°		Repúblic	a de Cuba	
7./S. NOMBRE COMUN Y NOMBRE CIENTIFICO (género y especie) 9. Descripción pa	orte e derivado; marcas o antificación (edad/sexo a	10. Apéndice N° y procedencie (W,C,A, o O)	11a. Cantided: número de espacimenta y/o peeo neto (Kg.)	11b. saldo del cup cupo anual nacional
Α.				·
	ļ	13 8-7-1-	<u> </u>	N° y feche
		12. Pala de origen s	1	N* y recne
	1		<u> </u>	<u> </u>
		12 Pals de ongen è	Permiso	N° y fecha
c				1
		12 Pels de origen ±	Permuso	N° y feche
ů.			1	
		12 Pale de ongen s	Permiso	N° y fecha
E.			 	1
		12 Pale de origen s	Permiso	N° y fecha
£			1 - L 	1
1				
		12 Paie de origen #	Permiso	N° y fecha
* Indicar el pale en el cual los especimenes fueron capturados o recolectados en la naturalez	re nacidos y criados en en en	vided o regress vistor -	reificialmente ladio en co-	e de regunariación
13. ESTE PERMISO ES EMITIDO POR LA AUTORIDAD SIGUIENTE:	EL RECIBOS Y CHANGE WIT COMP	71045 G 7447 G 047 E		
Lugar Fecha Fr	rme !	Sello y cargo oficiales	E	tempilla de segurio
14. APROBACION DE LA EXPORTACION: 15. Conocimiento de embe	arqueicarta de porte séreo :			
A				
B C				
D				
E Puerto de exportación	Fecha	Firm	•	Sebo y cargo oficia

FIGURE D-23 Example of Cuba CITES Permit for Export/Re-export/Import (blank)

Ecuador CITES Permit for Export/Re-export/Import

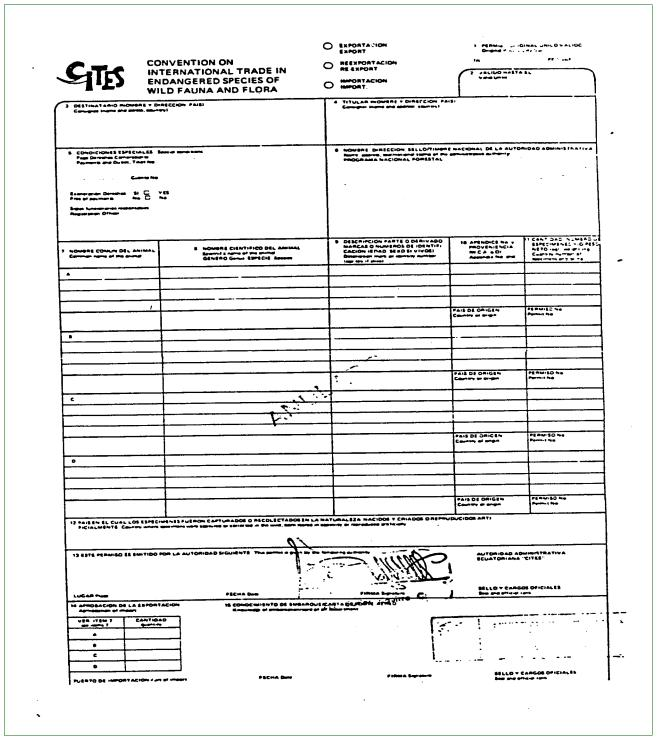


FIGURE D-24 Example of Ecuador CITES Permit for Export/Re-export/Import

El Salvador CITES Permit for Export/Re-export/Import

								in	ternacional de E de Fauna y Convention or	Fiora Silvestres the internations
		M	INISTERI		GRICULT lica de El S		BANAE	DERI		irgered Especies
	niso Original nal Permit				blic of El S		Serie A	No.	0192	:
No.						☐ Re-	ortación Exportació ortación	n	2) Válido ha Valid Unti	sta el I - Void After
	Pestinatario (No consignee (Nan					4) Exportador (N Exporter (Nan	lombre - Direc ne - Address)	oción) (So	licitante Applic	ent)
Ni a) b) Di Ci	iame and Addr) Director Gene) Jele de Divisi irección Gener	ses of the Adm trai de Senideo ón de Cuarent al de Sanidad tano, Soyapan	oridades Administra inistrative Authority I Vegetal y Animal ona Agropecuaria Vegetal y Animal go, San Salvador 7; 294-0592	stivas:	اراناله	**	.b.		RE DE SEQU	
								S	ECURITY STA	MP CITES .
6) A C	NOMBRE COMU COMMON NAME	N	7) NOMBRE CIEN SCIENTIFIC N	ITIFICO AME	8) OTRA DESCI OTHER DESC	RIPCION (Sexo, Ed CRIPTION (Sex, ag	ind, klarcas) e, markings)	APENDICE	ECURITY STA E No. Y ORIGEN K No. AND ORIGEN	10) CANTIDAL
6) A	NOMBRE COMU	N	7) NOMBRE CIEN SCIENTIFIC N	AME	OTHER DES	CRIPTION (Sex, ag	ad, Marcas) 9 e, markings)	APENDICE	No. Y ORIGEN	10) CANTIDAL
6) à C	NOMBRE COMU		7) NOMBRE CIEN SCIENTIFIC N	AME	e) OTRA DESCI	CRIPTION (Sex, ag	ind, Maroks) 9	APENDICE	No. Y ORIGEN	10) CANTIDAL
11)1	COMMON NAME	os Especimenes	SCIENTIFIC N	AME AME	OTHER DESI	CRIPTION (Sex, ag	e. markings)	APPENDIC APPENDIC	E No. Y ORIGEN K No. AND ORIGER PORTOR OF THE STREET	10) CANTIDAL GUANTITY
11)1	Pals en el quel k	os Especimenes	SCIENTIFIC N	AME	OTHER DESI	B) Nacidos en Ca	e. markings)	APPENDIC APPENDIC	E No. Y ORIGEN K No. AND ORIGER PORTOR OF THE STREET	10) CANTIDAL GUANTITY
11)] A)	Pals en el cual le Country in which B) Este permiso es -	cos Especimenes the Specimens	SCIENTIFIC N	as a Recolectados or Recolected in the las permit is lessued.	on in Naturaleza, a Wikies.	B) Nacidos en Ca B) Born and Raise	sulvidad, o ed in Capitrity.	C) Rep	E No. Y ORIGEN K No. AND ORIGEN Front Street Stre	10) CANTIDAL CHANTITY
11))1 AA) 12)E LUGPLA	Pals en el cual le Country in which B) Este permiso es -	cos Especimenes the Specimens C) emitido por la Au	tueron: A) Capturado were A) Captured o toridad siguiente. / Th	as e Recolectados or Recolected in the las permit is issued that the last the last term is in the last term	on is Naturaleza, by the following Authonocimiento de Emba	B) Nacidos en Ca B) Born and Rate	autividad, o ed in Captivity, FIRM SIGN	C) Report C) Rep	E No. Y ORIGEN K No. AND ORIGEN Front Street Stre	10) CANTIDAL GUANTITY

FIGURE D-25 Example of El Salvador CITES Permit for Export/Re-export/Import

European Community CITES Export Permit

CIE	Convention o International Endangered S Wild Fauna as	Trade in Species of	1	(PORT ERMIT	No.	B Last day of validing
			2. Importer		<u> </u>	
3. Exporter						-
4. Country of Import			5. Country of expo	ort.		
6. Authorised location for live st			7. Issuing Manage WILDLIFE DEPARTME TOLLGATI HOULTON BRISTOL B	LICENSING OF THE SHOUSE STREET	⊻ REGISTRA [™] ENVIRONME	TION SERVIC NT
8. Description of specimen(s)			' 9. Scientific name	of species		
			10. Common nam	e of species		
	Permit Number	; Date of issue	113. CITES App	j14. Source	j15. CN Cace	
11. Country of Origin	1	i -		İ		
12. Country of last re-export	Certificate Number	Cate of ssue	16. EC Annex	17. Purpose	18. Quantity	19. Net Mass (
	•			120. The expor	tation of the good	s described above
21. Special Conditions				is hereby per	nitted, subject to t n cox 21, as apon	he concitions
		-				
				Signatu	re and official stan	np
					f issuing Officer	
				Name o	f issuing Officer	
22. For customs purposes only		Bill of LacincyAir	Waysiil No.:	Name o		
22. For customs purposes only Quantity Exported	1	Sill of Lacing/Air		Name o		
	,	Sill of Lading/Air Customs docum Type Number		Name o		

FIGURE D-26 Example of European Community CITES Export Permit

France European Community CITES Permit/Certificate for Import/Export/ Re-export

11	. Exportateur/réexportateur		PERMIS/CERTIFICAT		N°	
1		1		NC	2. Dernier	jour de
1			EXPORTATI	ON	validité	
			RÉEXPORT	ATION		
L			Com espè	rention sur le ces de flore et d	commerce into	emational ages mena
3	. Importateur	. [d'ext	inction		
		Ī	4. Pays (ré)exportateu			
	요즘 이 등 살 취 등을 내내 부모				1	
			5. Pays importateur .			
			그들 경우의	- 12 - 12	·	*
_	s. Emplacement autorisé des spécimens vivants des espèce	es inscrites	7. Autorité de délivran	39		
•	à l'annexe A, prélevés dans leur milieu naturel					
				.•	40.0	
ε	 Description des spécimens (marques, sexe/date de nais animaux vivants) 	sance des	9. Masse nette (kg)		10. Quantité	
			11. Annexe CITES	12. Annexe CE	13. Origine	14. Ob
		·	15. Pays d'origine			
			16. Numéro du permi	5	17. Date de d	lélivrance
			18. Pays de dernière			
			19. Numéro du certific	cat	20. Date de d	délivrance
L	21. Nom scientifique de l'espèce 22. Nom commun de l'espèce					
-	23. Conditions spéciales					
-	23. Conditions spéciales					
-	23. Conditions spéciales					
-		vivants son	transportés conformé	iment aux lignes	directrices de	la CITES
	Ce permis/certificat n'est valable que si les animaux matière de transport et de préparation à l'envoi d'anim mentation sur les animaux vivants publiée par l'IATA (As				directrices de n, conforméme	la CITES entàla ré
	Ce permis/certificat n'est valable que si les animaux matière de transport et de préparation à l'envoi d'anim mentation sur les animaux vivants publiée par l'IATA (As 24. La documentation de (ré)exportation délivrée par le pay	ssociation du	transport aérien intern	L'exportatio	n ⊟ Laréex	portation
	Ce permis/certificat n'est valable que si les animaux matière de transport et de préparation à l'envoi d'anim mentation sur les animaux vivants publiée par l'IATA (As 24. La documentation de (ré)exportation délivrée par le pay (ré)exportation	ssociation du	transport aérien intern	national)	n ⊟ Laréex	portation
	Ce permis/certificat n'est valable que si les animaux matière de transport et de préparation à l'envoi d'anim mentation sur les animaux vivants publiée par l'IATA (As 24. La documentation de (ré)exportation délivrée par le pay	ssociation du	transport aérien intern	□ L'exportations décrites ci-dess	n ⊟ Laréex	portation
	Ce permis/certificat n'est valable que si les animaux matière de transport et de préparation à l'envoi d'anim mentation sur les animaux vivants publiée par l'IATA (As 24. La documentation de (ré)exportation délivrée par le pay (ré)exportation \[\sigma \text{ a été présentée à l'autorité de délivrance} \]	ssociation du	25. L'importation des marchandise	□ L'exportations décrites ci-dess	n ⊟ Laréex	portation
	Ce permis/certificat n'est valable que si les animaux matière de transport et de préparation à l'envoi d'anim mentation sur les animaux vivants publiée par l'IATA (As 24. La documentation de (ré)exportation délivrée par le pay (ré)exportation \[\sigma \text{ a été présentée à l'autorité de délivrance} \]	ssociation du	25. L'importation des marchandise	□ L'exportations décrites ci-dess	n ⊟ Laréex	portation
	Ce permis/certificat n'est valable que si les animaux matière de transport et de préparation à l'envoi d'animi mentation sur les animaux vivants publiée par l'IATA (As 24. La documentation de (ré)exportation délivrée par le pay (ré)exportation a été présentée à l'autorité de délivrance doit être présentée au bureau de douane frontalier d'i	ssociation du	transport aérien intern 25. L'importation des marchandise Signature et cachet c	L'exportations décrites ci-dess	n	portation
	Ce permis/certificat n'est valable que si les animaux matière de transport et de préparation à l'envoi d'animi mentation sur les animaux vivants publiée par l'IATA (As 24. La documentation de (ré)exportation délivrée par le pay (ré)exportation a été présentée à l'autorité de délivrance doit être présentée au bureau de douane frontalier d'i	ssociation du	25. L'importation des marchandise	L'exportations décrites ci-dess	n	portation
	Ce permis/certificat n'est valable que si les animaux matière de transport et de préparation à l'envoi d'animi mentation sur les animaux vivants publiée par l'IATA (As 24. La documentation de (ré)exportation délivrée par le pay (ré)exportation a été présentée à l'autorité de délivrance doit être présentée au bureau de douane frontalier d'i	rs de	transport aérien intern 25. L'importation des marchandise Signature et cachet c	L'exportations décrites ci-dess	n 🗆 La réex us est autorisé	portation
	Ce permis/certificat n'est valable que si les animaux matière de transport et de préparation à l'envoi d'anim mentation sur les animaux vivants publiée par l'IATA (As 24. La documentation de (ré)exportation délivrée par le pay (ré)exportation a été présentée à l'autorité de délivrance doit être présentée au bureau de douane frontalier d'i	rs de	transport aérien interr 25. L'importation des marchandise Signature et cachet d	L'exportations décrites ci-dess	n 🗆 La réex us est autorisé	portation
	Ce permis/certificat n'est valable que si les animaux matière de transport et de préparation à l'envoi d'anim mentation sur les animaux vivants publiée par l'IATA (As 24. La documentation de (ré)exportation délivrée par le pay (ré)exportation a été présentée à l'autorité de délivrance doit être présentée au bureau de douane frontalier d'i	introduction	transport aérien interr 25. L'importation des marchandise Signature et cachet d Nom du fonctionnaire Lieu et date de délivir	L'exportations décrités ci-dessifficiel : chargé de la déliance :	n 🗆 La réex us est autorisé	portation
	Ce permis/certificat n'est valable que si les animaux matière de transport et de préparation à l'envoi d'animi mentation sur les animaux vivants publiée par l'IATA (As 24. La documentation de (ré)exportation délivrée par le pay (ré)exportation a été présentée à l'autorité de délivrance doit être présentée au bureau de douane frontalier d'i 26. Numéro du connaissement/de la lettre de transport aéri 27. Réservé à la douane	ien :	transport aérien interr 25. L'importation des marchandise Signature et cachet d Nom du fonctionnaire Lieu et date de délivir	L'exportations décrités ci-dessifficiel : chargé de la déliance :	n 🗆 La réex us est autorisé	portation
	Ce permis/certificat n'est valable que si les animaux matière de transport et de préparation à l'envoi d'anim mentation sur les animaux vivants publiée par l'IATA (As 24. La documentation de (ré)exportation délivrée par le pay (ré)exportation a été présentée à l'autorité de délivrance doit être présentée au bureau de douane frontalier d'i	introduction	transport aérien interr 25. L'importation des marchandise Signature et cachet d Nom du fonctionnaire Lieu et date de délivir	L'exportations décrités ci-dessifficiel : chargé de la déliance :	n 🗆 La réex us est autorisé	portation
	Ce permis/certificat n'est valable que si les animaux matière de transport et de préparation à l'envoi d'anim mentation sur les animaux vivants publiée par l'IATA (As 24. La documentation de (ré)exportation délivrée par le pay (ré)exportation a été présentée à l'autorité de délivrance doit être présentée au bureau de douane frontalier d'in 26. Numéro du connaissement/de la lettre de transport aéric 27. Réservé à la douane	ien :	transport aérien interr 25. L'importation des marchandise Signature et cachet d Nom du fonctionnaire Lieu et date de délivir	L'exportations décrités ci-dessifficiel : chargé de la déliance :	n 🗆 La réex us est autorisé	portation

FIGURE D-27 Example of European Community France CITES Permit/Certificate for Import/Export/ Re-export

Germany European Community CITES Permit/Certificate for Import/Export/ Re-export

	OPÄISCHE GEMEINSCHAFT / EUROPEAN COMMU 1. Ausführer/Wiederausführer / Exporter/Re-exporter	GENEHMIGUNG/BESCHEINIGUNG INC. AS
<u> </u>		PERMIT/CERTIFICATE
		EINFUHR / IMPORT
		AUSFUHR / EXPORT 2. Lettlet Tag der St. WIEDERAUSFUHR / RE-EXPORT 2. Last day of valued
		WIEDERAGSFORM/ RE-EXPURI
₩		Übereinkommen über den internationalen
<u>~</u>	3. Einführer / Imponer	mit detatrideten Arten freilehender Tiere un
381	d. Canding / mapone.	Canvention on International Trace in Endanger of Wild Fauna and Flora
ORIGINAL/ORIGINAL		4. (Wieder-)Ausfuhnang / Country of (re)-excort
×		
9	•	5. Einfurnanc / Country of Imper:
6		5. Emulmand 7 Colomby of Imper:
j		
	Ort, an dem lebende, der Natur entnommene Exemplare von Arten in Annang A g werden sollen / Authorized location for live wild-taken specimens of Annex A spet	
		4 / BUNDESAMT FUR NATURSCHUTZ
1		Konstantinstraße 110 D-53179 BONN
	8. Beschreibung der Exemplare (einschl. Kennzeichnung, Geschliecht und Geburtstdatum is	
	Description of specimens (inc. mans, sexidate of birth for live animals)	epender Tiere) 9. Nettomasse (kg) / Net mass (kg) 10. Menge / Quantity
		11. CITES-Annang/CITES-Accended 12. EG-Annang-EC-Acces 13. Herxuntt. Source 14. Zv
	•	15. Ursarungsland / Country or ongin
ļ		16. Genehmigung Nr. / Permit No. 17. Ausstellungsdatum / Date of iss
j		18. Letztes Wiederaustuhnand / Country of last re-exect
		19. Bescheinigung Nr. / Certificate No 20. Ausstellungsdatum / Date of iss
	21. Wissenschaftlicher Artenname / Scientific name of species	
ŀ	22. Ublicher Artenname / Common name of species	
		·
~ 1.	23. Sonderbedingungen / Special conditions	
39.73	(•
030/3973		•
Telelas 0 30 / 39 73		•
34622, feielas 030/3973		•
0/39734622, telelas 030/3973	Diese Genenmigung/Bescheinigung gilt mg, went/lebenge Tiere logter Einnaltung ge	r CITES-Leitlinen für den Transport und die Vorbereitung des Transports um Jahandan Milinauss
Non U 30/39 73 46 22, felela: 0 30/39 73	Diese Genenmigung/Bescherugung gilt mit, wenn lebenge Tiere beter Einhaltung de eines Luftransports, der Vorschritten des haufwähonalen Luftverkehrsverbandes (M transported in compience with the CTTG Gundelines for the transport and prepara	r CITES-Lettlinien für den Transport und die Vorbereitung des Transports von lebenden Wildberen oder. TA) für den Transport lebender Tiere befordert werden 7/Tiss gemiticertinizate is anly valid if live an Tibban for symmetric of live wild antmaß of, in the passe of au transport the Live Antmaß and Standards.
AU, Teleton U 30/39 73 46 22, Felelas 0 30/39 73	Diese Genenmigung/Bescherugung gilt hu, weng/ebenoe Tiere beter Einnaltung de eines Luttransports der Vorschriften des Næmfationalen Luttverkghrsveroannes (A transported in compliance with the CITES Gweelines for the transport and prepara he International Air Transport Association (IATA) 24. Die (Weeger-Ausstimmntengen des Wilder-Ausstumlanges: "Wilder-Ausstumlangen aus Wilder-Ausstumlanges (A) (International Compliance)	r CITES-Lettlinien für den Transport und die Vorbereitung des Transports von lebenden Wildberen oder. TA) für den Transport Tebender Tiere befordert werden / This permittermicate is only valid if live ani Thoman for snupment of live wild animals or, in the case of air transport, the Live Animals Regulation p
(dolmains), Lession U 3073973 46 22, Felelas U 30739 73	24. Die (Wieder-)Ausfuhrunterlagen des (Wieder-)Ausfuhrlandes (De (re)-export documental from the Spuhry of (re)-export winne per sussiellengen Begonne verpresent (feer begonne begonne verpresent	tion 25. Die Einfuhr Austuhr Wiederaustuhr
r 1. Lucobinaruj, leston 0.30/39/73 46/27, felejat 0.30/39/73	Diese Genenmgung/Bescherngung gilt hy, wenn ebende Tiere beter Einnaltung de eines Luttransporns, der Vorschniten des Neunkabonalen Luttverkightsvertnandes (Alliensborden die combination eine Menkabonalen Luttverkightsvertnandes (Alliensborden die combination auch der Vorschnitzung	tion 25. Die Einfunr Austunr Wiederaustunr The importation exportation re-exportation To ger oden beschriebenen Waren wird hiermit genennigt. / of the poods describer a
11 1 1 10:00manu, lateron U 30/39 73 46 22, faleta: U 30/39 73	24. Die (Wester-Austrumteringen des Wieder-Austrinfandes 🎾 (re)-export documentat mei der	toon 25. Die Einfunr Austunr Wiederaustunr The Importation exportation re-exportation
13973 (1868) 1 (1970) (1860) 13973 (1873) (1868) 1 (1973) 1 (1873) (1888) 1 (1873) 1	24. Die (Wester-Austrumteringen des Wieder-Austrinfandes 🎾 (re)-export documentat mei der	toon 25. Die Einfunr Austunr Wiederaustunr namy ar exportation exportation re-exportation der oden beschnebenen Waren wird hiermit genenmigt. / af me goods described a hereby permitted
eleton U30/39/34622, felela: 030/39/	24. Die (Wester-Austrumteringen des Wieder-Austrinfandes 🎾 (re)-export documentat mei der	der oben beschriebenen Waren wird hiermit genenmigt. / of the goods described a hereby permitted.
	24. Die (Wester-Austrumteringen des Wieder-Austrinfandes 🎾 (re)-export documentat mei der	toon 25. Die Einfunr Austunr Wiederaustunr romy ris der doen beschrebenen Waren wird hiermit genenmigt. / af the goods described a herepy permitted Unterschrift und Stempel der Benorde / Signature and official stamp
Total Description of the Land Comment, seeting 030/39/3462; (table 030/39/39/3	24. Die (Wester-Austrumteringen des Wieder-Austrinfandes 🎾 (re)-export documentat mei der	toon 25. Die Einfunr Austunr Wiederaustunr nomy The importation exportation re-exportation as der oden beschnebenen Waren wird hiermit genenmigt. / of the goods described a
	24. Die (Wester-Austrumteringen des Wieder-Austrinfandes 🎾 (re)-export documentat mei der	toon 25. Die Einfunr Austunr Wiederaustunr romy ris der doen beschrebenen Waren wird hiermit genenmigt. / af the goods described a herepy permitted Unterschrift und Stempel der Benorde / Signature and official stamp
2	24. Die (Weser-)Aushimmineringen des (Weder-)Aushimmandes :	25. Die Einfunr Austunr Wiederaustunr nom in exportation re-exportation oer oben beschriebenen Waren wird hiermit genenmigt. / of the goods described a hereby permitted. Unterschrift und Stembel der Benorde : Signature and official stamp.
2	24. Die (Weser-) Aushinnunteriagen des Wieder-) Aushinnlandes :	25. Die Einfunr Austunr Wiederaustunr nommt ander der Die Einfunr Name wird hiermit genenmigt. / of me goods described a herdip permitted. Unterschrift und Stembel der Benorde / Signature and official stamp. Name des ausstellenden Beamten / Name of issuing official: Ort und Datum der Ausstellung / Place and date of issue:
2	24. Die (Wester-Austruntengen aus (Wieder-)Austruntandes :	25. Die Einfunr Austunr Wiederaustunr nach in der des ausstellenden Beamten / Name of issuing afficial: Ort und Datum der Ausstellung / Place and date of issuie: Unterschrift und Stempel der Benorde / Signature and official stamp:
,2	24. Die (Wester-) Austruntenigen des (Wieder-) Austruntandes :	25. Die Einfunr Austunr Wiederaustunr nord in exportation re-exportation re-exportation re-exportation oer oben beschreibenen Waren wird hiermit genenmigt. / of the goods described a hereby permitted Unterschrift und Stembel der Benorde : Signature and official stamp: Name des ausstellenden Beamten / Name of issue: Ort und Datum der Ausstellung / Place and date of issue: Unterschrift und Stembel der Benorde / Signature and official stamp:
_2	24. Die (Weser-Austinnunteriagen des Wieder-Austinnfandes :	25. Die Einfunr Austunr Wiederaustunr nord in exportation re-exportation re-exportation re-exportation oer oben beschreibenen Waren wird hiermit genenmigt. / of the goods described a hereby permitted Unterschrift und Stembel der Benorde : Signature and official stamp: Name des ausstellenden Beamten / Name of issue: Ort und Datum der Ausstellung / Place and date of issue: Unterschrift und Stembel der Benorde / Signature and official stamp:

FIGURE D-28 Example of Germany European Community CITES Permit/Certificate for Import/Export/ Re-export

Ghana CITES Permit/Certificate for Export/Re-export/Import/Other

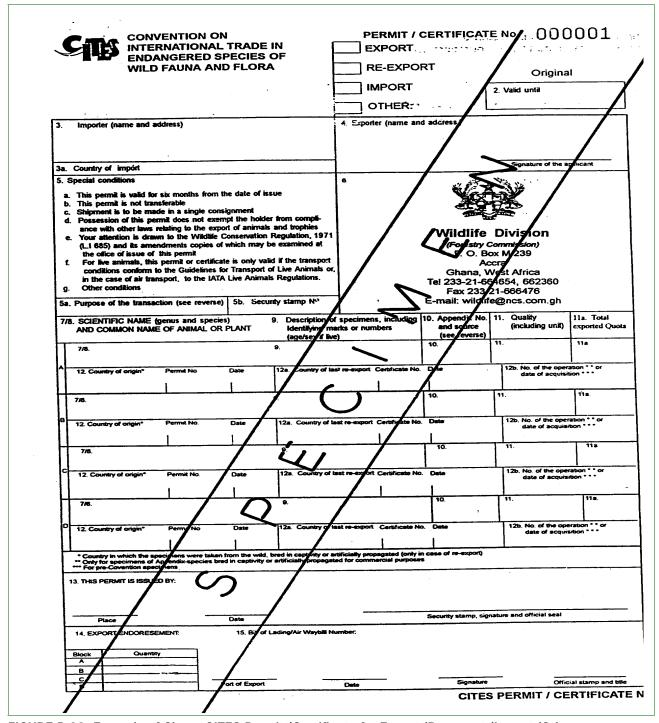


FIGURE D-29 Example of Ghana CITES Permit/Certificate for Export/Re-export/Import/Other

Guatemala CITES Permit for Export/Re-export/Import

CITS		CERTIFICA	. #f			COM
ONVENCION SOBRE EL AMENAZADAS DE FA	UNA Y FLO	ORA SILVESTRE (VAL DE ESPEC CITES)	IES .	PERMISO NUME PERMISO NUME REPORTACIO REPORTACIO MPORTACIO 1. VALIDO HASTA	ON SEE 125
3. TIMBRE-CITES.nombre y dirección	n de autoridad	·	4. DESTIN	ATARIO U ORIG	EN DEL EMBARQUE	en en
The state of the s		*State ** Security Se				
	No. T.	ANULA	<u> </u>	\$ to a	or and the second	
5. TITULAR DEL PERMISO (Nombre identificación dirección.)	L		6. COND	NCIONES ESPEC		(100)
		• • •				
7. NOMBRES (Común y clentifico del drimal o pio	3. Di (N	SCRIPCION o. de identedad.sexo)	9. APENDICE Y I	PROCEDENCIA	10. CANTIDAD (NGTHERO, Lettro	n y Peeo Kg
^				•	1. 1.	
		•	11. PAIS DE ORIG	EN	12. PERMISO No.	
B		·, • ·		•		
		<i>:</i> .	11. PAIS DE ORIG	EN	12. PERMISO No.	
C .						<u>ح</u>
**************************************			11. PAIS DE ORIG	EN A	12. PERMISO No.	
D.		••				
		'. ·	11. PAIS DE ORIG	EN	12. PERMISO No.	•
E.						
		ADO	11. PAIS DE ORIG	EN	12. PERMISO No.	
13. OBSERVACIONES	ARILL					
14.	•		· · · · · ·	· · · · · · · · · · · · · · · · · · ·	. <u>50</u>	
FIRMA AUTORIDAD CIE	MIRCA	LUGAR	Y FECHA	NUTIN	A AUTORIDAD ADMINIS	TRATIVA
15. COMPROBACION DE EXPORTACION/IMPORTACION No. Permiso:	16. 0	CONOCIMIENTO DE EME		17. Este CERT sello y la	IFICADO es válido so Firma Oficiales.	
ITEM CANTIDAL		PUERTO DE EXPORTACIO	N/IMPORTACION		e de la companya de l	
B	_				. ·	
			•	1 .	•	

FIGURE D-30 Example of Guatemala CITES Permit for Export/Re-export/Import

Guyana CITES Permit/Certificate for Export/Re-export/Import/Other

\		ENDANGER	ONAL TRAD	OF	EXPORT	•	T/CERTIFICATE	
		WILD FAUN	A AND FLOI	RA	RE-EXPO	DRT	Original	-1
	•				IMPORT		2. Valid until	
_					OTHER:		2. Valid Until	
1	3. Importer (name and ac	ldr ess)			4. Exporter / Re-ex	porter (name and addre	ss, country)	
				,				
				• .				
-	3a. Country of import			· · · · · · · · · · · · · · · · · · ·	4			
5	5. Special conditions				6. Name, address, r	national seal/stamp and	country of Management Au	of the applicant
								•
5	For live animals, this pe to the Guidelines for Tr Live Animals Regulation a. Purpose of the transacti	ns.	only valid if the trans nals or, in the case of 5b. Security starn	sport conditions conform air transport, to the IATA p N°		Office 295 Qu	ildlife Division of the President uamina Street Cummingsburg etown NA	
7	./8. SCIENTIFIC NAME (ge AND COMMON NAME	nus and species) OF ANIMAL OR PL	ANT	Description of spe identifying marks	cimens, including	10. Appendix No.	11. Quantity (including unit)	11a. Total expo
<u> </u>	7./8.			(age/sex if live)		(see reverse)	including dring	Guota
				9.	•	10.	11.	11a.
A	12. Country of origin *	Permit No.	Date	12a. Country of last re	export Certificate No.	Date	12b. No. of the oper	ation * * or
					1	ľ	date of acquisi	tion * * *
	7./8.			9.		10.	11.	11a.
В	12. Country of arigin *	Permit No.	Deta	Transcription of			<u> </u>	
		1	1	12a. Country or last re	export Certificate No.	Oate I	12b. No. of the oper date of acquisit	
	7./8.	1		9.		10.	11.	11a.
С				•			-	
	12. Country of origin *	Permit No.	Date	12a. Country of last re-	export Certificate No.	Date	12b. No. of the operadate of acquisit	stion * * or
-	7./8.						Uste di acquisit	
	736.			9.	·	10.	11.	11a
이	12. Country of origin *	Permit No.	Date	12a Country of last ca	export Certificate No.		1	
		1	1	133.353.10	(Date	12b. No. of the opera date of acquisiti	
	* Country in which the	specimens were to	ken from the wild, br	ed in captivity or artificially	propagated (only in case	of re-export)		
		specimens	s Gred III Captivity of	r artificially propagated for o	ommercial purposes			
13.	THIS PERMIT IS ISSUED	BY:						
			•					
	·							
	Place		Date		Sec	zurity stamp, signature a	ind official seal	
14.	EXPORT ENDORSEMENT	:	15. Bill of Ladir	ng/Air Way-bill Number:				-
		uantity						
	A B				1.0			
		i i						

FIGURE D-31 Example of Guyana CITES Permit for Export/Re-export/Import/Other

Honduras CITES Permit/Certificate for Export/Re-export/Import/Other

		INTERNACIO AMENAZADA SILVESTRES	NAL DE ESPEC AS DE FAUNA	Y FLORA	RE-EXPORTAC		Origin	ıal
					IMPORTAC	CION	2. Válido hasta e	al .
					OTRO:			
3.	Importador (nombre)	dirección)			Exportador (nombr	e y dirección, país)		
3a.	País de importación							
	transporte se siustan	Este permiso o certifica e las Directrices CITES o, a la Regismentacion c	do es válido sólo si las s sobre el transporte de a le la IATA sobre el transpi Sb. Estampilla de segi	nimales vivos o, en orte de animales vivos.	S. Nombre direction	Secret Despa Bouler Avenid Teguc	y pais de la Autoridad Admir taría de Recursos I scho Ministerial vard Centroamério da La Fao igalpa M.D.C. DURAS, C.A.	Naturales
			SD. Estampina de sego		especimenes: marcas o	10. Apendice	11. Cantidad (incluso la	11a. Total export
7.7	B. NOMBRE CIENTIFIC Y NOMBRE COMUN	DEL ANIMAL O PLANT	A.	números de identifi vivos)	icación (edad/sexo, si	y origen (véase al dorso)	unidad de medida)	Cupo
	7./8.			9.	·	10.	11.	11a.
^	12. Pais de origen ★	Permiso N°	Fecha	12a. País de la última reexportación	N° de certificado	o Fecha	12b. N° de la operac fecha de adquir	itón * * o sición * * *
寸	7./8.			9.		10.	11.	11a.
В								
	12. País de origen s	Permiso N*	Fecha	12a. País de la última reexportación	Nº de certificado	o Fecha	12b. Nº de la operac fecha de adqui	
	7./8.			9.		10.	11.	11a.
С	12. País de origen s	Permiso N°	Fech a	12a. País de la última reexportación	N° de certificado	o Fecha	12b. N° de la operac fecha de adqui	
_	7./8.			9.		10.	11.	11a.
	735.						1	
D	12. País de origen 1	Permiso N°	Fecha	12a. País de la última reexportación	N° de certificad	o Fecha	12b. Nº de la operac fecha de adqui	ción * * o isición * * *
\vdash	* Pais en el que le * Solamente para * * Para los especia PERMISO EXPEDIDO	los especimenes de es nenes preconvención	recolectados en la natur pecies incluidas en el A	aleza, criados en cautivid péndice I criados en cauti	dad o reproducidos artifici ividad o reproducidos arti	almente (sólo en caso ificialmente con fines c	de reexportación) comerciales	
	Lugar		Fecha		Esti	ampilla de seguridad, f	firma y sello oficiales	
1.	4. APROBACION DE LA	EXPORTACION:	15. Nº de conoc	imiento de embarque/car	ta de porte aereo:			
F	Sección	Cantidad						
	В		1					
ı	С		Puerto de export		Fecha	Firm	Se Se	llo y cargo oficiales

FIGURE D-32 Example of Honduras CITES Permit for Export/Re-export/Import/Other

Indonesia CITES Permit for Export/Import/Re-export/Other




FIGURE D-33 Example of Indonesia CITES Permit for Export/Import/Re-export/Other

Italy European Community CITES Permit/Certificate for Import/Export/ Re-export

1	1. Esponatore/Riespontatore / Exponer/Re-exponter		LICENZA/CERTIFIC	ATO~ N.~	******
Ч	1. Esponatore/Hesponatore J. Expone//He-expone/	$\sim\sim\sim$	PERMIT-CERTIFICA	TE ~	******
-1		$\sim\sim\sim$	☐ IMPORTX		
		~~~~	~~~~~~	$\infty$	
4		~~~~~	EXPORT:	2 Dhi	no giorno di validità / Last day di va
		$\infty$		xxx	
7		· · · · · · · · · · · · · · · · · · ·	RE-EXPOR		
	~~~~~~~~~~~~~~~~~~~~~~~~~~~~~~~~~~~~~~	*****			
	3. importatore / importer	>>>>>>	Conv	enzione sui	commercio internazionale
		~~~~			di fauna selvatiche minacciat
2		<del>~~</del> ~~~~.		ziòne 📉	
9		$\Longrightarrow$	- 4: Paese di (ri)esportaz		
5±		xxxxx	5. Paese di mporazion		
৵		$\sim\sim\sim$	2 - Sadad til tilborgson	********	
$\stackrel{\sim}{\sim}$	6. Indurizzo autorizzato présso il quale saranno custoditi gli esemplar dall'ambiente naturale delle specie dell'allegato A	ri vivi prelevati	Y. Organo or gestione of	THE RESIDENCE AND CO	
$\stackrel{\smile}{\simeq}$			CORPO FORF	STALE DI	Cumerno y Issuing Management Auti
싓		$\infty$			
			SERVIZIO CIT	ESCOCO	
1:1		<u> </u>			
্র	8. Descrizione degli esemplari (comprest marcature, sessò, dala c	ji nascita per	9 Massa nefta (kg) 7 N	er mass (kg)	10 Quantité / Quantity
÷f	gli animali vivi) L Descripțion of specimens	$\sim\sim\sim$	~~~~~	$\sim \sim$	<u>ستستست</u>
7			.11.Appendice GITES	12. Allegato C	E 13 Fonte / Source 14. Scopo / P.
: ]				1~~~~~	
			15. Paese di origine / Ci	ountry of ongin	
. 4			·····	$\sim\sim\sim$	
. [		والوالبالم للمبالمية	16. N. licenza / Permit A	<b>V</b> OYYYYYY	17: Data di niascio / Date di
			(,,,,,,,,,,,,,,,,,,,,,,,,,,,,,,,,,,,,,,	<u> </u>	
			18. Paese di ultima riest	portazione / Cou	intry of last re-export
-				~~~~~~	
- 1			19. N. di certificato / Ce	rtificate No 🔷	20. Data di rilascio / Date of il
	21. Nome scientifico delle specie / Scientific name of species  22. Nome comune delle specie / Common name of species		19. N. di certificato / Ce	entilicate No	20. Data di Wasco / Date di W
	Nome scientifico delle specie / Scientific name of species     Nome comune delle specie / Common name of species		19. N. di certificato / Ce	rivicate No	20. Data di Wasco / Date di W
	Nome scientifico delle specie / Scientific name of species     Nome comune delle specie / Common name of species		19 N di certificato Ce	miricate 140	20. Data di Nasco / Date di il
	Nome scientifico delle specie / Scientific name of species     Nome comune delle specie / Common name of species		19 Nr di cerrificato / Ce	Wificate NO	20. Data di Wasco / Date di il
	Nome scientifico delle specie / Scientific name of species     Nome comune delle specie / Common name of species		19. Nr di certificato / Ce	ntificate 140	-20. Data di Wasco / Date di R
	Nome scientifico delle specie / Scientific name of species     Nome comune delle specie / Common name of species		19. N. di certificato / Ce	milicate No	20. Data di Wasco / Date di R
	Nome scientifico delle specie / Scientific name of species     Nome comune delle specie / Common name of species		19 N: di certificato / Ce	milicate No	-20. Data di viasco / Date di i
	21. Nome scientifico delle specie / Scientific name of species  22. Nome comune delle specie / Common name of species  23. Annotazioni particolari / Special conditions	ii trasporto è e		Visco outs CI	FS rev. il transport a la gregatizzana
	21. Nome scientifico delle specie / Scientific name of species  22. Nome comune delle specie / Common name of species  23. Annotazioni particolari / Special conditions  23. Annotazioni particolari / Special conditions  La presente licenza o il presente certificato sono validi solo se ai trassporto di annati vivo , micaso di trassporto eereo, ralle noto ai trassporto di annati vivo , micaso di trassporto eereo, ralle noto	me concernen	flettuato ir conformità alla	tioner grude CIT	TES per il trasporto e la preparazione sociazione internazionale referenzione internazionale referenzionale referenzione internazionale referenzionale referenzionale referenzionale referenzionale referenzionale referenzi
	21. Nome scientifico delle specie / Scientific name of species  22. Nome comune delle specie / Common name of species  23. Annotazioni particolari / Special conditions  23. Annotazioni particolari / Special conditions  La presente licenza o il presente certificato sono validi solo se ai trassporto di annati vivo , micaso di trassporto eereo, ralle noto ai trassporto di annati vivo , micaso di trassporto eereo, ralle noto	me concernen	flettuato ir conformità alla	tioner grude CIT	TES per il trasporto e la preparazione sociazione internazionale referenzione internazionale referenzionale referenzione internazionale referenzionale referenzionale referenzionale referenzionale referenzionale referenzi
\\\\\\\\\\\\\\\\\\\\\\\\\\\\\\\\\\\\\\	21. Nome scientifico delle specie / Scientific name of species  22. Nome comune delle specie / Common name of species  23. Annotazioni particolari / Special conditions  23. Annotazioni particolari / Special conditions  24. La presente licenza o il presente certificato sono validi solo se serie) / The permiticerificate is only valid if live arimate are transco di Live-Wild-Animals of in the case of lar riangoon, Wile Tive of Live-Wild-Animals of in the case of lar riangoon, Wile Tive	me concernent sported in comp 'Ariim'als' Regul	flettuato in conformata allea un instrucción de la priminimati internacional del la priminimati internaci	irrae guida Cili e dalla IATA (Ass Jelines for the Tr	TES per il trasporto e la preparazione sociazione internazionale referenzione internazionale referenzionale referenzione internazionale referenzionale referenzionale referenzionale referenzionale referenzionale referenzi
<b>\\\\</b>	21. Nome scientifico delle specie / Scientific name of species  22. Nome comune delle specie / Common name of species  23. Annotazioni particolari / Special conditions  23. Annotazioni particolari / Special conditions  24. La presente licenza o il presente certificato sono validi solo se ai trassporto di ammali vivi o, m caso di trassporto sereo, rale non aerei) / The permiticaminato o in me caso di mansporto sereo, rale non  26. La bocumentazione di presente certificato sono validi solo se  26. La bocumentazione di presente certificate propositione del piese di 10/esporta	me concernent sported in comp 'Ariim'als' Regul	flettuato in conformata alle a gir animai with cittes Guic afforis pubblicate animai with cittes Guic afforis pubblished by the fi	home gouds CIT is distinct for the Tri warmariorier Art In Name Tri warmar	ES per il trasporto e la preparazione lociazione internazionale relativo del preparazione relativo del preparazione relativo del preparazione la preparazione la preparazione la preparazione del preparazione la preparazione
	21. Nome scientifico delle specie / Scientific name of species  22. Nome comune delle specie / Common name of species  23. Annotazioni particolari / Special conditions  23. Annotazioni particolari / Special conditions  24. La presente licenza o il presente certificato sono validi solo se serie) / The permiticerificate is only valid if live arimate are transco di Live-Wild-Animals of in the case of lar riangoon, Wile Tive of Live-Wild-Animals of in the case of lar riangoon, Wile Tive	me concernent sported in comp 'Ariim'als' Regul	flettuato in conformula alle upir animali vivi gubblicati di la conformula alle upir animali vivi gubblicati di la conformula alle di la conformula di la confo	F kinner gouds CITI e dalls IAT A (Assigner for the Tr warmarforder Auf	ES per il trasporto e la preparazione lociazione internazionale role insporti arisporti arisport
\\\\\\\\\\\\\\\\\\\\\\\\\\\\\\\\\\\\\\	21. Nome scientifico delle specie / Scientific name of species  22. Nome comune delle specie / Common name of species  23. Annotazioni particolari / Special conditions  23. Annotazioni particolari / Special conditions  La presente licanza o il presente certificato sono validi solo se el trasporto di animali vivi o, en caso di frasporto geneo, alle non serie) / The permiticarificate is ority validi il vive animalis are trans of Live Wild Animalis ori fin fine case of an managioni, vive Tule  24. La idocumentazioni di piùspioritazione (al piaete di finesporta)  3. stata consegnata all'Autorità di filiaggo	rme concernents sported in corns Arimets Regul	flettuato ir conformula alle in gri animali wir gubblicate ilience with the CITES Guic allifor's pbbs/sider by tifer in the CITES Guic alliformation in the CI	F kinner gouds CITI e dalls IAT A (Assigner for the Tr warmarforder Auf	ES per il trasporto e la preparazione lociazione internazionale role insporti arisporti arisport
	21. Nome scientifico delle specie / Scientific name of species  22. Nome comune delle specie / Common name of species  23. Annotazioni particolari / Special conditions  23. Annotazioni particolari / Special conditions  24. La presente licenza o il presente certificato sono validi solo se ai trassporto di ammali vivi o, m caso di trassporto sereo, rale non aerei) / The permiticaminato o in me caso di mansporto sereo, rale non  26. La bocumentazione di presente certificato sono validi solo se  26. La bocumentazione di presente certificate propositione del piese di 10/esporta	rme concernents sported in corns Arimets Regul	flettuato in conformali alla igli animali veri conformali per conformation in	v knes guda CITi e data kt 7 k (ke kelinek for file Tr valerradorder Air exposi- pore le autorizate bed sibolier is file	ES per il trasporto e la preparazione sociazione internazionele del trasporta ratsonale del trasporta ratsonale del responsazione internazionele del trasportarione del responsazione del respon
\\\\\\\\\\\\\\\\\\\\\\\\\\\\\\\\\\\\\\	21. Nome scientifico delle specie / Scientific name of species  22. Nome comune delle specie / Common name of species  23. Annotazioni particolari / Special conditions  23. Annotazioni particolari / Special conditions  La presente licanza o il presente certificato sono validi solo se el trasporto di animali vivi o, en caso di frasporto geneo, alle non serie) / The permiticarificate is ority validi il vive animalis are trans of Live Wild Animalis ori fin fine case of an managioni, vive Tule  24. La idocumentazioni di piùspioritazione (al piaete di finesporta)  3. stata consegnata all'Autorità di filiaggo	rme concernents sported in corns Arimets Regul	flettuato in conformula alle upir animali vivi gubblicati di la conformula alle upir animali vivi gubblicati di la conformula alle di la conformula di la confo	v knes guda CITi e data kt 7 k (ke kelinek for file Tr valerradorder Air exposi- pore le autorizate bed sibolier is file	ES per il trasporto e la preparazione sociazione internazionele del trasporta ratsonale del trasporta ratsonale del responsazione internazionele del trasportarione del responsazione del respon
\\\\\\\\\\\\\\\\\\\\\\\\\\\\\\\\\\\\\\	21. Nome scientifico delle specie / Scientific name of species  22. Nome comune delle specie / Common name of species  23. Annotazioni particolari / Special conditions  23. Annotazioni particolari / Special conditions  La presente licanza o il presente certificato sono validi solo se el trasporto di animali vivi o, en caso di frasporto geneo, alle non serie) / The permiticarificate is ority validi il vive animalis are trans of Live Wild Animalis ori fin fine case of an managioni, vive Tule  24. La idocumentazioni di piùspioritazione (al piaete di finesporta)  3. stata consegnata all'Autorità di filiaggo	rme concernents sported in corns Arimets Regul	flettuato in conformali alla igli animali veri conformali per conformation in	v knes guda CITi e data kt 7 k (ke kelinek for file Tr valerradorder Air exposi- pore le autorizate bed sibolier is file	ES per il trasporto e la preparazione sociazione internazionele del trasporta ratsonale del trasporta ratsonale del responsazione internazionele del trasportarione del responsazione del respon
\\\\\\\\\\\\\\\\\\\\\\\\\\\\\\\\\\\\\\	21. Nome scientifico delle specie / Scientific name of species  22. Nome comune delle specie / Common name of species  23. Annotazioni particolari / Special conditions  23. Annotazioni particolari / Special conditions  La presente licanza o il presente certificato sono validi solo se el trasporto di animali vivi o, en caso di frasporto geneo, alle non serie) / The permiticarificate is ority validi il vive animalis are trans of Live Wild Animalis ori fin fine case of an managioni, vive Tule  24. La idocumentazioni di piùspioritazione (al piaete di finesporta)  3. stata consegnata all'Autorità di filiaggo	rme concernents sported in corns Arimets Regul	flettuato in conformali alla igli animali veri conformali per conformation in	v knes guda CITi e data kt 7 k (ke kelinek for file Tr valerradorder Air exposi- pore le autorizate bed sibolier is file	ES per il trasporto e la preparazione sociazione internazionele del trasporta ratsonale del trasporta ratsonale del responsazione internazionele del trasportarione del responsazione del respon
	21. Nome scientifico delle specie / Scientific name of species  22. Nome comune delle specie / Common name of species  23. Annotazioni particolari / Special conditions  23. Annotazioni particolari / Special conditions  La presente licanza o il presente certificato sono validi solo se el trasporto di animali vivi o, en caso di frasporto geneo, alle non serie) / The permiticarificate is ority validi il vive animalis are trans of Live Wild Animalis ori fin fine case of an managioni, vive Tule  24. La idocumentazioni di piùspioritazione (al piaete di finesporta)  3. stata consegnata all'Autorità di filiaggo	rme concernents sported in corns Arimets Regul	flettuato ir conformula alia igli anim milioti iris cutti substituti su	v knae grude CIT in de datte NT A (An An A	ES per il trasporto e la preparazione sociazione internazionale ridei trasporti arisporti arispo
	21. Nome scientifico delle specie / Scientific name of species  22. Nome comune delle specie / Common name of species  23. Annotazioni particolari / Special conditions  23. Annotazioni particolari / Special conditions  La presente licanza o il presente certificato sono validi solo se el trasporto di animali vivi o, en caso di frasporto geneo, alle non serie) / The permiticarificate is ority validi il vive animalis are trans of Live Wild Animalis ori fin fine case of an managioni, vive Tule  24. La idocumentazioni di piùspioritazione (al piaete di finesporta)  3. stata consegnata all'Autorità di filiaggo	rme concernents sported in corns Arimets Regul	flettuato ir conformula alia igli anim milioti iris cutti substituti su	v knae grude CIT in de datte NT A (An An A	ES per il trasporto e la preparazione sociazione internazionele del trasporta ratsonale del trasporta ratsonale del responsazione internazionele del trasportarione del responsazione del respon
	21. Nome scientifico delle specie / Scientific name of species  22. Nome comune delle specie / Common name of species  23. Annotazioni particolari / Special conditions  23. Annotazioni particolari / Special conditions  La presente licanza o il presente certificato sono validi solo se eli trasporto di animali vivi o en caso di ritarsporto sereo ralle non serei) / The permiticariticate is only validi il live animalis are trans of Live Weld Animalis or il rifer Calse or alle ritorio di presentazione di presentazio	me concernent protection of control of contr	flettuato ur conformata alle urgii animali vevi gubblicate iliance vinti inte-CITES Guota iliance vinti portationo della melitri tri utili se finite o (Inficale).	vineer grucis. CIT is daile 147 A (Assistant for the Trivial Tarlor Trivial	ES per il trasporto e la preparazione sociazione internazionale del trasporti arisportazione internazionale del trasporti arisporti aris
	21. Nome scientifico delle specie / Scientific name of species  22. Nome comune delle specie / Common name of species  23. Annotazioni particolari / Special conditions  23. Annotazioni particolari / Special conditions  La presente licanza o il presente certificato sono validi solo se el trasporto di animali vivi o, en caso di frasporto geneo, alle non serie) / The permiticarificate is ority validi il vive animalis are trans of Live Wild Animalis ori fin fine case of an managioni, vive Tule  24. La idocumentazioni di piùspioritazione (al piaete di finesporta)  3. stata consegnata all'Autorità di filiaggo	me concernent protection of control of contr	flettuato ur conformata alle urgii animali vevi gubblicate iliance vinti inte-CITES Guota iliance vinti portationo della melitri tri utili se finite o (Inficale).	vineer grucis. CIT is daile 147 A (Assistant for the Trivial Tarlor Trivial	ES per il trasporto e la preparazione sociazione internazionale del trasporti arisportazione internazionale del trasporti arisporti aris
	21. Nome scientifico delle specie / Scientific name of species  22. Nome comune delle specie / Common name of species  23. Annotazioni particolari / Special conditions  23. Annotazioni particolari / Special conditions  24. La presente licenza o il presente certificato sono validi solo se el trasporto dell'internativo di entre serie) / The permiticertificate se only valid il vive antimata are trasporto di l'internativo di Environazioni del controle dell'internativo di Environazioni del controle dell'internativo di Environazioni del consente di introduzioni dell'internativo di environazioni di en	me concernent ported in comp. Artimats Ragul Stone Concernent Page 1997 (1997) (1997) (1997) (1997) (1997) (1997) (1997) (1997) (1997) (1997) (1997) (1997) (1997) (1997) (1997) (1997) (1997) (1997) (1997) (1997) (1997) (1997) (1997) (1997) (1997) (1997) (1997) (1997) (1997) (1997) (1997) (1997) (1997) (1997) (1997) (1997) (1997) (1997) (1997) (1997) (1997) (1997) (1997) (1997) (1997) (1997) (1997) (1997) (1997) (1997) (1997) (1997) (1997) (1997) (1997) (1997) (1997) (1997) (1997) (1997) (1997) (1997) (1997) (1997) (1997) (1997) (1997) (1997) (1997) (1997) (1997) (1997) (1997) (1997) (1997) (1997) (1997) (1997) (1997) (1997) (1997) (1997) (1997) (1997) (1997) (1997) (1997) (1997) (1997) (1997) (1997) (1997) (1997) (1997) (1997) (1997) (1997) (1997) (1997) (1997) (1997) (1997) (1997) (1997) (1997) (1997) (1997) (1997) (1997) (1997) (1997) (1997) (1997) (1997) (1997) (1997) (1997) (1997) (1997) (1997) (1997) (1997) (1997) (1997) (1997) (1997) (1997) (1997) (1997) (1997) (1997) (1997) (1997) (1997) (1997) (1997) (1997) (1997) (1997) (1997) (1997) (1997) (1997) (1997) (1997) (1997) (1997) (1997) (1997) (1997) (1997) (1997) (1997) (1997) (1997) (1997) (1997) (1997) (1997) (1997) (1997) (1997) (1997) (1997) (1997) (1997) (1997) (1997) (1997) (1997) (1997) (1997) (1997) (1997) (1997) (1997) (1997) (1997) (1997) (1997) (1997) (1997) (1997) (1997) (1997) (1997) (1997) (1997) (1997) (1997) (1997) (1997) (1997) (1997) (1997) (1997) (1997) (1997) (1997) (1997) (1997) (1997) (1997) (1997) (1997) (1997) (1997) (1997) (1997) (1997) (1997) (1997) (1997) (1997) (1997) (1997) (1997) (1997) (1997) (1997) (1997) (1997) (1997) (1997) (1997) (1997) (1997) (1997) (1997) (1997) (1997) (1997) (1997) (1997) (1997) (1997) (1997) (1997) (1997) (1997) (1997) (1997) (1997) (1997) (1997) (1997) (1997) (1997) (1997) (1997) (1997) (1997) (1997) (1997) (1997) (1997) (1997) (1997) (1997) (1997) (1997) (1997) (1997) (1997) (1997) (1997) (1997) (1997) (1997) (1997) (1997) (1997) (1997) (1997) (1997) (1997) (1997) (1997) (1997) (1997) (1997) (1997)	flettuato ir conformala alia upir animali vivi gubblicate in interessione in the CITES Guic afforirs poblished by the the conformation of the goods design from a time from the goods design.  Thomas a time of the goods design.  Thomas a time of the goods design.	tinee gouds CIT of the first of	ES per il trasporto e la preparazione sociazione internazionale del trasporti arisporti arisport
	21. Nome scientifico delle specie / Scientific name of species  22. Nome comune delle specie / Common name of species  23. Annotazioni particolari / Special conditions  23. Annotazioni particolari / Special conditions  24. La presente licenzza o il presente certificato sono validi solo se  25. La presente licenzza o il presente certificato sono validi solo se  26. La presente licenzza o il presente certificato sono validi solo se  27. La presente licenzza o il presente certificato sono validi solo se  28. La presente licenza o il presente certificato sono validi solo se  28. La presente licenza o il presente certificato sono validi solo se  28. La presente licenza o il presente certificato sono validi solo se  28. La presente licenza o il presente certificato sono validi solo se  29. La presente licenza o il presente certificato sono validi solo se  29. La presente licenza o il presente certificato sono validi solo se  29. La presente licenza o il presente certificato sono validi solo se  29. La presente licenza o il presente certificato sono validi solo se  29. La presente licenza o il presente certificato sono validi solo se  29. La presente licenza o il presente certificato sono validi solo se  29. La presente licenza o il presente certificato sono validi solo se  29. La presente licenza o il presente certificato sono validi solo se  29. La presente licenza o il presente certificato sono validi solo se  29. La presente licenza o il presente certificato sono validi solo se  29. La presente licenza o il presente certificato sono validi solo se  29. La presente licenza o il presente certificato certificato sono validi solo se  29. La presente licenza o il presente certificato certificato sono validi solo se  29. La presente licenza o il presente certificato certificato sono validi solo se  29. La presente licenza o il presente certificato certificato sono validi solo se  29. La presente licenza o il presente certificato certificato certificato sono validi solo se  29. La presente licenza o il presente certifica	me concernent ported in compared in concerned in co	flettuato in conformatà alla su pir animai win pubblicate in interessione de la comportazion de la comportazion de la comportazion della mettra di cult-scor in in godosi descrita della mettra di cult-scor in in godosi descrita della mettra di cult-scor in in godosi descrita di culta d	tinee gouds CIT of the first of	ES per il trasporto e la preparazione sociazione internazionale del trasporti arisporti arisport
	21. Nome scientifico delle specie / Scientific name of species  22. Nome comune delle specie / Common name of species  23. Annotazioni particolari / Special conditions  23. Annotazioni particolari / Special conditions  La presente licanza o il presente certificato sono validi solo se eli trasporto di animali vivi o, m. caso di ritarsporto sereo, alle non aerei) / The permiticartificate is only validi il live animals are trans of Live Weld Animals or il miter Calse or alle ritorio di trans of Live Weld Animals or il miter Calse or alle ritorio di trans of Live Weld Animals or il miter Calse or alle ritorio di transcorto  24. La incomentazione di prisegnotazione dal piene di (thesportati deve essere consegnata all'ufficio dogenale di introduzion  26. N. della lettera di calico di trasporto aereo) (tili di Lapping Air Vi  27. Riservato all'ufficio dogenale	me concernent ported in comp. Artimats Ragul Stone Concernent Page 1997 (1997) (1997) (1997) (1997) (1997) (1997) (1997) (1997) (1997) (1997) (1997) (1997) (1997) (1997) (1997) (1997) (1997) (1997) (1997) (1997) (1997) (1997) (1997) (1997) (1997) (1997) (1997) (1997) (1997) (1997) (1997) (1997) (1997) (1997) (1997) (1997) (1997) (1997) (1997) (1997) (1997) (1997) (1997) (1997) (1997) (1997) (1997) (1997) (1997) (1997) (1997) (1997) (1997) (1997) (1997) (1997) (1997) (1997) (1997) (1997) (1997) (1997) (1997) (1997) (1997) (1997) (1997) (1997) (1997) (1997) (1997) (1997) (1997) (1997) (1997) (1997) (1997) (1997) (1997) (1997) (1997) (1997) (1997) (1997) (1997) (1997) (1997) (1997) (1997) (1997) (1997) (1997) (1997) (1997) (1997) (1997) (1997) (1997) (1997) (1997) (1997) (1997) (1997) (1997) (1997) (1997) (1997) (1997) (1997) (1997) (1997) (1997) (1997) (1997) (1997) (1997) (1997) (1997) (1997) (1997) (1997) (1997) (1997) (1997) (1997) (1997) (1997) (1997) (1997) (1997) (1997) (1997) (1997) (1997) (1997) (1997) (1997) (1997) (1997) (1997) (1997) (1997) (1997) (1997) (1997) (1997) (1997) (1997) (1997) (1997) (1997) (1997) (1997) (1997) (1997) (1997) (1997) (1997) (1997) (1997) (1997) (1997) (1997) (1997) (1997) (1997) (1997) (1997) (1997) (1997) (1997) (1997) (1997) (1997) (1997) (1997) (1997) (1997) (1997) (1997) (1997) (1997) (1997) (1997) (1997) (1997) (1997) (1997) (1997) (1997) (1997) (1997) (1997) (1997) (1997) (1997) (1997) (1997) (1997) (1997) (1997) (1997) (1997) (1997) (1997) (1997) (1997) (1997) (1997) (1997) (1997) (1997) (1997) (1997) (1997) (1997) (1997) (1997) (1997) (1997) (1997) (1997) (1997) (1997) (1997) (1997) (1997) (1997) (1997) (1997) (1997) (1997) (1997) (1997) (1997) (1997) (1997) (1997) (1997) (1997) (1997) (1997) (1997) (1997) (1997) (1997) (1997) (1997) (1997) (1997) (1997) (1997) (1997) (1997) (1997) (1997) (1997) (1997) (1997) (1997) (1997) (1997) (1997) (1997) (1997) (1997) (1997) (1997) (1997) (1997) (1997) (1997) (1997) (1997) (1997) (1997) (1997) (1997) (1997) (1997) (1997) (1997)	flettuato in conformatà alla su pir animai win pubblicate in interessione de la comportazion de la comportazion de la comportazion della mettra di cult-scor in in godosi descrita della mettra di cult-scor in in godosi descrita della mettra di cult-scor in in godosi descrita di culta d	tinee gouds CIT of the first of	ES per il trasporto e la preparazione sociazione internazionale del trasporti arisporti arisport
	21. Nome scientifico delle specie / Scientific name of species  22. Nome comune delle specie / Common name of species  23. Annotazioni particolari / Special conditions  23. Annotazioni particolari / Special conditions  24. La presente licenza o il presente certificato sono validi solo se ali trasporto di anymali vivi o in caso di trasporto seres alle en aereli / Tra permiticaminicate o montali di proporta della presentazioni di proporta della presentazioni di proporta d	me concernent ported in compared in concerned in con	flettuato in conformatà alla su pir animai win pubblicate in interessione de la comportazion de la comportazion de la comportazion della mettra di cult-scor in in godosi descrita della mettra di cult-scor in in godosi descrita della mettra di cult-scor in in godosi descrita di culta d	tinee gouds CIT of the first of	ES per il trasporto e la preparazione sociazione internazionale del trasporti arisporti arisport
	21. Nome scientifico delle specie / Scientific name of species  22. Nome comune delle specie / Common name of species  23. Annotazioni particolari / Special conditions  23. Annotazioni particolari / Special conditions  24. La presente licenza o il presente certificato sono validi solo se ali trasporto di animali vivi o in caso di trasporto sereo, rale nor aerea) / The permiticantincate is oriti validi fili partico animalis are trans  24. La biocumentazione di prisepportazione (al piagle di 10/esporta)  25. La biocumentazione di prisepportazione (al piagle di 10/esporta)  26. N. della lettera di carico di trasporto sereo (80/0/Largório): Air y  27. Riservato all' ufficio doganale.	me concernent ported in compared in concerned in co	flettuato in conformatà alla su pir animai win pubblicate in interessione de la comportazion della comportazion della comportazion della comportazion della comportazion della comportazione della co	tinee gouds CIT of the first of	ES per il trasporto e la preparazione sociazione internazionale del trasporti arisporti arisport
	21. Nome scientifico delle specie / Scientific name of species  22. Nome comune delle specie / Common name of species  23. Annotazioni particolari / Special conditions  23. Annotazioni particolari / Special conditions  La presente licenza o il presente certificato sono validi solo se eli trasporto di animali vivi o en caso di ritasporto sereo ralle non serei) / The permiticartificate is only validi il live animalis are trans of Live Weld Animalis or, in The Case or alle non  24. La inocumentazione di presente cartificato sono validi solo se al trasporto di privati di fire case or alle ritorio della transi of Live Weld Animalis or, in The Case or alle ritorio della transi of Live Weld Animalis or, in The Case or alle ritorio della transi of Live Weld Animalis or, in The Case or alle ritorio della transi of Live Weld Animalis or, in The Case or alle ritorio della transi of Live Weld Animalis or, in The Case or alle ritorio della transi of Live Weld Animalis or, in The Case or alle ritorio della transi of Live Weld Animalis or, in The Case or alle ritorio della transi of Live Weld Animalis or, in The Case or alle ritorio della transi of Live Weld Animalis or, in The Case or alle ritorio della transi of Live Weld Animalis or, in The Case or alle ritorio della transi of Live Weld Animalis or, in The Case or alle ritorio della transi of Live Weld Animalis or, in The Case or alle ritorio della transi of Live Weld Animalis or, in The Case or alle ritorio della transi of Live Weld Animalis or, in The Case or alle ritorio della transionalista dell	me concernent ported in compared in concerned in con	flettuato in conformatà alla su pir animai win pubblicate in interessione de la comportazion della comportazion della comportazion della comportazion della comportazion della comportazione della co	tinee gouds CIT of the first of	ES per il trasporto e la preparazione sociazione internazionale del trasporti arisporti arisport

FIGURE D-34 Example of Italy CITES Permit/Certificate for Import/Export/Re-export

## Japan CITES Permit for Export

		に関する条約		国輸出許可	甲硝普
Convention on Interr	Export Permit; Gov national Trade in Enda			na and Flora	
輸出許可書書号 (Export Permit No.)		不有効期限(日付 (Valid Until)	)		
•					
氏名又は名称 (This permit is issued to)					
住 所 (Address)				į	
				L	
The state of the s	t makkitus =:			. ــــــــــــــــــــــــــــــــــــ	
この許可書は、次の者が行う次の:	ものの輸出について発給で	っ な。この許可書。	い完裕を受けた	こるは、この条。	₹シタを ∫ 知して
いることを宣言する。 […] Who declares that he is aware of the p	rovisions of the Committee	for the manage of	he following	wort	
		use purpose of t		т	
附属書Ⅰ)、附属書Ⅱ)、に掲げる 種の学名及び俗名	標本 Specimen(s)  部分 Part(s)		性 別 Sex	数 量 Quantity	金 額 Value
Species listed in Appendix I	派生物 Derivative(s)	ĺ	1		* e100
Appendix II of the Convention	(産品の種類) (indi	1	及び大きさ Size		_
(scientific and common name)	の区分 type o	f product)			
			T		
•		İ			
			1		
-		ļ		İ	
·			[		
			輸出又は再	輸出の別 (Expo	rt or Re-expor
飼育により繁殖された場所又は栽培	された場所				
	された場所				
	された場所		输出許可書	番号及び発行	
(bred in captivity or cultivated in)	された場所		输出許可書	F番号及び発行 rmit No., issuin	
(bred in captivity or cultivated in)	· · · · · · · · · · · · · · · · · · ·		输出許可書		
(bred in captivity or cultivated in) 任向国 (Destination)	· · · · · · · · · · · · · · · · · · ·		输出許可書		
(bred in captivity or cultivated in)	,		輸出許可書 (Export Per		g country)
(bred in captivity or cultivated in)  仕向国 (Destination)  输入業者名、住所 (Name and address of consignee)	,		輸出許可書 (Export Per	rmit No., issuin	g country)
(bred in captivity or cultivated in) 仕向国 (Destination)  輸入業者名、住所 (Name and address of consignee)			輸出許可書 (Export Per	rmit No., issuin	g country)
(bred in captivity or cultivated in)  仕向国 (Destination)  输入業者名、住所 (Name and address of consignee)			輸出許可書 (Export Per	rmit No., issuin	g country)
(bred in captivity or cultivated in)  (比向国 (Destination)  输入業者名、住所 (Name and address of consignee)  船積于定港 (Scheduled port of shipping)			輸出許可書 (Export Per — 原産国(Cor	rmit No., issuin	g country)
(bred in captivity or cultivated in)  (比向国 (Destination)  输入業者名、住所 (Name and address of consignee)  船積于定港 (Scheduled port of shipping)			輸出許可書 (Export Per — 原産国(Cor	rmit No., issuin	g country)
(注) 1. *印の欄は記入しないで下さい			輸出許可書 (Export Per — 原産国(Cor	rmit No., issuin	g country)
(注) 1. *印の欄は記入しないで下さい 2. 用紙の大きさは、日本工業規格	^。 5A列4番とする。		輸出許可書 (Export Per — 原産国(Cor	rmit No., issuin	g country)
(注) 1. ※印の欄は記入しないで下さい 2. 用紙の大きさは、日本工業児下 3. 英文のタイプ印書で記入しては、特定され	s。 SA列4番とする。 ごさい。 Lた「種の学名及び俗		輸出許可書 (Export Per — 原産国(Cor	rmit No., issuin	g country)
(注) 1. *印の欄は記入しないで下さい。また、も例の記載に対している。 とは、 *** ** ** ** ** ** ** ** ** ** ** ** *	s。 SA列4番とする。 ごさい。 Lた「種の学名及び俗	* 看 名	輸出許可書 (Export Per — 原産国(Cor	rmit No., issuin	g country)
(注) 1. ※印の欄は記入しないで下さい 2. 用紙の大きさは、日本本工業児下 3. 英文のタイプ印書で記入しては、特定され	1。 6A列4番とする。 でさい。 たで「種の学名及び俗 ラテン語で括弧書き D記載は、本邦からの	* 看 名	輸出許可書 (Export Per — 原産国(Cor	rmit No., issuin	g country)

FIGURE D-35 Example of Japan CITES Export Permit

## Malaysia CITES Permit/Certificate for Export/Re-export/Import/Other

	Original Present to Malaysian and Foreign Customs on export/re-export/impo						
		_		MALAYSIA	PER	MIT/ SIJIL NO:	
. (		NGSA MENO	ENAI SPESIES	EKSPO	RT / EXPORT RT SEMULA / F		IMPORT / IMPORT
3.	Pengimport (nama dan alami Importer (name and address)	at)		4. Pengeks	port (nama dar name and addres	alamat)	
За.	. Negara Pengimport Country of Import						tangan Pemohon
5.	Syarat-Syarat Khas /Special co	nditions		6. Nama, a	amat, op rasi	mi dan negara Piba	ak Berkuasa Pengurus ny of Management Authon
 5a.	Tujuan Urusniaga Purpose of transaction	5b. No. Se	tem / Security Stamp No.	WIII	LEMBAGA	PÉRINDUSTRIAN aysian Timber Indu	KAYII MALAYSIA
7./8	Nama Saintifik dan Nama Biasa Scientific Name and Common Name		Perihal Spesimen term pengenalan / nomber (umu hidup)     Description of specimens, inclument or numbers (age/sbs if live	r/ jantina jika	No. Apendiks/ sumber Appendix No./Source	11. Isipadu (meter padu) Volume (cubic meter)	11a. Jurniah telah dieksport / Kuota Totel Exported /Quol
	7 <i>J</i> 8		9.	10		11	11a.
^	12 Negara Asal * No. Permit No Country of origin * Permit No	Tarikh Dete	17a Negata Pengeksport semu Country of best Re-export	Ma No. Sijil Certificate No.	Tarikh Dete	12b No. operasi pen No. of breeding op	nbiakan "/Tarikh pemilika peration" or date of acquisition
	7./8		9	10		11	11a.
3	12 Negara Asal * No. Permit No Country of origin* Permit No	Tarikh Dete	12a Negara Pengeksport semu Country of Last Re-export	la No. Sijil Certificate No.	Tarikh Date	12b No. operasi perr No. of breeding op	hbiakan**/Tarikh pemilikar eration** or dete of acquisition
	7.18		9.	10		11	11a.
	12 Negara Asal * No. Permit Country of origin* Permit No	Tarikh Date	2a Negara Pengeksport semul Country of Last Re-export	Certificate No	Tarikh Date	12b No. operasi perm No. of breeding ope	biakan**/Tarikh pemilikan eration** or date of ecquisition
: *	Negara di mana spea(men diperolehi (t (Country in which the specimens were thanya bagi spesimendi bawah Apendii (Only for specimens of Appendix-I specimens than the specimens of Appendix-I specimens of Appendix-I specimens of the specimens of the specimens of the specimens of the specimens of the specimens of the specimens of the specimens of the specimens of the specimens of the specimens of the specimens of the specimens of the specimens of the specimens of the specimens of the specimens of the specimens of the specimens of the specimens of the specimens of the specimens of the specimens of the specimens of the specimens of the specimens of the specimens of the specimens of the specimens of the specimens of the specimens of the specimens of the specimens of the specimens of the specimens of the specimens of the specimens of the specimens of the specimens of the specimens of the specimens of the specimens of the specimens of the specimens of the specimens of the specimens of the specimens of the specimens of the specimens of the specimens of the specimens of the specimens of the specimens of the specimens of the specimens of the specimens of the specimens of the specimens of the specimens of the specimens of the specimens of the specimens of the specimens of the specimens of the specimens of the specimens of the specimens of the specimens of the specimens of the specimens of the specimens of the specimens of the specimens of the specimens of the specimens of the specimens of the specimens of the specimens of the specimens of the specimens of the specimens of the specimens of the specimens of the specimens of the specimens of the specimens of the specimens of the specimens of the specimens of the specimens of the specimens of the specimens of the specimens of the specimens of the specimens of the specimens of the specimens of the specimens of the specimens of the specimens of the specimens of the specimens of the specimens of the specimens of the specimens of the specimens of the specimens of the specimens of t	pagi eksport sem eken (only in cas k I yang dibiakku nas bred in capti re-Convention sp	uia) e of re-sport) ung / perribiakan beradas bagi tujuai nity or artificially propogated for comm ecimens)	n komersial nercial purposes)			
3. [	PERMIT/SIJIL INI DIKELUARKAN THIS PERMIT ICERTIFICATE IS ISSUEL	OLEH:					
	Tempat .	Tarikh Dete	<i></i>	Setem Keselan	atan, tandatanga amp. signatura and	n dan cop rasmi	
	PENGESAHAN EKSPORT / EXPOR	RT ENDORSEME	NT 15. No. bil mustan/ no. Bil of leding/Air Weyb	. bil udara :	amp. signatura año	officiel seel	
	K (Block) Isipadu (Volume	<u>, , , , , , , , , , , , , , , , , , , </u>	-				

FIGURE D-36 Example of Malaysia CITES Permit/Certificate for Export/Re-export/Import/Other (Malaysian Timber Industry)

### Malaysia CITES Permit/Certificate for Export/Re-export/Import/Other

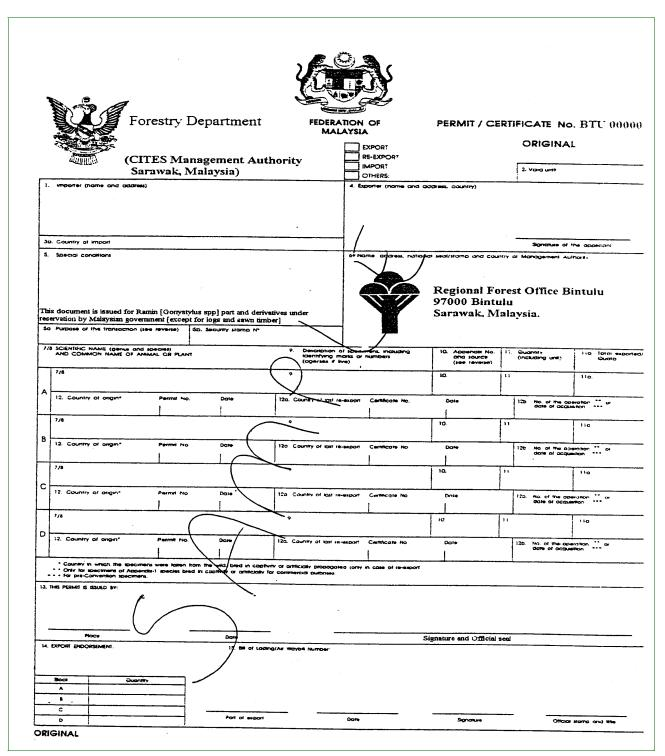


FIGURE D-37 Example of Malaysia CITES Permit/Certificate for Export/Re-export/Import/Other (Forestry Department)

## Mexico CITES Permit/Certificate for Import/Export/Re-export/Other

CHIDOS.	Mr.		_		ALOH	CE
S COOL				1	1 CERTIFICADO CITES O	IRIG:NAL No
5 7 600 6				•		
4 6 7 7 7 7 7		~		<b>\</b>	MX	
	₩ IV			•	2 VALIDO HASTA	
			CONVENCION SOBRE	EL	-	IMPORTACION
- Children	•	С	OMERCIO INTERNACI		<b></b>	EXPORTACION
SECRETARIA DE ME		D	E ESPECIES AMENAZ	ADAS		REEXPORTACION
Y RECURSOS NA 3. Cestriatano (nombre y direccion)	ATURALES	DE	FAUNA Y FLORA SILV			CTRCS
		U	4 Télular (nombre :			
3a Pais de destino 5. Condiciones especiales				on y pais de la Autoridad Administrativa		
movázación de animales vivos o, en caso de	so solo su las condiciones de l'anegorie se ajuetan a les I transporte serec a se reglamentación de la IATA sobre vos de la Iransascolon	directrices CITES pai el transporte de anim 5b. Estampilta		SUBSECRETARÍA DE G DIRECCIÓN GENERAL L AV. REVOLUCIÓN 1425 COL. TLACOPAC. DELEG. ALVARO OBRE 01040 - MÉXICO, D.F.	DE VIDA SILVESTRE. NIVEL 20.	POTECCIÓN AMBIENTA
		J				
7/6 NOMBRE COMUN Y NOMBRE CIENTIF	ico	9 Des	crecion parte o denvado; marcas o	10.Apendics y	11 Cantidad numero de	11a Total exportado /Cu
(genero y especie) del animal o planta			s de identificación (edad/sexo, vivos).	Procedences ~	especimenes y/o	
1.		l			peta neto (kg.)	
•						
12. Pais de ongen*	Permiso No.	Fecha	12s. Pais de la coexportación	No, de certificado	Fecha	12b. No. de la operacion * * o
	[	I		1		leche de la adquesicion * * *
12. Pass de ongen*	Permiso No	Fecha	12a Paiz de la última reexportación			lecha de la adquisición * * *
12. Pars de origen*	Permiso No	Facha	12a Para de la última reexportación	No de certificado	Fechs	12b No de la operación ** o
•		ļ			i	fecha de la adquisición " " "
(.	•					
12. Pais de origen*	Permisa No	Fecha	12a Pais de la ultima reexportación	phoedo	Fechs	12b. No de la operacion * * o fecha de la adquisicion * * *
	·	<u> </u>		R		fecha de la adquisición
· · · · · · · · · · · · · · · · · · ·						
12 Pars de origen*	Permiso No	Fechs	12a Para de la última reexportacion	No de certificado	Fecha	12b No de la operacion * * o
					1	fecha de la adquisición * * *
	eron capturados o recolectados en la naturaleza, nacido		ad a reproducidos artificialmente (sólo en c	aso de Reexportacion)		
* Solamente pere los especimenes del Apend **Para los especimenes pre-Convención	ice ( nacidos y chados en cautividad con fines comercia	44				
3. ESTE CERTIFICADO ES EMITID	O POR LA AUTORIDAD ADMINISTRATIVA ( RECCION GENERAL DE VIDA SILVESTRE.	CITES MEXICO.		OR GENERAL O CLEMENTE	Carri	
	MEXICO, D.F.	FECHA		N X S 1	31305	SELTO OFICIAL
4. APROBACION DE LA:			15 Conocimiento de embarque/carta de p	orte aereo	SECRETAR	<u>a de medio am</u> Ureos natural
				<del></del>	r mac	osada natukhi.
Ver Item 7 Canbo	POR LAS ADUANAS INDICA MANUAL DE PROCEDIMIENT PUBLICADO EN EL DIARIO LA FEDERACION EL 28 DE MA	OS VIGENTE, OFICIAL DE				
5	Puerto de :		FECHA	FIRMA	_	Salo y cargo oficial

FIGURE D-38 Example of Mexico CITES Permit for Export/Re-export/Import/Other

## Nepal CITES Permit/Certificate for Export/Re-export/Other

	Ministry	His Majesty's of Forests a	nd Soil C	onser	vation	No.:	
		Departmer	nt of Fore	sts		1	NEPAL
Convention on Interest Species of Wild Fa	ernational Trade in	Endangered	□ EXPO	RT PER	MIT	1. CITES STAMP	NUMBER
Species of wild Fa	una and riora	<u>.                                    </u>			CERTIFICATI	2. VALID	
5. Applicant (name, address, cour	ntry, telephone and fax	nos.)	OTHE	R CERT	IFICATE		m / d)
					Other Information	4. Purpos	e of the transa
5. Exporter (name, address, coun	try, telephone and fay a		7. Consigne		ms Compulsory ess. country, telepho		
				·			
8. Scientific name (genus and species)	9. Common name	10. Description of marks, and age/sex	special size.	II. Appen	dix 12. Source	13. Quantity & Unit	14. Export Quota
Sa. Country of origin	Permit No.	Date	15b. Country of las	re-export C	ertificate No.	Date	16. Pre-Conven (date of acquisition
7. The undersigned hereby certifies that a	Il information given in this a	(y/m/d)	Depart P.O.Bo	ment of Fore: a : 20607, Ba 977-1-422757	ate is issued by/Manag sts barmahal, Kathmandu 74, 4220303, 4221231, 1		
Name:	Title:	(y / m / d)		/ m / d)		Stamp of Mana	gement Author
<ol> <li>Export/Re-Export Endorsement The Custome Official inspecting ships exportation/re-exportation must enter quantities of specimens being exported</li> </ol>	the actual l/re-exported	outation/re-exportation  Shipping Containere			21. Importing Customs the Inspecting Offic	Office Stamp, Sign al	atore and Date o
				-	Signature		Date
RIGINAL COPY TO BE RETAINED BY GOND COPY TO BE RETAINED BY HIRD COPY DEPARTMENT OF FORI	CUSTOM OFFICE OF N						

FIGURE D-39 Example of Nepal CITES Permit/Certificate for Export/Re-export/Other

## Nicaragua CITES Permit for Export/Re-export/Import

Cata	CONVENCION SOBRE EL COMERCINTERNACIONAL DE ESPECIES	. = = = = = = = = = = = = = = = = = = =	ACION Origin	al 00000
	AMENAZADAS DE FAUNA Y FLOF SILVESTRES		DRTACION	2. Válido hasta el
		IMPORTA	ACION	
3. Destinatario (nomi	bre y dirección)	4. Titular (nombra	y dirección, país)	
3s. País de destino				
5. Condiciones exper	ciates			país de la Autoridad Administrativa
Pare animales vivo tan a las directrics aérec, a la reglame Estempila de segurida	os: Este permiso es vátido sélo el las condiciones de transport es citas sobre el transporte de enimeles vivos o, en caso del t entación de la IATA sobre el transporte de animales vivos. Id Nº	to se sing.	KI A	inisterio del Ambiente Recursos Naturales (ARENA) m. 12 1/2 Carretera Norte pdo. no. 5123 ANAGUA NICARAGUA
7./8. NOMBRE COMUI DEL ANIMAL O P	N Y NOMBRE CIENTIFICO (género y especie) 9. Dese NLANTA vivo	cripción parte o derivado; marcas o seros de identificación (edad/sexo si s)		11a. Cantidad: número de especimenes yo peso neto (Kg.)
A.	<del></del>		+	
			12. País de origen e	Permiso N° y facha
8.				
			12 País de origen +	Parmiso N* y fecha
C.			<u> </u>	<u> </u>
			12 Pals de origen <del>v</del>	Permiso N° y fechs
a.				, 4:
			12 País de origen e	Permiso N° y fecha
E.			ļ	
-				
			12 Pals de origen s	Permiso N° y fecha
E.				1
			1	
			12 País de origen <del>s</del>	Permiso N* y techa
	cual los especimenes fueron capturados o recolectados en la S EMITIDO POR LA AUTORIDAD SIGUIENTE:	naturaleza, nacidos y criedos en cau	rtividad o reproducidos artif	ficialmente (sólo en caso de reexportación
12 23 27 27 27 27 27	SEMINOS ON EX ASIGNADO SIGNADO.			
14. APROBACION DE	Fecha  LA EXPORTACION: 15. Concentrator	Firma o de embrarque/certa de porte aéreo:	Selio y cargo oficiales	Estempille de segurio
Veritems 7	Cantidad		-	
<u>с</u> в				
£ F	Puerto de exportación	Feche	Firme	Selle y cargo oficia
<del></del>	<del></del>			1150 N° 00000

FIGURE D-40 Example of Nicaragua CITES Permit for Export/Re-export/Import

#### Panama CITES Permit for Export/Re-export/Import

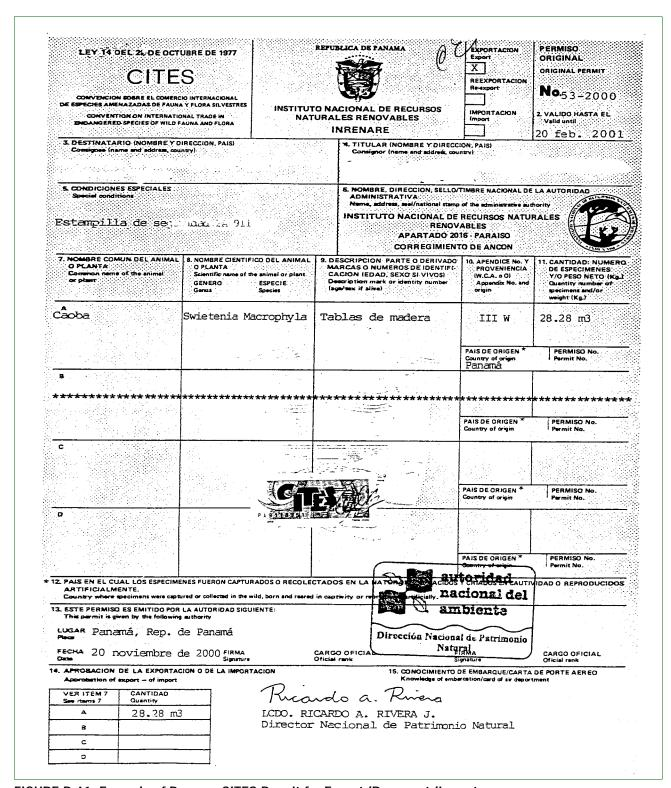


FIGURE D-41 Example of Panama CITES Permit for Export/Re-export/Import

## Paraguay CITES Permit/Certificate for Export/Re-export/Import/Other

2	AME SILVI	NAZADAS ESTRES	DE FAUNA	Y FLORA	RE-EXPOR	TACION	Original	
					IMPORTAC	ION	2. Válido hasta el	
					OTRO:		2. Valido fiasta el	
3. 1	mportador (nombre y direcció	n)			4. Exportador / reexpo	rtador (nombre y direc	ción, país)	
3a. í	País de importación	<del></del>		······	+		Firma del s	olicitante
	Condiciones especiales				6. Nombre, dirección,	sello/timbre nacional	y país de la Autoridad Admin	istrativa
	Para animales vivos : Este pen transporte se ajustan a las Dir caso de transporte sérso, a la Ri Fin de la transacción (Véase a	ectrices CITES so eglementación de	bre el transporte de	e animales vivos o, en esporte de animales vivos.		ි්ි) Calle ජූදුර Gral	ina CITES-Paragua Azara 1888 esq. Aquino INCIÓN, PARAGU	
7./6	B. NOMBRE CIENTIFICO (géner Y NOMBRE COMUN DEL AN	/o y especie) HMAL O PLANTA	•		s especimenes: marcas o ificación (edad/sexo, si	10. Apéndice y origen (véase al dorso)	11. Cantidad (incluso la unidad de medida)	11a. Total exporta Cupo
T	7./8.		* .	9.		10.	11.	11a.
			Fecha	12a. Pais de la última	N° de certificado	y Fecha	12b. Nº de la operac	ión * * a
	12. Pais de origen * P	ermiso N°	recna	reexportación	1	1	fecha de adqui	sición * * *
7	7./8.			9.	· · · · · · · · · · · · · · · · · · ·	10.	11.	11a.
в	12. País de origen ★ P	'ermiso N°	Fecha	12a. País de la último reexportación	n N° de certificad	o Fecha	12b. N° de la operad fecha de adqui	
4	7./8.			9.		10.	11.	11a.
С				· · · · · · · · · · · · · · · · · · ·				<u></u>
٠	12. País de origen ★ I	Permiso N*	Fecha	12a. Pais de la últim reexportación	a N° de certificad	lo Fecha	12b. N° de la opera fecha de adqu	
	7./8.			9.		10.	11.	11a. ~
D								
	12. País de origen *	Permiso N*	Fecha	12a. País de la últim reexportación	na N° de certificad	do Fecha	12b. N° de la opera facha de adqu	ición * * 0 isición * * *
-	* Pais en el que los espe	cimenes fueron I	ecolectados en la r	saturaleza, criados en cautir	vidad o reproducidos artific	cialmente (sólo en case	o de reexportación)	
	* * Solamente para los es * * Para los especimenes	pecimenes de esp preconvención	oecies incluidas en	al Apéndice I crisdos en ca	utividad o reproducidos ar	tificialmente con fines	comerciales	
'	3. PERMISO EXPEDIDO POR:							
	Lugar	_	Fecha		Es	itampilla de seguridad	, firma y sello oficiales	
Γ	14. APROBACION DE LA EXPO	RTACION:	15. N° de c	onocimiento de embarque/	carta de porte aéreo:			
F	Sección Ca	ntidad	1					
F	A 8							
<b>L</b>			1					

FIGURE D-42 Example of Paraguay CITES Permit for Export/Re-export/Import

## Peru CITES Permit/Certificate for Export/Re-export/Import/Other

AMENIZADAS DE FAUNA Y FLORA SILVESTRES  ARE-EXPORTACION  TOTRO:  1. Importación función y dirección  1. Importación función y dirección  1. Importación función y dirección  1. Importación función y dirección  1. Importación función y dirección  1. Importación función y dirección  1. Importación función y dirección  1. Importación función y dirección función de la función de la condiciones de propertion de la función de la función de la función de la función de la función de la función de la función de la función de la función de la función de la función de la función de la función de la función de la función de la función de la función de la función de la función de la función de la función de la función de la función de la función de la función de la función de la función de la función de la función de la función de la función de la función de la función de la función de la función de la función de la función de la función de la función de la función de la función de la función de la función de la función de la función de la función de la función de la función de la función de la función de la función de la función de la función de la función de la función de la función de la función de la función de la función de la función de la función de la función de la función de la función de la función de la función de la función de la función de la función de la función de la función de la función de la función de la función de la función de la función de la función de la función de la función de la función de la función de la función de la función de la función de la función de la función de la función de la función de la función de la función de la función de la función de la función de la función de la función de la función de la función de la función de la función de la función de la función de la función de la función de la función de la función de la función de la función de la función de la función de la función de la función de la función de la función de la función de la función de la función de la función de	l		TERNACIO	N SOBRE EL NAL DE ESP	ECIES	EXPORTAC		/ CERTIFICADO	<b>№</b> 0000
DOTRO:  2. Vidide heats of OTRO:  3. Experisator transfers y diversion, pastal  3. Experisator transfers y diversion, pastal  3. Experisator transfers y diversion, pastal  4. Experisator transfers y diversion, pastal  5. Conditionan expectation  4. Newmen, diversion, saliditimen nacronal y past de la Autoridad Adminisatorire months of the Conditionan de pastal de la Conditionan de pastal de la Conditionan de pastal de la Conditionan de pastal de la Conditionan de pastal de la Conditionan de pastal de la Conditionan de pastal de la Conditionan de pastal de la Conditionan de pastal de la Conditionan de pastal de la Conditionan de pastal de la Conditionan de pastal de la Conditionan de pastal de la Conditionan de pastal de la Conditionan de pastal de la Conditionan de pastal de la Conditionan de pastal de la Conditionan de pastal de la Conditionan de pastal de la Conditionan de pastal de la Conditionan de pastal de la Conditionan de pastal de la Conditionan de pastal de la Conditionan de pastal de la Conditionan de pastal de la Conditionan de pastal de la Conditionan de pastal de la Conditionan de pastal de la Conditionan de la Conditionan de la Conditionan de la Conditionan de la Conditionan de la Conditionan de la Conditionan de la Conditionan de la Conditionan de la Conditionan de la Conditionan de la Conditionan de la Conditionan de la Conditionan de la Conditionan de la Conditionan de la Conditionan de la Conditionan de la Conditionan de la Conditionan de la Conditionan de la Conditionan de la Conditionan de la Conditionan de la Conditionan de la Conditionan de la Conditionan de la Conditionan de la Conditionan de la Conditionan de la Conditionan de la Conditionan de la Conditionan de la Conditionan de la Conditionan de la Conditionan de la Conditionan de la Conditionan de la Conditionan de la Conditionan de la Conditionan de la Conditionan de la Conditionan de la Conditionan de la Conditionan de la Conditionan de la Conditionan de la Conditionan de la Conditionan de la Conditionan de la Conditionan de la Con	2			AS DE FAUN	A Y FLORA	RE-EXPOR	TACION	Origin	nal
The do important y direction  1. Experitation (committee y direction)  2. Paid do important of institution Particular (committee)  3. Paid do important on a plantia of the Autoritied Administrative of the Confidence of the State of the Confidence of the State of the Confidence of the State of the Confidence of the State of the Confidence of the State of the Confidence of the State of the Confidence of the Confidence of the Confidence of the Confidence of the Confidence of the Confidence of the Confidence of the Confidence of the Confidence of the Confidence of the Confidence of the Confidence of the Confidence of the Confidence of the Confidence of the Confidence of the Confidence of the Confidence of the Confidence of the Confidence of the Confidence of the Confidence of the Confidence of the Confidence of the Confidence of the Confidence of the Confidence of the Confidence of the Confidence of the Confidence of the Confidence of the Confidence of the Confidence of the Confidence of the Confidence of the Confidence of the Confidence of the Confidence of the Confidence of the Confidence of the Confidence of the Confidence of the Confidence of the Confidence of the Confidence of the Confidence of the Confidence of the Confidence of the Confidence of the Confidence of the Confidence of the Confidence of the Confidence of the Confidence of the Confidence of the Confidence of the Confidence of the Confidence of the Confidence of the Confidence of the Confidence of the Confidence of the Confidence of the Confidence of the Confidence of the Confidence of the Confidence of the Confidence of the Confidence of the Confidence of the Confidence of the Confidence of the Confidence of the Confidence of the Confidence of the Confidence of the Confidence of the Confidence of the Confidence of the Confidence of the Confidence of the Confidence of the Confidence of the Confidence of the Confidence of the Confidence of the Confidence of the Confidence of the Confidence of the Confidence of the Confidence of the Confidence of the						IMPORTAC	CION		
3. Part de progratador (nombre y directidos)  3. Partir de progratador (nombre y directidos)  5. Cardidianos especiales  6. Description de cardidianos especiales  6. Description de cardidianos especiales  7. Partir de la progratado especiales  7. Description de cardidianos especiales  8. Description de cardidianos especiales  8. Description de cardidianos especiales  8. Description de cardidianos especiales  8. Description de cardidianos especiales  8. Description de cardidianos especiales  9. Description de cardidianos especiales  9. Description de cardidianos especiales  9. Description de cardidianos especiales  9. Description de cardidianos especiales  9. Description de cardidianos especiales  9. Description de cardidianos especiales  9. Description de cardidianos especiales  10. 11. Trais de cardidianos especiales  11. Partir de cardidianos especiales  11. Partir de cardidianos especiales  11. Partir de cardidianos especiales  11. Partir de cardidianos especiales  11. Partir de cardidianos especiales  11. Partir de cardidianos especiales  11. Partir de cardidianos especiales  11. Partir de cardidianos especiales  11. Partir de la cardidianos especiales  11. Partir de la cardidianos especiales  11. Partir de la cardidianos especiales  11. Partir de la cardidianos especiales  11. Partir de la cardidianos es especiales  11. Partir de la cardidianos es especiales  11. Partir de la cardidianos es especiales  11. Partir de la cardidianos es especiales  11. Partir de la cardidianos es especiales  12. Partir de la cardidianos es especiales  12. Partir de la cardidianos es especiales  12. Partir de la cardidianos es especiales  12. Partir de la cardidianos es especiales  12. Partir de la cardidianos es especiales  12. Partir de la cardidianos es especiales  12. Partir de la cardidianos es especiales  13. Partir de la cardidianos es especiales  14. Partir de la cardidianos es especiales  15. Partir de la cardidianos es especiales  16. Description es especiales  17. Partir de cardidianos es especiales  17. Partir de l						OTBO:		2. Válido hasta el	ı
26. Pail de Importación  E. Condiciones especiales  E. Describiones especiales  Instituto Nacional de Recursos Naturales (INRENA) Calle Diecisiete N° 355 (Los Petirrojos) Unitariación El Edelomar sea de importación de la Managementa de selidación de la Managementa de la Managementa de la Managementa de la Managementa de la Managementa de la Managementa de la Managementa de la Managementa de la Managementa de la Managementa de la Managementa de la Managementa de la Managementa de la Managementa de la Managementa de la Managementa de la Managementa de la Managementa de la Managementa de la Managementa de la Managementa de la Managementa de la Managementa de la Managementa de la Managementa de la Managementa de la Managementa de la Managementa de la Managementa de la Managementa de la Managementa de la Managementa de la Managementa de la Managementa de la Managementa de la Managementa de la Managementa de la Managementa de la Managementa de la Managementa de la Managementa de la Managementa de la Managementa de la Managementa de la Managementa de la Managementa de la Managementa de la Managementa de la Managementa de la Managementa de la Managementa de la Managementa de la Managementa de la Managementa de la Managementa de la Managementa de la Managementa de la Managementa de la Managementa de la Managementa de la Managementa de la Managementa de la Managementa de la Managementa de la Managementa de la Managementa de la Managementa de la Managementa de la Managementa de la Managementa de la Managementa de la Managementa de la Managementa de la Managementa de la Managementa de la Managementa de la Managementa de la Managementa de la Managementa de la Managementa de la Managementa de la Managementa de la Managementa de la Managementa de la Managementa de la Managementa de la Managementa de la Managementa de la Managementa de la Managementa de la Managementa de la Managementa de la Managementa de la Managementa de la Managementa de la Managementa de la Managementa de la Managementa de la Managementa de la Managementa	_	mnostarior incombre y d	icención)				e y dirección, país) ·		· · · · · · · · · · · · · · · · · · ·
E. Nombrouse supersistes  Personal part of the Australiand Administrators  Entitudo Nacional de Recursos  Naturales (INRENA)  Calle Discisiotes N° 355 (Los Petitrojos)  Urbanizacion El Palomar  San Isladro—Apartado Postal 4452  Urbanizacion El Palomar  San Isladro—Apartado Postal 4452  Urbanizacion El Palomar  San Isladro—Apartado Postal 4452  Urbanizacion El Palomar  San Isladro—Apartado Postal 4452  Urbanizacion El Palomar  San Isladro—Apartado Postal 4452  Urbanizacion El Palomar  San Isladro—Apartado Postal 4452  Urbanizacion El Palomar  San Isladro—Apartado Postal 4452  Urbanizacion El Palomar  San Isladro—Apartado Postal 4452  Urbanizacion El Palomar  San Isladro—Apartado Postal 4452  Urbanizacion El Palomar  San Isladro—Apartado Postal 4452  Urbanizacion El Palomar  San Isladro—Apartado Postal 4452  Urbanizacion El Palomar  San Isladro—Apartado Postal 4452  Urbanizacion El Palomar  San Isladro—Apartado Postal 4452  Urbanizacion El Palomar  San Isladro—Apartado Postal 4452  Urbanizacion El Palomar  San Isladro—Apartado Postal 4452  Urbanizacion El Palomar  San Isladro—Apartado Postal 4452  Urbanizacion El Palomar  San Isladro—Apartado Postal 4452  Urbanizacion El Palomar  San Isladro—Apartado Postal 4452  Urbanizacion El Palomar  San Isladro—Apartado Postal 4452  Urbanizacion El Palomar  San Isladro—Apartado Postal 4452  Urbanizacion El Palomar  San Isladro—Apartado Postal 4452  Urbanizacion El Palomar  San Isladro—Apartado Postal 4452  Urbanizacion El Palomar  San Isladro—Apartado Postal 4452  Urbanizacion El Palomar  San Isladro—Apartado Postal 4452  Urbanizacion El Palomar  San Isladro—Apartado Postal 4452  Urbanizacion El Palomar  San Isladro—Apartado Postal 4452  Urbanizacion El Palomar  San Isladro—Apartado Postal 4452  Urbanizacion El Palomar  San Isladro—Apartado Postal 4452  Urbanizacion El Palomar  San Isladro—Apartado Postal 4452  Urbanizacion El Palomar  San Isladro—Apartado Postal 4452  Urbanizacion El Palomar  San Isladro—Apartado Postal 4452  Urbanizacion El Palomar  San Isladro—Apartado Po		inportation (manner ) 4				[			
E. Nombrouse supersistes  Personal part of the Australiand Administrators  Entitudo Nacional de Recursos  Naturales (INRENA)  Calle Discisiotes N° 355 (Los Petitrojos)  Urbanizacion El Palomar  San Isladro—Apartado Postal 4452  Urbanizacion El Palomar  San Isladro—Apartado Postal 4452  Urbanizacion El Palomar  San Isladro—Apartado Postal 4452  Urbanizacion El Palomar  San Isladro—Apartado Postal 4452  Urbanizacion El Palomar  San Isladro—Apartado Postal 4452  Urbanizacion El Palomar  San Isladro—Apartado Postal 4452  Urbanizacion El Palomar  San Isladro—Apartado Postal 4452  Urbanizacion El Palomar  San Isladro—Apartado Postal 4452  Urbanizacion El Palomar  San Isladro—Apartado Postal 4452  Urbanizacion El Palomar  San Isladro—Apartado Postal 4452  Urbanizacion El Palomar  San Isladro—Apartado Postal 4452  Urbanizacion El Palomar  San Isladro—Apartado Postal 4452  Urbanizacion El Palomar  San Isladro—Apartado Postal 4452  Urbanizacion El Palomar  San Isladro—Apartado Postal 4452  Urbanizacion El Palomar  San Isladro—Apartado Postal 4452  Urbanizacion El Palomar  San Isladro—Apartado Postal 4452  Urbanizacion El Palomar  San Isladro—Apartado Postal 4452  Urbanizacion El Palomar  San Isladro—Apartado Postal 4452  Urbanizacion El Palomar  San Isladro—Apartado Postal 4452  Urbanizacion El Palomar  San Isladro—Apartado Postal 4452  Urbanizacion El Palomar  San Isladro—Apartado Postal 4452  Urbanizacion El Palomar  San Isladro—Apartado Postal 4452  Urbanizacion El Palomar  San Isladro—Apartado Postal 4452  Urbanizacion El Palomar  San Isladro—Apartado Postal 4452  Urbanizacion El Palomar  San Isladro—Apartado Postal 4452  Urbanizacion El Palomar  San Isladro—Apartado Postal 4452  Urbanizacion El Palomar  San Isladro—Apartado Postal 4452  Urbanizacion El Palomar  San Isladro—Apartado Postal 4452  Urbanizacion El Palomar  San Isladro—Apartado Postal 4452  Urbanizacion El Palomar  San Isladro—Apartado Postal 4452  Urbanizacion El Palomar  San Isladro—Apartado Postal 4452  Urbanizacion El Palomar  San Isladro—Apartado Po									
E. Nombrouse supersistes  Personal part of the Australiand Administrators  Entitudo Nacional de Recursos  Naturales (INRENA)  Calle Discisiotes N° 355 (Los Petitrojos)  Urbanizacion El Palomar  San Isladro—Apartado Postal 4452  Urbanizacion El Palomar  San Isladro—Apartado Postal 4452  Urbanizacion El Palomar  San Isladro—Apartado Postal 4452  Urbanizacion El Palomar  San Isladro—Apartado Postal 4452  Urbanizacion El Palomar  San Isladro—Apartado Postal 4452  Urbanizacion El Palomar  San Isladro—Apartado Postal 4452  Urbanizacion El Palomar  San Isladro—Apartado Postal 4452  Urbanizacion El Palomar  San Isladro—Apartado Postal 4452  Urbanizacion El Palomar  San Isladro—Apartado Postal 4452  Urbanizacion El Palomar  San Isladro—Apartado Postal 4452  Urbanizacion El Palomar  San Isladro—Apartado Postal 4452  Urbanizacion El Palomar  San Isladro—Apartado Postal 4452  Urbanizacion El Palomar  San Isladro—Apartado Postal 4452  Urbanizacion El Palomar  San Isladro—Apartado Postal 4452  Urbanizacion El Palomar  San Isladro—Apartado Postal 4452  Urbanizacion El Palomar  San Isladro—Apartado Postal 4452  Urbanizacion El Palomar  San Isladro—Apartado Postal 4452  Urbanizacion El Palomar  San Isladro—Apartado Postal 4452  Urbanizacion El Palomar  San Isladro—Apartado Postal 4452  Urbanizacion El Palomar  San Isladro—Apartado Postal 4452  Urbanizacion El Palomar  San Isladro—Apartado Postal 4452  Urbanizacion El Palomar  San Isladro—Apartado Postal 4452  Urbanizacion El Palomar  San Isladro—Apartado Postal 4452  Urbanizacion El Palomar  San Isladro—Apartado Postal 4452  Urbanizacion El Palomar  San Isladro—Apartado Postal 4452  Urbanizacion El Palomar  San Isladro—Apartado Postal 4452  Urbanizacion El Palomar  San Isladro—Apartado Postal 4452  Urbanizacion El Palomar  San Isladro—Apartado Postal 4452  Urbanizacion El Palomar  San Isladro—Apartado Postal 4452  Urbanizacion El Palomar  San Isladro—Apartado Postal 4452  Urbanizacion El Palomar  San Isladro—Apartado Postal 4452  Urbanizacion El Palomar  San Isladro—Apartado Po									•
Pitro minimale, vivines i fate permise o exercision de se condiciones de extrançorios as apostes a las Directricas CTES sobre el transporte de animales vivos a, en caso de transporte as apostes a las Directricas CTES sobre el transporte de animales vivos a, en caso de transporte as apostes a las Directricas CTES sobre el transporte de animales vivos a, en caso de transporte as apostes a las Directricas CTES sobre el transporte de animales vivos a, en caso de transporte a la Directricas de la condiciones de las provincios de las expensiones de las provincios de las expensiones contratos de la condiciones de la condiciones de la condiciones de la condiciones de la condiciones de la condiciones de la condiciones de la condiciones de la condiciones de la condiciones de la condiciones de la condiciones de la condiciones de la condiciones de la condiciones de la condicione de la condiciones de la condiciones de la condiciones de la condiciones de la condiciones de la condicione de la condicione de la condicione de la condicione de la condicione de la condicione de la condicione de la condicione de la condicione de la condicione de la condicione de la condicione de la condicione de la condicione de la condicione de la condicione de la condicione de la condicione de la condicione de la condicione de la condicione de la condicione de la condicione de la condicione de la condicione de la condicione de la condicione de la condicione de la condicione de la condicione de la condicione de la condicione de la condicione de la condicione de la condicione de la condicione de la condicione de la condicione de la condicione de la condicione de la condicione de la condicione de la condicione de la condicione de la condicione de la condicione de la condicione de la condicione de la condicione de la condicione de la condicione de la condicione de la condicione de la condicione de la condicione de la condicione de la condicione de la condicione de la condicione de la condicione de la condicione de la condicione de la condicione de la	3a. 1	Pels de importación							
T.A. NOMBRE CENTRICO (shows a wasseled)  T.A. NOMBRE CONUN DEL ANIMAL O PLANTA.  S. Description de les expessionness marcias o númera de identificación tededrises, si virgina y origen refere ad demandad incluso la unided de medidad medidad medidad medidad medidad medidad medidad medidad medidad medidad medidad medidad medidad medidad medidad medidad medidad medidad medidad medidad medidad medidad medidad medidad medidad medidad medidad medidad medidad medidad medidad medidad medidad medidad medidad medidad medidad medidad medidad medidad medidad medidad medidad medidad medidad medidad medidad medidad medidad medidad medidad medidad medidad medidad medidad medidad medidad medidad medidad medidad medidad medidad medidad medidad medidad medidad medidad medidad medidad medidad medidad medidad medidad medidad medidad medidad medidad medidad medidad medidad medidad medidad medidad medidad medidad medidad medidad medidad medidad medidad medidad medidad medidad medidad medidad medidad medidad medidad medidad medidad medidad medidad medidad medidad medidad medidad medidad medidad medidad medidad medidad medidad medidad medidad medidad medidad medidad medidad medidad medidad medidad medidad medidad medidad medidad medidad medidad medidad medidad medidad medidad medidad medidad medidad medidad medidad medidad medidad medidad medidad medidad medidad medidad medidad medidad medidad medidad medidad medidad medidad medidad medidad medidad medidad medidad medidad medidad medidad medidad medidad medidad medidad medidad medidad medidad medidad medidad medidad medidad medidad medidad medidad medidad medidad medidad medidad medidad medidad medidad medidad medidad medidad medidad medidad medidad medidad medidad medidad medidad medidad medidad medidad medidad medidad medidad medidad medidad medidad medidad medidad medidad medidad medidad medidad medidad medidad medidad medidad medidad medidad medidad medidad medidad medidad medidad medidad medidad medidad medidad medidad medidad medidad medidad medidad medidad medidad medidad medida		Pere animales vivos: El transporte se ajustan a caso de transporte aéreo	les Directrices CITES , a la Reglamentación	e se endos ATAI el el de la IATA sobre el es	de animales vivos o, en inspone de animales vivos.		Instituto I Naturales Calle Diec Urbaniza San Isidm	Nacional de Recu (INRENA) cisiete Nº 355 (Lo cíon El Palomar o – Apartado Pos	ırsos s Petirrojós)
richments de identificación (ededreso, si verigen préses al deres de constituent de identificación (ededreso, si verigen préses al deres de constituent de identificación (ededreso, si verigen préses al deres de la operación e e e funcha de adquisición e e funcha de adquisición e e funcha de adquisición e e funcha de adquisición e e funcha de adquisición e e e funcha de adquisición e e e funcha de adquisición e e e funcha de adquisición e e e funcha de adquisición e e e funcha de adquisición e e e funcha de adquisición e e e funcha de adquisición e e e funcha de adquisición e e e funcha de adquisición e e e funcha de adquisición e e e funcha de adquisición e e e funcha de adquisición e e e funcha de adquisición e e e e funcha de adquisición e e e e funcha de adquisición e e e e funcha de adquisición e e e e funcha de adquisición e e e e funcha de adquisición e e e e funcha de adquisición e e e e funcha de adquisición e e e e funcha de adquisición e e e e funcha de adquisición e e e e funcha de adquisición e e e funcha de adquisición e e e e funcha de adquisición e e e e funcha de adquisición e e e e funcha de adquisición e e e e funcha de adquisición e e e e funcha de adquisición e e e e funcha de adquisición e e e e funcha de adquisición e e e e funcha de adquisición e e e e funcha de adquisición e e e e funcha de adquisición e e e e funcha de adquisición e e e e experimenta funcha en adquisición e e e e experimenta funcha en adquisición e e e e experimenta funcha en adquisición e e e e experimenta funcha en adquisición e e e e experimenta funcha en adquisición e e e experimenta funcha en adquisición e e e e experimenta funcha en adquisición e e e experimenta funcha en adquisición e e e e experimenta funcha en adquisición e e e e experimenta funcha en adquisición e e e experimenta funcha en adquisición e e experimenta funcha en adquisición e e experimenta funcha en adquisición e experimenta funcha en experimenta funcha en experimenta funcha en experimenta funcha en experimenta funcha en experimenta funcha en ex	5a.	Fin de la transacción (V	(éese al dorso)	5b. Estampilla de			1		<del>,</del>
7,6.  12. Pale de origen e Permiso N° Fechs 12a. Pale de la última nexeportación N° de certificado Feche 12b. N° de la operación e e e fechs de adquisición e e e e fechs de adquisición e e e e fechs de adquisición e e e e fechs de adquisición e e e e fechs de adquisición e e e e fechs de adquisición e e e e fechs de adquisición e e e e fechs de adquisición e e e e fechs de adquisición e e e e fechs de adquisición e e e e fechs de adquisición e e e e fechs de adquisición e e e e fechs de adquisición e e e e fechs de adquisición e e e e fechs de adquisición e e e e fechs de adquisición e e e e e fechs de adquisición e e e e fechs de adquisición e e e e fechs de adquisición e e e e fechs de adquisición e e e e e e expense para se acquisición e e e e fechs de adquisición e e e e e e expense para se acquisición e e e e e expense para se acquisición e e e e e expense para se acquisición e e e e e expense para se acquisición e e e e e expense para se acquisición e e e e expense para se acquisición e e e e expense para se acquisición e e e e expense para se acquisición e e e e expense para se expense e expense e expense e expense e expense e expense e expense e expense e expense e expense e expense e expense e expense e expense e expense e expense e expense e expense e expense e expense e expense e expense e expense e expense e expense e expense e expense e expense e expense e expense e expense e expense e expense e expense e expense e expense e expense e expense e expense e expense e expense e expense e expense e expense e expense e expense e expense e expense e expen	7,4	NOMBRE CIENTIFICO Y NOMBRE COMUN I	(génera y sepecie) DEL ANIMAL O PLAN	ITA.	números de idem	s especimenes: marcas o bificación (edad/esxo, si	v origen	11. Centided (incluse le unided de medide)	11a. Total exported Cupe
12. Pale de origen e Permiso N° Fache 12a. Pale de la última nº de certificado Fache 12b. N° de la operación e e e fecha de adquisición e e e e fecha de adquisición e e e e fecha de adquisición e e e e fecha de adquisición e e e e fecha de adquisición e e e e fecha de adquisición e e e e fecha de adquisición e e e e fecha de adquisición e e e e fecha de adquisición e e e e fecha de adquisición e e e e fecha de adquisición e e e e fecha de adquisición e e e e fecha de adquisición e e e e fecha de adquisición e e e e fecha de adquisición e e e e fecha de adquisición e e e e fecha de adquisición e e e e fecha de adquisición e e e e fecha de adquisición e e e e fecha de adquisición e e e e fecha de adquisición e e e e fecha de adquisición e e e e fecha de adquisición e e e e fecha de adquisición e e e e fecha de adquisición e e e e fecha de adquisición e e e e fecha de adquisición e e e e fecha de adquisición e e e e fecha de adquisición e e e e fecha de adquisición e e e e fecha de adquisición e e e e fecha de adquisición e e e e fecha de adquisición e e e e fecha de adquisición e e e e fecha de adquisición e e e e fecha de adquisición e e e e fecha de adquisición e e e e fecha de adquisición e e e e fecha de adquisición e e e e fecha de adquisición e e e e fecha de adquisición e e e e fecha de adquisición e e e e fecha de adquisición e e e e fecha de adquisición e e e e fecha de adquisición e e e e fecha de adquisición e e e e fecha de adquisición e e e e fecha de adquisición e e e e fecha de adquisición e e e e fecha de adquisición e e e e fecha de adquisición e e e e fecha de adquisición e e e e fecha de adquisición e e e e fecha de adquisición e e e e fecha de adquisición e e e e fecha de adquisición e e e e fecha de adquisición e e e e fecha de adquisición e e e e fecha de adquisición e e e e fecha de adquisición e e e e fecha de adquisición e e e e fecha de adquisición e e e e fecha de adquisición e e e e e fecha de adquisición	Т	7.6					10.	11.	11a.
7,4    8									
12. Pale de origen o Permise N°   Fecha   12a. Pale de la última resuportación   N° de certificado   Fecha   12b. N° de la operación o v o fecha de adquisición v o o fecha de adquisición v o o fecha de adquisición v o o o fecha de adquisición v o o o fecha de adquisición v o o o fecha de adquisición v o o o fecha de adquisición v o o o fecha de adquisición v o o o fecha de adquisición v o o o fecha de adquisición v o o o fecha de adquisición v o o fecha de adquisición v o o fecha de adquisición v o o fecha de adquisición v o o fecha de adquisición v o o o fecha de adquisición v o o fecha de adquisición v o o fecha de adquisición v o o fecha de adquisición v o o o fecha de adquisición v o o o fecha de adquisición v o o o fecha de adquisición v o o o fecha de adquisición v o o o fecha de adquisición v o o o fecha de adquisición v o o o fecha de adquisición v o o o fecha de adquisición v o o o fecha de adquisición v o o o fecha de adquisición v o o o fecha de adquisición v o o o fecha de adquisición v o o o fecha de adquisición v o o o fecha de adquisición v o o o fecha de adquisición v o o o fecha de adquisición v o o o fecha de adquisición v o o o fecha de adquisición v o o o o o o o o o o o o o o o o o o	^	12. País de origen #	Permiso Nº	Fecha	12e. País de la última reexportación	N° de certificad	o Feche	12b. Nº de la operac feche de adqui	ión # # e sición # # #
12. Pale de origen # Permiso N° Fecha 12a. Pale de la siltima resuportación 12a. Pale de origen # 15a. N° de la appración # # # 15a. N° de la appración # # # 15a. N° de la appración # # # 15a. N° de la appración # # # 15a. N° de la appración # # # 15a. N° de la appración # # # 15a. N° de la appración # # # 15a. N° de la appración # # # 15a. N° de la appración # # # 15a. N° de la appración # # # 15a. N° de la appración # # # 15a. N° de la appración # # # 15a. N° de la appración # # # 15a. N° de la appración # # # 15a. N° de la appración # # # 15a. N° de la appración # # # 15a. N° de la appración # # # 15a. N° de la appración # # # 15a. N° de la appración # # # 15a. N° de la appración # # # 15a. N° de la appración # # # 15a. N° de la appración # # # 15a. N° de la appración # # # 15a. N° de certificado Fecha 15a. N° de certificado Fecha 15a. N° de certificado Fecha 15a. N° de la appración # # # # # # 15a. N° de la appración # # # # # # # # # # # # # # # # # # #	-	7.JL			2.		10.	11.	11a.
12. Pale de origen # Permiso N° Feche 122. Pale de la sittima reexportación 120. 11. 110. 110. 110. 110. 110. 110.									
12. Pale de origen * Permise N*   Fachs   12a. Pale de la última rescriptación   N° de certificado   Fachs   12b. N° de la espezión * * * e fecha de adquisición * * * *	В	12. Pale de origen #	Permise N°	Feche	12a. Pale de la últim reexportación	Nº de certificac	lo Facha	12b. Nº de la opere fecha de adqui	ción # # 0 sición # # #
12. Pale de origen * Permiso N° Facha 12a. Pale de la última resuportación 10. 11. 11a.  7/8. 9. 10. 11. 11a.  12a. Pale de origen * Permiso N° Facha 12a. Pale de la última resuportación 10. 11. 11a.  12a. Pale de origen * Permiso N° Facha 12a. Pale de la última N° de certificado Facha 12b. N° de la operación * * * e facha de adquisición * * * *  # Pala en el que los especimenes harron recolectados en la naturaleza, criados en cautividad o reproducidos artificialmente del on caso de resupertación)  # * Desenverta para los especimenes de sepecias incluidas en el Apéndios I criados en cautividad o reproducidos artificialmente con finos comerciales  # * Para los especimenes proconvención  12. PERMISO EXPEDIDO POR:  Lugar Facha Estampilla de seguridad, firme y sello oficiales  14. APROBACION DE LA EXPORTACION: 15. N° de conocimiento de embarquariarta de perte aéreo:  Sección Cantidad  A Cantidad	_	7.A.			9.		10.	11.	116.
12. Pale de origen * Permiso N° Facha 12a. Pale de la última resuportación 10. 11. 11a.  7/8. 9. 10. 11. 11a.  12a. Pale de origen * Permiso N° Facha 12a. Pale de la última resuportación 10. 11. 11a.  12a. Pale de origen * Permiso N° Facha 12a. Pale de la última N° de certificado Facha 12b. N° de la operación * * * e facha de adquisición * * * *  # Pala en el que los especimenes harron recolectados en la naturaleza, criados en cautividad o reproducidos artificialmente del on caso de resupertación)  # * Desenverta para los especimenes de sepecias incluidas en el Apéndios I criados en cautividad o reproducidos artificialmente con finos comerciales  # * Para los especimenes proconvención  12. PERMISO EXPEDIDO POR:  Lugar Facha Estampilla de seguridad, firme y sello oficiales  14. APROBACION DE LA EXPORTACION: 15. N° de conocimiento de embarquariarta de perte aéreo:  Sección Cantidad  A Cantidad							<u> </u>	<u> </u>	<u> </u>
12. Pale de origen x Permiso N° Feche 12a. Pale de la última N° de certificado Fecha 12b. N° de la operación o x o fecha de adquisición o x o x o Solamonte para los especimenes de especial incluidas en el Apéndice I crisdos en cautividad o reproducidos artificialmente con fines comerciales x x o x o x o x o x o x o x o x o x o	L	12. Pels de origen w	Permiso N*	Faché	12s. Pala de la últim resuportación	e Nº de certifica	do Fecha	12b. Nº de la epera fecha de adqu	ción + + 0 ioición + + +
12. Pale de origen x Permiso N° Feche 12a. Pale de la última N° de certificado Fecha 12b. N° de la operación o x o fecha de adquisición o x o x o Solamonte para los especimenes de especial incluidas en el Apéndice I crisdos en cautividad o reproducidos artificialmente con fines comerciales x x o x o x o x o x o x o x o x o x o							1 30	<u> </u>	110.
12. Pale de origen x Permiso N° Feche 12. Pale de la última Nº de certificado Feche 125. N° de la operación resupertación 125. N° de conocimiento de embarqua/tarta de parte a depuridad. Sirme y sollo oficiales 125. N° de conocimiento de embarqua/tarta de parte adreso:  12. Pale en el que los especimenes harron recolectados en la naturaleza, criados en cautividad e repreducidos artificialmente teólo en caso de resupertación) + + * Solamente para los especimenes de especia incluidas en el Apéndice I criados en cautividad e repreducidos artificialmente con fines comerciales 4 + * Para ties especimentes preconvención  13. PERMISO EXPEDIDO POR:  Lugar Fecha Estampilla de seguridad, firme y sollo oficiales  14. APROBACION DE LA EXPORTACION: 15. N° de conocimiento de embarqua/tarta de parte aéreo:  Sección Cantidad  A Cantidad		7.A.			3.		"	1	
the Pale on sit que los especimenes human recolectados en la naturaleza, criados en coutividad o reproducidos artificialmente son finos comerciales  the Solemente para los especimenes de especias incluidas en el Apéndice I criados en eautividad o reproducidos artificialmente con finos comerciales  the Para los especimenes preconvención  13. PERMISO EXPEDIDO POR:  Lugar Fecha Estampilla do seguridad, firma y sollo oficiales  14. APROBACION DE LA EXPORTACION:  15. Nº de conocimiento de embarque/carta de parte aéres:  Sección Cantidad  A Cantidad	D	12 Pala da asias -	Pagmian M*	Farba	12a. Pala de la últim	na Nº de certifica	do Feche		
** * Solements part los especimenes preconvención  13. PERMISO EXPEDIDO POR:  Lugar Fecha Estampilla do seguridad, firma y sello oficiales  14. APROBACION DE LA EXPORTACION:  15. Nº de conocimiento de embarque/carta de porte aéreo:  Sección Cantidad  A Cantidad		, out on only on w	1	1	reexportación	1	1	fecha de adqu	Helsion + + +
13. PERMISO EXPEDIDO POR:  Lugar Feche Estampille de seguridad, firme y sello oficiales  14. APROSACION DE LA EXPORTACION:  15. Nº de conocimiente de embarqualearia de porte aéree:  Sección Camildad  A	-	# Pale on ol que la	e especimenes fuero	on recolectados en la	naturaleza, criados en cauti-	vidad o reproducidos artifi	cialmente (aólo en caeo rtificialmente con fines e	de reexportación) comerciales	
Lugar Fecha Estampilla de seguridad, firme y sello oficiales  14. APROBACION DE LA EXPORTACION:  15. Nº de conocimiento de embarque/carta de porte aéreo:  Sección Cantidad  A		# # Solements pers	nos especimenes de nonse preconvenció	ambachan iuchnigen at	a repending I dried on 60			· · · · · · · · · · · · · · · · · · ·	<del></del>
14. APROBACION DE LA EXPORTACION:  15. Nº de conocimiento de embarque/carta de porte aéreo:  Sección Cantidad  A	Ī	1. PERMISO EXPEDIDO	POR:						
14. APROBACION DE LA EXPORTACION:  15. Nº de conocimiento de embarque/carta de porte aéreo:  Sección Cantidad  A			_				er.		
14. APROBACION DE LA EXPORTACION:  15. Nº de conocimiento de embarque/carta de porte aéreo:  Sección Cantidad  A			•						
14. APROBACION DE LA EXPORTACION:  15. Nº de conocimiento de embarque/carta de porte aéreo:  Sección Cantidad  A									
Sección Cantidad	-		SVENETA MON		ronorimiento de embersuel		stampilla de seguridad.	firme y sello oficiales	
A	ľ	14. APRUSACION DE U	EXPUNIACION:	19, 19° 680 (					
	F		Cantided	7				•	
	L			$\dashv$					•

FIGURE D-43 Example of Peru CITES Permit for Export/Re-export/Import/Other

## United States CITES Permit/Certificate for Export/Re-export/Other

INTERNATIONAL TRADE IN	RE-EXPORT CER	TIFICATE	1. Original Permit/Certificate
ENDANGERED SPECIES OF WILD FAUNA AND FLORA	OTHER CERTIFIC	ATE(see bloc	2. Valid until
ress, country)	4. Consignee (name and	d address, c	ountry)
SAW	PL		
TACHED GENERAL PERMIT CONDITIONS.	5a. Purpose of Transacti	on	5b. Security No.
	6. U.S. Management Aut	hority	
	DEPARTMENT OF TH WASHINGTON, D.C. 2	JFE SERVIO IE INTERIO 10240	CE
he transport conditions comply with the CITES se Animals or, in the case of air transport, with stiffic name (genus and 19 Description of Park or D	Issuing Date AUTHORITY: Endangere		
or numbers (age/sex if I	envalue, including identify	ying marks	10. Appendix No. and Source
			11. Quantity (including units)
Permit/Certificate No.	3		11a. Total Exported/Quota
		Acres	ding Operation No.
	Date of Issue	12c. Pre-0	onvention: Date of Acquisition
9.		<u> </u>	10.
		į	Quantity (including units)
		1	1a. Total Exported/Quota
Permit/Certificate No.	Date of Issue	12b. Breed	ing Operation No.
Re-export Certificate No.	Dalast	1944	
	Date of Issue	12c. Pre-Co	privention: Date of Acquisition
nt: 14. Bill of Lading/Air Way-Bill Number nent upon st enter the eing	stamp, signature a	id only with indidate in the	nspecting official's ORIGINAL is block.
Port of Exportation / Re-exportation	nc		
<del>-  </del>			•
	rached general permit conditions.  Tached general permit of permit permit general general general general general general general general general general general general general general general general general general general general general general general general general general general general general general general general general general general general general general general general general general general general general general general general general general general general general general general general general general general general general general general general general general general general general general general general general general general general general general general general general general general general general general general general general general general general general general general general general general general general general general general general general general general general general general general general general general general general general general general general general general general general general general general general general general general general general general general general general general general general general general general general general general general general general general general general general general general general general general general general general general general general general general general general general general general general general general general general general general general general general general general general general general general general general general general general general general general general general general general general general general general general general general general general general general general general general general general general general general general general general general general general general general general general general	Permit/Certificate No.  Permit/Certificate No.  Permit/Certificate No.  Permit/Certificate No.  Permit/Certificate No.  Permit/Certificate No.  Permit/Certificate No.  Permit/Certificate No.  Permit/Certificate No.  Date of Issue  Re-export Cartificate No.  Date of Issue  Re-export Certificate No.  Date of Issue  Permit/Certificate No.  Date of Issue  Permit/Certificate No.  Date of Issue  14. Bill of Lading/Air Way-Bill Number  15. This document valid stamp, signature at each care and signature at each care and stamp.	ess, country)  4. Consignee (name and address, of the country)  5. Purpose of Transaction  6. U.S. Management Authority  DIVISION OF MANAGEMENT AUTURENT OF THE INTERIOR WASHINSTON, D.C. 20240  UNITED STATES OF AMERICA  1. Suring Date Authority: Endangered Species A AUTHORITY: Endangered Species A AUTHORITY: Endangered Species A Or numbers (age/sex if live)  9. Date of Issue 12b. Breed  Re-export Certificate No. Date of Issue 12c. Pre-Country of the country of the cou

FIGURE D-44 Example of United States CITES Permit/Certificate for Export/Re-export/Other (printed on security paper)

## United States CITES Permit/Certificate for Export/Re-export/Other

FORM 3-201A (1/97)	001111	ENTION	ON	C T EXE	PORT PERMIT		Page of
			ON AL TRADE IN		EXPORT CERTIFIC	CATE	1. Original Permit/Certificate No.
			SPECIES O	_	HER CERTIFICATE		
			AND FLORA	, In.,	HER CERTIFICATE	(300 0.00. 0)	2. Valid until
3. Permittee (name and a	ddress, count	iry)		4. Cons	ignee (name and ac	ldress, coun	itry)
	٠.						
							Ish County Storm No.
5. Special Conditions				5a. Pun	pose of Transaction		5b. Security Stamp No.
				6. U.S.	Management Author	ority	J.,,,,,,,,,,,,,,,,,,,,,,,,,,,,,,,,,,,,
					ICE OF MANAGEM		
					FISH AND WILDLIS ARTMENT OF THE		
				WAS	SHINGTON, D.C. 20 FED STATES OF A	240	
				Civil	IED STATES OF A		
							•
					A PARK		
				1			
For live animals, only ve	alid if the trans	sport condition	ns comply with the C	ITES - Issu	uing Date	United S	tates Management Authority
For live animals, only ve Guidelines for Transpor	t of Live Anim	sport condition nals or, in the o	case of air transport	, with   AUTI		d Species /	tates Management Authority Act of 1973 (16 USC 1531 et. seq
Guidelines for Transpor IATA Live Animals Regu	t of Live Anim ulations.	als or, in the o	case of air transport	, with   AUTI	HORITY: Endanger	d Species /	
Guidelines for Transpor	t of Live Anim ulations.	als or, in the o	case of air transport	, with   AUTI		d Species /	Act of 1973 (16 USC 1531 et. seq
Guidelines for Transpor IATA Live Animals Regu	t of Live Anim ulations.	als or, in the o	9. Description of numbers (	, with   AUTI	HORITY: Endanger	d Species /	Act of 1973 (16 USC 1531 et. seq 10. Appendix No. and
Guidelines for Transpor IATA Live Animals Regu	t of Live Anim ulations.	als or, in the o	9. Description of numbers (	, with   AUTI	HORITY: Endanger	d Species /	Act of 1973 (16 USC 1531 et. seq 10. Appendix No. and 10.
Guidelines for Transpor IATA Live Animals Reg. 7/8. Common Name and species) of Animal	t of Live Anim ulations.	als or, in the o	9. Description of numbers (	, with   AUTI	HORITY: Endanger ive, including identif	d Species /	Act of 1973 (16 USC 1531 et. seq 10. Appendix No. and 10. 11. Quantity (including units) 11a. Total Exported/Quota
Guidelines for Transpor IATA Live Animals Reg. 7/8. Common Name and species) of Animal	t of Live Anim ulations. 3 Scientific na or Plant	als or, in the o	d 9. Description of or numbers (	, with   AUTI	HORITY: Endanger	og Species A lying marks	Act of 1973 (16 USC 1531 et. seq 10. Appendix No. and 10. 11. Quantity (including units) 11a. Total Exported/Quota seding Operation No.
Guidelines for Transpor IATA Live Animals Reg. 7/8. Common Name and species) of Animal Scientific Name	t of Live Anim J Scientific na or Plant	als or, in the o	9. Description of or numbers (	, with   AUTI	HORITY: Endanger ive, including identif	og Species A lying marks	Act of 1973 (16 USC 1531 et. seq 10. Appendix No. and 10. 11. Quantity (including units) 11a. Total Exported/Quota
Guidelines for Transpor IATA Live Animals Reg. 7/8. Common Name and species) of Animal  Scientific Name 12. Country of Origin	t of Live Anim J Scientific na or Plant	nals or, in the diame (genus an	9. Description of or numbers (	, with   AUTI	HORITY: Endanger ive, including identification	og Species A lying marks	Act of 1973 (16 USC 1531 et. seq 10. Appendix No. and 10. 11. Quantity (including units) 11a. Total Exported/Quota seding Operation No.
Guidelines for Transpor IATA Live Animals Reg 7/8. Common Name and species) of Animal  Scientific Name  12. Country of Origin	t of Live Anim J Scientific na or Plant	nals or, in the diame (genus an	9. Description of or numbers (	, with   AUTI	HORITY: Endanger ive, including identification	og Species A lying marks	Act of 1973 (16 USC 1531 et. seq 10. Appendix No. and 10. 11. Quantity (including units) 11a. Total Exported/Quota reding Operation No.
Guidelines for Transpor IATA Live Animals Reg 7/8. Common Name and species) of Animal  Scientific Name  12. Country of Origin	t of Live Anim J Scientific na or Plant	nals or, in the diame (genus an	9. Description of or numbers (	, with   AUTI	HORITY: Endanger ive, including identification	og Species A lying marks	Act of 1973 (16 USC 1531 et. seq 10. Appendix No. and 10. 11. Quantity (including units) 11a. Total Exported/Quota reding Operation No. Convention: Date of Acquisition 10. 11. Quantity (including units)
Guidelines for Transpor IATA Live Animals Reg 7/8. Common Name and species) of Animal Scientific Name  12. Country of Origin  12a. Country of Last Re Common Name	t of Live Anim J Scientific na or Plant	nals or, in the diame (genus an	9. Description of or numbers (	, with   AUTI	HORITY: Endanger ive, including identification	og Species A lying marks	Act of 1973 (16 USC 1531 et. seq 10. Appendix No. and 10. 11. Quantity (including units) 11a. Total Exported/Quota eding Operation No. Convention: Date of Acquisition 10. 11. Quantity (including units) 11a. Total Exported/Quota
Guidelines for Transpor IATA Live Animals Reg 7/8. Common Name and species) of Animal Scientific Name  12. Country of Origin  12a. Country of Last Re Common Name	t of Live Anim J Scientific na or Plant	nals or, in the diame (genus an	g. Description of or numbers (	, with   AUTI	HORITY: Endanger ive, including identification	og Species A lying marks	Act of 1973 (16 USC 1531 et. seq 10. Appendix No. and 10. 11. Quantity (including units) 11a. Total Exported/Quota reding Operation No. Convention: Date of Acquisition 10. 11. Quantity (including units)
Guidelines for Transpor IATA Live Animals Regal 7/8. Common Name and species) of Animal Scientific Name  12. Country of Origin  12a. Country of Last Re Common Name Scientific Name	t of Live Animulations of the Control of the Control of the Control of the Control of the Control of the Control of the Control of the Control of the Control of the Control of the Control of the Control of the Control of	Permit/Certifi	g. Description of or numbers (9. )  cate No.   9.   9.   9.   9.   9.   9.   9.	, with   AUTI	Date of Issue	12b. Bre	Act of 1973 (16 USC 1531 et. seq 10. Appendix No. and 10. 11. Quantity (including units) 11a. Total Exported/Quota eding Operation No. Convention: Date of Acquisition 10. 11. Quantity (including units) 11a. Total Exported/Quota
Guidelines for Transpor IATA Live Animals Regn 7/8. Common Name and species) of Animal Scientific Name  12. Country of Origin  12a. Country of Last Re Common Name Scientific Name	t of Live Animulations of the Control of the Control of the Control of the Control of the Control of the Control of the Control of the Control of the Control of the Control of the Control of the Control of the Control of	Permit/Certifi	g. Description of or numbers (9. )  cate No.   9.   9.   9.   9.   9.   9.   9.	, with   AUTI	Date of Issue  Date of Issue	12b. Bre	Act of 1973 (16 USC 1531 et. seq. 10. Appendix No. and 10. 11. Quantity (including units) 11a. Total Exported/Quota seding Operation No. 11. Quantity (including units) 11. Quantity (including units) 11a. Total Exported/Quota seding Operation No. 11a. Total Exported/Quota seding Operation No. 11a. Total Exported/Quota seding Operation No. 11a. Total Exported/Quota seding Operation No. 11a. Total Exported/Quota seding Operation No. 11a. Total Exported/Quota seding Operation No. 11a. Total Exported/Quota seding Operation No. 11a. Total Exported/Quota seding Operation No. 11a. Total Exported/Quota seding Operation No. 11a. Total Exported/Quota seding Operation No. 11a. Total Exported/Quota seding Operation No. 11a. Total Exported/Quota seding Operation No. 11a. Total Exported/Quota seding Operation No. 11a. Total Exported/Quota seding Operation No. 11a. Total Exported/Quota seding Operation No. 11a. Total Exported/Quota seding Operation No. 11a. Total Exported/Quota seding Operation No. 11a. Total Exported/Quota seding Operation No. 11a. Total Exported/Quota seding Operation No. 11a. Total Exported/Quota seding Operation No. 11a. Total Exported/Quota seding Operation No. 11a. Total Exported/Quota seding Operation No. 11a. Total Exported/Quota seding Operation No. 11a. Total Exported/Quota seding Operation No. 11a. Total Exported/Quota seding Operation No. 11a. Total Exported/Quota seding Operation No. 11a. Total Exported/Quota seding Operation No. 11a. Total Exported/Quota seding Operation No. 11a. Total Exported/Quota seding Operation No. 11a. Total Exported/Quota seding Operation No. 11a. Total Exported/Quota seding Operation No. 11a. Total Exported/Quota seding Operation No. 11a. Total Exported/Quota seding Operation No. 11a. Total Exported/Quota seding Operation No. 11a. Total Exported/Quota seding Operation No. 11a. Total Exported/Quota seding Operation No. 11a. Total Exported/Quota seding Operation No. 11a. Total Exported/Quota seding Operation No. 11a. Total Exported/Quota seding Operation No. 11a. Total Exp
Guidelines for Transpor IATA Live Animals Reg 7/8. Common Name and species) of Animal Scientific Name  12. Country of Origin  12a. Country of Last Re Common Name  12. Country of Origin  12a. Country of Origin  12a. Country of Origin  12a. Country of Origin  12b. Country of Origin  12c. Country of Origin  12a. Country of Origin  12a. Country of Origin  12b. Country of Origin  12c. Country of Origin  12a. Country of Origin  12b. Country of Origin  12c. Country of Origin  12c. Country of Origin  12c. Country of Origin  12c. Country of Origin  12c. Country of Origin  12c. Country of Origin  12c. Country of Origin  12c. Country of Origin  12c. Country of Origin  12c. Country of Origin	export  export  export  export  modersement:  pects shipmen	Permit/Certifi Re-export Ce Re-export Ce Re-export Ce Re-export Ce Re-export Ce Re-export Ce Re-export Ce Re-export Ce Re-export Ce Re-export Ce Re-export Ce Re-export Ce Re-export Ce Re-export Ce Re-export Ce Re-export Ce Re-export Ce Re-export Ce Re-export Ce Re-export Ce Re-export Ce Re-export Ce Re-export Ce Re-export Ce Re-export Ce Re-export Ce Re-export Ce Re-export Ce Re-export Ce Re-export Ce Re-export Ce Re-export Ce Re-export Ce Re-export Ce Re-export Ce Re-export Ce Re-export Ce Re-export Ce Re-export Ce Re-export Ce Re-export Ce Re-export Ce Re-export Ce Re-export Ce Re-export Ce Re-export Ce Re-export Ce Re-export Ce Re-export Ce Re-export Ce Re-export Ce Re-export Ce Re-export Ce Re-export Ce Re-export Ce Re-export Ce Re-export Ce Re-export Ce Re-export Ce Re-export Ce Re-export Ce Re-export Ce Re-export Ce Re-export Ce Re-export Ce Re-export Ce Re-export Ce Re-export Ce Re-export Ce Re-export Ce Re-export Ce Re-export Ce Re-export Ce Re-export Ce Re-export Ce Re-export Ce Re-export Ce Re-export Ce Re-export Ce Re-export Ce Re-export Ce Re-export Ce Re-export Ce Re-export Ce Re-export Ce Re-export Ce Re-export Ce Re-export Ce Re-export Ce Re-export Ce Re-export Ce Re-export Ce Re-export Ce Re-export Ce Re-export Ce Re-export Ce Re-export Ce Re-export Ce Re-export Ce Re-export Ce Re-export Ce Re-export Ce Re-export Ce Re-export Ce Re-export Ce Re-export Ce Re-export Ce Re-export Ce Re-export Ce Re-export Ce Re-export Ce Re-export Ce Re-export Ce Re-export Ce Re-export Ce Re-export Ce Re-export Ce Re-export Ce Re-export Ce Re-export Ce Re-export Ce Re-export Ce Re-export Ce Re-export Ce Re-export Ce Re-export Ce Re-export Ce Re-export Ce Re-export Ce Re-export Ce Re-export Ce Re-export Ce Re-export Ce Re-export Ce Re-export Ce Re-export Ce Re-export Ce Re-export Ce Re-export Ce Re-export Ce Re-export Ce Re-export Ce Re-export Ce Re-export Ce Re-export Ce Re-export Ce Re-export Ce Re-export Ce Re-export Ce Re-export Ce Re-export Ce Re-export Ce Re-export Ce Re-export Ce Re-export Ce Re-export Ce Re-	g. Description of or numbers (9. )  cate No.   9.   9.   9.   9.   9.   9.   9.	or Part or Derivation age/sex if live)	Date of Issue  Date of Issue	12b. Bre 12c. Pre	Act of 1973 (16 USC 1531 et. seq. 10. Appendix No. and 10. 11. Quantity (including units) 11a. Total Exported/Quota seeding Operation No. 11. Quantity (including units) 11a. Total Exported/Quota 11a. Total Exported/Quota 11a. Total Exported/Quota 11a. Total Exported/Quota 11a. Total Exported/Quota 11a. Total Exported/Quota 11a. Total Exported/Quota 11a. Total Exported/Quota 11a. Total Exported/Quota 11a. Total Exported/Quota 11a. Total Exported/Quota 11a. Total Exported/Quota 11a. Total Exported/Quota 11a. Total Exported/Quota 11a. Total Exported/Quota 11a. Total Exported/Quota 11a. Total Exported/Quota 11a. Total Exported/Quota 11a. Total Exported/Quota 11a. Total Exported/Quota 11a. Total Exported/Quota 11a. Total Exported/Quota 11a. Total Exported/Quota 11a. Total Exported/Quota 11a. Total Exported/Quota 11a. Total Exported/Quota 11a. Total Exported/Quota 11a. Total Exported/Quota 11a. Total Exported/Quota 11a. Total Exported/Quota 11a. Total Exported/Quota 11a. Total Exported/Quota 11a. Total Exported/Quota 11a. Total Exported/Quota 11a. Total Exported/Quota 11a. Total Exported/Quota 11a. Total Exported/Quota 11a. Total Exported/Quota 11a. Total Exported/Quota 11a. Total Exported/Quota 11a. Total Exported/Quota 11a. Total Exported/Quota 11a. Total Exported/Quota 11a. Total Exported/Quota 11a. Total Exported/Quota 11a. Total Exported/Quota 11a. Total Exported/Quota 11a. Total Exported/Quota 11a. Total Exported/Quota 11a. Total Exported/Quota 11a. Total Exported/Quota 11a. Total Exported/Quota 11a. Total Exported/Quota 11a. Total Exported/Quota 11a. Total Exported/Quota 11a. Total Exported/Quota 11a. Total Exported/Quota 11a. Total Exported/Quota 11a. Total Exported/Quota 11a. Total Exported/Quota 11a. Total Exported/Quota 11a. Total Exported/Quota 11a. Total Exported/Quota 11a. Total Exported/Quota 11a. Total Exported/Quota 11a. Total Exported/Quota 11a. Total Exported/Quota 11a. Total Exported/Quota 11a. Total Exported/Quota 11a. Total Exported/Quota 11a. Total Exported/Quota 11a. Total Exported/Quota 11a.
Guidelines for Transpor IATA Live Animals Reg 7/8. Common Name and species) of Animal Scientific Name  12. Country of Origin  12a. Country of Last Re Common Name  12. Country of Origin  12a. Country of Origin  12a. Country of Origin  12a. Country of Last Re  13. Export / Re-export 8	export  and of Live Animulations.  J Scientific nation Plant  export  export  and or Plant  export  contains a plant plant plant plant plant plant plant plant plant plant plant plant plant plant plant plant plant plant plant plant plant plant plant plant plant plant plant plant plant plant plant plant plant plant plant plant plant plant plant plant plant plant plant plant plant plant plant plant plant plant plant plant plant plant plant plant plant plant plant plant plant plant plant plant plant plant plant plant plant plant plant plant plant plant plant plant plant plant plant plant plant plant plant plant plant plant plant plant plant plant plant plant plant plant plant plant plant plant plant plant plant plant plant plant plant plant plant plant plant plant plant plant plant plant plant plant plant plant plant plant plant plant plant plant plant plant plant plant plant plant plant plant plant plant plant plant plant plant plant plant plant plant plant plant plant plant plant plant plant plant plant plant plant plant plant plant plant plant plant plant plant plant plant plant plant plant plant plant plant plant plant plant plant plant plant plant plant plant plant plant plant plant plant plant plant plant plant plant plant plant plant plant plant plant plant plant plant plant plant plant plant plant plant plant plant plant plant plant plant plant plant plant plant plant plant plant plant plant plant plant plant plant plant plant plant plant plant plant plant plant plant plant plant plant plant plant plant plant plant plant plant plant plant plant plant plant plant plant plant plant plant plant plant plant plant plant plant plant plant plant plant plant plant plant plant plant plant plant plant plant plant plant plant plant plant plant plant plant plant plant plant plant plant plant plant plant plant plant plant plant plant plant plant plant plant plant plant plant plant plant plant plant plant plant plant plant plant plant plant plant plant plant plant plant plant plant plant plant plant plant plant plant pla	Permit/Certifi Re-export Certifi g. Description of or numbers (9. Description of or numbers (9. Description of or numbers (9. Description of numbers (9. Description of numbers (9. Description of numbers (9. Description of numbers (9. Description of numbers (9. Description of numbers (9. Description of numbers (9. Description of numbers (9. Description of numbers (9. Description of numbers (9. Description of numbers (9. Description of numbers (9. Description of numbers (9. Description of numbers (9. Description of numbers (9. Description of numbers (9. Description of numbers (9. Description of numbers (9. Description of numbers (9. Description of numbers (9. Description of numbers (9. Description of numbers (9. Description of numbers (9. Description of numbers (9. Description of numbers (9. Description of numbers (9. Description of numbers (9. Description of numbers (9. Description of numbers (9. Description of numbers (9. Description of numbers (9. Description of numbers (9. Description of numbers (9. Description of numbers (9. Description of numbers (9. Description of numbers (9. Description of numbers (9. Description of numbers (9. Description of numbers (9. Description of numbers (9. Description of numbers (9. Description of numbers (9. Description of numbers (9. Description of numbers (9. Description of numbers (9. Description of numbers (9. Description of numbers (9. Description of numbers (9. Description of numbers (9. Description of numbers (9. Description of numbers (9. Description of numbers (9. Description of numbers (9. Description of numbers (9. Description of numbers (9. Description of numbers (9. Description of numbers (9. Description of numbers (9. Description of numbers (9. Description of numbers (9. Description of numbers (9. Description of numbers (9. Description of numbers (9. Description of numbers (9. Description of numbers (9. Description of numbers (9. Description of numbers (9. Description of numbers (9. Description of numbers (9. Description of numbers (9. Description of numbers (9. Description of numbers (9. Descripti	AUTI of Part or Derivation age/sex if live)  //ay-Bill Number	Date of Issue  Date of Issue  Date of Issue  15. This documen stamp, signature	12b. Bre 12c. Pre	Act of 1973 (16 USC 1531 et. seq. 10. Appendix No. and 10. 11. Quantity (including units) 11a. Total Exported/Quota seeding Operation No. 11. Quantity (including units) 11a. Total Exported/Quota 11a. Total Exported/Quota 11a. Total Exported/Quota 11a. Total Exported/Quota 11a. Total Exported/Quota 11a. Total Exported/Quota 11a. Total Exported/Quota 11a. Total Exported/Quota 11a. Total Exported/Quota 11a. Total Exported/Quota 11a. Total Exported/Quota 11a. Total Exported/Quota 11a. Total Exported/Quota 11a. Total Exported/Quota 11a. Total Exported/Quota 11a. Total Exported/Quota 11a. Total Exported/Quota 11a. Total Exported/Quota 11a. Total Exported/Quota 11a. Total Exported/Quota 11a. Total Exported/Quota 11a. Total Exported/Quota 11a. Total Exported/Quota 11a. Total Exported/Quota 11a. Total Exported/Quota 11a. Total Exported/Quota 11a. Total Exported/Quota 11a. Total Exported/Quota 11a. Total Exported/Quota 11a. Total Exported/Quota 11a. Total Exported/Quota 11a. Total Exported/Quota 11a. Total Exported/Quota 11a. Total Exported/Quota 11a. Total Exported/Quota 11a. Total Exported/Quota 11a. Total Exported/Quota 11a. Total Exported/Quota 11a. Total Exported/Quota 11a. Total Exported/Quota 11a. Total Exported/Quota 11a. Total Exported/Quota 11a. Total Exported/Quota 11a. Total Exported/Quota 11a. Total Exported/Quota 11a. Total Exported/Quota 11a. Total Exported/Quota 11a. Total Exported/Quota 11a. Total Exported/Quota 11a. Total Exported/Quota 11a. Total Exported/Quota 11a. Total Exported/Quota 11a. Total Exported/Quota 11a. Total Exported/Quota 11a. Total Exported/Quota 11a. Total Exported/Quota 11a. Total Exported/Quota 11a. Total Exported/Quota 11a. Total Exported/Quota 11a. Total Exported/Quota 11a. Total Exported/Quota 11a. Total Exported/Quota 11a. Total Exported/Quota 11a. Total Exported/Quota 11a. Total Exported/Quota 11a. Total Exported/Quota 11a. Total Exported/Quota 11a. Total Exported/Quota 11a. Total Exported/Quota 11a. Total Exported/Quota 11a. Total Exported/Quota 11a. Total Exported/Quota 11a.	
Guidelines for Transpor IATA Live Animals Reg 7/8. Common Name and species) of Animal  Scientific Name  12. Country of Origin  12a. Country of Last Re  Common Name  12. Country of Origin  12a. Country of Origin  12a. Country of Last Re  13. Export / Re-export I The official who insigexportation / re-export total quantities of sp	export  -export	Permit/Certifi Re-export Certifi g. Secretion of or numbers (9. 9. Description of or numbers (9. 9. 9. 9. 9. 9. 9. 9. 9. 9. 9. 9. 9. 9	AUTI of Part or Derivation age/sex if live)  //ay-Bill Number	Date of Issue  Date of Issue  Date of Issue  15. This documen stamp, signature	12b. Bre 12c. Pre	Act of 1973 (16 USC 1531 et. seq. 10. Appendix No. and 10. 11. Quantity (including units) 11a. Total Exported/Quota seeding Operation No. 11. Quantity (including units) 11a. Total Exported/Quota 11a. Total Exported/Quota 11a. Total Exported/Quota 11a. Total Exported/Quota 11a. Total Exported/Quota 11a. Total Exported/Quota 11a. Total Exported/Quota 11a. Total Exported/Quota 11a. Total Exported/Quota 11a. Total Exported/Quota 11a. Total Exported/Quota 11a. Total Exported/Quota 11a. Total Exported/Quota 11a. Total Exported/Quota 11a. Total Exported/Quota 11a. Total Exported/Quota 11a. Total Exported/Quota 11a. Total Exported/Quota 11a. Total Exported/Quota 11a. Total Exported/Quota 11a. Total Exported/Quota 11a. Total Exported/Quota 11a. Total Exported/Quota 11a. Total Exported/Quota 11a. Total Exported/Quota 11a. Total Exported/Quota 11a. Total Exported/Quota 11a. Total Exported/Quota 11a. Total Exported/Quota 11a. Total Exported/Quota 11a. Total Exported/Quota 11a. Total Exported/Quota 11a. Total Exported/Quota 11a. Total Exported/Quota 11a. Total Exported/Quota 11a. Total Exported/Quota 11a. Total Exported/Quota 11a. Total Exported/Quota 11a. Total Exported/Quota 11a. Total Exported/Quota 11a. Total Exported/Quota 11a. Total Exported/Quota 11a. Total Exported/Quota 11a. Total Exported/Quota 11a. Total Exported/Quota 11a. Total Exported/Quota 11a. Total Exported/Quota 11a. Total Exported/Quota 11a. Total Exported/Quota 11a. Total Exported/Quota 11a. Total Exported/Quota 11a. Total Exported/Quota 11a. Total Exported/Quota 11a. Total Exported/Quota 11a. Total Exported/Quota 11a. Total Exported/Quota 11a. Total Exported/Quota 11a. Total Exported/Quota 11a. Total Exported/Quota 11a. Total Exported/Quota 11a. Total Exported/Quota 11a. Total Exported/Quota 11a. Total Exported/Quota 11a. Total Exported/Quota 11a. Total Exported/Quota 11a. Total Exported/Quota 11a. Total Exported/Quota 11a. Total Exported/Quota 11a. Total Exported/Quota 11a. Total Exported/Quota 11a. Total Exported/Quota 11a. Total Exported/Quota 11a.	

FIGURE D-45 Example of United States CITES Permit/Certificate for Export/Re-export/Other

### Venezuela CITES Permit for Export/Re-export

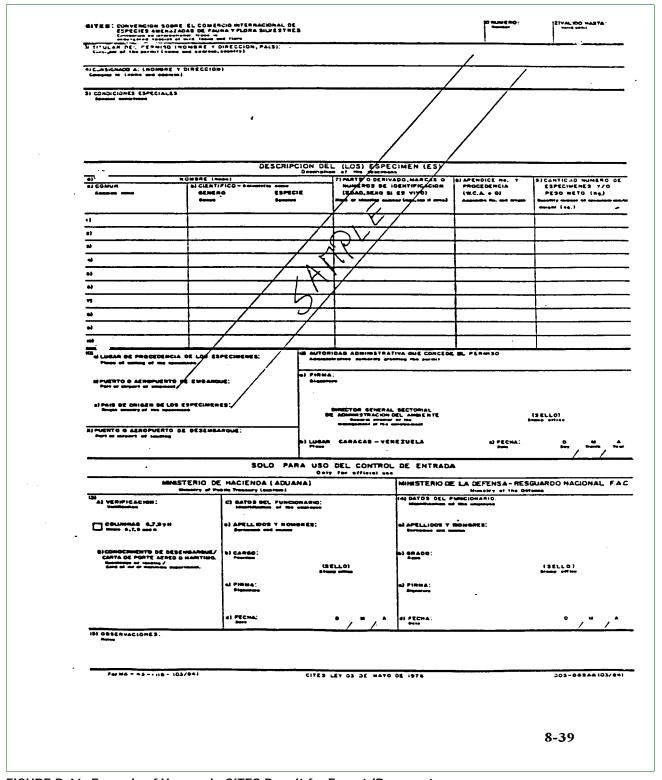


FIGURE D-46 Example of Venezuela CITES Permit for Export/Re-export



## Appendix E

# Harmonized System of the World Customs Organization

#### **Contents**

Introduction page E-1

Harmonized System of World Customs Organization (HS) Codes page E-1

#### Introduction

This appendix contains the Harmonized System of the World Customs Organization (HS) codes describing and coding goods in trade.

#### Harmonized System of World Customs Organization (HS) Codes

The following Harmonized System of World Customs Organization (HS) codes are referred to in the *CITES I-II-III Timber Species Manual*.

#### HS Code 44.03

Wood in the rough, whether or **not** stripped of bark or sapwood, or roughly squared.

#### **HS Code 44.06**

Railway or tramway sleepers of wood.

#### HS Code 44.07

Wood sawn or chipped lengthwise, sliced or peeled, whether or **not** planed, sanded or finger-jointed, of a thickness exceeding 6 mm.

#### HS Code 44.08

Veneer sheets and sheets for plywood (whether or **not** spliced) and other wood sawn lengthwise, sliced or peeled, whether or **not** planed, sanded or finger-jointed, of a thickness **not** exceeding 6 mm.

#### HS Code 44.12.13

Plywood consisting solely of sheets of wood, each ply **not** exceeding 6mm in thickness, and with at least one outer ply of tropical wood specified in Subheading Note¹.

#### HS Code 44.12.14

Plywood consisting solely of sheets of wood, each ply **not** exceeding 6 mm in thickness, and with at least one outer ply of non-coniferous wood.

#### HS Code 44.12.22

Other (meaning one ply or more, that is greater than 6 mm in thickness), with at least one outer ply of non-coniferous wood, and with at least one ply of tropical wood specified in Subheading Note  $^{\rm 1}$ .

Subheading Note 1: For the purposes of subheadings 4403.41 to 443.49, 4407.24 to 440729, 4408.31 to 4408.39, and 4412.13 to 4412.99, the expression "etropical wood" means one of the following types of wood: Abura, Acajou d'Afrique, Afrormosia, Ako, Alan, Andiroba, Aningre, Avodire, Azobe, Balau, Balsa, Bosse Clair, Bosse Fonce, Cativo, Cedro, Dabema, Dark Red Meranti, Dibetou, Doussie, Framire, Freijo, Fromager, Fuma, Geronggang, Ilomba, Imbuia, Ipe, Iroko, Jaboty, Jelutong, Jequitiba, Jongkong, Kapur, Kempas, Keruing, Kosipo, Kotibe, Koto, Light Red Meranti, Limba, Louro, Macaranduba, Mahogany, Makore, Mandioquiera, Mansonia, Mengkulang, Meranti Bakau, Merawan, Merbau, Merpauh, Mersawa, Moabi, Niangon, Nyatoh, Obeche, Okoume, Onzabili, Orey, Ovengkol, Ozigo, Padauk, Paldao, Palissandre de Guatemala, Palissandre de Para, Palissandre de Rio, Palissandre de Rose, Pau Amarelo, Pau Marfim, Pulai, Punah, Quaruba, Ramin, Sapelli, Saqui-Saqui, Sepetir, Sipo, Sucupira, Suren, Teak, Tauari, Tiama, Tola, Virola, White Lauan, White Meranti, White Seraya, Yellow Meranti.



## Appendix F

# Commodity Recognition and Wood Identification

#### **Contents**

```
Introduction page F-1
Procedures page F-2
  Materials Needed
                     page F-2
  Identification page F-2
CITES Appendix I Protected Timber Species
                                           page F-3
  Abies quaternalensis (Guaternalan fir) page F-3
  Araucaria araucana (monkey puzzle tree)
  Dalbergia nigra (Brazilian rosewood) page F-5
  Fitzroya cupressoides (alerce) page F-7
  Pilgerodendron uviferum (pilgerodendron)
                                           page F-8
  Pilgerodendron uviferum (pilgerodendron)
                                           page F-8
CITES Appendix II Protected Timber Species
                                           page F-10
  Caesalpinia echinata (pernambuco)
  Caryocar costaricense (ajillo)
                                page F-11
  Gonystylus spp. (ramin)
                          page F-12
  Guaiacum spp. (lignum vitae) page F-13
  Oreomunnea pterocarpa (gavilan) page F-15
  Pericopsis elata (Afrormosia) page F-16
  Platymiscium pleiostachyum (cristobal, granadillo) page F-17
  Pterocarpus santalinus (red sandalwood, redsanders)
  Swietenia humilis (Mexican mahogany)
  Swietenia macrophylla (bigleaf mahogany) page F-20
  Swietenia mahogani (Caribbean mahogany) page F-23
CITES Appendix III Protected Timber Species page F-24
  Bulnesia sarmientoi (gaiacwood) page F-24
  Dalbergia retusa (Nicaraguan rosewood)
                                          page F-26
  Dalbergia stevensonii (Honduran rosewood)
                                              page F-27
  Dipteryx panamensis (tonka bean)
                                     page F-28
                                page F-29
  Magnolia liliifera var. obovata
  Magnolia liliifera var. obovata
                                page F-29
  Podocarpus neriifolius (podocarp) page F-30
  Tetracentron sinense (tetracentron)
                                      page F-31
```

#### Introduction

This appendix is a synopsis for wood identification of articles and commodities derived from CITES Appendix I, II, and III timber species Wood identification is a difficult task. Become more familiar with wood by using this synopsis.

#### **Procedures**

#### **Materials Needed**

You will need the following materials to identify the wood, since the process usually **cannot** be accurately performed with the naked eye:

- ◆ 14X power hand lens
- ◆ Sharp knife (pen knife or utility knife)
- ♦ Single-edge razor blade

#### Identification

If you suspect the commodity or article is something **other than** invoiced, then attempt to verify the article. If you are having difficulty with the identification, then contact a PPQ Regional Botanist (CBP contact a PPQ Regional Botanist through proper channels) for assistance.

Follow each step below to identify the wood:

- 1. Use a sharp knife or razor blade to slice the end or cross grain (transverse section) of a piece of lumber.
- 2. Examine the sliced wood with a hand lens.
- 3. Check to see if the wood sample has vessels (pores).
- 4. Compare what you view through the lens with the specific CITES Appendix I, Appendix II, or Appendix III protected timber species examples on the following pages.
- 5. Verify the features of your sample with the features listed in the accompanying description for each wood species.

#### **CITES Appendix I Protected Timber Species**

Examples of CITES Appendix I protected timber species follow. Use the following descriptions and examples of protected CITES Appendix timber for comparison with timber or article presented for import or re-export.

#### Abies guatemalensis (Guatemalan fir)

Abies guatemalensis (Guatemalan fir) is a softwood.

- ♦ Heartwood is light brown
- ◆ Latewood is prominent (see **Figure F-1** below)
- ♦ Resin canals are absent
- ◆ Wood is light in color, soft, and lightweight




FIGURE F-1 Example of Abies guatemalensis (Guatemalan fir) Wood Cross Section

#### Araucaria araucana (monkey puzzle tree)

Araucaria araucana (monkey puzzle tree) is a softwood.

- ♦ Heartwood pinkish- to light brownish-red
- **♦** Latewood is absent or barely visible
- ♦ Resin canals are absent
- ♦ Wood is soft and lightweight




FIGURE F-2 Example of *Araucaria araucana* (Monkey puzzle tree) Wood Cross Section

## Dalbergia nigra (Brazilian rosewood) Dalbergia nigra (Brazilian rosewood) is a hardwood.

- **♦** Odor is pleasant, faintly sweet or spicy
- ◆ Parenchyma: aliform paratracheal parenchyma present; banded apotracheal parenchyma with prominent bands, irregularly spaced; parenchyma arrangements vary considerably
- ◆ Rays medium-storied
- ♦ Vessels large, relatively numerous
- ♦ Wood is **not** ring porous
- Wood is dark brown to black with darker streaks, hard, and heavy

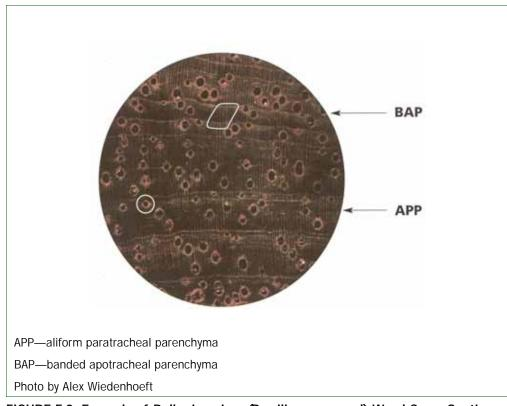


FIGURE F-3 Example of Dalberiga nigra (Brazilian rosewood) Wood Cross Section



FIGURE F-4 Dalbergia nigra (Brazilian rosewood) Rough Sawn Lumber



FIGURE F-5 Dalbergia nigra (Brazilian rosewood) Rough Sawn Lumber

### Fitzroya cupressoides (alerce)

Fitzroya cupressoides (alerce) is a softwood.

- ♦ Heartwood is dark red to reddish brown
- ◆ Latewood is in relatively narrow bands; transition is abrupt between earlywood and latewood (see **Figure F-6**)
- ♦ Resin canals are absent
- ♦ Wood is moderately hard and heavy

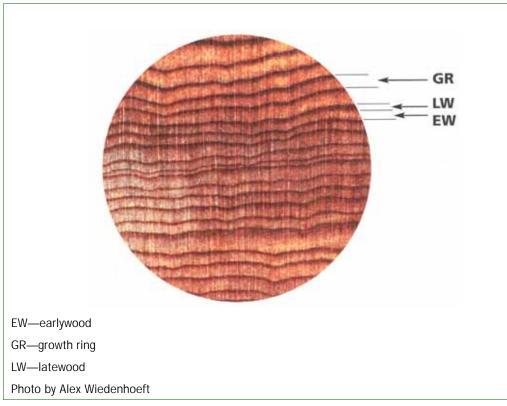


FIGURE F-6 Example of Fitzroya cupressoids (Alerce) Wood Cross Section

*Pilgerodendron uviferum* (pilgerodendron) *Pilgerodendron uviferum* (pilgerodendron) is a softwood.

The description and an example are  ${f not}$  yet available.

## Podocarpus parlatorei (Parlatore's podocarp) Podocarpus parlatorei (Parlatore's podocarp) is a softwood.

- ♦ Heartwood is light brown or tan
- ♦ Resin canals are absent
- ♦ Wood is light in color, relatively soft and lightweight



FIGURE F-7 Example of *Podocarpus parlatorei* (Parlatore's podocarp) Wood Cross Section

### **CITES Appendix II Protected Timber Species**

Examples of CITES Appendix II timber species follow.

Caesalpinia echinata (pernambuco)
Caesalpinia echinata (pernambuco) is a hardwood.

The description and an example are **not** yet available.

#### Caryocar costaricense (ajillo)

Caryocar costaricense (ajillo) is a hardwood.

- Heartwood is moderately hard and heavy
- ◆ Parenchyma: banded apotracheal parenchyma in short, patchy bands
- **♦** Rays are **not** storied
- **♦** Tyloses are present
- ◆ Vessels and vessel multiples are arranged diffusely and may be clogged with bubbles
- ♦ Wood is **not** ring porous
- ♦ Wood is light tan to light brown

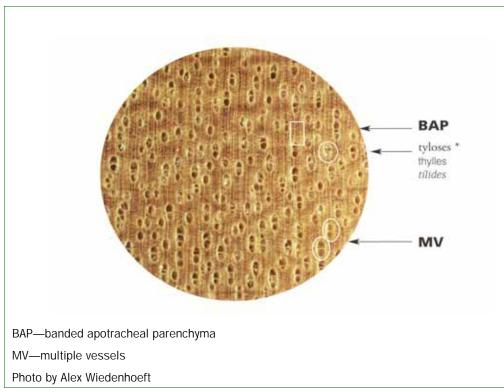


FIGURE F-8 Example of Caryocar costaricense (Ajillo) Wood Cross Section

### Gonystylus spp. (ramin)

Gonystylus spp. (ramin) is a hardwood.

- ♦ Heartwood is whitish to pale yellow
- ◆ Parenchyma: distinct aliform parenchyma; marginal parenchyma sometimes present
- ♦ Wood is **not** ring porous
- ♦ Vessels are mostly solitary; some in radial multiples of 2 or 3
- ♦ Wood is moderately hard and heavy

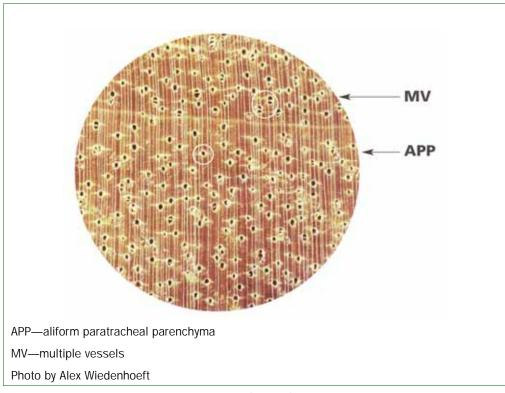


FIGURE F-9 Example of Gonystylus spp. (Ramin) Wood Cross Section

#### Guaiacum spp. (lignum vitae)



Although all species of Guaiacum are protected under CITES Appendix II, **only** two examples are shown in this appendix.

Guaiacum spp. (lignum vitae) is a hardwood.

- ♦ Heartwood ranges from dark greenish to black or dark brown
- Rays are fine-storied
- ◆ Vessels are small, barely visible, and mostly solitary
- ♦ Wood is **not** ring porous
- ♦ Wood is extremely hard and heavy



FIGURE F-10 Example of *Guaiacum officinale* (Commoner lignum vitae) Wood Cross Section



FIGURE F-11 Example of *Guaiacum sanctum* (Holy lignum vitae) Wood Cross Section

#### Oreomunnea pterocarpa (gavilan)

Oreomunnea pterocarpa (gavilan) is a hardwood.

- ♦ Heartwood color is light brown
- Parenchyma: banded apotracheal parenchyma is present in long, wavy bands
- **♦** Rays are **not** storied
- ♦ Vessels mostly solitary, in radial or angled files
- **♦** Wood is **not** ring porous
- ♦ Wood is relatively soft and lightweight

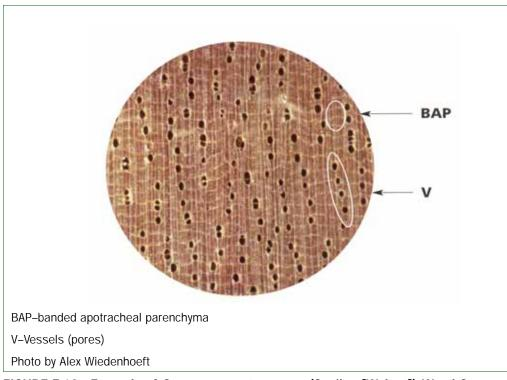


FIGURE F-12 Example of *Oreomunnea pterocarpa* (Gavilan [Walnut]) Wood Cross Section

#### Pericopsis elata (Afrormosia)

Pericopsis eleta (Afrormosia) is a hardwood.

- ♦ Heartwood is medium to dark brown
- ◆ Parenchyma: aliform paratracheal parenchyma and confluent paratracheal parenchyma are present
- ◆ Rays are medium-storied (often hard to detect)
- ◆ Vessels are numerous (barley visible to the naked eye)
- ♦ Wood is **not** ring porous
- ♦ Wood is moderately hard and heavy

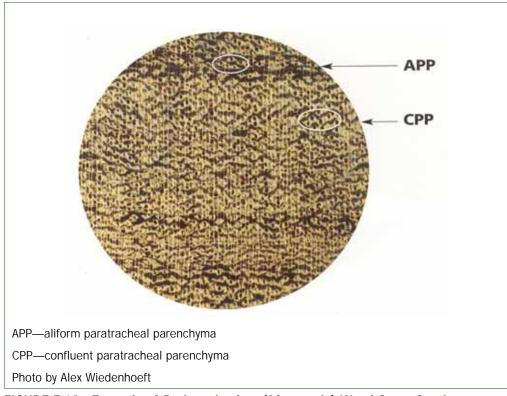


FIGURE F-13 Example of Pericopsis eleta (Afrormosia) Wood Cross Section

## *Platymiscium pleiostachyum* (cristobal, granadillo) *Platymiscium pleiostachyum* (cristobal, granadillo) is a hardwood.

- ♦ Heartwood is reddish brown, usually with a purplish cast
- Parenchyma: lozenge aliform paratracheal parenchyma are present
- Rays are storied medium
- ◆ Vessels are large and numerous (visible to the naked eye)
- ◆ Wood is **not** ring porous
- ♦ Wood is hard and heavy

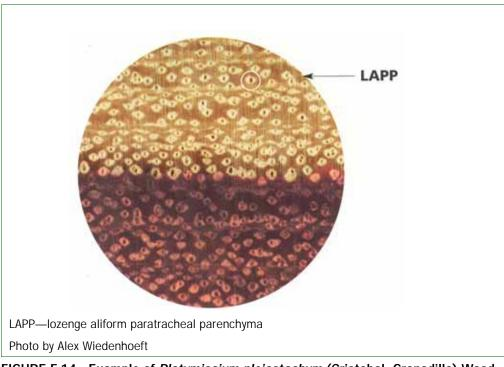


FIGURE F-14 Example of *Platymiscium pleiostachym* (Cristobal, Granadillo) Wood Cross Section

## Pterocarpus santalinus (red sandalwood, redsanders) Pterocarpus santalinus (red sandalwood, redsanders) is a hardwood.

- ♦ Heartwood is dark red to reddish brown
- ◆ Parenchyma: aliform paratracheal parenchyma and prominent banded apotracheal parenchyma are present
- Rays are medium-storied
- ♦ Vessels are large and numerous
- ♦ Wood is **not** ring porous
- ♦ Wood is very hard and heavy

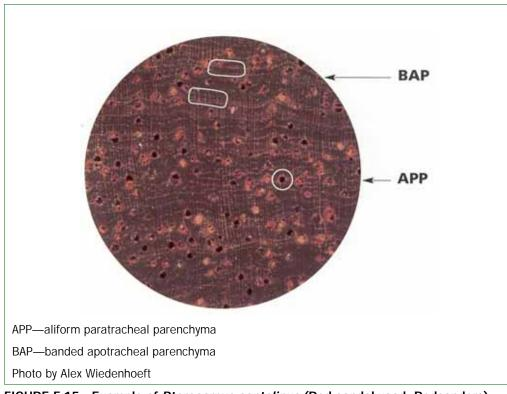


FIGURE F-15 Example of *Pterocarpus santalinus* (Red sandalwood, Redsanders)
Wood Cross Section

# Swietenia humilis (Mexican mahogany)

Swietenia humilis (Mexican mahogany) is a hardwood.

To identify Swietenia humilis, confirm the following:

- ♦ Heartwood is reddish brown
- ◆ Parenchyma: prominent marginal parenchyma are present
- **♦** Rays are coarse-storied
- ◆ Vessels are large (easily visible with the naked eye), often in two or three radial multiples; black or red deposits are common in vessels
- ♦ Wood is **not** ring porous
- ♦ Wood is moderately hard and heavy

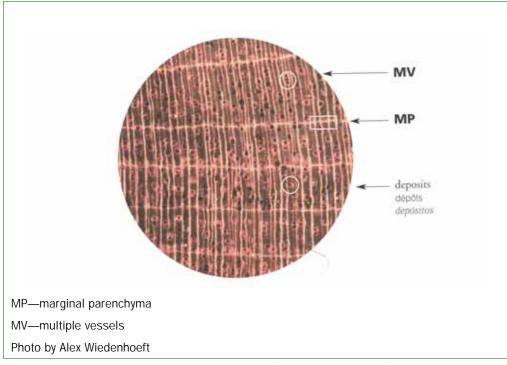


FIGURE F-16 Example of *Swietenia humilis* (Mexican mahogany) Wood Cross Section

## Swietenia macrophylla (bigleaf mahogany) Swietenia macrophylla (bigleaf mahogany) is a hardwood.

- ♦ Heartwood is reddish brown
- ◆ Parenchyma: prominent marginal parenchyma
- **♦** Rays are coarse-storied
- ◆ Vessels are large (easily visible with naked eye), often in multiples of 2 or 3
- Wood is moderately hard and heavy

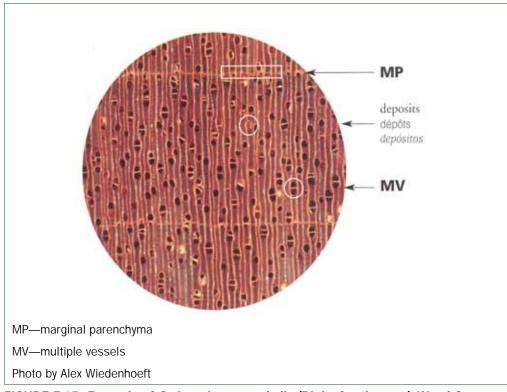


FIGURE F-17 Example of *Swietenia macrophylla* (Bigleaf mahogany) Wood Cross Section



Photo courtesy of Bud Petit de Manage

FIGURE F-18 Swietenia macrophylla (bigleaf mahogany) Lumber



FIGURE F-19 Swietenia macrophylla (bigleaf mahogany) Lumber



FIGURE F-20 Swietenia macrophylla (bigleaf mahogany) Lumber



FIGURE F-21 Swietenia macrophylla (bigleaf mahogany) Lumber

## Swietenia mahogani (Caribbean mahogany)

Swietenia mahogani (Caribbean mahogany) is a hardwood.

- ♦ Heartwood is reddish brown
- ◆ Parenchyma: prominent marginal parenchyma
- ◆ Rays are usually coarse-storied, but sometimes **not** storied
- ◆ Vessels are large (visible with the naked eye), often with radial multiples of two or three; reddish black or white deposits common
- ♦ Wood is **not** ring porous
- ♦ Wood is moderately hard and heavy

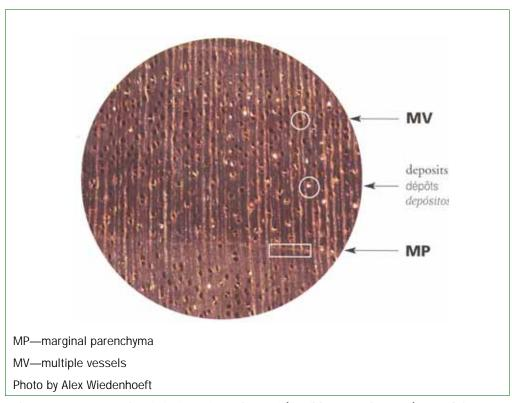


FIGURE F-22 Example of *Swietenia mahogani* (Caribbean mahogany) Wood Cross Section

# **CITES Appendix III Protected Timber Species**

Bulnesia sarmientoi (gaiacwood)
Bulnesia sarmientoi (gaiacwood) is a hardwood.

The description and an example are **not** yet available.

### Cedrela odorata (Spanish cedar)

Cedrela odorata (Spanish cedar) is a hardwood.

- ◆ Heartwood is pale pinkish- to reddish brown (sometimes with a purplish tinge)
- ◆ Odor is distinctive, spicy cedar
- ◆ Parenchyma: paratracheal parenchyma forms a thin ring around the vessels; marginal parenchyma forms thick bands
- ♦ Rays are **not** storied
- **♦** Wood is ring porous
- ◆ Wood is relatively soft and moderately heavy to light

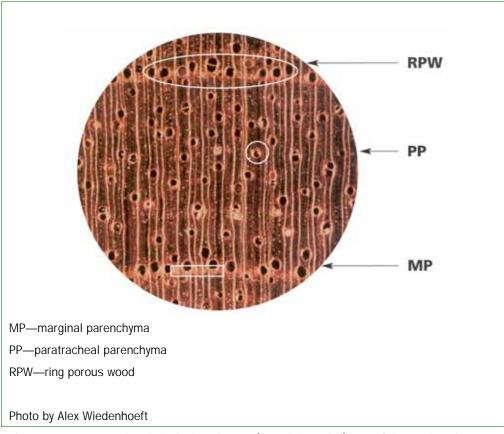


FIGURE F-23 Example of Cedrela odorata (Spanish cedar) Wood Cross Section

Dalbergia retusa (Nicaraguan rosewood)

Dalbergia retusa (Nicaraguan rosewood) is a hardwood.

The description and an example are  ${f not}$  yet available.

Dalbergia stevensonii (Honduran rosewood)

Dalbergia stevensonii (Honduran rosewood) is a hardwood.

The description and an example are **not** yet available.

Dipteryx panamensis (tonka bean)
Dipteryx panamensis (tonka bean) is a hardwood.

The description and an example are  ${f not}$  yet available.

## Magnolia liliifera var. obovata Magnolia liliifera var. obovata is a hardwood.

- ♦ Heartwood is light brown, sometimes with a greenish tinge
- ◆ Parenchyma: marginal parenchyma is present and conspicuous
- ♦ Rays are **not** storied
- **♦** Vessels are often in multiples
- ♦ Wood is **not** ring porous
- Wood is moderately hard and heavy

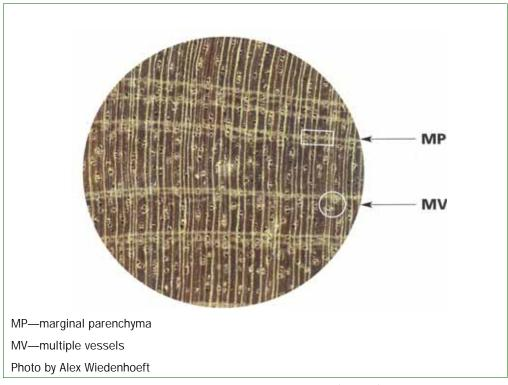


FIGURE F-24 Example of Magnolia liliifera var. obovata (Ramin) Wood Cross Section

# Podocarpus neriifolius (podocarp) Podocarpus neriifolius (podocarp) is a softwood.

- ♦ Heartwood is light brown or tan
- ♦ Resin canals are absent
- ♦ Wood is light in color; soft, and lightweight




FIGURE F-25 Example of Podocarpus neriifolius (Podocarp) Wood Cross Section

*Tetracentron sinense* (tetracentron) *Tetracentron sinense* (tetracentron) is a hardwood.

The description and an example are **not** yet available.



# Appendix G

# Maintenance of the Manual

#### **Contents**

Introduction page G-1
Revisions to Manuals page G-1
Advance Notices page G-1
Immediate Updates page G-2
New Editions page G-2
Keeping the Manual Current page G-2
Control Data page G-2
Transmittal Memos page G-2
Responsibilities of Manual Users page G-3

#### Introduction

This appendix contains information about updates to the manual. Manual updates are available electronically on the PPQ Manuals Unit Web site at the following URL:

http://www.aphis.usda.gov/import_export/plants/manuals/index.shtml

#### **Revisions to Manuals**

PPQ's Manuals Unit issues revisions by e-mail transmittal memo that identify and contain an Adobe Acrobat pdf copy of the pages updated or refer the manual user to the Manuals Unit Web site to download a pdf copy of the updated manual.

#### **Advance Notices**

Advance notices are issued when the revisions are **not** urgent or are extensive (more than 6 pages).

Transmittals (by e-mail or memorandum) for advance notices contain the following information:

- **♦** Transmittal number (used to track updates)
- ◆ Alert to users that the manual has been updated
- **♦** Purpose of the revision
- ◆ Instructions for any hard copy manuals to print and add new pages and/or remove old pages and replace with new ones

#### **Immediate Updates**

Immediate updates are issued when the revisions are urgently needed and cover 6 pages or less.

Transmittals (by e-mail) for immediate updates usually contain the following information:

- ◆ Transmittal number (used to track updates)
- Purpose of the immediate update
- **♦** Supersede statement
- **♦** List of the updated pages
- ◆ Instructions to add new papers and to remove old pages and replace with new ones
- **♦** Attachment containing the updated pages

#### **New Editions**

New editions of manuals are scheduled at fixed intervals—barring budgetary constraints—at least every 4 years or when the percentage of updated pages exceeds 30 percent of the entire manual.

## **Keeping the Manual Current**

There are three ways to track revisions to your manual: control data, transmittal memos, and the .

#### **Control Data**

The manual has control data positioned at the bottom of most pages. The control data contains the month, year, and transmittal number. New editions of manuals **always** start with -01. The transmittal number increases by 1 for each manual update.

03/2006-01	♦ 03/2006 is the month and year the manual was issued
PPQ	◆ -01 is the transmittal number

FIGURE G-1 Example of Manual Control Data

#### **Transmittal Memos**

All new editions and updates are accompanied by transmittal memos that list the transmittal number. You may want to individually print, file, and retain a copy of each e-mail transmittal update.

### **Responsibilities of Manual Users**

Electronic copies of each manual are revised and maintained by the Manuals Unit and are available on PPQ's Manuals Unit Web site at the following address:

http://www.aphis.usda.gov/import_export/plants/manuals/index.shtml


If your work location requires that you print and maintain a hard copy from the posted electronic copy, then continue below.

#### Paper Copy Maintenance

If you maintain a hard (paper) copy of *CITES I-II-III Timber Species Manual*, then the manual **must** be kept up-to-date. If you fail to keep the manual at your work location updated, you run the risk of making a decision that provides the opportunity for an outbreak of an exotic disease. Your diligence is a crucial part of this process.

When an update is issued electronically, do the following:

- Read the transmittal e-mail and pages that are part of the transmittal to understand the purpose of the revision. all revisions are marked with a change bar as located to the left of this sentence, except for changes to the Table of Contents, List of Figures, List of Tables, and Index.
- 2. Add new pages or remove and replace with the revised pages on the same day you receive the transmittal.
- **3**. If required locally, numerically file the transmittal e-mail or memorandum.
- 4. If you have missed a transmittal, check the Manuals Unit Web site first: http://www.aphis.usda.gov/ppq/manuals/online_manuals.html.



# **Glossary**

#### **Definitions**

Aliform paratracheal parenchyma (APP)—an arrangement of parenchyma cells, as seen in cross section, that are grouped around pores and form wing-like lateral extensions.

Artificially propagated—timber taken from trees grown in monospecific plantations.

Apotracheal parenchyma (AP)—longitudinal (axial) parenchyma that is **not** associated with pores.

Banded apotracheal parenchyma (AP)—layer or band of parenchyma cells **not** associated with the vessels within a growth ring.

Banded parenchyma—parenchyma cells that collectively appear as thin lines when viewed in cross section.

CITES Appendix I—includes species threatened with extinction. Trade in specimens of these species is permitted **only** in exceptional circumstances; commercial trade is prohibited.

CITES Appendix II—includes species **not** necessarily threatened with extinction, but in which trade **must** be controlled in order to avoid utilization incompatible with their survival.

CITES Appendix III—includes species that are protected in at least one country which has asked other CITES parties for assistance in controlling the trade of these species.

Confluent paratracheal parenchyma (CPP)—an arrangement of parenchyma cells that completely surrounds a vessel and extends to connect another vessel appearing as bands when viewed in cross section.

Convention (CITES)—The Convention on the International Trade in Endangered Species of Wild Fauna and Flora.

Conventions—standard formats used in the manual, such as advisories, boldface, examples, etc.

Country of origin—country from which the tree was cut or removed.

Deposits—metabolites that accumulate in cells of wood.

Earlywood (EW)—first formed position of single growth ring, located on the inside portion of a growth ring. Characterized by large cells and low density.

Engaged in commercial business—trade for the purpose of selling, bartering, collecting, or otherwise as a livelihood or enterprise for gain or profit.

General Permit (GP)—This permit has expired. The General Permit has been replaced by the **Protected Plant Permit (PPP)**.

Growth ring (GR)—the layer of wood added to the stem during one growth period.

Hardwood—woods from broad-leaved trees in the botanical group angiosperms, characterized by having vessels. Also referred to as porous woods.

Harmonized System of the World Customs Organization (HS)—an international numerical system of tariff codes.

Heartwood—wood associated with the central portion of a mature tree, and **no** longer conducts sap. Infiltration of various organics impart a darker color to this wood.

Latewood (LW)—later formed portion of a growth ring located on the outside portion of the growth ring. Characterized by smaller cells and higher density.

Logs—all wood in the rough whether or **not** stripped of bark or sapwood, or roughly squared for processing, notably into sawn wood, pulpwood, or veneer sheets.

Lozenge aliform paratracheal parenchyma (LAPP)—aliform paratracheal parenchyma that forms a lozenge shape.

Lumber (sawn wood)—wood sawn or chipped lengthwise, sliced or peeled, whether or **not** planed, sanded, or finger-jointed, of a thickness exceeding 6mm.

Management Authority—a national authority designated in accordance with CITES Article IX as competent to grant permits and certificates.

Marginal parenchyma—cells of parenchyma forming a line at the beginning or end of the growth ring.

Multiple vessel (MV)—several vessels adjacent and in-line to one another.

Paratracheal parenchyma (PP)—parenchyma that is associated with and often surrounds the vessels.

Parenchyma—thin-walled wood cells noted for storage of food reserves appearing light-colored when grouped together, or in continuous bands when viewed in cross section.

Party—a State for which the present Convention has entered into force.

Phloem—tissue of the inner bark that conducts food upward through the tree.

Plywood—consisting of three or more sheets of wood that is glued and pressed one on the other and generally disposed so the grains of successive layers are at an angle.

Pore—cross-section of a hardwood vessel.

Protected Plant Permit (PPP)—USDA-issued permit required for the commercial trade of CITES or ESA regulated terrestrial plants.

Radial—a direction in wood perpendicular to the longitudinal grain direction.

Radial section—a section of wood cut in a plane parallel to the rays.

Ray—flattened bands of tissue extending horizontally in a radial plan seen in cross section radiating in a direction from the center toward the bark of a tree.

Re-export—export of any specimen that has previously been imported.

Resin canal—tubular passageways in the wood of some softwoods.

Ring porous wood (RPW)—wood in which an arrangement of larger pores are concentrated in the earlywood and smaller pores are found in the latewood.

Sawn wood—See Lumber (sawn wood).

Scientific authority—a national authority designated in accordance with CITES Article IX as responsible for determining if trade will be detrimental to the survival of the species.

Seizure date—date CBP or PPQ determines a shipment warrants forfeiture procedures and verifies the physical location of the shipment as either in a CBP- or PPQ-owned, leased, or approved facility within a Customs-bonded operation.

Single vessel—a vessel that is **not** adjacent to or touching another vessel.

**Softwood**—wood without vessels produced by coniferous trees in the botanical group gymnosperms. Also referred to as nonporous woods.

Species—any species, subspecies, or geographically separate population thereof.

Storied ray (SR)—rays arranged side-by-side forming horizontal rows which appear as undulant bands seen in tangential section. There are three categories of storied rays: fine (more than 6 rows of rays per millimeter (mm)); medium (more 3 to 6 rows of rays per mm); coarse (2 rows or less per mm).

Tangential section—section of wood cut in a plane perpendicular to the rays.


Trade—to export, re-export, or import.

Transverse section (cross section)—section of wood cut in a plane across the grain.

Tyloses—bubble-like structures that form in the vessels of certain hardwood species.

Veneer—thin layers of wood of uniform thickness, usually 6 mm or less, usually peeled or sliced for use in making plywood, for veneering furniture, veneer containers, etc.

Vessel (V)—a longitudinal conductive passageway formed by an aligned series of vessel elements.



# Index

#### **Numerics**

16 USC 1538 4-4, A-7
50CFR 1-4, A-7, A-38, A-40
50CFR 23 4-4, A-7, A-9, 3-17, 4-4, A-7, A-9
7CFR 1-4, A-7
7CFR 319 2-2, 2-19, 2-23, 2-31, 1-4, 4-2, A-9, 1-4, A-38, A-40

#### Α

Abies quatemalensis (Guatemalan fir) Appendix I list 2-4, 3-5 common names 2-8, 3-9, 2-10, 3-11 documents required for import 2-19, 2-20, 2-21, 3-19, 3-20, 3-21 wood identification and example F-3 Acts bonded release A-38 Civil Asset Forfeiture Reform Act of 2000 1-3 remission and mitigation A-40 Addresses National CITES Coordinator 4-12 Afrormosia See Pericopsis elata See Caryocar costaricense Alerce See Fitzroya cupressoides Almendro See Dipteryx panamensis

Annex 1, Conference Resolution 12.3 B-16 Annex 2, standard CITES form B-17 Appendix I 2-18 collect associated documents 3-40 Conference Resolutions B-1 confirm article for import is protected 2-10, 3-11, 2-4, 3-5 definition 1-1, H-i, 2-18, 3-18 Federal Phytosanitary Certificate 3-2, 3-19, 3-24, 3-32, 3-40 quidelines for import 2-1, 3-2 immediate export 3-51, 2-3 list of common names 2-8, 3-9, 2-4, 3-5, A-7 procedures for re-export 3-4, 3-18 recognition and identification F-3 transportation and exportation to Canada or Mexico 3-51 violations 4-4 Appendix II collect associated documents 3-40 Conference Resolutions B-1 confirm article for import is protected 2-10, 3-11, 3-5 definition 1-1, H-i, 2-22, 3-23 Federal Phytosanitary Certificate 3-2, 3-19, 3-24, 3-32, 3-40 quidelines for import 2-1 immediate export 3-51, 2-3 list of CITES violations and regulations A-7, 2-8, 3-9, 2-4, 3-5 procedures for re-export 3-4 recognition and identification F-10 transportation and exportation to Canada or Mexico 3-51 violations 4-4 Appendix III collect associated documents 3-40 Conference Resolutions B-1 confirm article for import is protected 2-10, 3-11, 2-4 definition 1-1, H-i, 2-30, 3-31 Federal Phytosanitary Certificate 3-2, 3-19, 3-24, 3-32, 3-40 guidelines for import 2-1 immediate export 3-51, 2-3 list of common names 2-8, 3-9, 2-5, 3-6, A-7 procedures for re-export 3-4 recognition and identification F-24 transportation and exportation to Canada or Mexico 3-51 violations 4-4 Araucaria araucana (monkey puzzle tree) Appendix I list 2-4, 3-5 common names 2-8, 3-9, 2-10, 3-11 documents required for import 2-19, 2-20, 2-21, 3-19, 3-20, 3-21 wood identification and example F-4

M

P

R

CITES Export Permit  Appendix I imports 2-18, 2-22, 3-23, 2-30 confirm legal import 3-43 documents associated with shipment 3-40 illegible or not endorsed 3-43 legal import 3-43 special conditions 3-21, 3-30, 3-39 validation period 2-51	Congo permit/certificate D-21, D-22  Consignee CITES document verification 2-51, 3-45 middleman both U.S. and Canadian or Mexican 3-51 PPQ Form 518, Report of Violation A-9  Convention (CITES)
CITES Identification GuideTropical Woods 2-6  CITES Import Permit documents needed for legal import 2-18, 2-21,	bonded release A-38 definition H-i enforcement 1-1 remission and mitigation A-40
3-18, 3-21  CITES Re-export Certificate altered or modified 3-44 confirm legal importation 3-43 FWS cover letter to permittee D-4 verification 3-45	Conversion (Manual) 1-6  Conversion formulas     cubic feet of lumber to cubic meters C-2, C-3     square feet of veneer to square meters C-2, C-3
CITES Specialists 2-16, 2-29, 4-2, 4-6, 4-13, 4-15, 4-20	Costa Rica permit/certificate D-23  Cote d'Ivorie permit/certificate D-24
CITES Wood Specialists 2-7, 3-8	Cristobal See Platymiscium pleiostachyum
Colombia 3-34, 3-35, D-20  Commercial business documents required for Appendix I import 2-19, 2-20, 3-20, 2-23, 2-24, 2-26, 2-28, 3-24, 3-25, 3-29, 2-38, 2-44, 2-45, 3-34, 3-36, 3-41 violation 4-2	Cuba permit/certificate D-25  Custody seized material \$10,000 or less value A-43, A-36
Commercial shipments inspection 3-47	D
Commercial trade 2-18, 2-49, 3-18, 3-21, 3-41  Commodity 2-6, 2-10, 3-2, 3-11, F-1 unit of measure 2-54  Common names 2-8, 3-9	Dalbergia nigra (Brazilian rosewood) Appendix I list 2-4, 3-5 common names 2-8, 3-9, 2-11, 3-12 documents required for import 2-19, 2-20, 2-21, 3-19, 3-20, 3-21 wood identification and example F-7
Conference Resolutions 10.13, Implementation of the Convention for Timber Species B-1, B-4 Annex 1 B-16 addendum to 10.13 B-3 Annex 2, Standard CITES Form B-16	Dalbergia retusa (Nicaraguan rosewood) Appendix III list 2-5, 3-6 common names 2-8, 3-9, 2-12 documents required for import 2-31, 2-39, 2-40  Dalbergia Stevensonii (Honduran rosewood)
Confirmation article for import is protected 2-10, 3-11 identify of timber or articles for import 2-4, 3-5 legal importation 3-43 violation exists 4-4, 4-5	documents required for import 2-31  Dalbergia stevensonii (Honduran rosewood) Appendix III list 2-5, 3-6 common names 2-8, 3-9, 2-12 documents required for import 2-39, 2-40

Databases

CITES listed species 2-6

Description verification 2-10, 3-11	Entry papers 2-54	
Designated port 3-17 determine your authority 2-17 issuance of Federal Phytosanitary Certificate for Re-export 3-2, 3-19, 3-24, 3-32, 3-40 movement to 2-17, 3-17	Estimation PPQ Form 624, Part 1 A-24, A-32 retail value of timber or articles 4-7  European Community	
rerouting to 4-5  Dimensional inventory tally sheets  See Dimensional specification sheets	CITES Export Permit D-28 France permit/certificate D-29 Germany permit/certificate D-30 Italy permit/certificate D-36	
Dimensional piece count 3-47	European Union (EU) 3-40	
Dimensional specification sheets determine quantity of representative unit 2-55, 3-47, 2-54, 3-41 filing 2-2, 3-3	Expiration CITES document verification 2-51 General Permit or Protected Plant Permit 2-53, 3-42	
Dipteryx panamensis (tonka bean) Appendix III list 2-5, 3-6 common names 2-8, 3-9, 2-12, 3-13	Exporter conversions C-1 responsible for scientific name 3-7 violations 4-2	
Disposal 4-20, A-5	VIOIATIONS 4-2	
Division of Management Authority (DMA) See U.S. Fish and Wildlife Service (USFWS)	F	
Appendix I re-exportation 3-18, 3-19, 2-18, 2-22, 3-23, 3-24, 2-30, 3-31, 3-32 collect for importations 2-49, 3-32 endorsement 2-56 identification for import 2-5, 3-6 regulatory action 1-3, 3-42  Dowels 2-54, C-4	Facsimile 2-56  Federal Phytosanitary Certificate for Re-export 3-2 3-19, 3-24, 3-32, 3-40  Fees  PPQ Form 621, Application for Protected Plant Permit to Engage in the Business of Importing, Exporting, or Re-exporting Terrestrial Plants A-14, 2-53	
E	Filing import documents 2-57 system 2-2, 3-2, 4-21	
Eastern Region PPQ Wood Identification Specialist 2-7, 3-8	Fitzroya cupressoides (alerce) Appendix I list 2-4, 3-5	
Ecuador permit/certificate D-26 El Salvador permit/certificate D-27	common names 2-8, 3-9, 2-12, 3-13 documents required for import 2-19, 2-20, 2-21 3-19, 3-20, 3-21	
Endangered Species Act of 1973 (ESA) 1-3	wood identification and example F-7	
Endorsement 2-57  CITES Re-export Certificate 3-49  document legibility 2-56	Forfeiture procedures protected plant species violations 4-1 to 4-13 seizures valued at \$10,000 or less 4-8, 4-11	
illegible or missing 3-43, 2-56 legal import for re-export 3-43 original CITES document 3-49 special conditions 3-40	Forms ordering A-2 Formulas	
special conditions 3-40	cubic feet lumber to cubic meters C-2, C-3 square feet of veneer to square meters C-2 total quantity of unit 2-55	

E

France permit/certificate D-29	Honduras permit/certificate D-34	
FWS Form 3-201A documents for re-export 3-40 example of CITES Other Certificate (Pre-Convention) D-3, D-5	Ī	
	Immediate exportation (IE) 3-51	
G	Indonesia permit/certificate D-35	
Gavilan See Oreomunnea pterocarpa	Inspection description of consignment being imported 2-10, 3-11 import shipments 2-55	
General Permit revoked 4-2 See also Protected Plant Permit	quantity of representative unit 2-55, 3-47 re-export shipments 3-47	
Germany permit/certificate D-30	Invoices 2-3 collect for re-export 3-41, 2-49	
Ghana permit/certificate D-31	identification for import 2-5, 3-6 Re-export Certificate verification 3-46 re-export documents for file 3-3	
Gonystylus spp. (ramin) Appendix III list 2-5, 3-5 common names 2-8, 3-9, 2-12, 3-13	shipment inspection 2-55, 3-47 violation 4-2	
documents required for import 2-23, 2-24, 2-25 wood identification and example F-12	Italy permit/certificate D-36	
Granadillo See Platymiscium pleiostachyum		
Guaiacum spp. (lignum vitae) Appendix II list 2-4, 3-5 common names 2-8, 3-9, 2-13, 3-13 documents required for import 2-23, 2-24, 2-25, 3-24, 3-25, 3-26	Japan permit/certificate D-37	
wood identification and example F-13  Guatemala permit/certificate D-32	K	
Guatemalan fir See Abies guatemalensis	Knowledgeable person 4-6	
Guidelines CITES protected timber importation 2-1, 3-2	1	
Guyana permit/certificate D-33		
	Labels filing system 4-21 identification for import 2-5, 3-6	
Н	Legal importation articles for import 2-18, 3-43	
Harmonized System of the World Customs Organization (HS) Codes 2-15, E-1, H-ii	Lignum vitae See Gualacum spp.	
HOLD continue on seized material in custody 4-15, 4-18 seizure of material in violation 4-7, 3-46	Lists Common Names for Appendix I, II, III timber species 2-8, 3-9 violations A-7	

Local names 2-6, 3-7	Nicaragua permit/certificate D-42
Logs	Non-commercial use 2-18, 3-18
cedrela odorata 2-11 CITES document addressed to foreign	Notification 4-7, 4-18
country 2-51 Pericopsis elata 2-13 ports for import 3-17 Pterocarpus santalinus 2-14 re-exported from another country 2-49 Swietenia macrophylla 2-14 unit of quantity 2-54	Numbers Appendix 2-52, 3-45 badge 2-56, 3-49 file 4-8, 4-21 permit 2-51, 3-46 Permit Unit phone 2-53, 3-42 quantity of unit for inspection 2-55, 3-47
Lumber Cedrela odorata 2-11, 3-12, 2-51 Federal Phytosanitary Certificate 3-2, 3-19, 3-24, 3-32, 3-40	unit of quantity on documents 2-54
import shipment inspection 2-55 Pericopsis elata 2-13, 3-14 ports for import 3-17	0
re-exported from another country 2-49 Swietenia macrophylla 2-14, 3-15, 2-14, 3-15 unit of quantity 2-54	Obovata See Magnolia liliifera
M	Oreomunnea pterocarpa (gavilan) Appendix II list 2-4, 3-5 common names 2-9, 3-10, 2-13, 3-14 documents required for import 2-23, 2-24, 2-25
IVI	3-24, 3-25, 3-26 wood identification and example F-15
Magnolia liliifera var. obovata Appendix III list 2-5, 3-6 common names 2-8, 3-9, 2-13, 3-14 documents required for import 2-32, 2-45, 2-46, 2-47, 2-48, 3-33, 3-38, 3-39 wood identification and example F-29	P
Malaysia permit/certificate D-38	Pacific Coast mahogany See Swietenia humilis
Mexico 3-51, D-40	Packing list identification for import 2-5, 3-6
Molding 2-54	Palatore's podocarp
Movement regulated material without submitting proper	See Podocarpus parlatorei
documents 4-3 shipment to CITES designated port for import 2-17, 3-17	Panama permit/certificate D-43  Paraguay permit/certificate D-44
Multiple owners/agents 4-9, 4-12, A-25, A-33, A-38	Part 5 distribution and retention A-36
Musical instruments 2-15, 2-54, 3-16	Pericopsis elata (afrormosia) Appendix II list 2-4, 3-5 common names 2-9, 3-10, 2-13, 3-14 documents required for importation 2-23, 2-24,
N	2-25, 3-24, 3-25, 3-26 wood identification and example F-16
National CITES Coordinator 4-12	Permit Unit address 2-53, 3-42
Nepal documents required for Appendix III importations 2-45, 2-46	phone number 2-53, 3-42 Protected Plant Permit application 2-53, 3-42

Pernambuco see Caesalpinia echinata	Ports CITES designated 2-17, 3-17 non-designated 4-5
Peru Cedrela odorata for import 2-11	PPQ Eastern Region CITES Specialist 2-16, 2-29,
country of origin 2-31, 2-37, 2-38, 3-32 documents required for re-exportation 3-34, 3-35	4-2, 4-6, 4-13, 4-15, 4-20
permit/certificate D-45  Physical inspection 2-55, 3-47	PPQ Form 518, Report of Violation 4-4 complete for violation 4-3 distribution A-12
	example A-8
Phytosanitary documentation for re-export 3-18, 3-24, 3-3 Federal Phytosanitary Certificate 3-2, 3-19, 3-24, 3-32, 3-40	import inspection action 2-56, A-9, 4-2 list of violations for completing A-7 officer's statement A-10
import documents for filing 2-3, 3-2	PPQ Form 621, Application for Protected Plant Permit to Engage in Business of Importing,
Pilgerodendron uviferum (pilgerodendron) Appendix I list 2-4, 3-5	Exporting, or Re-exporting Terrestrial Plants 3-42 distribution A-14
common names 2-9, 3-10, 2-13, 3-14 documents required for import 2-19, 2-20, 2-21,	example A-13 mailing application and fee 2-53, 3-42
3-19, 3-20, 3-21	Protected Plant Permit application 2-53
Plant Protection Act 2-2, 2-19, 2-23, 2-31	PPQ Form 622, General Permit example A-15, 2-53
Platymiscium pleiostachyum (cristobal, granadillo) Appendix II list 2-4, 3-5	instructions and distribution A-16
common names 2-9, 3-10, 2-13	PPQ Form 622, General Permit or Protected Plant Permit
documents required for import 2-23, 2-24, 2-25, 3-24, 3-25, 3-26 wood identification and example F-17	documents for Appendix I import 2-37, 2-39, 2-41, 2-43, 2-45, 2-47, 3-20, 3-25, 3-27, 3-29, 3-34
Plywood Abies guatemalensis 2-15, 3-15, B-3, 3-15	expiration date 2-53 validation date 3-42, 4-2
Cedrela odorata 3-15	validation date 3-42, 4-2
Dalbergia nigra 3-16 definition H-iii	PPQ Form 622, Protected Plant Permit application 2-53
Fitzroya cupressoides 3-16	documents for Appendix I import 2-20, 2-26,
Gonystylus spp. 3-16 HS Code 44.08, 44.12.13 E-1, E-2	2-28, 2-33, 2-35, 3-36, 2-24, 2-49, 3-41 example A-17
Pericopsis elata 3-15	instructions and distribution A-18
Swietenia macrophylla 2-14, 3-15 unit of measure 2-54	PPQ Form 623, Waiver of Forfeiture Procedures by
unit of filedsure 2-54	Owner of Seized Property 4-9
Podocarpus neriifolius (podocarp) Appendix III list 2-5, 3-6	distribution \$10,000 or less value 4-8, A-21 example A-19
common names 2-9, 3-10, 2-13, 3-14 documents required for import 2-32, 2-45, 2-46,	filing system 4-21, 4-8 instructions A-20
2-47, 2-48, 3-33, 3-38, 3-39 wood identification and example F-30	list of violations for completing form A-7
Podocarpus parlatorei (Parlatore's podocarp)	PPQ Form 624, Notice for Seizure and Proposed Forfeiture of Property Valued at \$10,000 or Less
Appendix I list 2-4, 3-5 common names 2-9, 3-10, 2-13, 3-14	Distribution A-25 list of violations for completing form A-7
documents required for import 2-19, 2-20, 2-21,	ordering A-22
3-19, 3-20, 3-21 wood identification and example F-9	Part 1 distribution and retention A-25, A-22, A-27, A-26
Port files See Filing	

DDO Form (244 Notice for Colours of Drescatu	
PPQ Form 624A, Notice for Seizure of Property Valued Greater Than \$10,000 A-36	0
forfeiture procedures 4-11	Q
instructions for completing form A-31	0 1111
list of violations for completing form A-7	Quantities authorized for import 2-54
Part 1 example A-30, A-34	CITES Re-export Certificate verification 3-46
PPQ Form 625, Claim and Bond	dimensional specification sheets 2-49, 3-41
example A-37	excess 4-5, 4-4
filing system 4-21	
instructions and distribution for seizures valued at	
\$10,000 or less A-38	
PPQ Form 626, Petition for Remission or Mitigation	R
of Forfeiture	
example of A-39	Ramin
instructions and distribution for seizures valued at \$10,000 or less A-41	See Gonystylus spp.
\$10,000 of less A-41	Red sandalwood, redsanders
PPQ Form 627, Declaration of Forfeiture	See Pterocarpus santalinus
custody of seizure or abandoned material valued	•
at \$10,000 or less 4-16 distribution and retention A-44	Registered Mail 4-8, 4-12, 4-16, A-25
example A-42	Regulatory authority 1-3
filing 4-21	Regulatory authority 10
instructions A-43	Remission and mitigation A-40
list of violations for completing A-7	Demonstra
PPQ forms A-2	Renewal expired CITES Re-export Certificate 3-42
TT Q TOTALS A Z	expired CITES Re-export Certificate 3-42
PPQ Western Region CITES specialist 4-2, 4-6,	Repeat violations 4-6
4-14, 4-15, 4-20	Development OFF 2.47
Pre-Convention	Representative unit 2-55, 3-47
Appendix I articles for import 2-18, 3-18, 2-22,	Retail value 4-7
3-23, 2-30, 3-31	
Pre-Convention Certificate	Return Receipt Requested A-25
documents required for import 2-24, 2-25, 2-26,	
2-27, 2-28, 2-29, 2-33, 2-34, 2-35, 2-36, 2-37,	
2-38, 2-39, 2-40, 2-41, 2-42, 2-43, 2-44, 2-45,	<u> </u>
2-46, 2-47, 2-48, 2-20, 2-21, 3-20, 3-21, 3-25	S
Protected Plant Permit	
application 2-53, 3-42, A-13, A-14	Safeguarding
example A-17, 2-53, 3-42	immediate exportation 3-51 seized timber or articles 4-13
importation document 2-49	T&E to Canada or Mexico 3-51
purpose A-14, A-16	Table Gallaga of Money Co.
re-exportation document 3-41, 4-2 violation 4-2, A-7	Seizures 4-1
violation 4-2, A-7	conditions 4-5
Pterocarpus santalinus (red sandalwood,	filing system 4-21
redsanders)	import in excess 2-56 re-export excess quantity 3-48
Appendix II list 2-4, 3-5	safeguarding timber or articles 4-13
common names 2-9, 3-10, 2-14, 3-14	unauthorized articles 2-56, 3-48
documents required for import 2-23, 2-24, 2-25, 3-24, 3-25, 3-26	
wood identification and example F-18	Shipment 2-55
	movement to CITES designated port for import 2-17, 3-17

```
Single-use certificates 3-22, 3-30, 3-39
                                                      Trade name 2-6, 3-7
Special conditions 2-51
                                                      Transportation and exportation (T&E) 3-51
  CITES certificate 3-40
  example of CITES Re-export Certificate D-5
 import document verification 2-51
 U.S. company and Canadian or Mexican
                                                      U
   consignee 3-51
 verifying 3-45, 3-46
                                                      U.S. Attorney's office 4-19
Square feet conversion C-2
                                                      U.S. District Court 4-19
Square meters 2-54
                                                      U.S. Fish and Wildlife Service (USFWS)
Stamping
                                                        address 3-42
  endorsement of import documents 2-56
                                                        Appendix II documents for re-export 3-25, 3-34,
 release stamp verification 3-43
                                                          3-36, 3-31
 special procedures for immediate exports 3-51
                                                        certificate quantities and articles 3-48
                                                        CITES Special Permit Condition D-6
Swietenia humilis (Mexican mahogany)
                                                        cover letter to CITES Re-export Certificate
  Appendix II list 2-4, 3-5
                                                          Permittee D-4
 common names 2-9, 3-10, 2-14, 3-15
                                                        Division of Management Authority (DMA) 2-57
  documents required for import 2-23, 2-24, 2-25,
                                                          CITES Re-export Certificate Renewal 3-42
    3-24, 3-25, 3-26
                                                          documents for re-export 3-40
 wood identification and example F-19
                                                          verification of re-export certificate 3-45
                                                        documents required for re-export 3-40
Swietenia macrophylla (bigleaf mahogany)
                                                        issued documents 3-20, 3-21, 3-26, 3-35
  Appendix II list 2-4, 3-5
                                                        single-use certificate for EU countries 3-40, 3-30,
 common names 2-9, 3-10, 3-15, 2-14
                                                          3-39
  documents required for import 2-23, 2-25, 2-26,
                                                        validation and endorsement 3-49
   2-27, 3-27, 3-28
 wood identification and example F-23
                                                      U.S. permit/certificate D-46, D-47
Swietenia mahogani (Caribbean mahogany)
                                                      USDA Forms A-2
  Appendix II list 2-4, 3-5
 common names 2-9, 3-10, 2-14, 3-15
  documents required for import 2-24, 2-25, 2-26,
    2-28, 2-29, 3-29, 3-30
  wood identification and example F-23
                                                      V
                                                      Validation
                                                        endorsement of CITES Re-export Certificate 3-49
                                                        General Permit 2-53
                                                        Re-export Certificate 3-49
                                                      Veneer 2-51
 identification for import 2-5, 3-6
                                                        Cedrela odorata 2-11, 2-15, 3-12, 3-15
                                                        conversion formulas C-2
Tetracentron sinense (tetracentron) F-31
                                                        Dalbergia nigra 2-15
  Appendix III list 2-5, 3-6
                                                        definition H-iv
 common names 2-9, 3-10, 2-15, 3-15
                                                        Dipteryx panamensis 2-15
                                                        HS Code 44.08 E-1
```

The Americas

conversion formulas C-1

Timber

confirm if article for import is protected 2-14

definition 2-29, 3-30, 3-15, 2-26, 2-27, 3-27

Pericopsis elata 2-13, 2-15, 3-15, 3-16

Swietenia macrophylla 2-14

unit of measure 2-54

Venezuela permit/certificate D-48 W Violations CITES 4-4 Web site confirmation for seizure and forfeiture 4-4 issuing CITES Management Authorities 3-43 determine if exist 4-2 endangered species regulations 4-2 Web sites invalid CITES documentation 4-4 CITES 1-4, 2-6, 3-7 movement of regulated material 4-3 Export Program Manual 3-18 no CITES document 4-4 issuing CITES Management Authorities 2-51 quantities exceed those on CITES permit or list of CITES regulated flora 2-5, 3-6 certificate 4-4 Manual for Agricultural Clearance (MAC) 2-7, 2-2, use of non-designated CITES port 4-4 2-18, 2-23 plant name confirmation 2-6, 3-7, 2-17 Wood identification F-1 Wood Identification Specialists 2-7, 3-8