



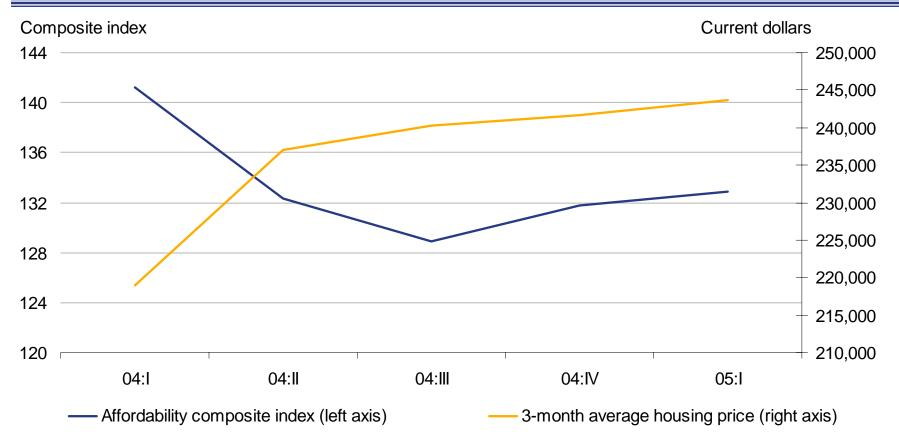
- Detailed fixed capital stock estimates
- More on NIPA saving
- Banking, software prices, and other changes for annual revision
- SNA revision work
- Improved profits presentation II
- Price indexes and housing price increases

National





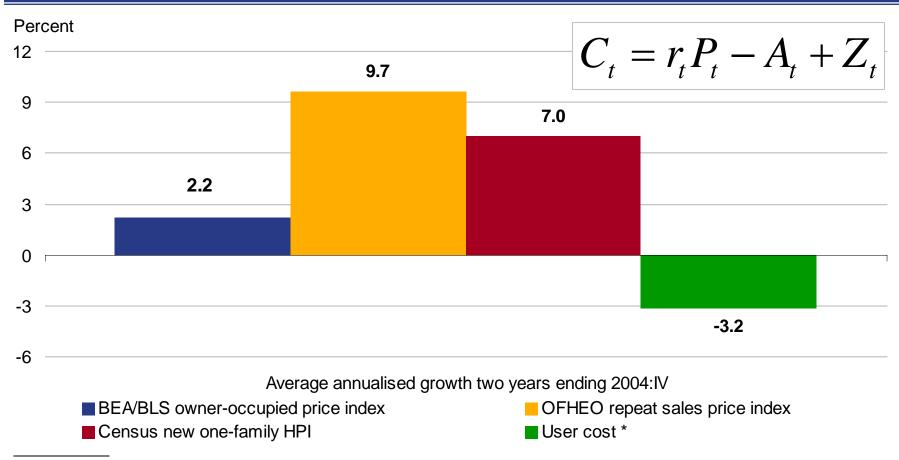
Housing Prices – First-time Homebuyer Affordability & Average Prices



Source: National Association of Realtors.



Housing Prices – Index Comparison



^{*} Source: Randal Verbrugge estimates, "The Puzzling Divergence of Rents and User Costs, 1980-2002," draft paper.



- Multinationals and offshoring
 - 2003 summary multinational estimates
 - Ongoing work on multinationals and offshoring
 - National Academy for Public Administration
 - National Academy of Sciences
 - Government Accountability Office II
 - Brookings
- NSF/Census/BEA R&D and data sharing
- Incorporation of new quarterly services survey
- Balance of Payments Manual revision work





- 4-month acceleration of local area industry data
 - New data on compensation by county and industry
- Prototype gross state product estimates for 2003
- International working group on pensions
- NAICS-based GDP-by-industry
 - Released 1987-2003
 - Feasibility study 1959-1987
 - Contract for benchmark I-O
 - GDP-by-Industry for 2004
 - Accuracy: revisions consistent in indicating direction, acceleration/deceleration, growth relative to trend, and contributions to growth
- Feasibility study on quarterly GDP-by-industry

Industry

Regional



• NSF R&D contract – Canberra II and NBER



- Government output through education room document
- Household production BLS American Time Use Survey
- STATS running in parallel since January



- Expanded electronic survey collection
- Continuity of operations and IT security
- System redesigns



 Outreach to business community and other customers expanded



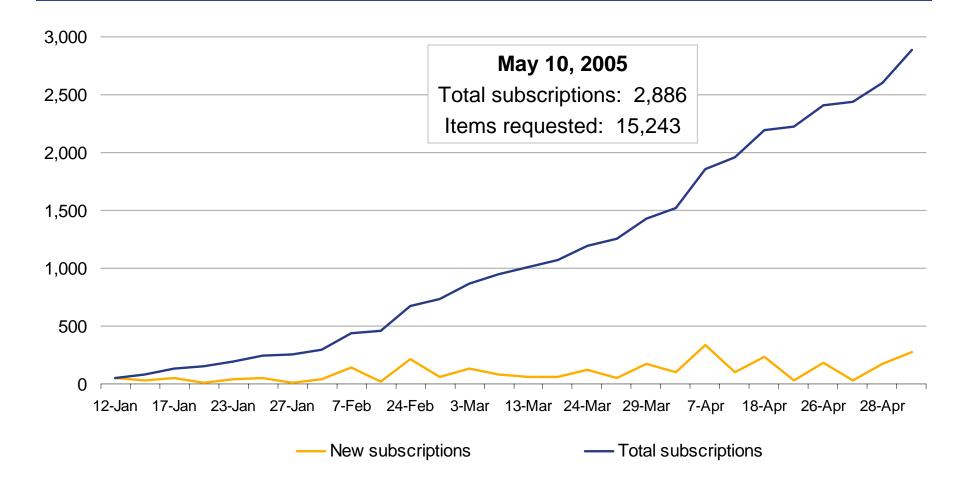
- Joint U.S. Chamber of Commerce/BEA review of accounts
- Strategic Plan finalized
- Action plan for Survey of Current Business developed
- E-mail notifications & search engine
- New interactive data for I-O



- Upcoming
 - Logo refresh
 - Enhanced graphing capabilities for NIPAs
 - Historical archive data



Update on BEA Activities – E-mail Service



www.bea.gov



- FY 2005
 - Slight increase for augmenting surveys of international services
 - NAPA pass-through offshore outsourcing
 - FY 2006 includes improvements to:
 - International services statistics
 - Annual capital flows tables
 - Final year of 5-year statistical improvement program