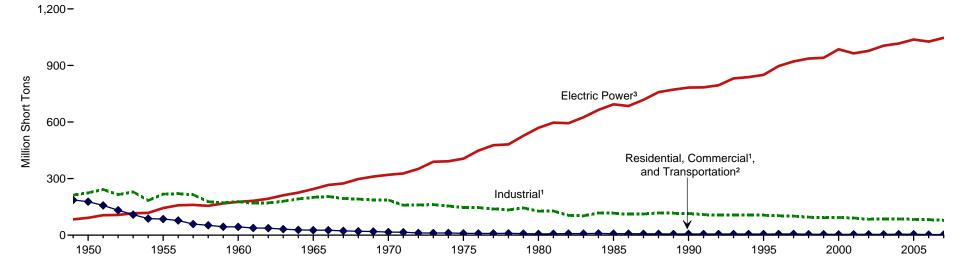
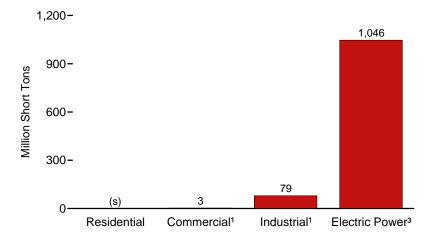
Figure 7.3 Coal Consumption by Sector

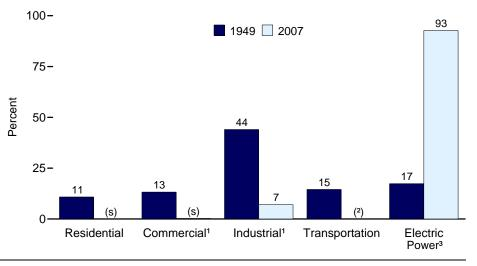


By Sector, 1949-2007

By Sector, 2007



Sector Shares, 1949 and 2007



 $^{\scriptscriptstyle 1}$ Includes combined-heat-and-power (CHP) plants and a small number of electricity-only plants.

² For 1978 forward, small amounts of transportation sector use are included in "Industrial."

³ Electricity-only and combined-heat-and-power (CHP) plants whose primary business is to sell electricity, or electricity and heat, to the public.

(s)=Less than 0.5.

Source: Table 7.3.