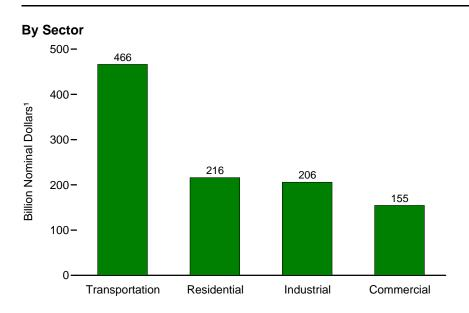
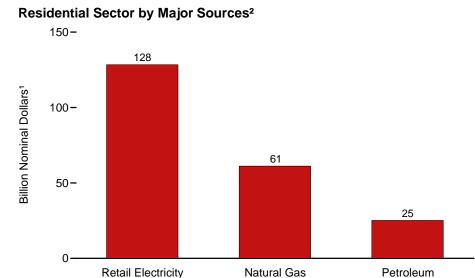
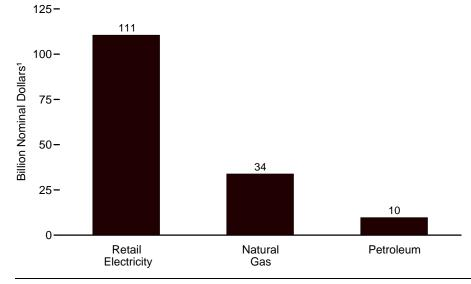
Figure 3.6 Consumer Expenditure Estimates for Energy by End-Use Sector, 2005



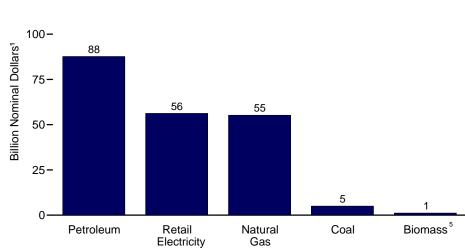


Commercial Sector by Major Sources³



Industrial Sector by Major Sources⁴

125-



¹ See "Nominal Dollars" in Glossary.

² Expenditures for coal and wood are not displayed.

³ Expenditures for coal, wood, and waste are not displayed.

⁴ Expenditures for imports and exports of coal coke are not displayed.

⁵ Wood and waste; excludes ethanol and biodiesel.

Notes: • Petroleum accounts for nearly all transportation sector expenditures. • There are no direct fuel costs for hydroelectric, geothermal, wind, or solar energy. • Totals may not equal the sum of components due to independent rounding. • Because vertical scales differ, graphs should not be compared.

Source: Table 3.6.