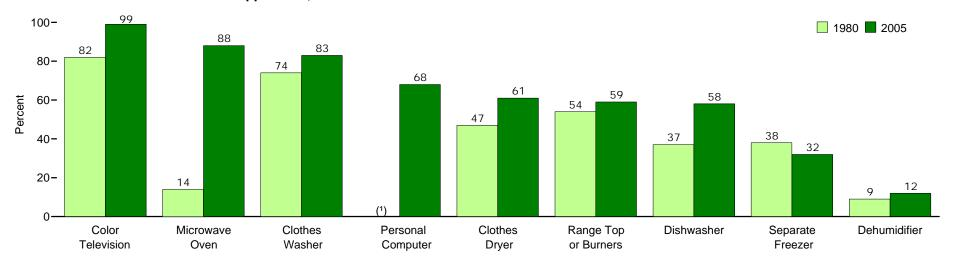
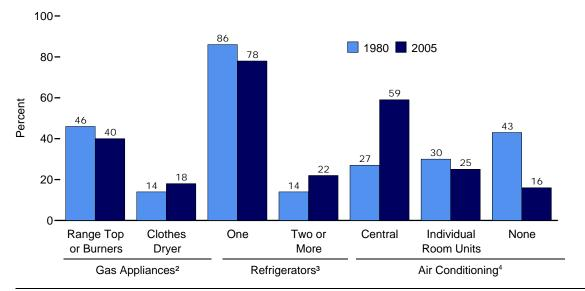
Figure 2.6 Households With Selected Appliances and Types of Main Heating Fuel

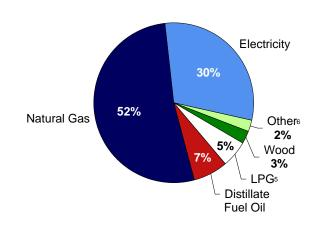
Households With Selected Electric Appliances, 1980 and 2005



Households With Other Selected Appliances, 1980 and 2005



Type of Main Heating Fuel, 2005



¹ Not collected in 1980.

² Natural gas or liquefied petroleum gases.

³ Fewer than 0.5 percent of the households do not have a refrigerator.

⁴ Households with both central and individual room units are counted only under "Central."

⁵ Liquefied petroleum gases.

⁶ Kerosene, district steam, coal, solar, other, and no heat. Source: Table 2.6.