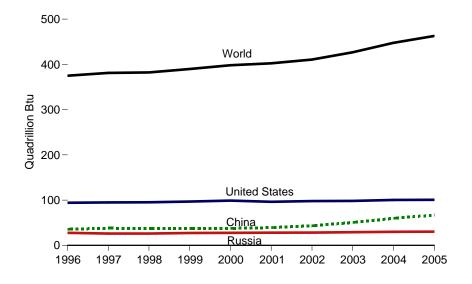
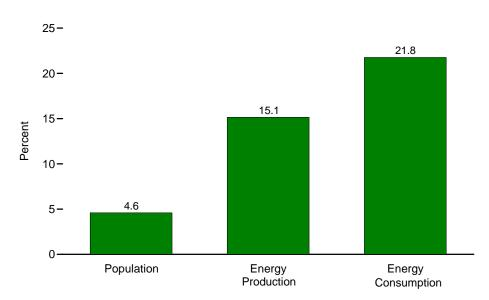
Figure 11.3 World Primary Energy Consumption

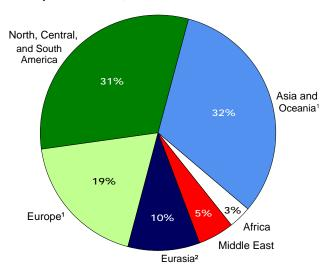
World and Top Consuming Countries, 1996-2005



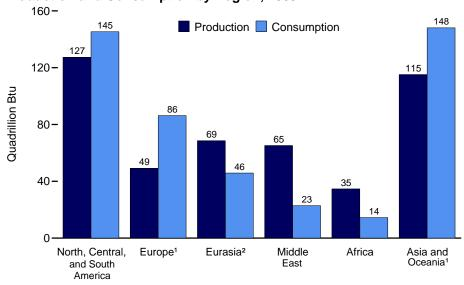
U.S. Share of World, 2005



Regional Consumption Shares, 2005



Production and Consumption by Region, 2005



¹ Excludes countries that were part of the former U.S.S.R. See "U.S.S.R." in Glossary.

Note: Because vertical scales differ, graphs should not be compared. Sources: Tables 11.2, 11.3, and D1.

² Includes only countries that were part of the former U.S.S.R. See "U.S.S.R." in Glossary.