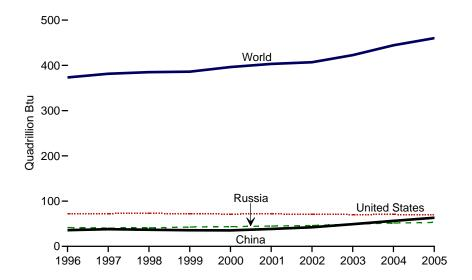
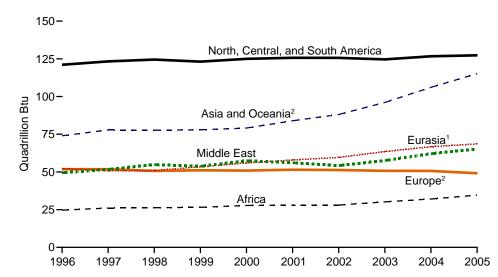
Figure 11.2 World Primary Energy Production by Region and Country

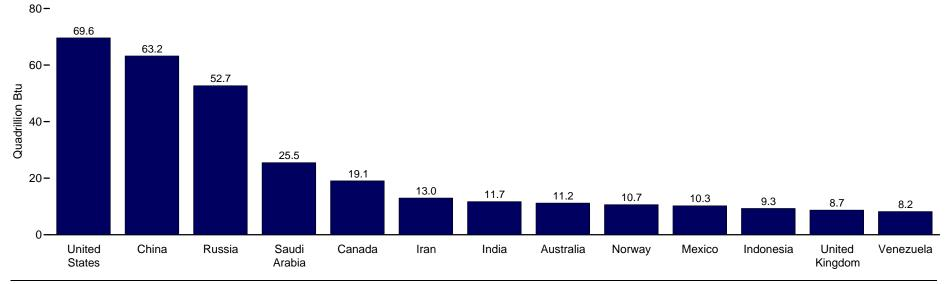
World and Top Producing Countries, 1996-2005



World Areas, 1996-2005



Top Producing Countries, 2005



¹ Includes only countries that were part of the former U.S.S.R. See "U.S.S.R." in Glossary.

² Excludes countries that were part of the former U.S.S.R. See "U.S.S.R." in Glossary.

Note: Because vertical scales differ, graphs should not be compared. Source: Table 11.2.