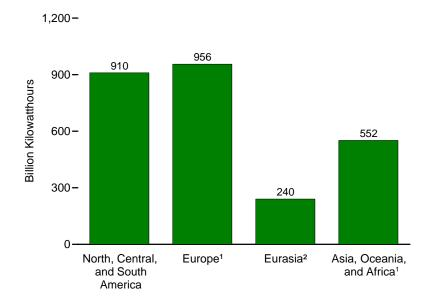
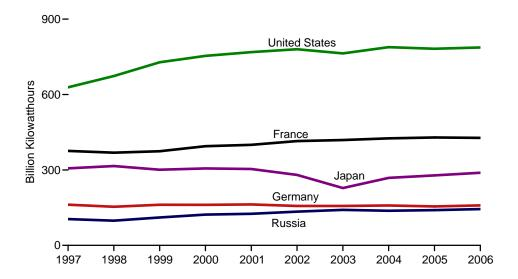
Figure 11.18 World Nuclear Electricity Net Generation

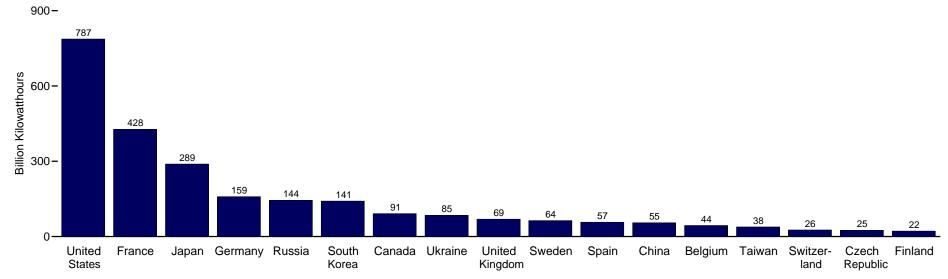
By Region, 2006



Top Net Generating Countries, 1997-2006



Top Net Generating Countries, 2006



¹ Excludes countries that were part of the former U.S.S.R. See "U.S.S.R." in Glossary.

Note: Because vertical scales differ, graphs should not be compared.

Source: Table 11.18.

² Includes only countries that were part of the former U.S.S.R. See "U.S.S.R." in Glossary.