# Ozone Activity Key

\*\*\* For ease of use during class the Teacher Key pages are numbered the same as the Student Activity Book pages.

# I. Introduction

Ozone is similar to oxygen that we breathe. Air contains oxygen <u>molecules</u> that are made up of two oxygen <u>atoms</u> combined together  $(O_2)$ . Ozone is a <u>molecule</u> made up of three oxygen <u>atoms</u> combined together  $(O_3)$ . Ozone is everywhere in our atmosphere, but most of it is at the altitude that airplanes fly. It is poisonous if inhaled, but it also shields us from ultraviolet (UV) light that would give us skin cancer. Ozone is therefore one of those things that we can't live with and can't live without, but if it's in the right place, it does us a great service. Naturally, there is very little ozone at ground level, and very much of it in the upper atmosphere. Start the activity to learn more about ozone's effects.

# Get Info Objectives

- 1. Describe where the ozone layer is.
- 2. Explain natural formation of ozone.
- 3. Explain how CFC's destroy ozone.

## Gather Data Objectives

- 1. Interpret graphs of ultraviolet radiation, ozone concentration, and chlorine concentration.
- 2. Explain why artificial chemicals are more destructive to ozone than are naturally occurring chemicals.
- 3. Describe ozone's harmful effects at ground level.

## **Application Objectives**

- 1. Describe the economic effects on people affected by ozone depletion.
- 2. Describe economic effects of banning CFCs.
- 3. Justify international ozone-related laws.

Before doing anything else, add the NOAA Research "Ozone" page to Bookmarks or Favorites on your web browser.

- From the NOAA Research Ozone main page, click "Get Info."

# II. Get Info

#### A. Location of Ozone

- Click on the "Atmospheric Ozone" site.
- Scroll down to the graphic "Ozone in the Atmosphere."
- Read the information, interpret the picture, and answer the following question:



1. Where is the ozone layer?

The stratosphere contains the ozone layer.



- Click back to return to the Ozone "Get Info" web page.

## A. Ozone Loss

- Click on the "Ozone Depletion" site.
- Read the page and answer the following questions:



1. What does CFC stand for?

chlorofluorcarbons

2. What were CFCs used for? Propellants in spray cans, refrigerants, electronics cleaning agents, foam,

and insulating products.

3. What are three chemical properties of CFCs?

Chemical inertness (won't react with other chemicals), non-toxic, insoluble

in water

4. What specific atom of the CFC molecule damages ozone?

The chlorine atom does the damage.



# III. Gather Data

## A. Ozone Eaters



- Click on the "Twenty Questions" site.
- 1. How is ozone distributed in the atmosphere?

90% stratosphere, 10% troposphere



2. What is the "Ozone Hole" ?

The decrease in the amount of stratospheric ozone over the Antarctic of up to 60% in ozone concentraion is called the ozone hole.

3. Besides CFCs, what other molecules destroy ozone?

Halocarbons (Chlorine, Fluorine, Bromine, Carbon, Hydrogen) in

combinations can destroy ozone.

- Click "Back" to return to the Ozone "Gather Data.1" web page.

# B. Proof of Damage



- Click on the "Evidence" site.
- Look at the figure and answer the following questions:
- 1. As the concentration of chlorine rises, what happens to the concentration of ozone?

The concentration of ozone decreases.



- Click "Back" to return to the Ozone "Gather Data.1" page.

# C. Natural vs. Artificial



- Click on the "Chlorine Sources" site.



1. Since nature produces chlorine all the time, why do only artificially produced chlorine molecules cause trouble?


Those molecules that will dissolve in water don't make it to the

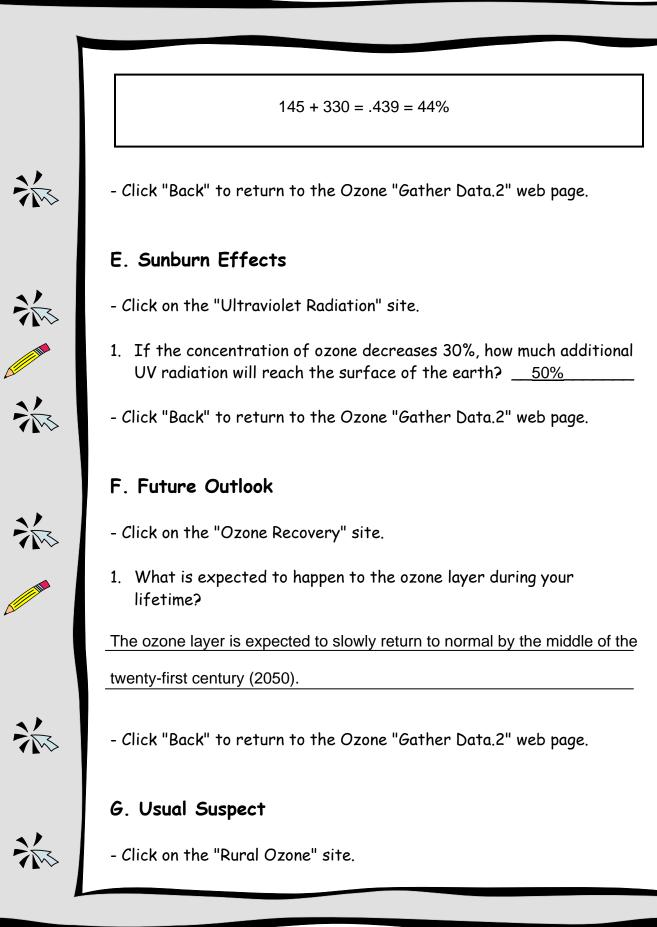
stratosphere because they are absorbed by rain, snow, or ice.

- 2. What percent of the chlorine in the atmosphere can be attributed to nature? 18%
- Click "Back" to return to the Ozone "Gather Data.1" web page.
- Click "Forward" at the bottom of the page.

# D. Total Ozone Loss

- Click on the "October Ozone Hole" site.
- Scroll down to the graph.
- 1. Compute the percentage of ozone in Antarctica in 1993 compared to the amount of ozone we had in October in 1957.
  - a. Estimate the total ozone in 1957 and record it below. <u>330</u> Dobson units.
  - b. Estimate the total ozone in 1993 and record it below.
    <u>145</u> Dobson units.
  - c. Divide the 1993 value by the 1957 value.
  - d. Move the decimal two places to the right to get the percentage of ozone that we have now.







1. What problems are associated with ozone at ground level?

Plants and animals could be damaged severely by ozone.

2. How are we producing ozone at ground level?

VOCs (volatile organic compounds) like methane react with nitrogencontaining compounds from power plants and car exhaust to produce ozone.

3. How can we decrease the ozone concentrations at ground level?

Decreasing the amount of nitrogen compounds released by cars and

power plants will decrease the tropospheric ozone concentration.

4. What changes in our lives can we make to reduce ozone concentrations at ground level?

Answers could include the following: drive fewer miles in cars, car pool,

ride buses, conserve electricity so the power plants don't have to produce

as much power.



- Click "Back" to return to the Ozone "Gather Data.2" web page.
- Click "Return" at the bottom of the page or choose "Ozone" from your Favorites or Bookmarks.
- Click on "Application."

# IV. Application

# A. Economic Problems

- Click on the "Health" site.
- Read the page, think about the impacts of ozone depletion and answer the following question:
- Remembering that a decrease in ozone causes the Earth's surface to receive an increase in ultraviolet rays, describe the economic effects on people affected by ozone depletion. Include medical problems in humans, crops, and livestock, etc.

Human and other animal DNA is broken by UV-B light which is absorbed

by ozone. Medical expenses would increase dramatically with decreases

in ozone concentration. Skin cancer rates would increase. Veterinary bills

and livestock deaths would increase and cause economic losses to

ranchers. Some crops would be damaged, thereby causing food prices to

increase. Truckers and people who work outside could be temporarily out

of work due to corneal clouding. Sales of skin products that block UV-B

light would also increase.



汾

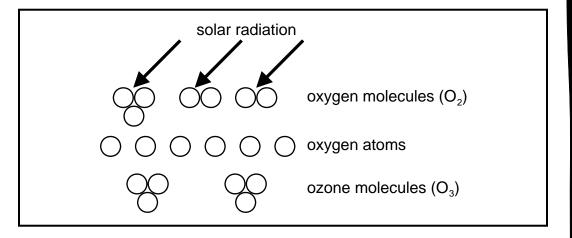
- Click "Back" to return to the Ozone "Application.1" web page.

## B. Ozone Formation

- Click on the "Ozone Shield" site.
- Read the "Ozone and Humankind" section.



1. Recall that the oxygen we breathe exists as a molecule of two oxygen atoms bound together  $(O_2)$ . Draw how three oxygen molecules can turn into two ozone molecules  $(O_3)$ . Include all three steps and show everything necessary for the reaction to occur.




- Click "Back" to return to the Ozone "Application.1" web page.
- Click "Forward" at the bottom of the page.

## C. Ozone-Related Laws

Maybe you've heard of DDT before. It is a chemical pesticide that is also very poisonous to animals. It doesn't break down very quickly, so it keeps on killing for years. The use of DDT is illegal in this country, but it is available in other countries.

1. If CFCs cannot be used, what will happen to the ozone layer?

\*



2. Why was there an international convention to discuss ozone depletion?

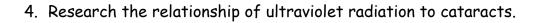
3. What can companies that now produce CFCs do to replace money lost when CFCs are banned?

- Click "Return" at the bottom of the page, or choose "Ozone" from your Bookmarks or Favorites.
- Click on "Enrichment."

# V. Enrichment Activities

## A. Research

- Use resources on the Internet to write a report on electric cars. Include how they could help lower nitrous oxide emisions. Include the energy sources we could use to provide power for the cars if we want to use non-polluting sources of energy.
- 2. Use resources on the Internet to write a report on fuel cells. Include the use of water electrolysis to make hydrogen from water.
- 3. Research the relationship of ultraviolet radiation to skin cancer.



- 5. Find out how ozone is created by lightning.
- 6. Research the change in the shape of the Antarctic ozone hole every five years since 1957. Draw the change and label each one.

#### **B.** Newspaper Activities

1. Collect articles related to ozone and summarize each one.

#### C. Related Web Sites

- 1. Earth System Research Laboratory, Chemical Sciences Division http://www.esrl.noaa.gov/csd
- Ozone http://earthobservatory.nasa.gov/Library/Ozone/
- Ultraviolet Radiation http://earthobservatory.nasa.gov/Library/UVB/
- 4. Ozone Depletion http://www.epa.gov/docs/ozone/
- 5. Stratospheric Ozone and Human Health http://sedac.ciesin.org/ozone/
- The Ozone Hole Tour http://www.atm.ch.cam.ac.uk/tour/

The state of the s