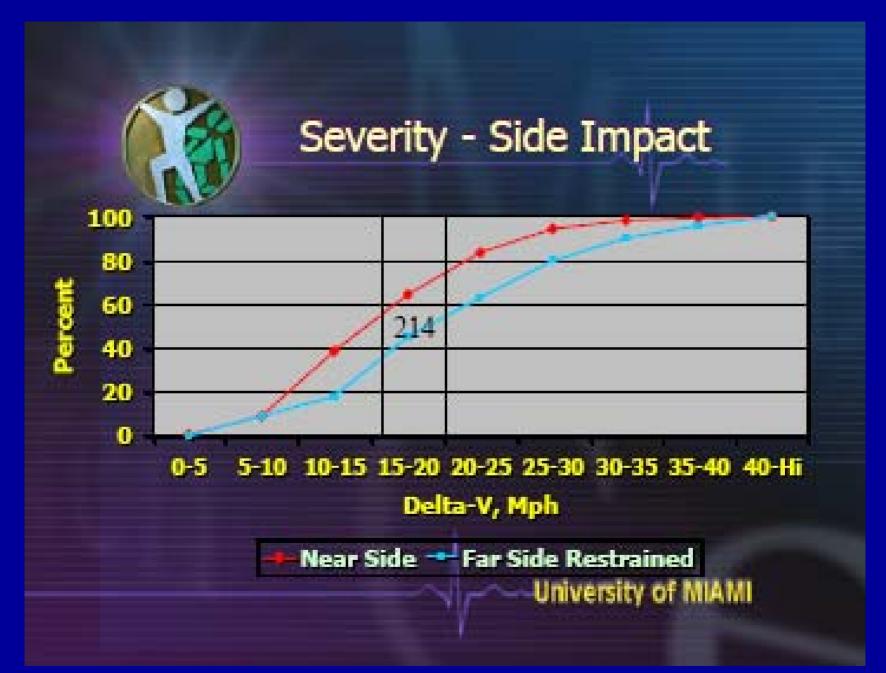


Comparison of Mortality, Injury Severity and Injury Patterns Between Near Versus Far Occupants of Lateral Crashes

> University of Maryland, Baltimore CIREN Quarterly Meeting March, 2007

Introduction

- Importance of lateral crashes:
 - Lower frequency than frontal
 - Higher injury severity
 - Higher mortality
- Far lateral
 - 42% of deaths among side impact crashes
 - Not addressed by current regulation



http://www-nrd.nhtsa.dot.gov/pdf/nrd-50/ciren/2000/1100Miami.pdf

MAIS3+ INJURY - RESEARCH MATRIX

CIREN March 28th 2006

	Head	Face	Neck	Thorax	Abdomen	Spine	Upper extremity	Lower extremity
Age 31-40	0.70							
Age 41-50	0.57							
Age 51-60	0.55			1.83				
Age 61-70				2.49				
Age 71-80				3.14		2.72	1.80	
Age 81+		NUMBERS	MB	3.66		2.20		
Male gender		ĒŖ	ĒR				0.67	0.74
Unrestrained	1.79	r S	r S	1.40		1.50		1.30
Near side impact	2.86	ТОО	NUMBERS TOO	4.12	2.88		0.46	0.77
Far side impact	4.36	SMALL	SMALL	2.55			0.25	0.24
DV 30-39 kph		A LI	A LI	1.85	2.27			1.44
DV 40-49 kph		- TO	- TO	2.74	2.63			1.86
DV 50-59 kph		0	0	2.90	3.02			1.85
DV 60+ kph	1.45	STUDY	ΰTU	4.53	3.81			2.46
DV unknown	1.40	DY	STUDY	2.34	2.45		1.92	1.53
Obese								1.47
Overweight					0.70			
Test of Fit	.95			0.55	0.77	0.99	0.35	0.09

RESEARCH MATRIX March 28th 2006

	Head	Thorax	Abdomen	Spine	Upper extremity	Lower extremity
Near side impact	2.86	4.12	2.88		0.46	0.77
Far side impact	4.36	2.55			0.25	0.24



- In a near lateral crash, proximity between the occupant and the impacting structures is associated with specific injury patterns
- Given the same crash characteristics, near lateral occupants are expected to result in more severe injuries than far lateral occupants.

Purpose

 To characterize and compare the mortality, injury severity and patterns of injury of near lateral occupants and far lateral occupants.

Outline

- Population-based analysis (CODES)
- CIREN (Sample Cases)
- CIREN Analysis

Sampling Bias?

• CIREN:

- Non-random
- Level I trauma center
- AIS selection criteria
- Consent process
- Researcher
 preferences
- Detailed and accurate crash and injury data

• CODES:

- Population based
- Hospitalized
- Linkage of police and hospital data
- Less detailed and less accurate crash and injury data

Crash Outcome Data Evaluation System

 Population-based research project funded by the National Highway Traffic Safety Administration (NHTSA)

- Probabilistic linkage, for individuals involved in vehicular crashes of
 - Hospital records
 - EMS run sheets
 - Police reports
- Provides valuable information on injury trends and outcomes

Methods

Selection Criteria:

- Maryland CODES data
- Hospitalized drivers (with or without passengers) of automobile, station wagon, pickup truck, van and SUV
- 1993 model year or newer
- Crashes between 1997 and 2004
- Frontal, near or far side lateral crash

Statistical Analysis:

- Chi-Square
- Wilcoxon Rank-Sum Test

Summary Characteristics By Direction of Impact (8,937 Drivers)

	Frontal	Near Side	Far Side	P-Value
	(n=5,741)	(n=1,960)	(n=1,236)	
Male	57.0%	59.3%	52.1%	<0.001
Died	2.0%	3.4%	2.4%	0.08
Median Age	38	36	37	NS
Median ISS	5	5	5	
(25 th -75 th)	(2-9)	(4-14)	(1-9)	<0.001
Belted	88.0%	91.2%	86.1%	<0.001
Air Bag	33.4%	26.1%	25.1%	NS

Incidence of AIS 3+ Body Region by Direction Impact (8,937 Drivers)

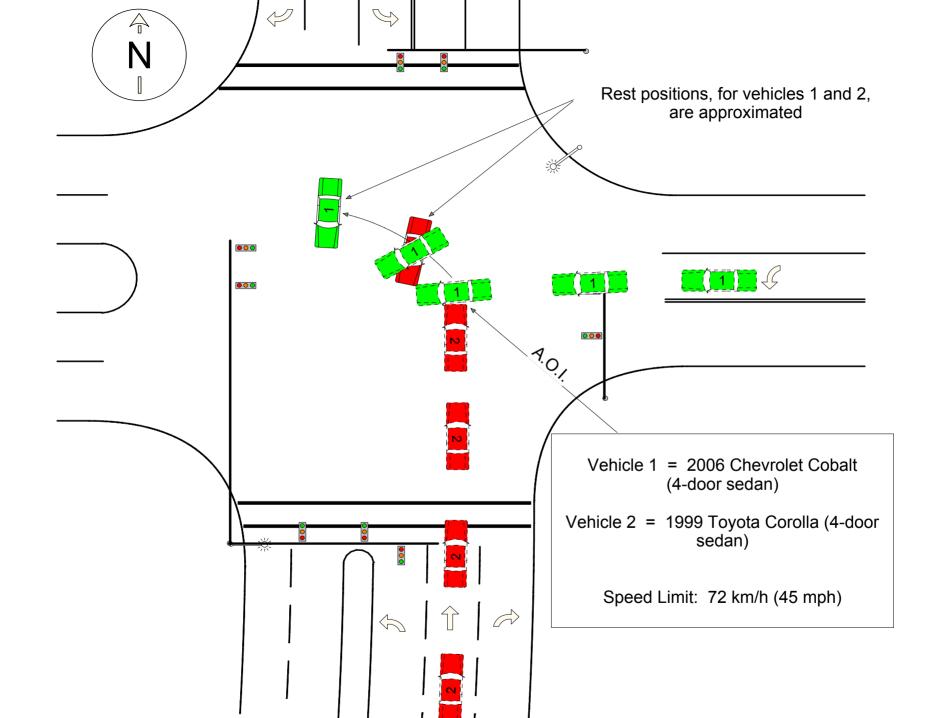
	Frontal	Near	Far	P-Value
	(n=5,741)	(n=1,960)	(n=1,236)	
	(%)	(%)	(%)	
Head	6.44	12.09	12.46	NS
Face	0.03	0.05	0.00	NS
Neck	0.12	0.10	0.00	NS
Thorax	11.48	20.71	12.54	<0.001
Abdomen	2.21	4.49	1.38	<0.001
Spine	0.92	1.12	1.05	NS
Upper Ext.	1.64	1.33	0.65	0.07
Lower Ext.	10.40	16.63	6.07	<0.001

Similar findings regardless of the presence of passengers

Case Study: Near-Side

Crash Data

- Delta V= 29 kph (18 mph)
- CDC= 10LPEW3
- PDOF= 300 degrees
- Maximum Crush= 43 cm (17 in) at driver's B-pillar / trailing door edge
- Intrusions (left): B-pillar (30 cm lat); Door Panel (30 cm lat); Sill (13 cm lat); Roof Side Rail (10 cm lat)



Vehicle 1 Exemplar

コーク単数といった。










Vehicle 1 Exemplar

2 P 8

ACALON

V1 Interior



8 1





Injury List

- Scalp contusion
- Left rib fractures (4-7)
- Left lower lobe pulmonary contusion
- Left pneumothorax
- Grade III spleen laceration
- Right acetabulum fracture (LC-IIB)
- Right superior ramus fracture
- Right iliac wing fracture

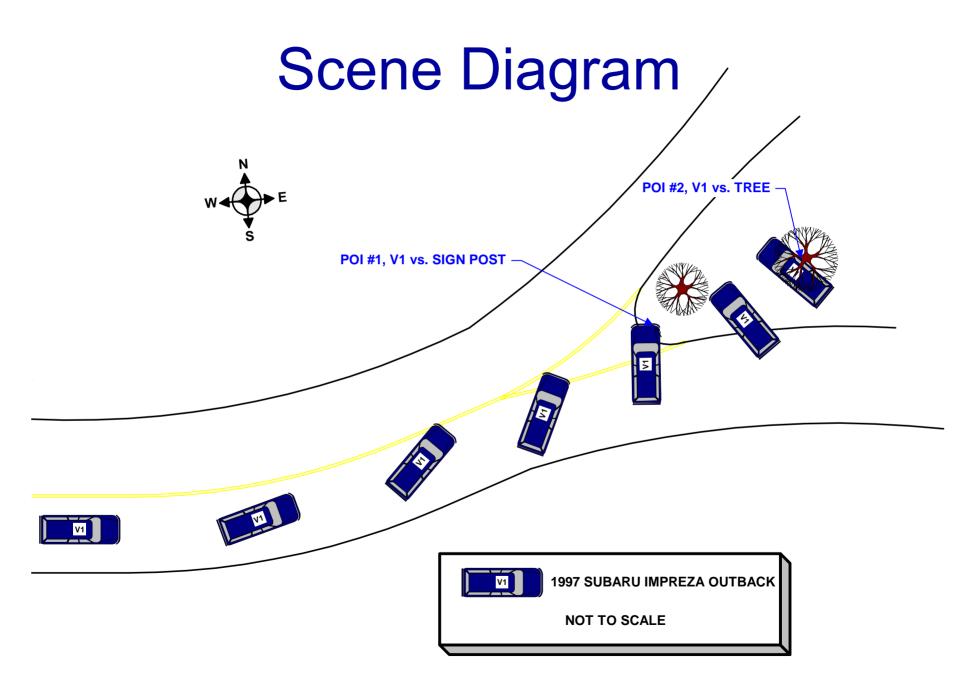
Only head injury



Case Study: Far Side

Crash characteristics

- Delta V= 40 kph (25 mph)
- CDC= 62RPAW4
- PDOF= 60 degrees
- Intrusions (right): Door Panel (50 cm lat); Roof Side Rail (39 cm lat); Seat Back (41 cm lat); B-pillar (31 cm lat); Sill (27 cm lat); Seat Cushion (27 cm lat); A-pillar (35 cm lat)













Vehicle 1 Exemplar



V1 Interior

Capit good

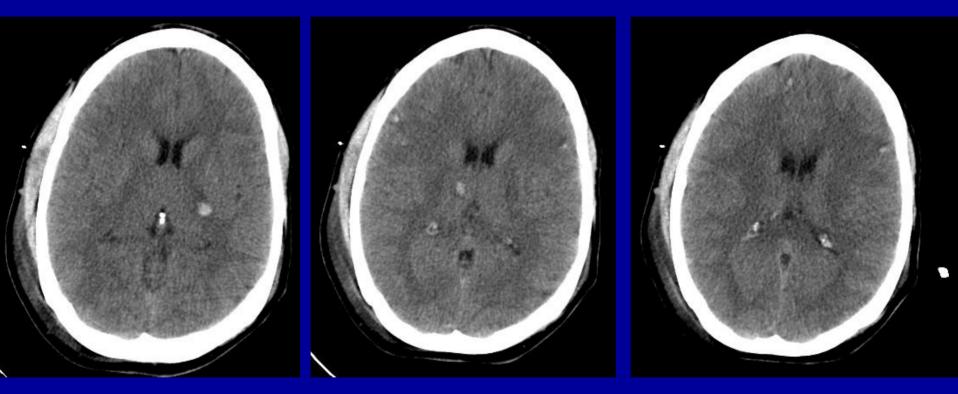




Injury List

- Diffuse axonal injury
- Cerebral hematoma
- Orbit fracture
- Maxilla fracture
- Loss of consciousness
- Eyelid contusion





CIREN Population (N=380)

• Exclusions:

- 15 y/o or younger
- frontal or rear collisions
- back seat occupants
- $-\Delta v > 80$ km/h
- unknown ∆v
- unknown PDOF
- lack of frontal airbags

28%

Occupant Position

Occupant and crash characteristics

	Near (n=275)	Far (n=105)
Age (mean)	41.7 y.	41.6 y.
Male (%)	47	53
Seatbelt use (%) *	74	55
∆v [(median (q1-q3)]	33 (24-41)	32 (23-42)
Airbag deployment (%) *	35	48
Other occupant (%)	40	36

Outcomes

	Near (n=275)	Far (n=105)
ISS [(median (q1-q3)] *	22 (14-34)	17 (10-29)
LOS [(median (q1-q3)]	6 (3-13)	5 (2-14)
Mortality (%)	16	17



Body Region Injuries

Body region MAIS 3+	Near (%)	Far (%)
Thorax *	57	42
Abdomen *	32	14
Lower extremities *	44	21
Head	35	46

Subgroup Analysis: Restraint

- Lower ISS in Far vs. Near was limited to restrained
 - some effectiveness of restraint
- Restrained: similar head injuries
- Unrestrained (Far vs. Near):
 - higher head injuries 62% vs. 45% (p=0.08)
 - higher spine injuries 19% vs. 8% (p=0.09)
 - narrowing of the difference in thoracic injuries

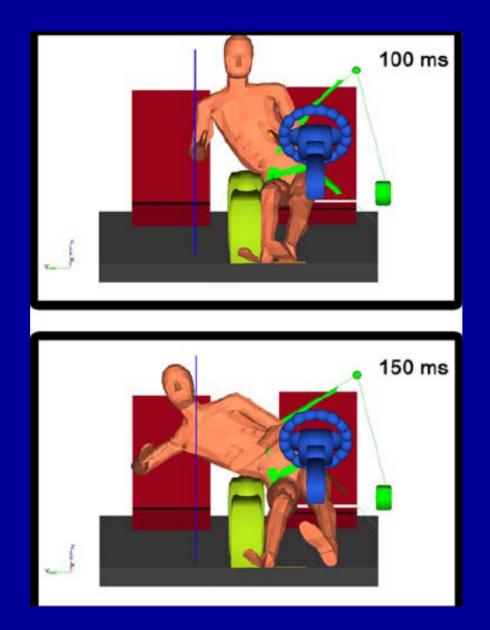
Multivariate analysis MAIS 3+ Injury and Mortality

Outcome:	Adjusted OR for near lateral *
Thorax	2.14 (1.28-3.57)
Abdomen	3.39 (1.76-6.54)
Lower extremity	3.62 (2.04-6.44)
Head	0.72 (0.43-1.18)
Death	1.32 (0.64-2.75)

*Far lateral used as reference. Age, gender, Δv , BMI, restraint, seat position (L/R) included in models.

Contact points on MAIS 3+ head injuries: far side occupants

Contact point	%
Opposite side structures (i.e., interior surface, arm rest, window sill, A-pillar, B-pillar, and roof rail)	42
Opposite airbag	10
Other occupants	13
Windshield	5
Same side structures	5
Others/unknown	25



49th ANNUAL PROCEEDINGS AAAM 2005

Other occupant and Head Injury

- Frequency of other occupant presence similar in near and far crashes.
- Among accompanied occupants, with a head injury of known source
 - "other occupant" is more frequently the source of injury in Far (32%) than Near (6%) crashes (p=0.002).
 - "other occupant" is the source of injury as often among restrained (13%) and unrestrained (11%) case occupants.

Conclusions

- Far side occupants experience a lower ISS and are less likely to experience thoracic, abdominal and lower extremity injuries
- Mortality is similar for near and far side occupants
 - may be related to the similar occurrence of MAIS3+ head injuries
- Head injury occurs more frequently in the far lateral occupants in the absence of restraints

Conclusions (continued)

- Contact patterns suggest that current restraint systems do not succeed in keeping far side occupant heads from striking structures in the opposite side of the vehicle or other occupants.
- Improvements in restraint systems should decrease this unexpectedly high mortality among far side occupants.
- CIREN findings are consistent with population based findings and richer in detail.

Future Research

- True lateral (90° & 180°) vs. off-set lateral (60° & 300°)
- Intrusion
- Restraint status of the other occupant
- Effect of side airbags

Disclaimer

- Funding has been provided by NHTSA under Cooperative Agreement Number DTNH22-05-H-01001
- Views expressed are those of the authors and do not represent the views of the NHTSA

WE WOULD LIKE TO THANK THE INVESTIGATORS AT THE OTHER CIREN CENTERS FOR THEIR HARD WORK AND DEDICATION TO THIS PROJECT.

