

Injury Mechanisms in Seat Belt-restrained Occupants in Side Impact Crashes

MR Maltese¹, CM Locey¹, JS Jermakian¹, ML Nance^{1,2}, J Calland^{1,2}, F Fernandez², KB Arbogast^{1,2}

¹ The Children's Hospital of Philadelphia ² The University of Pennsylvania School of Medicine



Crash Injury Research and Engineering Network (CIREN) Public Meeting Washington, DC, USA March 28, 2007

Background

- Much attention on frontal crashes and tremendous success
- Recent attention on side impacts
 - Extensive focus on adults
 - Focus on children: limited to CRS

42% of fatalities of rear seat occupants age 0-8 were in side impacts (FARS)





Background Previous Research Findings

- Know general information about injury risk in side impact
 - Fatality risk
 - Nearside vs. center, rear, all restraints
 - Injury risk

enter for Injury

- Nearside: front vs. rear, all restraints
- Nearside vs. farside, belted rear
- Belt vs. Booster, side impact rear
- Injured Body Region, belt restrained
 - Head injuries the most frequent, rear
 - Abdominal injury increase suspected in center/non-struck

Limited injury mechanism information.

Risk Increase

2.5 [Howard, 2004]

2.6 [Durbin, 2001]

1.8 [Maltese, 2005]

1.7 [Arbogast, 2005]

[Maltese, 2005]



Project Goal

Delineate injury mechanisms for beltrestrained children involved in side impact crashes.





Methods Retrospective Case Review

- CIREN-like Interdisciplinary Team
 - Met ~3x per month
 - Reviewed 2-3 cases per meeting
 - For 8 months
- CIREN, PCPS Databases
- Case Review
 - CIREN-type presentation
 - BIOTab AIS 2+
 - Contact Points





Methods Dataset Inclusion Criteria

- Side impact
- Belt-only restrained
- Rear row
- 4 to 15 years old
- AIS 2+

63 cases met criteria

17 cases eliminated after quality control

46 total cases



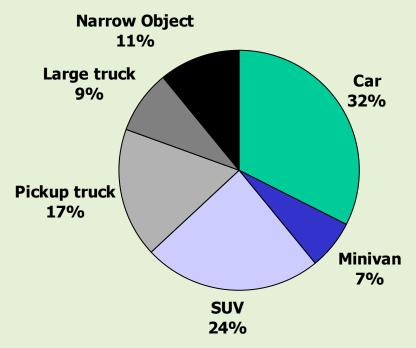


Dataset Characteristics Vehicle

Case Vehicle

SUV 9% Passenger Car 82%

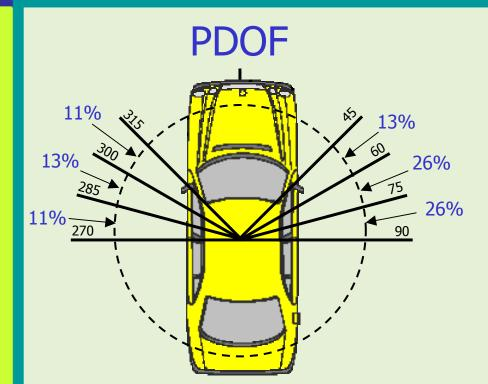
Other Vehicle/Object



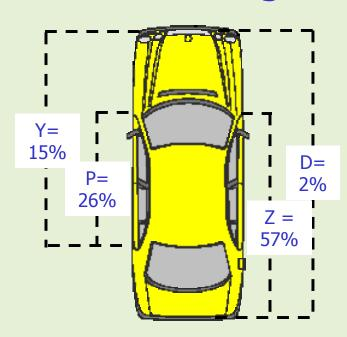




Dataset Characteristics Crash



CDC Damage



Delta V (kmph)

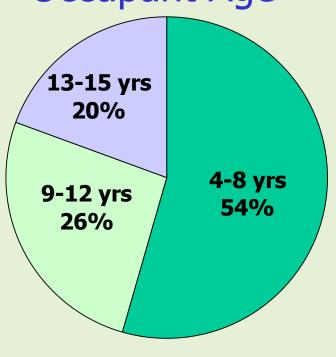
| Average | 26.5 |
|---------------|------|
| Standard Dev. | 12.4 |



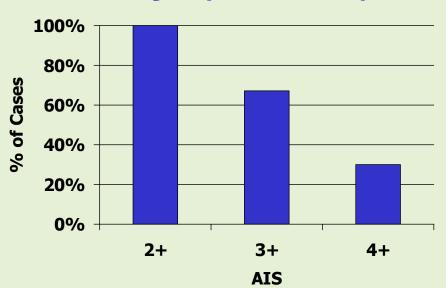


Dataset Characteristics Occupant

Occupant Age



Injury Severity

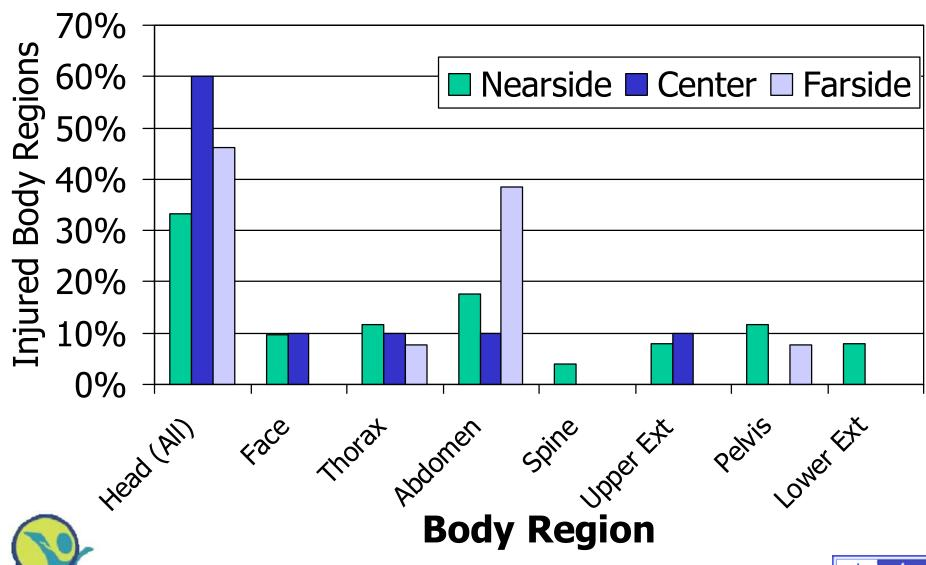






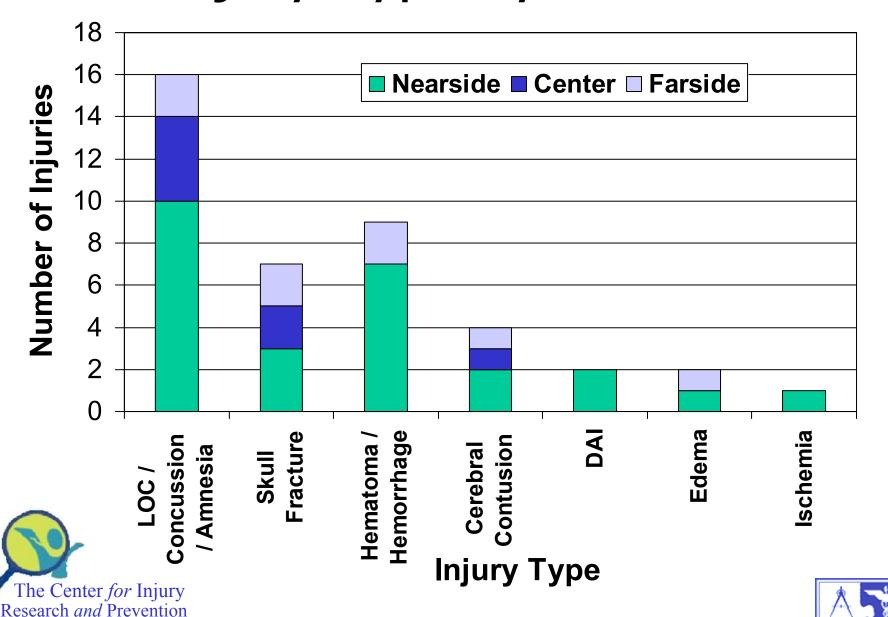
Injured Body Regions

The Center for Injury Research and Prevention at The Children's Hospital of Philadelphia



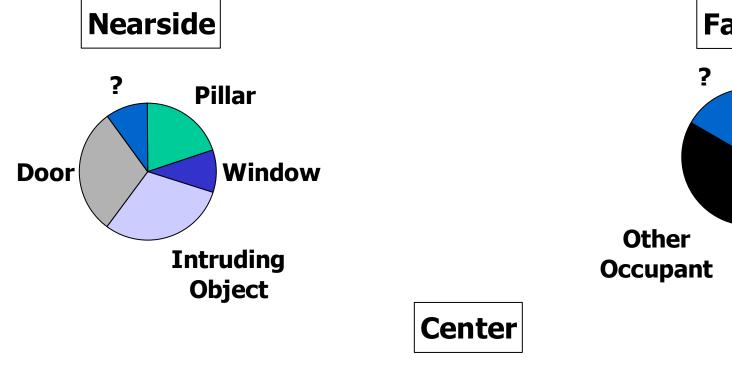


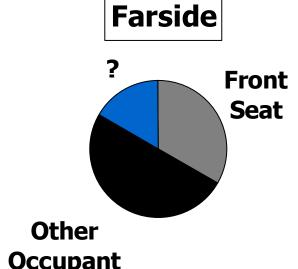
Head Injury Type by Seat Position

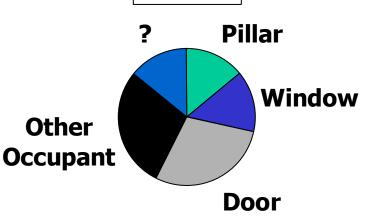


at The Children's Hospital of Philadelphia

Head Injury* Contact Points







*no concussion



The Center for Injury Research and Prevention at The Children's Hospital of Philadelphia

Head Injury Case

- 9 year old female
- 127 cm (50 in.): 16%
- 34 kg (75 lb.): 78%
- Second row right
- 3 pt. lap and shoulder belt
- Maximum AIS: 4







Injuries

Head

- Right Small Subdural Cerebrum
 Hematoma/Hemorrhage, AIS 4, Right side window frame
- Lower Base (basilar) Skull Fracture NFS, AIS 3, Right side window frame
- Right Posterior Minor Scalp Laceration, AIS 1, Right side window frame

Other Injuries

Thorax - AIS 2

The Center for Injury

The Children's Hospital of Philadelphia

- Abdomen AIS 2
- Upper Extremity AIS 1
- Lower Extremity AIS 2



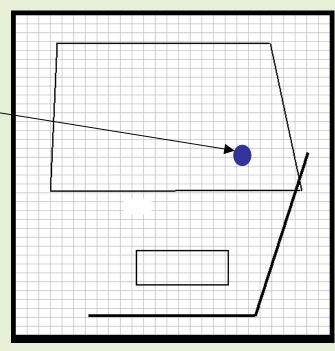
Interior Contacts





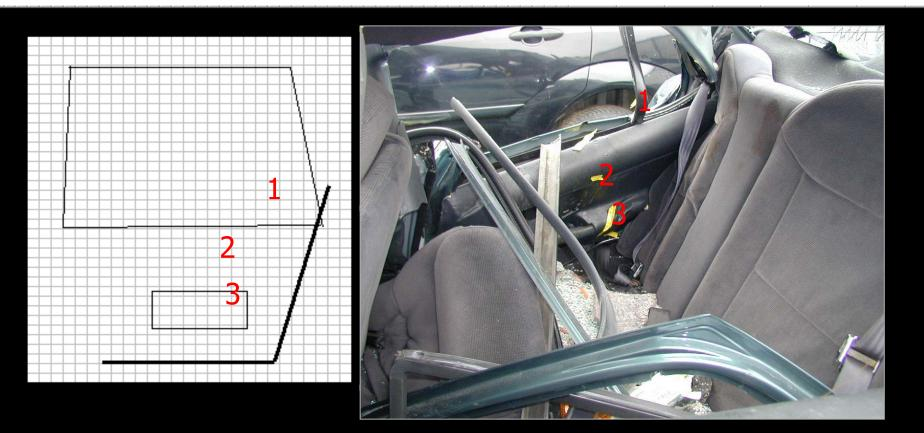
Head Contact Location







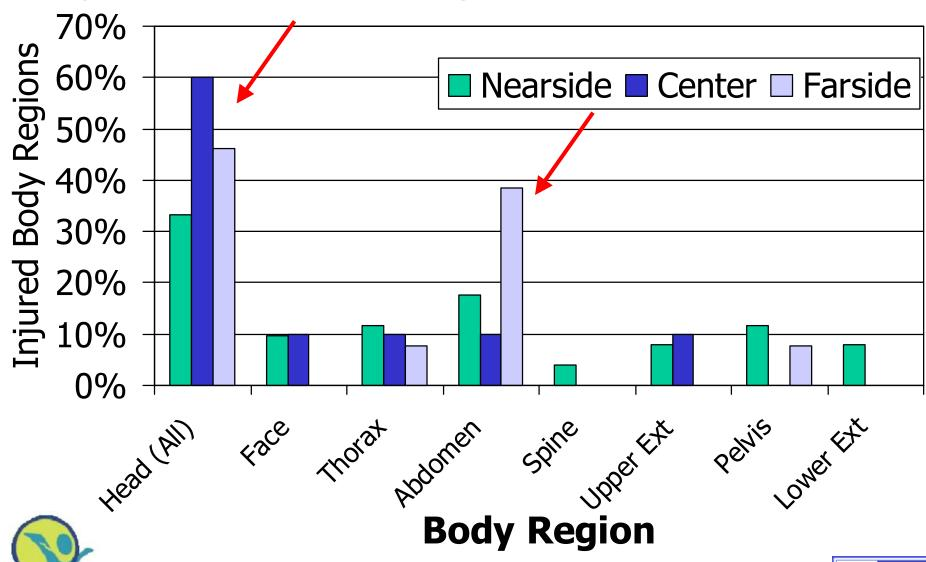




On the left, you see an artist's rendering of the interior of a motor vehicle. On the right is a photograph the interior of the vehicle that was involved in a crash, with one or more numbers in the picture. The numbers signify the location inside the vehicle where an occupant contacted the vehicle interior. Your task is to estimate the position of the numbers relative to the position of the seatback, locate the corresponding cell in the image on the left, and type the number in the cell.

Injured Body Regions

The Center for Injury Research and Prevention at The Children's Hospital of Philadelphia





Farside Abdominal Injury Case

Case Occupant

- 13 year old male
- 168 cm (66 in), 93%
- 66 kg (145 lbs), 95%
- Second seat right seating position
- 3 pt. manual lap and shoulder belt
- Maximum AIS: 3







Summary of Vehicles

- Case Vehicle: 1997 Plymouth Neon 4-door sedan
- Vehicle 2: 1991 Ford Aerostar minivan





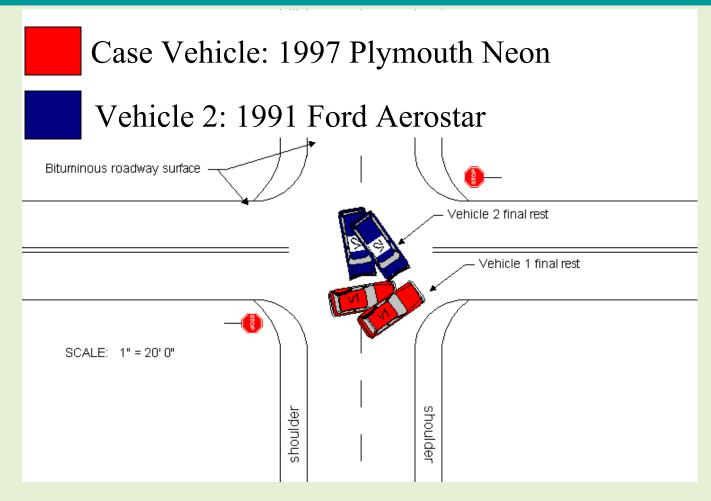




Scene Diagram

enter *for* Injury

at The Children's Hospital of Philadelphia

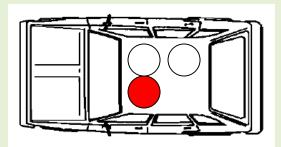








Other Occupants

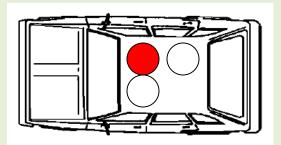


- 17 year old male
- 178 cm, 72 kg
- Left front seating position (driver)
- Manual lap/shoulder belt
- Injuries:

The Center for Injury

The Children's Hospital of Philadelphia

- Contusions to anterior chest
- Contusions to left shoulder
- Contusions to abdominal wall



- 16 year old male
- 173 cm, 68 kg
- Right front seating position
- Manual lap/shoulder belt
- Injuries:
 - Contusions to right hip
 - Contusions to left hip



Injuries

Head

The Center for Injury

Right anterior cerebrum contusion, AIS 3, Unknown source

Abdomen

- Lacerated small intestine, AIS 3, Lap belt webbing
- Lacerated/ruptured spleen, AIS 2, Shoulder belt webbing
- Contusions to right hip, AIS 1, Lap belt webbing
- Contusions to left hip, AIS 1, Lap belt webbing

Upper Extremity

- Contusions to right arm, AIS 1, Right rear inside door panel
 - Abrasions to right arm, AIS 1, Right rear inside door panel



Conclusions

- Application of CIREN-model to retrospective case review
 - Retrospective BioTab
- Method developed for occupant contact localization from photographs
- Head injuries most common
 - Most frequent contact point is rear 1/3 of door, on the window sill and lower ½ of window (preliminary)
- Farside injuries in minor crashes
 - 4-point belts
 - Load limiters

enter for Ini




Future Work

- Compare Crash Investigation dataset with PCPS Surveillance
- Compare farside child with adult
- Head injury protection
 - Headform
 - Curtain Airbag





Acknowledgements



Center for Child Injury Prevention Studies
Funding members:
Britax, Dorel, Nissan, State Farm, Takata, Toyota,
Volkswagen



Crash Injury Research & Engineering Network



Partners for Child Passenger Safety

