VI: CERTIFICATION

The fingerprint enrollment process must be completed in order to use Communication functions for New Pool Processing in Ginnie*NET* (see Maintenance).

FINAL CERTIFICATIONS

In order to electronically Final Certify a pool through Ginnie*NET* on the Web, the pool must have been initially certified through Ginnie*NET* and issued on or after May 1, 1998.

The pool must not have been transferred prior to Final Certification; except for an immediate issuance transfer transaction, where the pool is transferred immediately after the pool is issued.

The Issuer must retrieve the schedule of Pooled Mortgages from the Ginnie*NET* On the Web network, complete the Final Certification and electronically resubmit the pool back to the network. Issuers and document Custodians will be required to maintain a copy of the Schedule of Pooled Mortgages with the completed Final Certification.

To Final Certify a pool, the original pool record must be retrieved from the Network by the Issuer with a status of Certified before Mortgage Details data can be viewed or edited. Once the Issuer views or edit the pool(s) it can be transmitted to the Custodian for Final Certification.

POOL DETAILS

The Pool Details menu provides access to pool, mortgage, subscriber, and summary information.

To access Pool Detail functions:

🕘 Main Menu - Micros	soft Internet Explorer		
Elle Edit View Favorites Iools Help			
🔇 Back 👻 🔘 🐇 🖪	🔹 😰 🏠 🔎 Search 👷 Favorites 🛷 😥 + 🥾 🔣 👻 🖵 🖸		
Address 🙋 http://10.69	9.77.139/GinnieNET/start.aspx	💌 🄁 Go	
	Welcome WADE GAYLE (1500)	~	
Ginnie Mae	GinnieNET On The Web	Logout	
Government Guaranteed	Main Menu		
Chance My Password Select Active Issuer	 Data Entry/Review New Pool Processing Certifications Investor Reporting Data Export/Import Host Communications Reports Maintenance Security Administration 		

1. Select from the <u>DATA ENTRY/REVIEW</u> menu.



- 2. Select one of the four options below from the Process pull-down menu.
 - *Pool Details* Used for reviewing pool details.
 - *Mortgage Details* Used for reviewing individual mortgage records.
 - *Apply Ginnie Mae Edits Final Certification* A pool is not available for transmission to the Network until it passes all Ginnie Mae edits.



POOL DETAILS (11705)

LOCATING RECORDS

The pool number is the key identifier for locating records. The pool number is part of the Final Certification File Transmission Number (FC-FTN) digits 11 through 19 counting in from the left and Issuer/Custodian Transfer Recertification (RCI/RCC FTN), digits 11 through 19 counting in from the left.

Pool Details (1170	5) - Microsoft Internet Explorer	
Ele Edt Yow Fa	gvarites Iools Help	N
🔇 Back • 🕥 - 🛛	🖹 😰 🐔 🔎 Search 👷 Favorites 🛛 🙆 • 🍒 📓 • 🗔 🖸	
Address () http://10.65	9.77.139)/GinnieNET/Pooldetal11705FC/Main.aspx	💌 🛃 Go 🛛 Links 🎽
Google G-	💌 Go o 🧭 🌄 🔻 🏠 Bookmarks 🛪 🥸 1475 blocked 🛛 💝 Check 🔻 🐴 AutoLink 🔻 🔚 AutoFil	🖕 Send to 🕶 🖉 🥥 Settings 🕶
*	Welcome WADB GAYLB (1500)	8
Ginnie Mae	GinnieNET On The Web	Logod
Government Guaranteed	Pool Details (11705) Final Certification	Return to Main Menu
Charles Market	Poole	
Change My Password Select Active Issuer Page Help	Issue Type: Not	Selected 🛩
Later Line	Pool Type: Not	Selected 🛩
	Custodian#: Not	Selected 🛩
	Issue Date: 02	× /01/ 2008 ▼
	Transfer Status: Not	Selected 🛩
	(Issue Date will be ignored w	
	Searc	<u>a</u>

Search Form Elements

Field Name	Description
Pool#	Pool Number is entered by user.
Issue Type	User selects Issue Type from dropdown box.
Pool Type	User selects Pool Type from dropdown box.
Custodian#	User selects Custodian# from dropdown box.
Issuer Date	User selects Issuer Date from dropdown box.
Transfer Status	User selects Transfer Status from dropdown box.

Pool Details (11705) record

1. In the Search Page, enter enough information to identify the record(s) you want to locate.

Select the Search command button to retrieve the record(s) you've identified. When the records have been assembled in the Result Set, Ginnie Mae will switch the view to Search Results Page only when the Search returns multiple records. If only one record is returned, Ginnie Mae will switch the view to Details Page directly.

POOL DETAIL INFORMATION

FINAL CERTIFICATION - FC-FTN (Final Certification File Transmission Number), FC-FRN (Final Certification File Rejection Number). It also displays Outstanding Aggregate Amount (OAA), Rates, Dates, Term, and Total Number of Loans.

Locate a pool record as described in Locating Records. A pool detail screen is shown below.

Concert We where the second secon	Pool Details (1170	5) - Nicrosoft Internet Explorer	
Bit Bit Up (2016 87.77.77.1944/med 1219/00/04.111/3007/100/00/100/00/100/00/00/00/00/00/00/00/			4
Concert We where the second secon	G Back • 🔘 • [🖹 🖹 🏠 🖓 Search 🧙 Favorites 🤁 😥 - 💺 🖼 - 🕞 🔇	
Workers Subconservation Loss Loss Loss Mainteen Loss Proof Partials (11705) Final Certification Loss Loss Mainteen Loss Mainteen Rest In Statering Internet Certification Loss Loss Mainteen Loss Rest In Statering Internet Certification Loss Loss Loss Loss Rest In Statering Internet Certification Loss Loss <t< th=""><th>Address 🚵 http://10.6</th><th>9.77.139/GinniefaET/Pooldetail11705PC/Main.aspx</th><th>💌 🄁 Go 🕴 Links</th></t<>	Address 🚵 http://10.6	9.77.139/GinniefaET/Pooldetail11705PC/Main.aspx	💌 🄁 Go 🕴 Links
	Coogle C-	💌 Go o 🧔 🐉 👻 🖕 🏠 Bookmarks- 🧕 1475 blocked 🛛 🦃 Check - 🔨 AutoLink - 🔚 AutoFill 🍙 Sendito- 🥖	Settings
Canantie Proof Definition Provide (2100) Each to Search Page Each to Search Results Departs HL Personed searches Kindiane: < Proof (21000) File Each to Search Page Each to Search Results Proof (21000) File Each to Search Page Each to Search Results Proof (21000) File Each to Search Page Each to Search Results Proof (21000) File Each to Search Page Each to Search Results Proof (21000) File Each to Search Page Each to Search Results Proof (21000) File Each to Search Page Each to Search Results Proof (21000) File Each to Search Page Each to Search Results Proof (21000) File Each to Search Page Each to Search Results Proof (21000) File Each to Search Page Each to Search Results Proof (21000) Segreg Berning Each to Search Page Each to Search Results Segreg Berning File Loann File Loann File Nonglage Interest Rate Sooo (pc (600) Security Rate (10100001) More More File File File Security Rate (5207000) Security Rate (5207000) Berning File File File Security Rate (520700) Security Rate (520700) Berning File File File	Ginnie Mae		Logant
March HC Standed Sourchings Pools (21000 FO FIX FO FIX FO FIX Description Issue Data Montage Interest Rate SOOD (pr (e 800) Decurpt Rate S191,40.00 Anothalion Method CD Transfer Source # Transfer Source # Transfer Source # OAA S191,40.00 Poil Transfer Source # Transfer Source # Transfer Source # Transfer Source # Descript Rate Extended Anotation Method CD Transfer Source # Transfer Source # Transfer Source # Descript Rate Rate	Government Guaranteed	Pool Details (11705) Final Certification	Return to Main Menu
F0 FDL Edit Estus: Net Passed F0 FDL Transfer Estus: Description Description Issuer DName 10020007 Signed By Maanty Date: 10020007 Issuer DName 1000 10020007 Issuer DName 000 1000000 Coundation DName 000 1000007 Issuer DName 0000 1000007 Organd Balance Date: 10012007 Outpaid Balance Date: 1000007 Signed Py Maanty Date: 1000007 Issuer DName: 0000 5 F50 Becunty Change Date: 5 T50 Decurty Rate: 5 750 Becunty Change Date: 5 T50 Becunty Change Date: 11982007 OAA: \$ 570 Becunty Change Date: 5 T50 Becunty Change Date: 11982007 OAA: \$ 570 Becunty Change Date: 5 T50 Becunty Change Date: 11982007 OAA: \$ 570 Becunty Change Date: 5 T50 Becunty Change Date: 11982007 Ison Types FHA Quanty: 6 T40 Accessing: 6 6 6 7 1385746 110100055 Maree <td>Change My Password Select Active Insuer Page Help</td> <td></td> <td></td>	Change My Password Select Active Insuer Page Help		
FC FTN: Transfer Batus: FC FCN: Loan 7; 4 Description: Its use Date: Signed by: Maximup Date: Title: Unpaid Balance Date: Custodian DName: 500 Morpage Interest Rate: 5700 Description: Description: Morpage: Maximup Date: Custodian DName: 500 Description: Description: Morpage: Maximup Date: Custodian DName: 500 Description: Description: Morpage: Paid Actignitio: Date: 5100 Description: Description: Date: 5100 Description: Description: Date: 5100 Description: Description: Date: 5100 Description: Description: Transfer Base: 101000051 Transfer Base: 0000 PAI Actignitio: 6451385746 Loan Type: FHA Quartity: 4 PH Goundity: 6 PH Annount: PH Gou		Poole, 621666 Issue Type, M Pool Type, SF	
PC PCR. Loans F. 4 Description Itsue Data Signed By: Maximty Data Title: Unput Data Cutodian DRhame: D001Tail D: Description: Description: Montgage Interest Rate: 0.000 ORA: \$191,400 Amottadian Method: DTermino: Booth Finance: Description: P41 Total: \$2,247.41 UPB Total: \$291,400.25 Itain: Booth Finance: P41 Total: \$292,47.41 UPB Total: \$291,402.5 P41 Total: \$292,47.41 UPB Total: \$291,402.5 Highest UPB (\$140,701.82 Bionf Term.UPB (\$0.00 P41 Total: \$292,47.41 UPB Total: \$291,402.5 VA Quantity: 0 P41 Total: \$292,47.41 UPB Total: \$291,402.5 Wo Quantity: 0 P41 Total: \$291,402.5 Wo Quantity: 0 P41 Total: \$291,402.5 Wo Quantity: 0 P41 Total:		Edit Status: Not Passed	
Description: Is use Desc. Signed By: Initial Pay Data: Title: Initial Pay Data: Is user Driver Private 1000000 Gouting Universe: 0000 Becurity Rate: 5750 Bood Finance: 5750 FiN4 Quaritht: 6251135745		FC FTN: Transfer Status: Deleted	
Signed By Tele Taser DName (500 Issuer DName (500 Cutodial DName (500 Cutodial DName (500 Becurts Rate: (6000) to (6000) Becurts Rate: (6000) Becurts Rate: (6000) to (6000) Becurts Rate: (575) Becurts Rate: (6000) Becurts Rate: (575) Becurts		FC FCN: Loans # 4	
Title: Initial Pay Date: 12202007 Issuer Different Rate: 0000 Decurity Rate: 110102007 Custodian Different Rate: 0.000 Decurity Rate: 0000 Decurity Rate: 5.50 Decurity Change Date: Decurity Rate: 0.000 OAA: \$381,140.00 Annotization Method: CD: Transfer Issuer ID: Decurity Rate: 5.50 Recurity Change Date: Transfer Issuer ID: Subservice:# OAA: \$381,140.00 Annotization Method: CD: Transfer Issuer ID: Subservice:# Decurity Rate: 5.750 Recurity Change Date: Transfer Issuer ID: Transfer Issuer ID: Subservice:# OAA: \$381,140.00 Annotization Method: CD: Transfer Issuer ID: Subservice:# Bond Finance: PHA Acquitity: # PHA Acquitity: # PHA Acquitity: More Lean Types: FHA Quantity: 4 FHA Annount: \$0.00 Highest UPD; \$140,2701 82 Bhort Term UPD \$20.00 Bhort Term Maturitas: \$20.00 Interest Park Highest UPD; \$144,701 82 Bhort Term UPD \$20.00 Short Term Maturita		Description: Issue Date: 11/01/2007	
Issuer DN-tame: 150 B000BANK: K.A. Unpaid Datance Data: Unpaid Datance Data: Pool Tau ID Mongage Interest Rate 8.000 tp: 6.000 Becurity Rate: 0.000 Decurity Rate: 5.760 Decurity Change Data: Descurity Rate: 0.000 OAA 5.911,46000 Amortization Method: CD Temp30 Subsence: # Bood Finance: FM Amortization Method: CD Temp30 Subsence: # Bood Finance: FHA Accessio: 6457385746 011000951 More Loan Types FHA Quardity: 6 FHA Amount: 5000 P40 Graukt: 0 P40 Amount: 5000 P40 Amount: 5000 Highest UPB (\$148,701.82 Shert Tem: UPB (\$0.00 Bhort Tem: Maturities: 5000 Highest UPB (\$148,701.82 Shert Tem: UPB (\$0.00 Bhort Tem: Maturities: 5000 Weighted Average Interest Rate: 8.000 Total Position: \$391,140 591,140		Signed By: Maturity Date: 10/20/2037	
Cuttodian DiName 0000 Poil Tax ID Mongage Interest Rate 6.000 Security Rate Margin 0.000 Becurity Rate 5.750 Becurity Change Date Beterrare Date Beterrare Date OAA \$391,140.00 Amotization Method: CD Term Beterrare Date Beterrare Date Bond Finance Show P81 Acct#00; 45887131153 OI1000051 Transfer-fisiouri Di Bond Finance FIA Outsity; 4 FIAAcct#00; 65891,140.25 More Loan Types P43 Total; 82,97.41 UPB Total; 5391,140.25 Highest UPB (Sta0, 200 Mit; 4 FIAA Amount; 5391,140.25 Highest UPB (Sta0, 200 Mit; 6 FIA Amount; 5000 Highest UPB (Sta0, 200 Reg 2) Bind Term UPB (Sta0, 200 Mit; 9 P44 Amount; 50.00 Highest UPB (Sta0, 200 Reg 2) Number of Participant; 1 1 Veliption; 110/2037 Weighted Average Interest Rate 6.000 Total Position; 591,140 591,140		Title: Initial Pay Date: 12/20/2007	
Morgue Interest Rate 0.000 be (0.000 be (0.000 be curity Rate 0.000 Becunty Rate: 5.750 Becunty Change Date: Between the constraints Between the constrai		Issuer IDIName: 1500 EQUIEANK N. A. Unpaid Balance Date: 11/01/2007	
Decurit/Rate: 5.50 Securit/Change Date: Etitization OAA \$331,140.00 Amotization Method: CD Term(30) Subservice:# Tarsfel Issue 100; Bond Finance Show PEA AcctanD; 45987131153 011000951 More FIAA Columbit; FIAA AcctanD; 45987131153 011000951 More Via AcctanD; FIAA AcctanD; 45987131153 011000951 More FIAA Countity; FIAA Countity; 4 FIAA Amount; 5000 No ouranth; 0 VA Amount; 5000 Period Nature; 5000 Highest UPD; \$148,701.82 Bhort Term UPD \$50.00 Short Term Mature; 5000 Number of Participants; 1 Weighted Average Interest Rate: 8.000 Total Position; \$591,140 500 Short Term Alburdie; 500 Total Position; \$591,140		Custodian IDiName: 000411 Pool Tax ID:	
Becurit Rate: 5.750 Becurit Change Date: Subservicer # OAA: \$391,440.00 Amodization Method: CD Transfer-Isouer ID. Bond Finance Show PRJ AcctmID; 45997.131153 011000951 Bond Finance FRJ AcctmID; 64671385746 011000951 More Loan Types PRJ Total: \$391,46.25 More VA Quanthy: 6 PRJ AcctmID; 64671385746 011000951 More Loan Types PRJ Total: \$391,46.25 VA Quanthy: 6 VA Amount: \$300,1140.25 VA Quanthy: 0 PRH Amount: \$300,00 PRH Amount: \$300,00 PRH Quanthy: 0 PRH Amount: \$300,00 PRH Amount: \$300,00 Highest UPB (\$140,701.82) Shord Term UPD (\$0.00 Bhord Term Mautites (\$0.00 PRH Amount: \$11,00 Weighted Average Interest Rate: \$0.00 Total Position: \$391,140 Yadde		Mortgage Interest Rate: 6.000 to: 6.000 Security Rate Margin: 0.000	
OAA \$391,140.00 Amortization Method CD Terms Stubsenkins # Bond Finance Show PAI AcctanD; 45987133153 001000951 More PAI Total: \$391,140.00 FIAA AcctanD; 45987133153 001000951 More Loan Types FHA Quanth; 4 FHAAmount: \$391,140.25 More VA Quanth; 0 VA Amount: \$0.00 PHA Mount: \$0.00 PHO Quanth; 0 PHA Amount: \$0.00 PHA Mount: \$0.00 Highest UPD; \$144,701.82 Bhort Term UPD \$50.00 Short Term Multifies; \$40.00 PHA Homount: \$0.00 Highest UPD; \$1447,701.82 Bhort Term UPD \$50.00 Short Term Multifies; \$40.00 Weighted Average Interest Rate: \$0.00 Total Position: \$1		Settlement Data: 11/19/2007	
Bond Finance Show P8J Access(k) 45987131153 011000951 More P4 Total 82,947.41 UPB Total 5991,460.25 10000951 More P4A Countly 64 FH-A Amount 5991,460.25 10000951 More VA Quantity 6 FH-A Amount 5991,460.25 10000 10000 10000 10000 10000 10000 10000 10000 10000 100000 100000 100000 1000000 1000000 1000000 1000000 10000000 10000000 10000000 10000000 100000000 100000000 100000000 100000000 1000000000 10000000000 10000000000000000 1000000000000000000000000000 1000000000000000000000000000000000000		Subservicer #	
TBL ActifielD: 64671385746 011000951 More Loan Types PHA Total: \$391,140.25 VA Quanthy: 4 FHA Amount: \$300.00 FHA Quanthy: 4 FHA Amount: \$00.00 FHA Quanthy: 6 FHA Quanthy: FHA Qua		Transfer-Issuer ID.	
Lean Types FHA Quantit; 4 FHA Amount; 10.00 VA Quantit; 0 VA Amount; 50.00 FHB Quantit; 0 FHB Amount; 50.00 FHB Quantit; 0 FHB Amount; 50.00 Highest UPB [\$140,701.82 Bhort Term UPB [\$0.00 Later Pay Cate; 100/2007 Number of Participants; 1 Weighted Average Interest Rate; 5.000 Total Position; \$391,140			
Lean Types FHA Quantit; 4 FHA Amount; 10.00 VA Quantit; 0 VA Amount; 50.00 FHB Quantit; 0 FHB Amount; 50.00 FHB Quantit; 0 FHB Amount; 50.00 Highest UPB [\$140,701.82 Bhort Term UPB [\$0.00 Later Pay Cate; 100/2007 Number of Participants; 1 Weighted Average Interest Rate; 5.000 Total Position; \$391,140		REI Tonic \$22 247 41 LIPP Tonic \$220 140 26	
VA Quarity 0 VA Amount 50.00 PHS Quarity 0 PH4 Amount 50.00 PHO Quarity 0 PH4 Amount 50.00 Highest UPB 5140,701.92 Short Term UPB 50.00 Latest Pay Date: 101/2037 Number of Participants: 1 Weighted Average Interest Rate: 6.000 Total Position: \$391,3.40			
PHS Quantity 0 PHS Amount 50.00 PHS Quantity 0 PHS Amount 50.00 Highest UPB \$140,701.2 Short Term UPD \$0.00 Short Term Maunties \$0.00 Latest Pay Date: 101/2037 Number of Participants 1 Weighted Average Interest Rate: \$0.00 Total Position: \$391,340			
PH Quantity 0 PH Amount \$0.00 Highest UPD [\$140,701.92] Shint Term UPD [\$0.00] Shint Term Makutiles [\$0.00 Latest Pay Date: 10//2007 Number of Participants: 1 Weighted Average Interest Rate: 6.000 Total Position: (\$391,149			
Highest UPB [\$148,701.92] Shidt Term UPB [\$0.00] Shidt Term Muturities [\$0.00] Latest P av Date: [\$0072037] Number of Participants: [\$ Weighted Average Interest Rate: [\$ 8000] Total Position: [\$391,140]			
Latest Pay Date: 1001/2037 Number of Participants: 1 Weighted Average Interest Rate: 6 800 Total Position: \$391,140			
Weighted Average Interest Rate: 6 000 Total Position: \$391,140			
		0000 1000 000000 00000 000000 0000000 000000	
	Done		Internet

Add/edit/View Form Elements

Edit Pool Details (11705) record

For any new pools processed as Immediate Issuance with Transfer Pools, the Transfer Issuers are required to identify and enter their Document Custodian's Identification Number. The Transfer Issuer will enter their Document Custodian Identification Number at time of acceptance of the Transfer Pool.

Issuers and their Document Custodians will be able to retrieve and certify pools for final certification via Ginnie*NET* for pools that were affected by an Issuer transfer (Transfer of Issuer Responsibility) or Issuer Merger.



Changing a Document Custodian

1. Select the *Edit* button to edit the record.

	P Search 🛧 Favorites 🕐 🙆 - 🦕 📓 - 🖵 🖸	
	nefič TjPooldetali 1705F CjMain. aspx 🖟 🔊 🎦 👻 🟠 Boolmarks 🖷 🧕 1475 blocked 🏷 Check 👻 🔨 AutoLink 💌 🦬 Autolini 🍙 Send to 🖉	Go i Uni 🎧 Settin
3r (C. 11) w	A D . R coulers . That a prove A current . Burnes . Brance . D	9 .500
	me WADB GAYLB (1500)	
innie lae	GinnieNET On The Web	Logout
vernment	Pool Details (11705) Final Certification	Return to Main Menu
e My Password	Mortakae << < > >> Back to Search Page Back to Search Results	
Active Issuer Help	Edit	
	Pool#: 621666 Issue Type: M Pool Type: SF	
	Edit Status: Not Passed	
	FC FTN: Transfer Status: Certified	
	FC FCN: Loans # 4	
	Description: Issue Date: 11/01/2007	
	Signed By: Maturity Date: 10/20/2037	
	Title: Initial Pay Date: 12/20/2007	
	Issuer ID/Name: 1500 EQUIDANK N. A. Unpaid Balance Date: 11/01/2007	
	Custodian ID/Name: 000039 BANK OF NEW YORK Pool Tax ID:	
	Mortgage Interest Rate: 6.000 to: 6.000 Security Rate Margin: 0.000	
	Security Rate: 5.750 Security Change Date: Subsenicer#	
	OAA: \$391,140.00 Amortization Method: CD Term. 20 Transfer-issuer ID:	
	Bond Finance Show P&JAccMID: 45997131153 011000951 T&JAccMID: 64671395746 011000951 More	
	P&I Total: \$2,347.41 UPB Total: \$391,140.25	
	Loan Types FHA Quantity. 4 FHA Amount \$391,140.25	
	VA Quantity: 0 VA Amount: \$0.00	
	RHS Quantity: 0 RHS Amount: \$0.00	
	PIH Quantity: 0 PIH Amount: \$0.00	
	Highest UPB \$140,701.82 Short Term UPB \$0.00 Short Term Maturities \$0.00	
	Latest Pay Date: 10/1/2037 Number of Participants: 1	
	Weighted Average Interest Rate: 6.000 Total Position: \$391,140	

2. Select the drop-down arrow to change the Custodian ID.

Issuer ID/Name:	1500	EQUIBANK N. A.
Custodian ID/Name:	000039	BANK OF NEW YORK
Mortgage Interest Rate:	000038 000039	to: 6.000
Security Rate: 5750	000603 Se	curity Change Date:

- 3. Select the Update/Save button to Save the record or Cancel to discard the edits.
- 4. After the record is saved the following message is generated.



5. Select OK to continue.





MORTGAGE DETAILS (11706)

Search Form Elements

Field Name	Description		
Pool #	The Pool Number is entered by the user.		
Issue Type	User selects a Issue Type from the list of Available Issue Types.		
Pool Type	User selects a Pool Type from the list of Available Pool Types.		
Mort Type	User selects a Mort Type from the list of Available Mort Types.		
Mortgage Number	Mortgage Number is entered by the user.		
Transfer Status	User selects the Transfer Status from the List of Available Transfer Status. By Default , the Transfer Status is Not Selected .		
Issue DateBy Default, the Issue Date is the first of the current month. Is Number is not entered, then Issue Date has to be selected to mean the search and to limit the number of records retrieved. Required*			

*Required Field - only on some conditions -- See Description for Issue Date

How To: Search/Add A Mortgage Record

- In the Search Page, enter enough information to identify the record(s) you want to locate. You can enter Pool Number, select Issue Type, Pool Type, Mort Type enter Mortgage Number, select Transfer Status, Issue Date. Issue Date has to be selected when Pool Number is not entered. The more information you enter, the more likely that the resulting query will focus on the Record(s) you want to look at.
- 2. Select the Search command button to retrieve the record(s) you've identified. When the records have been assembled in the Result Set, Ginnie*NET* will switch the view to Search Results Page only when the Search returns multiple records. If only one record is returned, Ginnie*NET* will switch the view to Details Page directly.
- 3. Select the New command button to add a Mortgage Record. Ginnie*NET* will open the Data Entry Page.

MORTGAGE DETAIL INFORMATION

Individual mortgage records include detailed loan and payment date information. On the Mortgage Detail screen a loan(s) can be viewed and edited.

EDIT A MORTGAGE RECORD

1. Select the **Edit** button to edit the record and to make changes.

🗃 Mortgage Details (11	706) - Microsoft Internet Explorer		X
Elle Edit View Favo	nites Iools Help		AY
3 Back 🔹 🔿 🕤 🖹	😫 🐔 🔎 Search 👷 Favorites 🥹 🧯	3 · 💩 🖬 · 🖵 🖸	
Address a http://10.69.7	77.139/GinnieNET/MortgageDet11706/fcMortMain	aspx	🕑 🛃 Go 🕴 Links 🎽
Google G-	🖌 Go 🕫 🧔 🔻 🏠 Bookmarks 🛪 👌	🐉 1175 blocked 🚏 Check 🔻 🐴 Autolink 👻 🔚 AutoFil 🍙 Send to 🕶 🖉	Settings •
* Ginnie Mae	Welcome WADE GAYLE (1500)	GinnieNET On The Web	*
Government		Mortgage Details (11706) Final Certification	Return to Main Monu
Change My Password Select Active Issuer	Pool <-	< < 2 22 Back to Search Page Back to Search Results Edit New	
Page Help		Pool#: 621666 Issue Type: M Pool Type: SF Status: Not Passed Certified	
	Ist	ue Date: 11/01/2007 Sec Rate: 5.750 Mort Message:	
		Dhy FHA: 4 VA: 0 RH8: 0 PIH: 0	
	,	mt FHA: \$391,140.25 VA: \$0.00 RHB: \$0.00 PiH: \$0.00	
		Amort Method: CD Mortgage MH Type/GP ptan: FHA	
		Number: 071010018648066 Interest Rate: 6.000	
		P&I: \$409.07 Mortgage Margin:	
		OPB: \$81,707.00 First Pay Date: 11/01/2007	
		UPB: \$81,625.87 Last Pay Date: 10/01/2037	
		Unsch. Prin. Curtail: Case# 005017328059703	
	Mortgagor Name:	wade GEM Annual Increase. 96	
	Property Address:	k 9 brisas del mar MIN	
	City.	guayama MOM(VIN);	
	State:	PR Zip Code: 00784 . Exc. Code:	
l			

2. Select the Save button to Save the record or Cancel to discard the edits.

How To: Get To Search/Search Results Page

- 1. You can get to the **Search Results Page** from the Data Entry Page by simply selecting the **Search Results Page link** on the top right corner of the page.
- 2. You can select **Return to Search link** to do a new search.

APPLY GINNIE MAE EDITS – FINAL CERTIFICATION

Ginnie Mae edits must be passed before a pool can be posted to the Network. This function checks the pool and mortgage data against Ginnie Mae MBS Guide requirements. If there are errors, individual records must be corrected and Ginnie Mae edits must be applied again.

A pool is not available for transmission to the Network until it passes all Ginnie Mae edits.

The system will apply the Ginnie Mae Edits to the selected pool. A pool level edit and a mortgage level edit will be performed.

1. From the Main Menu, select Certifications, Single-Family Pool Details, Apply Ginnie Mae Edits.

 Main Menu - Microsoft Internet Sopherer Effe Edit. Yeev Fportes Juds Belo O Edit. • ○ - ○ ○ ○ ○ ○ ○ ○ ○ ○ ○ ○ ○ ○ ○ ○ ○ ○			
		27	
	69.77.139)GeniehET/start.aspx	🛃 🔂 Go 👘 Links 🤎	
Google G-	🜱 Go + 🕼 🔂 + 🔹 Booleneris + 📓 1475 bloded 🖤 Check + 🔨 Autolunk + 🐩 Autol	🕥 Settings 🕶	
+	Welcome WADE GAYLE (1501)		
dinnie Mae	GinnieNET On The Web	Logost	
Government	Main Menu		
Change My Password			
Select Active Tituer	B Data Entry/Review		
	Certifications		
	Single Family Processing Pool Datals (21105) Final Certification		
	Montairea J. 21 2005 Final Central Cen		
	Apply Dinnis Mais Edits - Final Cariffication		
	# Common		
	# Investor Reporting		
	Data Export/Import		
	Host Communications		
	Reports Maintenance		
	= riancefiance		

2. The following screen is displayed.

Apply Ginnie Mae E	its - Select Recertification Pools - Microsoft Internet Explorer	
Elle Edit Yew Fav		200
🗿 Back 🔹 🕥 🕒 🖪	😰 🏠 🔎 Search 🤺 Favorites 🕘 😥 🗟 • 🖵 🖸	
Address a http://10.69.	7.139/GinnieNET/FinalCertEdits/FinalCertSelectPools.aspx	💌 🎦 Go 🛛 Linis 🇯
Google G-	💌 Go 🖟 💋 🗧 🔹 🏠 Boolmarks 🖷 🔜 Popups okay 🛛 🦈 Check 💌 🔦 AutoLink 💌 🔚 AutoFil 🍙 Send to 🕶 🖉	Settings •
	Welcome WADB GAYLE (1500)	~
Ginnie Mae	GinnieNET On The Web	
Covernment	Apply Ginnie Mae Edits - Final Certification	Logod
Guaranteed	Appry Ginnie Mae Edits - Final Certification	Return to Mein Menu
Change My Password Select Active Issuer	Select Pools for Applying Edits	
A STATE OF A		
	Available Pools Selected Pools	
	Apply Edits	
	621666MSF	
	621000MSF	
	••	
	•	
	ब्ब	
l		

3. Select on a pool and use the arrow at the right of the Pool Number field to choose a pool number or use the double arrow to select all Available pools shown.



4. The system displays both Warning (tolerance) messages and Fatal Error messages or you can view Fatal Errors only. A pool will not be transmitted to the network with any outstanding fatal errors.

Warnings and Fatal Errors OFatal Errors only

- Warning: Indicates whether the Fixed Installment Control (FIC) or Unpaid Principal Balance (UPB) amounts are within the Ginnie Mae tolerance range.
- Fatal: Data is outside the Ginnie Mae tolerance range. Fatal Errors must be researched and corrected. A pool will not transmit with a Fatal Error.
 - 5. Select on <u>APPLY EDITS</u> after selecting the pool(s).

Apply Ginnie Mae E	dits - Select Recertification Pools - Microsoft Internet Ex	plorer		
Ele Edit Yew Fav	arites <u>T</u> ools <u>H</u> elp			47
🔇 Back + 🔘 - 💽	👔 🐔 🔑 Search 🔅 Favorites 🤣 🍰 🐮 - 🕻	0		
Agdress 🗃 http://10.69.	77.139/\GinnieNET/FinalCertEdits/FinalCertSelectPools.aspx			💌 🎒 Go 🛛 Links 🍟
Google G-	💌 Go 🕫 🖏 🖛 🏫 Bookmarks + 📄 Popups okay 💐	🖗 Check 👻 🐴 AutoLink 👻 🔚 AutoFil 🍙 Send	ito+ 🏼	Settings +
	Welcome WADE GAYLE (1500)			-
Ginnie Mae		ieNET On The Web		
Government				Logout
Guaranteed	Apply 01nn1	e Mae Edits - Final Certification		Return to Main Menu
Change My Password Select Active Issuer		Select Pools for Applying	Edits	
		Available Pools	Selected Pools	
		Apply Edits		
			621666M8F	
)		
		44		
		•		
		44		
		⊙ Warnings and Fatal Errors ○ F	atal Errors only	

6. The system will generate the Ginnie Mae Edit Error Report and present it in a preview window after the Error Summary screens have been closed.

Apply Ginnie Mae Ed	Apply Ginnie Mae Edits - Select Recertification Pools - Microsoft Internet Explorer								
Ele Edit Yew Fgvt						AT			
🗿 Back 🔹 🔘 🗉 💽	👔 🐔 🔎 Search 📌 Favorites 🕴	0 🙆 - 🚴 🖪 - 1	- 3						
Address a http://10.69.7	77.139/GinnieNET/FinalCertEdits/FinalCertS	electPools.aspx							🛩 🛃 Go 🕴 Links 🏁
Google G-	🖌 Go 🖟 🦚 💦 👻 🏠 Dookmar		🏷 Check 🗸	AutoLink •	- 🗐 Autorii 🔒 Sen	dto- 🖉			G Settings +
			*	•					
*	Welcome WADE GAYLE (1	500)							
* Ginnie Mae		Gin	nieNE	T On Th	e Web				
Government		Annha Gina		dia. Final	Certification				Eeturn to Main Menu
Guaranteed		Apply Gini	11e Mae s	dits - Fina					Heturb to Main Menu
Change My Password					Click to Print				
Select Active Issuer				OA.	nniel/ET Issuer Ginnie M	e Edit Error Neport		7.1 2.6/2008	
				Pool#1621	555 Issue Type: M Pool Typ	e: SF Issue Cate: 110	1/2007		
		Loan Number / Casel	Most Type	Int. Rate	First Pay Date	Last Pay Date	FIC Entered / Calculated	UPB Entered / Calculated	
		071010010564105	FHA	6	11/01/2207	10/01/2007	475.00	79293.99	
		005817320109783	Invalid Zip (ode entered, pleas	e verity state AND zip code	ertered			
		071010018717747	FHA		1161/2007	10/01/2037	892.43	148701.82	
		005017201647703	110		1 the locater	101010-00200		President and	
		L WARNING	Invalid Zip	ode entered, pleas	e verify state AND sip code	entered			
		071010010239742	FHA	6	11/01/2007	10/01/2007	409.23	81510.77	
		005017420096780 1. WARNING	Investigation of	unde enterent interen	e verify state AND zip code	entered			
		071010018648054	FHA		11/01/2007	10/01/2007	4004.44	81025.87	
		005017328058793	110		1 the roader	1010102037		01020.07	
		1. WARNING			e verity state AND zip code	entered			
		No fatal errors were encourt		lors					
		Pool: 621566MGF		Edts Passed					



7. If you select the **PRINT** option button, the system allows you to select your printer and the report will be sent to the selected printer. A summary of errors found at each of the pool and mortgage levels will be presented on the system generated Error Summary report.

Print				?
General Options]			
Select Printer-				
	2	2		
HP Color LaserJet 85		GNMA-PROD1	GNMA-CS2	GNMA-CS1
<				>
Status: Re Location:	ady		📃 Print to <u>f</u> i	le Preferences
Comment:				Find Printer
Page Range				
💽 Aļi			Number of cop	pies: 1 💲
 Selection 	O Current Pag	e		
O Pages:	1		Collate	
	single page numb or example, 5-12	er or a single		
		<u> </u>	nt Car	ncel Apply

8. The pool must pass the Apply Ginnie Mae Edits before transmitting the pool.

ISSUER (TRANSFER) RECERTIFICATION

Recertifications submitted using **GinneNET** would be submitted at a pool level. Ginnie Mae will no longer require the submission of the Schedule of Pooled Mortgages to Ginnie Mae's Pool Processing Agent for pools recertified through **GinnieNET** on the Web. However, Issuers and document Custodians will continue to be required to maintain a copy of the Recertication, including the Schedule of Pooled Mortgages with the completed certification.

<u>Recertification</u> - RCI-FCN (Recertification Issuer Final Certification File Transmission Number), RCC-FCN (Recertification Custodian Final Certification File Certification Number), RCI-FRN (Recertification Issuer Final Rejection File Transmission Number) or RCC-FRN (Recertification Custodian Final Rejection File Certification Number). It also displays Outstanding Aggregate Amount (OAA), Rates, Dates, Term, and Total Number of Loans.

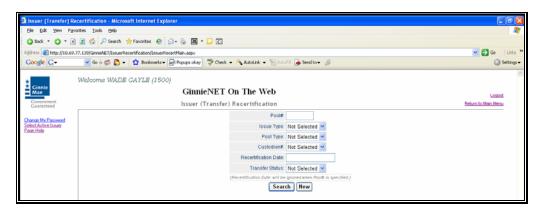


Search Form Elements

Field Name	Description
Pool #	The Pool Number is entered by the user.
Issue Type	User selects a Issue Type from the list of Available Issue Types.
Pool Type	User selects a Pool Type from the list of Available Pool Types.
Issuer Number	The Issuer Number (ID) is automatically retrieved that is associated with the logged-in user (Issuer). System generated.
Custodian # User selects a Custodian # from the list of Available Custodians	
Recertification Date	If Pool Number is entered , then the Recertification Date will not be included in the search criteria.
Transfer StatusUser selects the Transfer Status from the List of Available Transfer Status.	

How To: Search/Add A Issuer (Transfer) Recertification Record

- 1. In the Search Page, enter enough information to identify the record(s) you want to locate. You can enter Pool Number, select Issue Type, Pool Type, Custodian#, enter Recertification Date, Transfer Status. The more information you enter, the more likely that the resulting query will focus on the Record(s) you want to view.
- 2. Select the **Search** command button to retrieve the record(s) you've identified. When the records have been assembled in the Result Set, Ginnie*NET* will switch the view to **Search Results Page only when the Search returns multiple records. If only one record is returned, Ginnie***NET* **will switch the view to Details Page directly.**
- 3. Select the **New** command button to **add** a Issuer Recertification Record. Ginnie*NET* will open the **Data Entry Page.**





ISSUER (TRANSFER) RECERTIFICATION

Recertifications submitted using **GinneNET** would be submitted at a pool level. Ginnie Mae will no longer require the submission of the Schedule of Pooled Mortgages to Ginnie Mae's Pool Processing Agent for pools recertified through **Ginnie** *NET*. However, Issuers and document Custodians will continue to be required to maintain a copy of the Recertication including the Schedule of Pooled Mortgages with the completed certification.

Restrictions:

• Issuers can Add/Edit Records ONLY when the Transfer Status is "Certified" or "Rejected".

<u>Glossary</u>

RCI-FCN (Recertification Issuer Final Certification File Transmission Number) RCC-FCN (Recertification Custodian Final Certification File Certification Number) RCI-FRN (Recertification Issuer Final Rejection File Transmission Number) RCC-FRN (Recertification Custodian Final Rejection File Certification Number).

The information below must be entered on the Ginnie*NET* Issuer (Transfer) Recertification Page. The fields are listed in the order that they appear on the screen.

🎒 Issuer (Transfer) Re	certification - Microsoft Internet Explorer	∎₽⊠
<u>File E</u> dit <u>V</u> iew F <u>a</u> vo	rites Tools Help	A.
🌀 Back 🝷 🕥 🝸 💌	😰 🚯 🔎 Search 👷 Favorites 🛷 😥 - 😹 📓 - 🖵 🖸	
Address 🕘 http://10.69.7	7.139/GinnieNET/IssuerRecertification/IssuerRecertMain.aspx	🔽 🋃 Go 🕴 Links 🎽
Google G-	🔽 Go 🖗 💋 🗧 🖌 🏠 Bookmarks 🛛 🔤 Popups okay 🛛 🥙 Check 👻 🔦 AutoLink 👻 📔 AutoFill 🍙 Send to 🕶 🖉	🔘 Settings v
Ginnie Mae Government Guaranteed	Welcome WADB GAYLE (1500) GinnieNET On The Web Issuer (Transfer) Recertification	Logout Return to Main Menu
Change My Password Select Active Issuer Page Help	Back to Search Page Save Cancel Pool# Issue Type: Pool Type: Pool	
	Issuer ID/Name: 1500 EQUIBANK N. A.	
	Previous Issuer ID/Name:	
	Custodian ID/Name:	
	RCI FTN:	
	RCIFCN:	
	Edit Status: Not Passed	
	Transfer Status: Certified	
	Sent Date:	
	Recert Date:	
	Received Date:	

Data Entry/View Form Elements

Field Name	Description			
Pool #	The Recertification <u>Pool Number</u> is a unique, six-digit number between 000001 . and 999999. Pool Number is Required.			
Issue Type	The valid Issue Types for Issuer Recertification are X , C , M , Y . Issue Type is Required			
Pool Type	The valid pool types for Issuer recertification are AF,AQ,AR,AS,AT,AX,BD,CL,CS,FB,FL,FS,FT,GA,GD,GP,GT,LM,LS, MH,PN,PL,QL,RL,RX,SF,SL,SN,TL,XL. Required.			
Issuer ID/Name	The four-digit number assigned to that Issuer and legal name of the Issuer. System generated by Ginnie <i>NET</i> based on software initialization.			
Previous Issuer ID	The four-digit number of the previous Issuer. The Previous Issuer ID is Required .			
Previous Issuer Name	The legal name of the Previous Issuer. The name is retrieved by the system from the Issuer Record based on the previous Issuer ID after the record is saved.			
Custodian ID	The Custodian ID is a six-digit number chosen from the drop down list by selecting the down-button.			
	The drop down list contains all the eligible custodian ID's Required			
Custodian Name	The legal name of the Document Custodian. The name is retrieved by the system from the Custodian Record based on the Custodian ID.			
File Transmission Number (RCI FTN)	When transmitting a pool record, Ginnie <i>NET</i> creates and appends a 32- character FTN prior to sending the pool to the Ginnie <i>NET</i> Network. This number is used to identify the pool on the network, and by the Custodian to retrieve the pool off the network. A unique FTN is created for each pool. This field is system generated during transmission of pool data, which is performed in the Ginnie <i>NET</i> Communications function. See Chapter Glossary of Terms - File Transmission Number for more information.			
File Transmission Number)	After Custodian Certify or reject the pool Ginnie <i>NET</i> creates and appends a 32-character FTN			
Edit Status	Edit Status of the pool. Default value is Not Passed. System generated.			
Transfer Status	Transfer Status of the pool. Default value is Certified. System generated.			
Sent Date	This field will be updated when the data is sent on the network.			

Field Name	Description
Recert Date	The recertification date field is updated through GinnieNET.
Received Date	This field will be updated when the Custodian receives the data on the network.

Data entry Tips:

- 1. Use the Tab key to move between fields. Helpful messages will assist in the navigation through the Ginnie*NET* fields.
- 2. If you enter data that is incorrectly formatted or inconsistent with values in other fields, the system will alert you to the problem and will often suggest an appropriate solution.
- 3. These "error" messages will not stop you from updating the record on the screen. If the data is correct, you will be able to **Save** right away.

Adding a Recertification Record

1. Select the <u>New</u> command button to **add** a **Pool** Record. GinnieNET will open the **Data Entry Page.**

Issuer (Transfer) Recertification

31	and Weighter - Weighted Televisor Realises	
	certification Microsoft Internet Explorer artos Tools Heb	
	anno goos goos	
	27.13%GmiehE1/JSsuerRecentIfication/JssuerRe	💌 🛃 Go 🛛 Links 🎽
Google C-	7.1.59/Ginnehit () Souerkeerentin altan) issuerkeerentin altan) ▼ Go Iv 🚳 💁 ▼ 🟠 Bookmarks ▼ 💭 Popups olary 🎬 Check ▼ Ns AutoLink ▼ 🦷 AutoLink ▼ 🐜 Send to ▼ 🖉	G Settings -
Choge C.	an a din Ci + 17 nonemera, Shudoha ana) A cucra - Jacona Ci Sunta - Di	- 1000 P
*	Welcome WADE GAYLE (1500)	
Cinnie Mae	GinnieNET On The Web	Logout
Government Guaranteed	Issuer (Transfer) Recertification	Return to Main Monu
Change My Password Select Active Issuer Page Help	Save Cancel	
Page Help	Pool# Issue Type:	
	Issuer ID/Name: 1500 EQUIBANK N. A.	
	Previous Issuer ID/Name.	
	Custodian ID/Name:	
	RCI FTN.	
	RCI FCN:	
	Edit Status: Not Passed	
	Transfer Status: Certified	
	Sent Date:	
	Recent Date:	
	Received Date:	

2. Enter a six-digit Pool Number to begin the process.

Enter Issue Type for Pools from the dropdown list box. The input cursor will skip to the **Pool Type** field when you "fill up" the six digits of the Pool Number.



- 3. Enter the Previous Issuer ID and the system will generate the Issuer name when the record is saved.
- 4. Use the drop down arrow to select the Custodian ID.
- 5. Select the **Save** button to Save the record or **Cancel** to discard the edits.
- 6. When a record is saved the following message is displayed: Saved Successfully!

Microso	ft Internet Explorer	×
⚠	Saved Successfully	
	ОК	

Custodian (Transfer) Recertification

1. Select the <u>New</u> command button to **add** a **Pool** Record. GinnieNET will open the **Data Entry Page.**

Custodian (Transfer) Recertification - Microsoft Internet Explorer					
Ele Las yew Favores Iools yelp					
	🗟 🖏 🔎 Search 👷 Favorites 🕐 🔗 🐁 📓 🕶 🖵 🖸				
	77.139/GinnieNET/CustodianRecert/fication/CustodRecertMain.aspx	* ***	💌 🛃 Go 🛛 Links 🏴		
Google [C]+	🕞 💽 🚱 🛊 🖉 🖕 😭 Boolmaris - 🕞 Popuso day 🖉 Check - 🐴 Autoini - 🕤 Autoini - 🥖				
	Welcome WADB GAYLB (1500)		~		
* Ginnie Mae	GinnieNET	On The Web	Logout		
Government Guaranteed	Custodian (Tran	sfer) Recertification	Return to Main Menu		
Chaose Ma Password		Back to Search Page			
Change My Password Select Active Issuer Page Help	Sarve Cancel				
	Pool#	Issue Type: V Pool Type: V			
	Issuer ID/Name:	1500 EQUIBANK N.A.			
	Previous Custodian ID/Name:	×			
	Custodian ID/Name:				
	RCC FTN:				
	RCC FCN:				
	Edit Status:	Not Passed			
	Transfer Status:	Certified			
	Sent Date:				
	Recert Date:				
	Received Date:				

- 2. Enter a six-digit Pool Number to begin the process.
- 3. Use the drop down arrow to select the Custodian ID.

Enter Issue Type for Pools from the dropdown list box. The input cursor will skip to the **Pool Type** field when you "fill up" the six digits of the Pool Number.

Enter the Previous Custodian ID, the current Custodian ID and the system will generate the Custodian name when the record is saved.

4. Select the **Save** button to Save the record or **Cancel** to discard the edits.



5. When a record is saved the following message is displayed: Saved Successfully!

Microso	ft Internet Explorer	X
♪	Saved Successfully	
	ОК	

- 6. Ginnie Mae edits must be passed before a pool can be transmitted to the Network.
- 7. Select Apply Ginnie Mae Edits/Recertication.

Editing A Recertification Record

- 1. Select the **Edit** button to edit the record and to make changes.
- 2. Select the **Save** button to Save the record or **Cancel** to discard the edits.
- 3. When a record is saved the following message is displayed: Saved Successfully!

Microso	ft Internet Explorer	×
♪	Saved Successfully	
	ОК	

Deleting A Recertification Record

1. In the view form, select the **Delete** command button will open confirm box with following message.

Microsoft Internet Explorer 🛛 🔀
Do you wish to delete this record?
OK Cancel

2. Do you wish to delete this record? Select **OK** to confirm your request or Cancel to cancel the delete.

How To: Get To Search/Search Results Page

- 1. You can get to the **Search Results Page** from the Data Entry Page by simply selecting the **Search Results Page link** on the top right corner of the page.
- 2. You can select **Return to Search link** to do a new search.
- 3. Select **OK** or Press **ENTER**.
- 4. The system will apply the Ginnie Mae Edits to the selected pool. A pool level edit will be performed.

APPLY GINNIE MAE EDITS – RECERTIFICATION

Ginnie Mae edits must be passed before a pool can be posted to the Network. This function checks the pool and mortgage data against Ginnie Mae MBS Guide requirements. If there are errors, individual records must be corrected and Ginnie Mae edits must be applied again.

A pool is not available for transmission to the Network until it passes all Ginnie Mae edits.

The system will apply the Ginnie Mae Edits to the selected pool. A pool level edit and a mortgage level edit will be performed.

1. From the Main Menu, select Certifications, Common and Apply Ginnie Mae Edits – Recertification.

Main Menu - Micr	asoft Internet Explorer	
Bie Edt Yew F	grantes Iaak 1940	AT
O Back . O	🖲 📓 🐔 🔎 Search 🌟 Favorites 🕐 🙆 - 😹 📓 - 📴 🖸	15.6
Address 🛃 Mtps://ww	w.grnienat.net/GrnieNET/start.aspx	💌 🛃 Go
Links 🕘 Customize Link		Taritite
Coogle G-	🐱 Go & Ø 🗗 - 🖞 Bodmarks - 👰 1478 blocked 🏷 Check - 🔨 Azzarick - 🔚 Azzarick 🔒 Send to- 🥥	🕥 Settings +
*	Welcome VICKY MMARAJH (1500)	3
* Ginnie Mae	GinnieNET On The Web	Logost
Government Guaranteed	Main Menu	
Ourop Mg Passendi Taksi Ashon Imar	Data Entry/Review New Pool Processing Certifications single Family Processing HMBS Pool Processing HMBS Pool Processing HMBS Pool Processing Common tour Clandad Securit atom Control Security Security atom Descriptions Security Security Security Security Security Security Administration Security Administration	

2. The following screen is displayed.

	Edits - Select Recertification Pools - Microsoft Internet Ex	plorer			
Ele Edt Yew Fa					At
3 Back 🔹 🗇 🐘 🖪	👔 🔹 🌮 Search 🤹 Favorites 🕘 🔝 - 📓 🗷 -) (<u>)</u>			
	0.77.139/GinnieNET/RecertEdits/RecertSelectPools.aspx				💌 🛃 Go
Links 🍓 Customize Links					
Google C-	🥣 Go 🕂 🧔 👻 🏠 👻 🏠 Bookmarks 🛛 🖓 Popups okay 🐐	🦻 Check 💌 🐴 AutoLink 💌	Send to	- @	🕥 Settings 🕶
	Welcome WADE GAYLE (1500)				-
Ginnie Mae		ieNET On The	Web		
Government					Logout
Guaranteed	Apply Ginn	ie Mae Edits - Recei	rtification		Return to Main Menu
Change My Password Select Active Issuer		0.1			
Select Active Issuer		Selec	t Pools for Applying E	cons	
		Available Pools		Selected Pools	
			Apply Edits		
			Apply Carlo		
		C-123456X8F			
			Þ		
			••		
			_		
			٩		
			44		

3. Select a pool and use the arrow at the right of the Pool Number field to choose a **pool**



number or use the double arrow to select all Available pools shown.

- 4. A pool will not be transmitted to the network with any outstanding fatal errors.
- Fatal: Data is outside the Ginnie Mae tolerance range. Fatal Errors must be researched and corrected. A pool will not transmit with a Fatal Error.
 - 7. Select on <u>APPLY EDITS</u> after selecting the pool(s).

Apply Ginnie Mae	Edits - Select Recertification Pools - Microsoft Internet Explorer	
Ele Edit Yow P	vorites Took Reb	<u>N</u>
G Back * O *	🖹 🖹 🏠 🔑 Search 👷 Favorites 🐵 🎰 📓 * 🖵 🖸	
	8.77.139/GinnieNET/RecertEdits/RecertSelectPools.aspx	💙 🔂 60
Links 👸 Customize Link		
Google G-	👱 Go 🖟 💰 👻 🏠 Boolemarks = 💭 Popupo okay 🦉 Check. = 🐴 AutoLink. = 🔞 AutoChil 🍙 Send to = 🥥	 Settings •
Ginnie Mae	Welcome WADB GAYLB (2500) GinnieNET On The Web	Logout
Government Guaranteed	Apply Ginnie Mae Edits - Recertification	Return to Main Menu
Change My Password Select Active Issuer	Select Pools for Applying Edits	
	Available Pools Please select pool Selected Pools	
	Apply Edits	
	C-123456X8F	
	Ð	
	۲	
	e	

8. The system will generate the Ginnie Mae Edit Error Report and present it in a preview window after the Error Summary screens have been closed.

🗿 Apply Ginnie Mae I	idits - Select Recertification Pools - Microsoft Internet Explorer		- 2 🛛
<u>Eile E</u> dit <u>V</u> iew F <u>a</u>	vorites Tools Help		
🔇 Back 🝷 🕥 🕤 🕨	👔 🐔 🔎 Search 📌 Favorites 🤣 🐼 🔹 🥃 🔯		
Address 🕘 http://10.69	.77.139/GinnieNET/RecertEdits/RecertSelectPools.aspx		💌 🔁 Go
Einks 🙆 Customize Links			
Google G-	🔽 Go 🖗 🧔 🗧 🗸 🏠 Bookmarks 🛛 🔛 Popups okay 🛛 🦑 Check 👻 🐴 AutoLink 👻 🔚 AutoFil 🍙 Send to 🕶 🖉		🔘 Settings v
*	Welcome WADE GAYLE (1500)		~
Ginnie Mae	GinnieNET On The Web		
and the second se			Logout
Government Guaranteed	Apply Ginnie Mae Edits - Recertification	Return to Ma	in Menu
Change My Password	😂 Click to Print		
Select Active Issuer	GinnieNET Issuer Ginnie Mae Edit Error Report	7.1	
	Pool#: 123468 Issue Type: X Pool Type: SF Issue Date:	2/7/2008	
	Loan Number / Case# Mont Type Int. Rate First Pay Date Last Pay Date FIC Entered / Calculated	UP8 Entered / Calculated	
	ANALY AND ANALY ANAL		
	No fatal errors were encountered		
	Poel: 123460XSF Ginnie Mae Edits Passed		
	Pool#: 166666 Issue Type: X Pool Type: SF Issue Date:		
	Loan Number / Case# Mort Type Int. Rate First Pay Date Last Pay Date FIC Entered / Calculated	UPB Entered / Calculated	

	No fatal errors were encountered		
	Pool: 166550XSF Ginnie Mae Edits Passed		

9. If you select the <u>**PRINT**</u> option button, the system allows you to select your printer and the report will be sent to the selected printer. A summary of errors found at each of the pool and mortgage levels will be presented on the system generated Error Summary report.



🌢 Print	? 🛛
General Options	
Select Printer	
HP Color GNMA-PROD2 GNMA-PROD1 LaserJet 85	GNMA-CS2 GNMA-CS1
Status: Ready	Print to file Preferences
Location:	
Comment	Find Printer
Page Range	
⊙ AļI	Number of copies: 1
O Selection O Current Page	
O Pages: 1	Collate
Enter either a single page number or a single page range. For example, 5-12	
	nt Cancel Apply

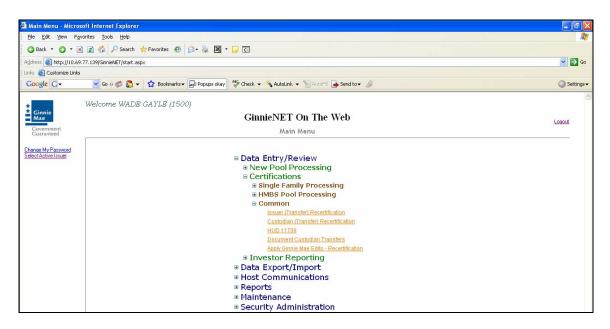
10. The pool must pass the Apply Ginnie Mae Edits before transmitting the pool.

HUD 11708 REQUEST FOR RELEASE OF DOCUMENTS

GinnieNET On the Web gives users the ability to receive and view the following Investor report:

• HUD 11708

Using the electronic transmission feature in Ginnie*NET* on the Web these forms can be downloaded on the Custodian's PC and the electronic transmission affixed to the file at the time of transmission.



FORM HUD 11708 – The form HUD 11708 - Request for Release of Documents, lists the following reasons, the Issuer is requesting the release of loan documents by release reason codes:

- 1. Mortgage paid in full;
- 2. Repurchase of Delinquent Loan;
- 3. Foreclosure With Claim Payment;
- 4. Loss Mitigation;
- 5. Substitution; and
- 6. Other.

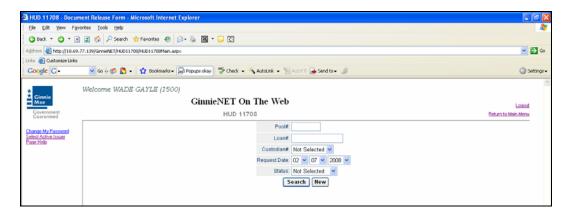
An executed form HUD 11708 can be transmitted through GinnieNET On the Web to the document Custodian.

Search Form Elements

Field Name	Description
Pool#	Pool# is entered by the user.
Loan#	Loan# is entered by the user.
Custodian#	Custodian# is selected by the user.
Request Date	Request Date is selected by the user.

HUD 11708 - (Document Release Form) record

- 1. In the Search Page, enter enough information to isolate the record(s) you want to locate. You have to enter Report Month or year. For Report type Both option is selected.
- 2. Select the **Search** command button to retrieve the record(s) you've identified. When the records have been assembled in the Result Set, Ginnie Mae will switch the view to **Search Results Page only when the Search returns multiple records. If only one record is returned, Ginnie Mae will switch the view to Details Page directly.**



HUD 11708 - (Document Release Form) Help

The form HUD 11708 - Request for Release of Documents, lists the following reasons, the Issuer is requesting the release of loan documents by release reason codes:

- 1. Mortgage paid in full;
- 2. Repurchase of Delinquent Loan;
- 3. Foreclosure With Claim Payment;
- 4. Loss Mitigation;
- 5. Substitution; and
- 6. Other.

An executed form HUD 11708 can be transmitted through Ginnie*NET* on the web to the document Custodian.

Adding a HUD 11708 record

1. Select the <u>New</u> command button to **add** a Record. GinnieNET will open the **Data Entry Page.**

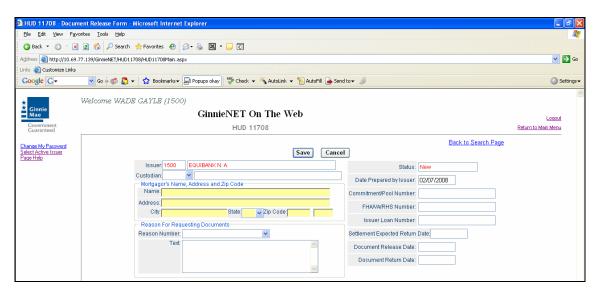
This page allows the Issuer to Add/Edit/Delete/View HUD 11708 (Document Release Form).

Field Name	Description
Custodian ID	Custodian ID is taken from the HUD11708 detail record.*
Custodian Name	Custodian Name is taken from the HUD11708 detail record.*
Status	Status is taken from the HUD11708 detail record.
Mortgagor Name	Mortgagor Name is taken from the HUD11708 detail record.
Mortgagor Address	Mortgagor Address is taken from the HUD11708 detail record.
Mortgagor City	Mortgagor City is taken from the HUD11708 detail record.
Mortgagor State	Mortgagor State is taken from the HUD11708 detail record.
Mortgagor Zip Code	Mortgagor Zip Code is taken from the HUD11708 detail record.
Date Prepared by Issuer	Date Prepared by Issuer is taken from the HUD11708 detail record.*
Commitment/Pool Number	Commitment/Pool Number is taken from the HUD11708 detail record.*

Add/edit/View Form Elements

Field Name	Description
FHA/VA/RHS Number	FHA/VA/RHS Number is taken from the HUD11708 detail record.
Issuer Loan Number	Issuer Loan Number is taken from the HUD11708 detail record.*
Settlement Expected Return Date	Settlement Expected Return Date is taken from the HUD11708 detail record.
Reason Number	Reason Number is taken from the HUD11708 detail record.*
Reason Text	Reason Text is taken from the HUD11708 detail record.
Issuer Name	Issuer Name is System Generated.
Issuer ID Number	Issuer ID Number is System Generated.
Document Release Date	Document Release Date is System Generated.
Document Return Date	Document Return Date is System Generated.

*Required Field





2. Select the Update/Save button to Save the record or Cancel to discard the edits.

HUD 11708 - Docum	nent Release Form - Microsoft Internet Explorer		
Ele Edt Yew Fgv	orites Iools Help		2
🔾 Back + 🔘 - 🖪	😰 🐔 🔎 Search 👷 Favorites 🙋 🙆 • 😹 🖼 • 🖵 🖸		
Address 🔊 http://10.69.	77.139/GinnieNET/HUD11700/HUD11700Main.aspx		V 🛃 Go
Links 🔕 Customize Links			
Google G.+	💌 Go 🕫 💭 🔹 🦙 Bookmarks - 📄 Popugs okay 🛛 🌮 Check - 🔦 AutoLink - 🐚 AutoFill 🍙 Send to	- B	Settings •
Ginnie Mae Government Government	Welcome WADB GAYLE (1500) GinnieNET On The Web HUD 11708		Lossout Return to Mein Menu
		Back to Search Page	
Change My Password Select Active Issuer Page Help	Update Cancel		
	Issuer 1500 EQUIDANK N.A.	Status: New	
	Custodian 000038 V PMorgan Test Custodian Bank Morgagor's Name, Address and Zip Code	Date Prepared by Issuer: 02/07/2008	
	Name Vicky M. Marah	Commitment/Pool Number: 888888	
	Address 59 Water Stream	FHAWARHS Number	
	City New York State NY v Zip Code 11600		
	Reason For Requesting Documents	Issuer Loan Number 12544444444444	
	Reason Number: 1 Mortgage Paid in Full	Settlement Expected Return Date:	
	Test	Document Release Date:	
		Document Return Date:	
	X		
		1	

3. Select Ok to confirm your request.

Microso	ft Internet Explorer 🔀
♪	Saved Successfully.
	ОК

4. **Pool#, Loan#, Prepared Date and Issuer#** cannot be same for more than one record. Select the **OK** button to **Confirm** or **Cancel** to discard the edits.

Editing A HUD 11708 Record

- 4. Select the **Edit** button to edit the record and to make changes.
- 5. Select the **Save** button to Save the record or **Cancel** to discard the edits.
- 6. When a record is saved the following message is displayed: Saved Successfully!

Microso	ft Internet Explorer 🛛
♪	Saved Successfully
	ОК

Deleting A HUD 11708 Record

3. In the view form, select **Delete** command button will open confirm box with following message.



4. Do you wish to delete this record? Select **OK** to confirm your request or Cancel to cancel the delete.

Getting To Search/Search Results Page

1. To navigate to **Search Results Page**, select the **Back to Search Results** link on the top right corner of the page.

To perform a new search, select on **Back to Search Page** link.

DOCUMENT CUSTODIAL TRANSFER

Effective October 1, 2002, Ginnie Mae mandated that all Document Custodian Transfer Requests be submitted via Ginnie*NET* on the Web.

The revised options for a Document Custodian Transfer Request are as follows:

Complete Document Custodian Transfer Request

An Issuer will select this option to execute a Complete Transfer of its Ginnie Mae portfolio from one document Custodian to another document Custodian. The Issuer is required to submit a pool list. All existing pools/loan packages on Ginnie Mae's system (file) for that Issuer number will be transferred to the new document Custodian identification number. Recertifications for all transferred pools are due 12 months from the effective date of transfer.

Partial Document Custodian Transfer Request

An Issuer will select this option to execute a Partial Transfer of pools/loan packages for its Ginnie Mae portfolio from an old document Custodian to the new document Custodian. A pool list must be attached with this request and only the pools identified will be transferred to the new document Custodian identified. All existing document Custodians must be identified for this request with an attached pool list for each existing document Custodian. Recertifications for all transferred pools are due 12 months from the effective date of transfer.

Complete Document Custodian Merger Request

An Issuer will select this option to execute a Complete Merger Related Transfer of its Ginnie Mae portfolio when a transfer is within the same Document Custodian Corporate Institution (the Document Custodian Identification Number will change). The Issuer is required to submit a pool list. All existing pools/loan packages on Ginnie Mae's system (file) for that Issuer number will be transferred to the new document Custodian identification number. Ginnie Mae does not require the Recertification of the reassigned (transferred) pools for a merger.

Partial Document Custodian Merger Request

An Issuer will select this option to execute a Partial Merger Related Transfer of pools/loan packages of its Ginnie Portfolio when a transfer if within the same Document Custodian Corporate Institution (the Document Custodian Identification Number will change). A pool list must be attached with this request and only the pools identified (on the pool list) will be transferred to the new document Custodian. All existing document Custodians must be identified for this request with an attached pool list for each existing document Custodian. Ginnie Mae does not require the Recertification of the reassigned (transferred) pools for a merger.

DOCUMENT CUSTODIAL TRANSFER

Search Form Elements

Field Name	Description
New Custodian	User selects the New Custodian from the List of Available New Custodians.
Transfer Type	User selects the Transfer Type from the List of Available Transfer Types.
Transfer Date Month/Year	By Default , the Transfer's Date Month and Year are the current month and the current year . User selects a Month from the list of Available Months and a Year from the list of Available Years.
Regulating Authority	User selects the Regulating Authority from the List of Available Regulating Authorities.
Transfer Status	User selects the Transfer Status from the List of Available Transfer Statuses.

How To: Search/Add A Transfer/Merger Record

- 1. In the Search Page, enter enough information to identify the record(s) you want to locate. You can select New Custodian, Transfer Type, Transfer Date Month/Year, Regulating Authority, Transfer Status. The more information you enter, the more likely that the resulting query will focus on the Record(s) you want to view.
- 2. Select the **Search** command button to retrieve the record(s) you've identified. When the records have been assembled in the Result Set, Ginnie*NET* will switch the view to **Search Results Page only when the Search returns multiple records. If only one record is returned, Ginnie***NET* **will switch the view to Details Page directly.**
- 3. Select the **New** command button to **add** a **Transfer/Merger** Record. Ginnie*NET* will open the **Data Entry Page.**



RESTRICTIONS:

- Issuers can Edit Records ONLY when the Transfer Status is "New" or "Updated" or "Rejected" or "Deleted".
- Custodians can Only View Records. For them this page is Read-Only.
- 1. Only the **NEW** Button allows user to choose between a partial and complete transfer/merger.
- 2. User must choose among **Complete Transfer**, **Partial Transfer**, **Complete Merger or Partial Merger**.



- a. Document Custodian Mergers, could be either a Complete Transfer or a Partial Transfer.
- b. For Complete Document Custodian Transfers or Merger, the Issuer is required to submit a completed pool list.
- c. For Partial Document Custodian Transfer or Merger, the Issuer is required to submit a completed pool list for the previous Custodian(s) and existing Custodian(s).
- d. The Issuer should enter an Effective Date of Transfer as a business day of the month at least three days past the current date and not more than six months past the current date. The Issuer is required to enter this date.
- e. For Partial document Custodian <u>Transfers and Mergers</u>, the pool list will be validated by the Pool Processing Agent. Pools will be transferred based on this list. If there are any discrepancies with pool numbers (pool number not found, pool number does not belong to the Issuer, inactive pool), the pool in question would be rejected in oppose to the entire request being rejected. The rejected pools would be identified on the Ginnie*NET* confirmation, which is currently faxed to Issuer.
- 3. Notification of approval or rejection of the request is sent out by the Ginnie*NET* network to the previous document custodian.

Note: The Issuer is responsible to resubmit the 2 rejected pools (if necessary) as a separate transfer request.

- 4. A **Complete Transfer or Merger** requires each User to fill the **New Custodian**, **Date of Transfer**, **Reg. Authority** and the **Custodians Compensation for Services**. You may use the **Drop Down menus** to fill certain fields on this window. Once that has been added, you are required to list the previous Custodian with the accompanying pools.
- 5. The pools may be imported or key entered directly into the application.
- 6. To activate the pool list for previous/existing Custodian select on the previous/existing Custodian.
- Note: The Issuer is responsible to resubmit the 2 rejected pools (if necessary) as a separate transfer request.
- 9. A Complete Transfer or Merger requires each User to fill the New Custodian, Date of Transfer, Reg. Authority and the Custodians Compensation for Services. You may use the Drop Down menus to fill certain fields on this window. Once that has been added, you are required to list the previous Custodian with the accompanying pools.
- 10. The pools may be imported or key entered directly into the application.
- 11. To activate the pool list for previous/existing Custodian select on the previous/existing Custodian.
- 12. Enter the Pool number and select **Add** button next to the Pool Number window.
- 13. Select on the **Save/Update** button to complete record.

EXAMPLE: 400 pools are requested to be transferred for a Partial Document Custodian Transfer, 2 pools do not belong to the Issuer, the 398 pools are processed and the 2 pools are rejected and identified as rejects on the confirmation.