# **IV. MAINTENANCE**

The GinnieNET Maintenance functions are navigated via: Reference Table Maintenance and User Record Maintenance. Reference tables provide lists to choose from and supplemental information that needs to be included on New Pool and Mortgage records. Reference tables include the following information:

- Master Agreements
- > Subservicer
- ➢ Custodian
- ➢ FRB Subscriber
- Suppress Targeted Lending
- Loans with Annex Special Disclosures
- Loans with Non Level Payment Provisions

🗿 Main Menu -	Microsoft Internet Explorer	
<u>Eile E</u> dit ⊻iew	Favorites Tools Help	<b></b>
🔇 Back 🔹 🔘 🕤	🖹 😰 🐔 🔑 Search 📩 Favorites 🐵 😥 🔹 📓 😁 🖸	
Address 🔕 https://w	vww.ginnienet.net/GinnieNET/start.aspx	💌 🛃 Go
* Ginnie	Welcome VICKY MMARAJH (1500)	-
Ginnie Mae	GinnieNET On The Web	Logout
Government Guaranteed	Main Menu	
Change My Password Select Active Issuer	Data Entry/Review     Data Export/Import     Host Communications     Reports     Maintenance     Security Administration	

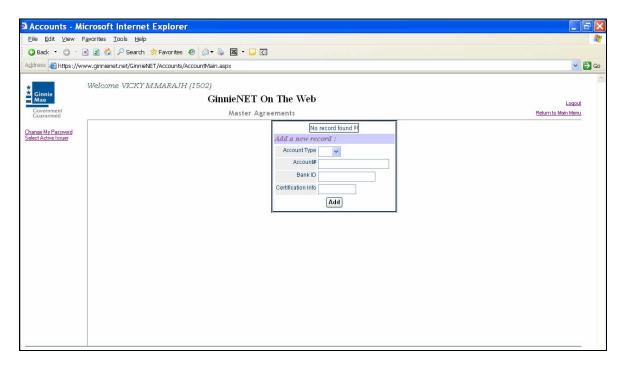


# **MASTER AGREEMENTS**

A Master Agreement is a set of documents, prepared by an Issuer that eliminates the redundant use of forms HUD 11707, 11709, 11715 & 11720. This initiative was the foundation for paperless pools. The Master Agreement documents define the relationships and responsibilities of the Issuer, the Subservicer and the Document Custodians.

#### Adding a Master Agreement Record

1. Select <u>MAINTENANCE</u> and <u>MASTER AGREEMENTS</u> from the GinnieNET Main Menu to display the Master Agreements P&I and T&I record.



2. Select the drop down arrow to select P&I or T&I for entry.

Accounts - N	licrosoft Internet Explorer	
Eile Edit View	Favorites Tools Help	1
🔾 Back 🔹 🔘 🗉	🖻 🖹 🌮 Search 🍁 Favorites 🐵 🙆 • 😹 🖼 • 🖵 🖸	
Address a https://w	www.ginnienet.net/GinnieNET/Accounts/AccountMain.aspx	💽 🛃 GO
Gionic Government Guaranieed Charan Mu Passwood Select Active Insuer	Welcome VICKY MMARAJH (1502) CinnieNET On The Web Master Agreements  Ilio record found II Add a new record : Account Type Dank D Table Certification Info Add	Looput Beforn to Main Many



3. Enter the corresponding Account number and Bank ID for each P&I and/or T&I being entered on the system and Select on <u>*ADD*</u> to save the record.

Accounts - Micro	osoft Internet Explorer vites Icels Belp	
3 Back • 🔘 · 🖪 🕯	🗿 🖏 🖉 Search 🏚 Favoritos 🐵 🍙 • 🔓 🖾 • 🖵 🖸	
fress 🗿 https://www.s	ginnienet.net/GinnielvET/Accounts/AccountMain.aspx	<ul> <li>E3</li> </ul>
Ginnie Mae Government Guvanneed	elcome VICKY MMARAJH (1502) GinnieNET On The Web Master Agreements	Lozof Return to Main Menu
ange Mu Parnset det Active linuer	National Intercond I       Account Type PAI w       Account Type PAI w       Account (1356)79628453186       Dank ID       Centric ation into	

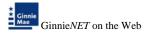
When the record is saved the following message is displayed:

Micro	soft Internet Explorer 🔀
⚠	Saved Successfully
	OK

4. Select <u>*OK*</u> to continue.

Welcome V3CX2'Ad	GinnieNET On The Web	Lotion Testure in Hear New
ne på for konsta La dan konst	Process         Recent form         Read         Recent form         Read         Read <thread< th="">         Read&lt;</thread<>	

*NOTE*: Selecting <u>Return to Main Menu</u> in the right hand corner of the page will return you to the previous *Main Menu* and Selecting <u>Logout</u> will take you out of GinnieNET.



### **Deleting and Editing a Master Agreement Record**

1. Select <u>MAINTENANCE</u> and <u>MASTER AGREEMENTS</u> from the GinnieNET Main Menu to display the Master Agreements P&I and T&I record.

Accounts - Microso	ft Internet Explorer	E 8 🗙
Elle Edit View Favorites		
🗿 Back • 🕥 - 🖻 🖹 🕯	🖞 🔎 Search 🔹 Favorites 🐵 🎰 🐱 • 🖵 🖸	
	enet.net/GinnieNET/Accounts/AccountMain.aspx	💌 🛃 Go
Cinnel Guaranteed Currenteed Select Address Janes	Contract of the second	Loosef Between to Marcu Mercu

2. The system displays all P&I and T&I on the entered onto the system.

### **Deleting** a Record

3. To delete a record Select on the <u>DELETE</u> option on the right side of the menu.

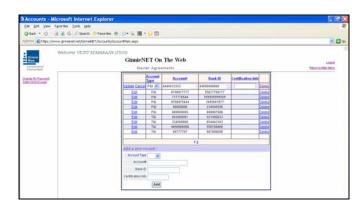


4. Select <u>*OK*</u> to confirm deletion or <u>*CANCEL*</u> to go back the Master Agreement screen.



## Editing a Record

5. To edit a record Select on the *EDIT* option on the left side of the menu.



6. Select on the drop down arrow to select the P&I or T&I account and update account number. Select on <u>*UPDATE*</u> to accept changes or cancel to exit without making a change.

## **SUBSERVICER**

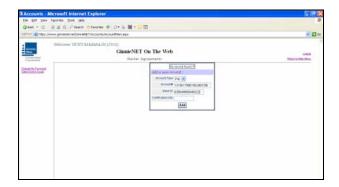
To provide assurance to Ginnie Mae that servicing of the mortgages for each of the issuers' securities issues will be performed in accordance with acceptable standards of mortgage servicing.

### Adding a Subservicer Record

1. Select <u>MAINTENANCE</u> and <u>SUBSERVICER</u> from the GinnieNET Main Menu.

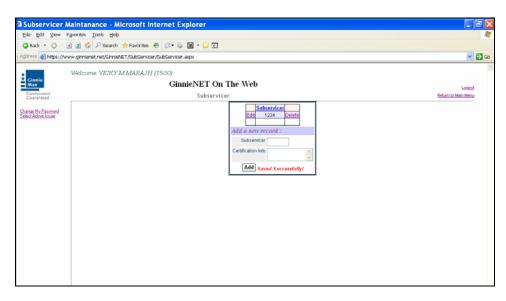
Subservicer N	Aaintanance - Microsoft Internet Explorer	
Eile Edit View F	igvorites Icols Help	At 1
🗿 Back 🔹 🔘 🐇 🛛	🖻 🖹 🖚 🖓 Search 👷 Favorites 🕢 🎰 📓 • 📮 🖸	
Address 👔 https://ww	ww.ginnienet.net/GinnieNET/SubGervicer/SubGervicer.aspx	💌 🛃 Go
*	Welcome VICKY MMARAJH (1500)	~
Ginnie Mae	GinnieNET On The Web	Logout
Government Guaranteed	Subservicer	Return to Main Menu
Landoned Semenal Select Astron Linner	No record found fi Add a more record : Subsenter Certification info Add	

2. Enter the 4 digit Issuer ID and <u>ADD</u> to save record.





When the record is saved the following message is displayed:



*NOTE:* Selecting <u>Return to Main Menu</u> in the right hand corner of the page will return you to the previous **Main Menu** and Selecting <u>Logout</u> will take you out of GinnieNET.



# **Deleting and Editing a Subservicer Record**

1. Select <u>MAINTENANCE</u> and <u>SUBSERVICER</u> from the GinnieNET Main Menu to display all Subservicer records on the system.

US	MMARATH (1502)	*
Ginaie Mae	GinnieNET On The Web Master Agreements	Lincole Posture in Adams Maria
Janu M. Dani di	Decembra         Example         Example         Conflictions May           Addition         20100         20100         20100           Cardition May         20100         20100         20100	

## **Deleting** a Record

2. To delete a record Select on the <u>DELETE</u> option on the right side of the menu.

Micros	oft Internet Explorer 🔀
?	Do you wish to delete this record?
	OK Cancel

3. Select <u>*OK*</u> to confirm deletion or <u>*CANCEL*</u> to go back the Subservicer screen.

### Editing a Record

4. To edit a record Select on the *EDIT* option on the left side of the menu.

	Aferine C D- 6 B - D D	
ini Citta (hove prosed on/Gra	ET/Latience fullence age	80
Withores VECKT	GinnieNET On The Web	Land Data Line Res
on the hand	Abertania Aber Candi Via Add a server server Later data of the (Aber)	

5. Select the 4 digit Issuer ID. Select <u>UPDATE</u> to accept changes or cancel to exit without making a change.

# **CUSTODIANS**

The Custodian data entry form is used to add, edit or delete information in the Custodian reference table. A Custodian record must be added before Master Agreement and Pool Detail records are entered. The Custodian Number, Name and Address are required fields.

	di 👷 Favoran 🖶 🗇 + 🔓 🖾 + 🔛 🖾	
1 III Chips.//www.grmenet.net/Gr		- 0
Welcome V90%	T MMARAJN (2502)	
	GinnieNET On The Web	Loand
Contraction of Contra	Matty Menia	
na Hu Fauread It Active Low		
CONTRACTOR .	= Data Entry/Review = Data Export/Import	
	Host Communications	
	+ Reports	
	= Maintenance	
	Manda Auroritatia Subartian	
	Contractory (Contractory)	
	(SB Exterior	
	Elementa Tarashel Lentina	
	Classifiel Financial Sufficient	
	Lines: with Annes, Improve Departments Lines: with Net Lines, Partment Resources	
	<ul> <li>Security Administration</li> </ul>	

1. Select <u>MAINTENANCE</u> and <u>CUSTODIAN</u> from the GinnieNET Main Menu.

Webcome V2:377	M MARA (N (1903)	
	GinnieNET On The Web	Interior Interior
IS: Papered	An en on thors	

- 2. Enter the six digit Custodian ID, Name, Address, City, State and Zip Code.
- 3. Select <u>*ADD*</u> to save the new record.

When the record is saved the following message is displayed:

Color Constantine (Constantine)	Station/unitationage	<b>E</b>
Walcome VER7 &	GaudeActor (1900) GianieNET On The Web Cautionies	Lond Interaction Price
100-liner	Landstand E. (2001) Professor (100 Color Color Data (100) Professor (100 Color Color Professor (100) Professor (100) Professor (100) Reference (100) Professor (100) Professor (100) Professor (100) Reference (100) Professor (100)	

*NOTE*: Selecting <u>Return to Main Menu</u> in the right hand corner of the page will return you to the previous *Main Menu* and Selecting <u>Logout</u> will take you out of GinnieNET.



# **Deleting and Editing a Custodian Record**

1. Select Maintenance and Custodian from the Ginnie*NET* Main Menu to display all Custodian record(s) on the system.

### **Deleting** a Record

2. To delete a record Select the <u>DELETE</u> option on the right side of the menu.

Microsoft Internet Explorer 🔀		
Do you wish to delete this record?		
OK Cancel		

3. Select <u>*OK*</u> to confirm deletion or <u>*CANCEL*</u> to go back the Subservicer screen.



## Editing a Record

4. To edit a record Select the <u>EDIT</u> option on the left side of the menu.

💷 🜒 https://www.gimenet.net/Gim	h 👷 Farontes 🕙 😥 + 😼 📓 + 📴 🖸 af & T / Custodian/Kustodian/Man.aspi	
Welcome VICK	"MMARATH (1502) GinnieNET On The Web Cuttodian	Loose Fisture to Marc Merc
a the fragment of the second sec	Satterfillent         Sates         Fill         Data           Katt         Sates         Hill OLAR PAGO         Data           City         Network         Sates         Network         Data           Address         Hill OLAR         Sates         Network         Data           Address         Hill OLAR         Sates         Network         Data           Address         City         Bate         Zity         Data           Address         City         Bate         Zity         Zity	

5. Only data contained in unprotected (blank text on a white background) can be altered. Data that appears in red text will be protected and can not be edited on this screed.

Custodian Ma	ntanace - Microsoft Internet Explorer	
	gvaritus Ilooks Help	AT
🔾 Back 🔹 🔘 🕐	👔 🔹 🕫 🕫 Search 📌 Favorites 🐵 😥 + 🖕 🖾 + 🖵 🖸	
Address 🙆 https://w	w.ginnienet.net/GinnieNET/Custodian/CustodianMain.aspx	💌 🛃 Go
* Ginnie Mae	Welcome VICKY MMARAJH (1502) GinnieNET On The Web	<u></u>
Covernment Guaranteed	Custodian	Looost Beturn to Main Menu
Corport Mr Parement Select Active Inner	Castediane Undute Cancel 000115 Name Address 1080 CLVE ROAD City NEW YORK State NY v zip 11000 Address City Blate v zip Address City Blate Zip	

6. Select <u>UPDATE</u> to accept changes or <u>CANCEL</u> to exit without saving changes.



# **FEDERAL RESERVE BANK**

The Federal Reserve Bank of New York is the depository for Ginnie Mae new pool issues.

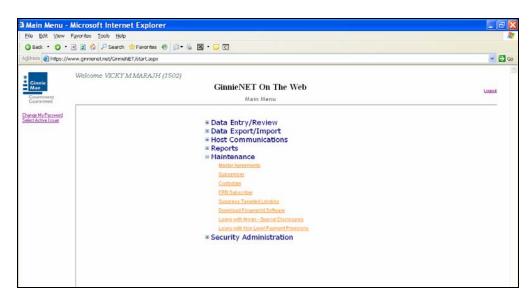
The total position of all clearing banks must equal the Pool Original Aggregate Amount (OAA).

The FRB Subscriber screen for the various pool types will thus default to FRBNY as the investor for each pool. The FRB Subscriber screen must also show the FRB clearing bank account information for each member of the Federal Reserve Bank (s) accepting delivery of either the complete pool or any portion of the pool. If more than one investor has purchased a beneficial ownership share in a pool, which results in a number of different clearing banks designated to take delivery, the FRB Subscriber screen, must be completed for all such clearing banks with the complete and accurate account information for each one. If not, there could be a delay in the pool's delivery.

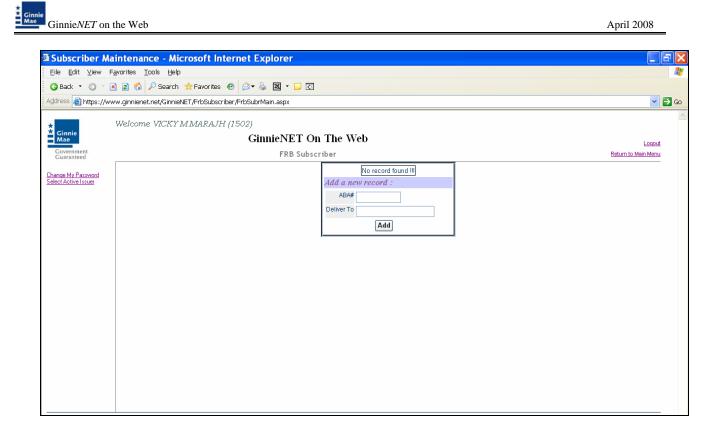
#### FRB SUBSCRIBER SCREEN ELEMENTS

Field Name	DESCRIPTION
ABA#	The account number assigned to the participant. Required
Deliver to:	The name of the FRB participant. Required e.g.(cust/g12345/)

1. Select <u>MAINTENANCE</u> and <u>FRB SUBSCRIBER</u> from the GinnieNET Main Menu.



2. Type the nine-digit ABA# and the Deliver to (Clearing Bank's Name) information.



3. Select <u>ADD</u> to save the new record.

When the record is saved the following message is displayed:

- ABA# Deliver To Edit 123456666 JPMCHASE/CUST/GOB113 Delete Add a new record : ABA# Deliver To Add Saved Successfully!
- *NOTE:* Selecting <u>Return to Main Menu</u> in the right hand corner of the page will return you to the previous *Main Menu* and Selecting <u>Logout</u> will take you out of GinnieNET.

# **Deleting and Editing a Custodian Record**



1. Select <u>MAINTENANCE</u> and <u>CUSTODIAN</u> from the GinnieNET Main Menu to display all Custodian record(s) on the system.

Welcome VICC	GinnieNET On The Web	total di lateri della
Chan fai fainn a	Landhard Maria Bara Shar Na Landhard Maria Landhard Maria Calabard Rata Shar Shar Shar Shar Shar Shar Shar Shar Shar Shar Shar Shar Shar Shar Shar Shar Shar Shar	

### **Deleting** a Record

2. To delete a record Select the <u>DELETE</u> option on the right side of the menu.

Microsoft Internet Explorer 🔀
Do you wish to delete this record?
OK Cancel

3. Select <u>OK</u> to confirm deletion or <u>CANCEL</u> to go back the <u>FRB SUBSCRIBER SCREEN</u>.

#### Editing a Record

4. To edit a record Select the *EDIT* option on the left side of the menu.

	ABA#	Deliver To		
Edit	12345666	66 JPMCHASE/CUST/G08113	<u>Delete</u>	
Ađá	l a new i	record :		
	ABA#			
Deli	ver To			
Add				

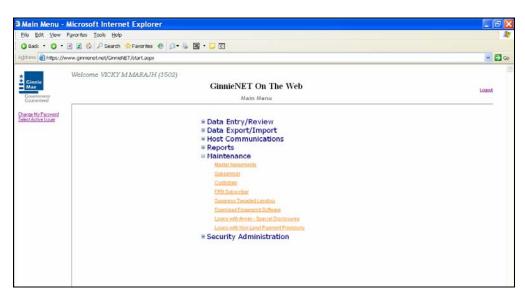
5. Select in the record to make a change. Select <u>UPDATE</u> to accept changes or <u>CANCEL</u> to exit without making a change.

-	<u>ABA#</u>	Deliver To	
Update Cance	123456666	JPMCHASE/CUST/G08	Delete
Add a new r	ecord :		-
ABA#			
Deliver To			
	Add		

# SUPPRESS TARGETED LENDING

The Targeted Lending feature can be active to evaluate loan eligibility for a reduced guaranty fee or deactivate option can be suppressed for an evaluation process.

1. Select <u>Maintenance</u> and <u>Suppress Targeted Lending</u> from the GinnieNET Main Menu.



2. The system defaults to evaluating all loans on the system, to deactivate this option, Select the *EDIT* option.



3. Select the option and select <u>UPDATE</u>.



	(/Cinnak/ET/(Cr/1, AMain/TLAMain.aigor	
Welcome V	ICKY MMARAJH (1500)	
	GinnieNET On The Web	La.
ind .	Suppress Targeted Lending	Bebach 31 Metro
Catalogue	No date Cancel	List of areas eligible for Targeted Linc
Duppress T		
OTargeted	Lending is suppressed. Pools submitted will not be evaluated and there will be no reduction of Guarante Fees.	
	eligible pool types will be evaluated to determine if they are in Targeted Landing Areas. If the thresholds defined in the Orin	w Mae Outle 5500.3, Rev. 1 Chapter 33-3 TAROETED
	eligitie pool types will be evaluated to determine if they are in Targeted Landing Areas. If the thresholds defined in the Orim TIATAVE are met, Quaranty Faes will be reduced.	se Mae Outde 5500.3, Rex. 1 Chapter 33-3: TAROETES
		re Mae Outle 5500 3, Rex 1 Chapter 33-2 TAROETED
		w Mae Oude 5500 3, Rex 1 Chapter 33-3 TAROETEC
		se Mae Ourde 5500 3, Rex 1 Chapter 33-2 TAROETEC
		w Mae Oude 5500 3, Rev 1 Chader 33-2 TAROETEC
		ve Maie Outle 5500 3, Rex 1 Chapter 33-2 TAROETEC
		ve Maie Goode 5500 3, Rex 1 Chapter 33-2 TARIOETEC
		w Maa Ouser 5500 1, Rex 1 Chapter 312 TAROETTE
		e Maa Ousee 5500 1, Rex 1 Chapter 13-2 TAPOETEC
		er Maar Oussen 5500 J. Rex. 1 Cruageer 23-2 TARIOETTE



When the record is updated the following message is displayed:

Micro	soft Internet Explorer 🔀
⚠	Saved Successfully
	ОК

**NOTE**: Selecting:

- 1. List of areas eligible for Targeted Lending in the right hand corner of the page will show Appendix III-10 - Designated Communities For The Targeted Lending Initiative.
- 2. <u>Return to Main Menu</u> in the right hand corner of the page will return you to the previous Main Menu and
- 3. *Logout* will take you out of GinnieNET.



# **DOWNLOAD FINGERPRINT SOFTWARE**

To utilize the fingerprint technology, users must have Windows XP Home, Professional, Tablet PC, or Media Center Edition with a Pentium 233 MHz or higher processor and 128 MB of RAM, 45 MB of available hard disk space, access to Internet Explorer and an available USB Port.

The Fingerprint Scanner needs outbound access to port 1200.

### **M2SYS Accelerated Biomentrics**

The fingerprint technology uses a biometric system which does not store a copy of the fingerprint image. The software extracts the unique fingerprint pattern data from the image for the purpose of identification within a closed environment. It is impossible to recreate a fingerprint image from this data; therefore, there are no associated privacy risks.

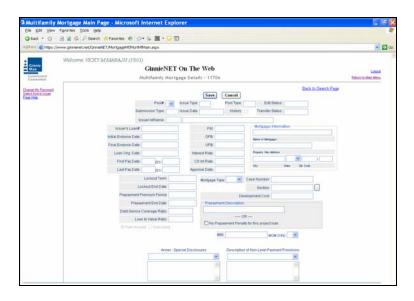
M2SYS software is employed in application designed and/or utilized by the U.S. Army, U.S. Air Force, Dearman Systems (in compliance with Home Land Security requirements surrounding the tracking and transportation of hazardous materials), Corrections Corporation of America, Kodak, Siemens, BAE Systems, and others.

For Download instruction refer to <u>Chapter 2.doc</u> page 9.



# LOANS WITH ANNEX - SPECIAL DISCLOSURES

On the HUD 11706, mortgage detail screen the title of Prepayment Description has been changed to "Annex – Special Disclosures". The Issuers must specify on the "Annex – Special Disclosures," which is attached to the prospectus, the prepayment provisions of the note (which must include any provision detailing prepayment privileges or penalties).



The Annex – Special Disclosures field appears at the bottom *of Multifamily Mortgage Details* (11706) screen. The field allows for the entry of an unlimited text description. Records in this table are not relevant for Single-Family pool processing. The Annex – Special Disclosures list the description of the prepayment of the project.

- 1. Boilerplate (standard) entries for this field are stored in the Annex Special Disclosures table.
- 2. Entries from this table can be retrieved and edited by selecting the drop-down 🗾 button on the right side of the field.

Records in this table are entered and edited through the *Maintenance Menu of the Main Menu*.

### ACCESSING A ANNEX – SPECIAL DISCLOSURES RECORD

1. Choose Maintenance, Loans with Annex – Special Disclosures from the Main Menu.

Aain Menu - I	Aicrosoft Internet Explorer	
Eile ⊑dit ⊻iew I	gvorites Iools Help	2
G Back • O ·	🖻 😰 🐔 🔎 Search 👷 Favorites 🕐 🎯 + 🖓 🖼 + 💭 🗔	
Address 🗃 https://w	ww.gimienet.net/GimieNET/start.aspx	🛩 🛃 Go
	Welcome VICKY MMARAJH (1500)	-
* Ginnie Mae	GinnieNET On The Web	Logost
Covernment Guaranteed	Main Menu	
Charge Mu Parsoned Setter Editor inner		

• The Annex – Special Disclosures data-entry form is opened.

Ele Edit View Fignorites Icols Help O Back • O • R R K / Paronites @ O • & M • C	
🕲 Back 🔹 💿 🕆 💌 😰 🏠 🔑 Search 📌 Favorites 🛷 😥 = 🍇 📓 👻 🖵 🖸	
d3100% 👩 https://www.ginnienet.net/GirnieNET/AnnexSpeciaDisclosures/AnnexSpeDisMain.aspx	💌 🛃 G
Welcome VICKY MMARAJH (1500) GinnieNET On The Web	Lozof

Annex-Special Disclosures Record does not have a Search function. Records in this table are stored and sorted by the first characters of the text entry. The arrow scroll bar to the right of the record provides a glance at the first characters of each entry. Subsequent entries can be located using the same method of selection



#### ADDING A ANNEX – SPECIAL DISCLOSURES RECORD

4. Select Maintenance and Loans with Annex – Special Disclosures from the Ginnie*NET* Main Menu.

Main Menu -	Microsoft Internet Explorer	
	Figworites Toolo Help	17
G Back · O ·	🖻 🗟 🤣 🔑 Search 👷 Favorites 🕘 🖉 • 😓 🖾 • 🖵 🖸	
Address a https://w	www.ginnienet.net/GinniehET/start.aspx	🖌 🔁 👁
	Websens IRCRARDA IN (IRCO)	
Ginnie	Welcome VICKY MMARAJH (1502) GinnieNET On The Web	Logent
Covernment Guaranteed	Main Menu	NORCE
Charge Mu Parsured		
Change My Password Select Active Issuer	Data Entry/Review	
	Data Export/Import	
	# Host Communications	
	Reports     Maintenance	
	Hantenance	
	Bubuenvicer	
	Custolian	
	FRB Subscriber	
	Suppress Templed Lending	
	Download Fingerprint Software	
	Loans with Annex - Special Disclosures	
	Loans with Non-Lovel Payment Preststors	
	Security Administration	

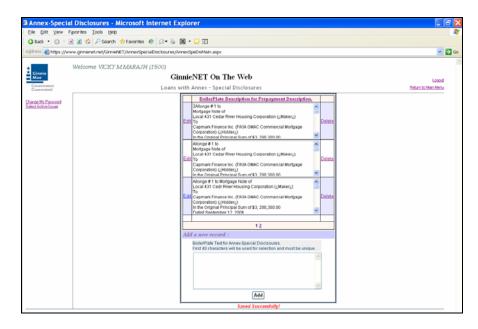
5. Type the Boilerplate text for Boilerplate Text for Annex-Special Disclosures.

	- Microsoft Internet Explorer	080
File Edit View Favorites Tools		1
O Back • O - 🗟 🗟 🐔 🔑 Sea	rch 👷Favorites 🐵 📴 • 🔛 🖸	
Address Shttps://www.gnnienet.net/Ga	meNET/AmerSpeciaDisclosures/AmerSpeDisMan.asps	🛩 🔁 a
Giannie Mae Giventmease Countering	SYMMARAIH (2500) GinnieNET On The Web Loans with Annex - Special Disclosures	Losoful Estuanda Menderou
Danza McRaussod Ideo Activitiane	Bitter/Elite Executed in the Creating annual Description,     Section 2014 Annual	
	Atorge #15 Mottigge Note if Lock 21 Cont Werk House Consultant (Maker) Edit To man Exercise K. (#380.040-C Commercian Motgage Common Motor (Letter) Common Motor (Letter) Common Motor (Letter) Common Motor (Letter)	
	12	
	Add a new record :	
	Bioderfields Text for Annue Special Discislances. First 40 sharedness will be unred for selection and must be unrepe	
	[A44]	

- 6. The first 40 characters will be used for selection and must be unique.
- 7. Select <u>ADD</u> to save the new record.



When the record is saved the following message is displayed:



**NOTE**: Selecting <u>Return to Main Menu</u> in the right hand corner of the page will return you to the previous **Main Menu** and Selecting <u>Logout</u> will take you out of GinnieNET.



# **Deleting and Editing a Annex – Special Disclosures**

8. Select Maintenance and Loans with Annex – Special Disclosures the Ginnie*NET* Main Menu to display all Boilerplate text for Annex-Special disclosures record(s) on the system.

Annex-Specia	Disclosures - Microsoft Internet E	xplorer	E 8 2
Eile Edit View P	avorites Iools Help		
3 Back • 🔿 · 🛛	👔 🐔 🔎 Search 🔅 Favorites 🤨 🎰	M • 🖵 C	
Address 🗿 https://ww	w.ginnienet.net/GinnieNET///nnexSpecialDisclosures//	nnexSpeDisMain.aspx	🚽 🛃 Go
Contraction (a) (Fight Joint	Welcome VICKY MMARAJH (1500) Gi	Prevedpourised and the second of the second	Loood Betarn to Men Merez

### **Deleting** a Record

9. To delete a record Select the <u>DELETE</u> option on the right side of the menu.

Microsoft Internet Explorer 🔀		
Do you wish to delete this record?		
OK Cancel		

10. Select *OK* to confirm deletion or <u>*CANCEL*</u> to go back the Annex – Special Disclosures screen.



## Editing a Record

11. To edit a record Select the *EDIT* option on the left side of the menu.

Annex-Speci	al Disclosures - Microsoft Internet Ex	plorer	
	Favorites Tools Help		47
	🗷 😰 🌮 Search 🔅 Favorites 🛛 😂 🎍		
Address a https://w	ww.ginnienet.net/GinnieNET/AnnexSpecia/Disclosures/Ar	nexSpeDisMain.aspx	v 🔁 💌
*	Welcome VICKY MMARAJH (1500)		
Cinnie Mae	Gi	nnieNET On The Web	Logout
Government Guaranteed	Loans v	vith Annex - Special Disclosures	Return to Main Menu
Choose Ms Passessof Select Active Inner		Bolles/Plate Description for Prepayment Description.           Define #1 to Modgap tota of Modgap tota of Capanist Finance Inc. (#NAC MAC Commercial Modgaps Capanist Finance Inc. (#NAC MAC Commercial Modgaps Capanist Finance Inc. (#NAC MAC Commercial Modgaps Compation (Childrer).         Definition Capanist Finance Inc. (#NAC MAC Commercial Modgaps Capanist Capanist Finance Inc. (#NAC MAC Capanist Cap	

12. Select <u>UPDATE</u> to accept changes or <u>CANCEL</u> to exit without making a change.

	- Microsoft Internet Explorer			. 88
Elle Edit Yew Favorites Iools I				
Q Back * () - 🖻 🖻 🚱 🔎 Sea	rch 🎶 Favorites 🐵 🔝 • 📮 🛙	2		
Address a https://www.grnienet.net/Gr	meNET/AmerSpeciaDisclosures/AmerSpeDist	Main.atpx		ao 🔁 💌
Ginnie Ginnie Commanti Commanti		T On The Web ex - Special Disclosures		Losofi Batura to Main Menu
Charges Mrs Passeered		BoilerPlate Description for Prepayment Description	m.	
interferenzia anteriora anteriori Active Inner	Update Cancel	2Allonge # 1 to Mortgage # 1 to Count 431 Cedar River Housing Corporation (¿Maker;) To Cagmarik Finance Inc. (BRUA GMAC Commercial Mortgage Corporation) (¿Holster;) In the Onknum Vennicul Sum of \$1.398.300.00	Celeta	
	Edt	Alonge #1 to Mortgage Hibe of Local 431 Cedar River Housing Corporation ("Maker,) To Corporate Finance Inc. (#ARA GMAC Commercial Mortgage Corporation) ("Holster,) The Consum (Processal Sum (#X), 288,300.00.	Cufate	
	Eds	Alonge #1 to Mortgage Note of Local 431 Ceor Prive Housing Corporation ("Makary.) Capmark: Finance Inc. (#RAG GMAC Commercial Mortgage Coporation) ("Holder».) In the Original Principal Sum of \$3, 288,380.00 Inate Sertember 12. 2010.	Criete.	
	Add a new re	12		
	Bole	com - Teale Teal for Annes Special Disclosures. 40 characters will be used for selection and must be unique.	5) 7	
		A44	-	

A report, Prospectus Ginnie Mae I Project Loan Securities – 1724 which lists all of the pools that have information entered in this field, can be generated from the Report Menu. Choose Reports, Prospectus Ginnie Mae I Project Loan Securities - 1724 from the Main Menu.

# **DESCRIPTION NON-LEVEL PAYMENT PROVISIONS**

The "<u>Desc. Of Non-Level Adj. Pool</u>" field appears near the bottom right corner of the **Multifamily Mortgage Details (11706)** screen. The field allows for the entry of an unlimited text description. Records in this table are not relevant for Single-Family pool processing.

	Nonlevel Payment Description - Microsoft Internet Explorer	_ 6
	and and the second sec	
-johnese () https://ww	ww.gmienet.net/Gmiel/ET/NonlevePayment/ALPDesc.appx	🛩 🛃 o
Ginnie Mae Goetenment Coolennee	Welcome VICKY MMARAJH (1500) GinnieNET On The Web Loans with Non Level Payment Provisions	Logod Behari tu Meru
Queron Ma Entremad Select Active Issuer	Bellepide Tors for Non-Level Power Power           Tors for Non-Level Power           Edit distribution with work for advancement that its training           Edit Non-Power           Edit and advancement to the second	
	(Add	

The description is **required** for the <u>PN Pool Type</u> and is not applicable to the <u>PL</u> Pool Type.

Boilerplate (standard) entries for this field are stored in the Non-Level Adjustment Descriptions table. Entries form this table can be called up and edited by Selecting the drop-down 🗹 button on the right side of the field on the on HUD 11706, mortgage detail screen Records.

Records in this table are entered and edited through the *Maintenance Menu of the Main Menu*.

### ACCESSING A NON LEVEL PAYMENT PROVISIONS

1. Choose Maintenance, Loans with Non Level Payment Provisions from the Main Menu.

Anin Menu -	Microsoft Internet Explorer	
Eile Edit View	Fgrantes Iools Help	<u>R</u>
G Back • O •	🖻 🖹 🚯 🖉 Search 🔅 Favorites 🤨 😥 🐱 📓 🔹 📴 🖸	
Address 👔 https://w	ww.ghnienet.net/GhnieNET/start.aspx	🖬 🛃 🐼
Glenie Mae Government Covernment	Welcome VICRY MMARAJH (1500) GinnieNET On The Web Main Menu	Losof
Dance Mr. Danned Select Actor Laws	Data Entry/Review     Data Export/Import     Host Communications     Reports     Maintenance     Maintenance     Maintenance     Maintenance     Gatabase     Catabase     Catabase     Catabase     Catabase     Catabase     Catabase     Loss with tion areal Powerse     Descurity Administration	



• The Non Level Payment Provisions data-entry form is opened.

Single Family	Nonlevel Payment Description - Micro	soft Internet Explorer	
Eile Edit View F	gvarites Iools Help		<b>A</b> 7
🔇 Back 🔹 🔘 🕤	🖹 😰 🐔 🔎 Search 👷 Favorites 🛛 🍰 🖉	- 🖵 🖸	
Address 🔊 https://ww	ww.ginnienet.net/GinnieNET/NonlevelPayment/NLPDesc.aspx		🖌 🔁 GO
*	Welcome VICKY MMARAJH (1500)		A
* Ginnie Mae	Ginn	ieNET On The Web	Looput
Government Guaranteed	Loans with	Non Level Payment Provisions	Stetum to Main Menu
Change My Password Select Active Insuer		Boilesplate Text for Non-Level Payment Provision The first 30 sharaters will be used for releation and Must be Unique	
		Loss Montgage Note of	
		Edit Local 431 Cedar River Housing Corporation (¿Maker.)   Delete	
		Con Mortgage Note of	
		Edn Allonge # 6 to	
		Edin Montgage Note of	
		Add a new record :	
		~	
		Add	

Non Level Payment Provisions Record does not have a Search function. Records in this table are stored and sorted by the first characters of the text entry. There is no reasonable way to search for these records without looking at them. The arrow scroll bar to the right of the record provides a glance at the first characters of each entry. If the entries are numerous and there are more then one entry on the system, an User should select the number to search a different page.

### ADDING A NON LEVEL PAYMENT PROVISIONS RECORD

2. Select Maintenance and Loans with Non Level Payment Provisions from the Ginnie*NET* Main Menu.

20
😴 🛃 Go



3. Type in your Boilerplate text for Non Level Payment Provisions.

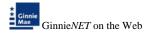
Single Family	Nonlevel Payment Description - Micro	soft Internet Explorer	_ Z 🔁 🔀
Eile Edit View F	avorites Iools Help		A1
😗 Back 🔹 🕥 🕒 🕻	🖹 🖹 🏠 🔎 Search 👷 Favorites 🛷 🎰 📓	• 📮 🖸	
Address 🗿 https://w	🛩 🛃 Go		
Ginnie	Welcome VICKY MMARAJH (1500)		~
Mae	Ginn	ieNET On The Web	Logout
Government Guaranteed	Loans with	Non Level Payment Provisions	Return to Main Menu
Change My Password Select Active Issuer		Boilerplate Text for Non-Level Payment Provision The first 40 characters will be used for selection and Must be Unique	
		Edin Altonge # 1 to Oelete	
		Edit Allonge # 1 to Mortgage Note of Local 431 Cedar River Housing Corporation (¿Maker,) 🗘 Delete	
		Edit Mongage Note of	
		Edit Montgage Note of	
		Edit Alonge # 8 to Celete Montgage Note of Delete	
		Add a new record :	
		A 1	
		v	
		Add	

- 4. The first 40 characters will be used for selection and must be unique.
- 5. Select <u>ADD</u> to save the new record.

When the record is saved the following message is displayed:

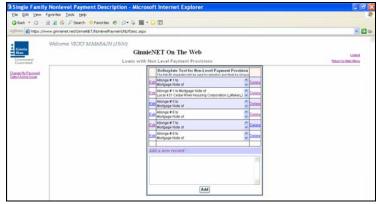
e Edit Vew Favorites Tools	syment Description - Microsoft Int Hele	onthe differences		
and the second se	ath AFaortes @ D 20			
1 https://www.girnienet.net/G		20		
Welcome V2C		On The Web rel Payment Provisions		Lonod Seturulo.theti.httov
on Mr. Patowood		Bollesplate Text for Non-Level Payment Provision The field & sharadays will be used for relations and Must be Original		
ctAction linner	Edit	Allonge # 1 to Mortgage Note of	Delete	
	Eds	Allonge #1 to Mortgage Note of Local 431 Cedar River Housing Corporation ("Maker.)	Daista	
	Eas	Allonge # 5 to Mortgage Note of	Culata	
	Ede	Adonge # 6 to Mortgage Note of	Delete	
	Lipidate Cancel	Allonge # 7 to Mortgage 24:06 of	Dulate	
	Eds	Allonge # 8 to Mortgage Note of	Delste	
	Add is new P	cont :		
			e	
		Add Saved Successfully!	1.1	

**NOTE**: Selecting <u>Return to Main Menu</u> in the right hand corner of the page will return you to the previous **Main Menu** and Selecting <u>Logout</u> will take you out of GinnieNET.



# **Deleting and Editing a Non Level Payment Provisions**

6. Select Maintenance and Loans with Non Level Payment Provisions on the Ginnie*NET* Main Menu to display all Boilerplate text for Non Level Payment Provisions record(s) on the system.



## **Deleting** a Record

7. To delete a record Select the <u>DELETE</u> option on the right side of the menu.

Microsoft Internet Explorer 🔀		
Do you wish to delete this record?		
OK Cancel		

8. Select <u>*OK*</u> to confirm deletion or <u>*CANCEL*</u> to go back the Loans with Non Level Payment Provisions screen.

### Editing a Record

9. To edit a record Select on the *EDIT* option on the left side of the menu.

	gvorites Iools Help		
Back • 🔘 · 🕻	🖹 🖹 🐔 🔎 Search 🤺 Favorites 🤣 🎯 🔹 📓	- 🖂 🖸	
dress 👩 https://ww	ww.ginnienet.net/GinnieNET/NonleveIPayment/NLPDesc.as	ж	2 🖸
	Welcome VICKY MMARAJH (1500)		
Ginnie Mae		nieNET On The Web	
Covernment		h Non Level Payment Provisions	Return to Main Menu
Guaranteed	Loans Wi		CONTINUES INCOME.
nge My Password ot Active Issuer		Boilerplate Text for Non-Level Payment Provision The first 40 characters will be used for selection and Mutt be Unique	
		Edit Allonge # 1 to Delete	
		Edit Allonge #1 to Mortpage Note of Local 431 Cedar River Housing Corporation (¿Makerz)	
		Allonge # 5 to	
		Allonge # 6 to	
		Con Mortgage Note of	
		Edit Allonge # 7 to Oelete	
		Edit Allonge # 8 to Delete	
		Add a new record :	
		<u>^</u>	
		Add	



10. Select in the record to make a change. Select <u>UPDATE</u> to accept changes or <u>CANCEL</u> to exit without making a change.

Single Family	Nonlevel Payment Description - Microsoft Internet Explorer	
Elle <u>E</u> dit ⊻lew I	gvorites Icols Help	At
G Back • 🔘 ·	🗈 😰 🐔 🖓 Search 📌 Favorites 🕐 😥 = 🖓 📓 = 💭 🕢	
Address 🕘 https://w	💌 🔁 Go	
	Welcome VICKY MMARAJH (1500)	2
* Ginnie Mae	GinnieNET On The Web	Logout
Government Guaranteed	Loans with Non Level Payment Provisions	Return to Main Menu
Depose Mr Passeed Select Active lunet	Building plants Total for Hand Level Programmed Providese     Bold Nongage Note of     Constant     Constant Nongage Note of     Constant     Constant Nongage Note of     Constant     Constant	

The report named "Prospectus Ginnie Mae I Project Loan Securities – 1724", which lists all of the pools that have information entered in this field, can be generated from the Report Menu. Choose Reports, Prospectus Ginnie Mae I Project Loan Securities - 1724 from the Main Menu.