

South Coast Air Quality Management District Transportation Programs 21865 Copley Drive Diamond Bar, CA 91765

http://www.aqmd.gov (909) 396-3271

Rule 2202 – On Road Motor Vehicle Mitigation Options

Compliance Forms

Revised July, 2008

Cleaning the air that we breathe ...



TABLE OF CONTENTS

Section I -	General Information	1	
Section II -	ection II - Air Quality Investment Program (AQIP) Option		
Section III -	Section III - Emission/Trip Reduction Strategies Option		
Section IV -	Employee Commute Reduction Program (ECRP) Option	5	
Section	NIV-1. AVR Verification Process	5	
	 A. Methodology B. District Approved AVR Survey C. AVR Data Location D. Weekly Employee Survey Summary Form (Peak) E. Weekly Employee/Vehicle Calculation (Peak) F. AVR Planning Form. G. ETC Instructions for completing the Weekly AVR Calculations 	5 5 6 7 8 9	
Section	NIV-2. Good Faith Effort Determination Elements.	10	
	 Marketing Strategies. Summary of Strategies and Additional Requirements Basic/Support Strategies Direct Strategies. 	10 11 12 16	
Section	NIV-3. Employee Commute Reduction Program Offset Option	26	
Appendix A	Average Vehicle Ridership Survey Form & Instructions	27	
Appendix B	Supplemental Worksheet & Tables	32	
Appendix C	AVR Adjustment Off-Peak Credits.	41	
Appendix D AVR Adjustment Reduced Staffing		45	
Appendix E AVR Adjustment Non-Regulated Sites.		47	
Appendix F	Multiple AVR Adjustments	49	
Appendix G	Employer Clean Fleet Vehicles Purchase/Lease Program	51	
Appendix H	Mobile Source Diesel PM/NO _x Emission Minimization Plan	54	
Appendix I	Rule 2202 Implementation Support Resources.	59	



YEAR:

SITE ID:

TYPE OR PRINT ALL INFORMATION

Section I - General Information Employer/Organization Name: Worksite Address: Street Number (N, S, E, W) Street Name Type (St., Ave., Blvd.) Unit / Suite Location / Mail stop City State Zip Code County (LA, OC, RS, SB) Contact Name: Mr./Mrs./ Ms. Name Title (Circle one) Mailing Address: (If different from site address) Phone Number: () E-Mail Address: Area Code Fax Number: (_____) Area Code If filing an Employee Commute Reduction Program, provide: Employee Transportation Coordinator: Mr./Mrs./ Ms. (Circle one) Name Title Mailing Address: (If different from site address) Phone Number: () E-Mail Address: Area Code Fax Number: () Area Code Has this person completed the Rule 2202 ETC Training? Yes_____ (If Yes, please attach copy of certificate, unless previously submitted) No (If No, please provide date you are scheduled to attend)_ Highest Ranking Official at this Site: Mr./Mrs./ Ms. (Circle one) Name Title Mailing Address: (If different from site address) Phone Number: () E-Mail Address: Area Code Fax Number:) (Area Code I attest that the attached program will be implemented as required by Rule 2202 - On-Road Motor Vehicle Mitigation Options and further declare that as stated herein, the proposed strategies will be implemented upon program approval by the AQMD. Signature of Highest Ranking Official or individual responsible for allocating program resources: Date:




Section I (continued)

Worksite Employment:

- Total number of employees reporting to this worksite:
- Total number of employees reporting to this worksite within the designated peak window: •
- If you excluded Police/Sheriff/Federal Field Agents from the peak window employees, please indicate the total ٠ number of agents excluded: _ (Partially reporting these employees is not acceptable)
- Total number of fleet vehicles located at this worksite: (Note: This information is only required from those employers filing an Employee Commute Reduction Program and have not met the corresponding Performance Zone Target AVR)

Check One Box Only

Select Type of Program:



Emission/Trip Reduction Strategies (Complete Sections I, III) pages 1-2, 4 or 4-9 and corresponding Appendices, if applicable.

Employee Commute Reduction Program (Complete Sections I, IV) pages 1-2, 5-25 and corresponding Appendices, if applicable.



Employee Commute Reduction Program Offset (Complete Sections I, IV-1, and IV-3) pages 1-2, 5-9, and 26, and corresponding Appendices, if applicable.



Employee Commute Reduction Program High AVR No Fault Inspection (Complete Sections I, IV) pages 1-2 and 5-9, and corresponding Appendices, if applicable. Include your Compliance Pass Letter (No Filing Fee Required).

Note: This type of program cannot be used when filing a first year program.

Determine your correct filing fee(s) and submit your completed forms along with a check payable to: South Coast Air Quality Management District **Transportation Programs** 21865 Copley Drive Diamond Bar, CA 91765

Please provide the site I.D. number and specify "Rule 2202" on all checks. Programs submitted with no check or incorrect fee amounts may be disapproved and subject to resubmittal fees. Please refer to Rule 308 for current Emission/Trip Reduction Strategies and for Employee Commute Reduction Program filing fees. Please refer to Rule 311 for current Air Quality Investment Program filing fees.

Fees are subject to change each July 1st. Please call our Transportation Fee Line at (909) 396-FEES for latest information, or visit our Web Site at www.agmd.gov to download Rule 308 and Rule 311.

Site Street Address, City, Zip	Total # of Employees	Amount Due
Late Fees, if appl	icable: (50% of filing fee)	
-	Total Fees Submitted:	



YEAR: SITE ID:

:

Se	Section II - Air Quality Investment Program (AQIP) Option			
1.	Enter the daily average number of employees reporting to work during the Peak Window of 6 am- 10 am for a typical Monday through Friday period excluding those weeks which include a national holiday.			
2.	Multiply Line 1 times the dollar amount for annual or three-year option and enter that amount and STOP here.	\$		
	Check one: Annual \$60 Three-Year \$125 Remit this amount plus the Filing Fee			
3.	Second or Third Year of a Three-Year Option			
	Enter the additional number of employees relative to the first year of the Three-Year Option.			
4.	Multiply Line 3 times \$60 and enter that amount and STOP here. Remit this amount plus the Filing Fee	\$		

If you are using the AQIP option to comply with Rule 2202, STOP here and submit only completed pages 1, 2, and 3 of this package.



YEAR: SITE ID: _____

S	ection III			
Emission/Trip Reduction Strategies Option				
1.	Enter the daily average number of employees reporting to work during the Peak Window Monday through Friday period excluding those weeks which include a national holiday.	v of 6am-10am fo	or a typical	
2.	Enter the number of Creditable Commute Vehicle Reductions (CCVR) in the Peak Wind Mark below how the CCVR was determined (see Supplemental Worksheets in Appendix			
	Check one: AVR Survey* Default AVR (1.1) *Complete Section IV-1 AVR Verification Process (pages 5-8)			
	Alternative Method Certification Number & Date			
	Other(requires prior approval)			
E	mission Reduction Target (ERT) Calculation	VOC	NOx	СО
3.	Enter the Employee Emission Reduction Factors with respect to the worksite's Performance Zone. (see Table 1 in Appendix B).			
	Check one: Zone 1 Zone 2 Zone 3			
4.	Multiply Line 1 times Line 3 and enter the results.			
5.	Enter the Emission Factors for Vehicle Trip Emission Credits. (see Table 2 in Appendix B).			
6.	Multiply Line 2 times Line 5 and enter the results. This is your VTEC calculated from Creditable Commute Vehicle Reductions (CCVR).			
7.	 Subtract Line 6 from Line 4 and enter the results. This is your EMISSION REDUCTION TARGET (ERT). STOP here if this amount is zero or a negative number, you are in compliance. If this amount is a positive number, proceed to either Line 8, and/or Line 9, and/or Line 11. 			
	ehicle Trip Emission Credits (VTEC) from Emission/Trip Reduction ources. Indicate the lbs. of VTECs in this area	VOC	NOx	СО
	Emission Reduction Sources (such as Reg XVI, Reg XIII, Area Source Credits, Tug Boat Emission Reductions, or other AQMD approved emission reduction strategies).			
9.	Trip Reduction Sources (such as other work-related trip reductions, VMT programs, parking cash-out, non-peak CCVR's, etc.). For non-peak CCVR credits, divide the off-peak CCVR by 1.15; enter the adjusted CCVR here: Multiply adjusted CCVR by line 5 and enter the results.			
10). Enter the sum of Lines 8 and Line 9.			
11	. Subtract Line 10 from Line 7 and enter the results. This is your Net EMISSION REDUCTION TARGET (ERT). STOP here if this amount is zero or a negative number, you are in compliance. If this amount is still a positive number, surrender these credits to AQMD			



YEAR:

SITE ID:

Section IV – Employee Commute Reduction Program (ECRP) Option

Section IV-1. AVR Verification Process

Α. Methodology:

Identify the methodology used to obtain the survey data by checking one of the following choices and provide a copy of the data collection instrument. See Rule 2202 – Employee Commute Reduction Program Guidelines for additional information.



District Approved AVR Survey (If selected, complete Section B. The 7-day survey form is available on our Website at www.agmd.gov/trans.)

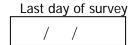
Other (Alternative methods; e.g., Random Sample, or Record-Keeping; requires prior AQMD approval and an additional certification fee for alternative methods. See Rule 308: (c) (2) (G))

Certification Number: Date:

Β. **District Approved AVR Survey**

Survey Week:

First	day	of	survey
	/	/	




Survey Response Rate (Peak Window)

Number of surveys returned from employees reporting to work within the designated peak window.



divided by



Total number of employees

Survey response rate (60% minimum response rate required.)



NOTE: This number cannot be greater than 100%.

Survey Response Rate (Off-Peak Period, if applicable)

Number of surveys returned from employees reporting to work during the off-peak period



divided by

Total number of employees reporting to work during the off-peak period

Survey response rate (60% minimum response rate required.)

ECRP Guidelines for additional information.

NOTE: Reporting Off-Peak data is optional. See

=

C. **AVR Data Location**

Specific location where AVR verification data are stored at your worksite



RULE 2202 - REGISTRATION FORM

YEAR:

SITE ID:

Section IV-1 (cont.) - D. Weekly Employee Survey Summary Form (Peak)

See Instructions on Page 9.

Summarize the commute modes of employees who began to work within the designated 6-10 a.m., Monday-Friday window

Days of the week: ______ Hours: _____ through _____ If different than Monday through Friday, and/or 6:00 AM to 10:00 AM, identify the 5 consecutive days and/or the 4 consecutive hours above

Mode	MON	TUE	WED	TH	FRI	Total
NSR. No Survey Response (60-89%)						
NSE. Surveys with Errors						
A. Drive Alone						
B. Motorcycle						
C. 2 persons in vehicle						
D. 3 persons in vehicle						
E. 4 persons in vehicle						
F. 5 persons in vehicle						
G. 6 persons in vehicle						
H. 7 persons in vehicle						
I. 8 persons in vehicle						
J. 9 persons in vehicle						
K. 10 persons in vehicle						
L. 11 persons in vehicle						
M. 12 persons in vehicle						
N. 13 persons in vehicle						
O. 14 persons in vehicle						
P. 15 persons in vehicle						
Q. Bus						
R. Rail/plane						
S. Walk						
T. Bicycle						
U. Zero Emission Vehicle (no Hybrids)						
V. Telecommute						
W. Noncommuting						
Compressed Work Week Day(s) C	Off		•			
X. 3/36 work week						
Y. 4/40 work week						
Z. 9/80 work week						
Other Days Off						
AA. Vacation						
BB. Sick						
CC. Regular Day Off, Jury Duty, LOA, etc.						
DD. NSR (90% or higher response)						
OO. Off-Peak Trips (mixed schedule)						
			1			
TOTALS (Each day should match)						



YEAR:

SITE ID:

Section IV-1 (cont.)

E. Weekly Employee/Vehicle Calculation (Peak)

Weekly Employee Trips

Mode	Column I
NSR. No Survey Responses (if 60%-89%)	
NSE. Surveys with Errors	
A. Drive Alone	
B. Motorcycle	
C. 2 persons in vehicle	
D. 3 persons in vehicle	
E. 4 persons in vehicle	
F. 5 persons in vehicle	
G. 6 persons in vehicle	
H. 7 persons in vehicle	
I. 8 persons in vehicle	
J. 9 persons in vehicle	
K. 10 persons in vehicle	
L. 11 persons in vehicle	
M. 12 persons in vehicle	
N. 13 persons in vehicle	
O. 14 persons in vehicle	
P. 15 persons in vehicle	
Q. Bus	
R. Rail/plane	
S. Walk	
T. Bicycle	
U. Zero Emission Vehicle (no Hybrids)	
V. Telecommute	
W. Noncommuting	

Weekly Vehicles Trips

	Column II
NSR. divided by 1	
NSE. divided by 1	
A. divided by 1	
B. divided by 1	
C. divided by 2	
D. divided by 3	
E. divided by 4	
F. divided by 5	
G. divided by 6	
H. divided by 7	
I. divided by 8	
J. divided by 9	
K. divided by 10	
L. divided by 11	
M. divided by 12	
N. divided by 13	
O. divided by 14	
P. divided by 15	
Q. Bus	0
R. Rail/plane	0
S. Walk	0
T. Bicycle	0
U. Zero Emission Vehicle (no Hybrids)	0
V. Telecommute	0
W. Noncommuting	0

Compressed Work Week Day (s) Off

X. 3/36 work week	
Y. 4/40 work week	
Z. 9/80 work week	

ET. Employee Trips (Total NSR thru Z)

Other Days Off

AA. Vacation	
BB. Sick	
CC. Regular Day Off, Jury Duty, LOA, etc	
*DD. NSR (90% or higher)	
**00. Off-Peak Trips (Mixed Schedule)	
EE. Total (ET+AA+BB+CC+DD+OO)	
FF. Number of employees in window	
GG. Multiply box FF by 5	

TV. Total Vehicles (NSR through P)

*DD NSR: No Survey Response for employers that have achieved a 90% or higher survey response rate.

**OO. Off-Peak: See Section IV-1-G - ETC Instructions, on page 9.

Note: Numbers in boxes EE & GG must be the same.



Section IV-1 (cont.)

F. **AVR Planning Form**


- 1. Total employee trips generated within window. (Section IV-1-E, Line ET).
- 2. Total vehicles arriving at the worksite within the window. (Section IV-1-E, Line TV).
- 3. Divide line #1 of this page by line #2 of this page for current AVR.
- 4. Enter AVR performance zone here. (1.30, 1.50, or 1.75). To determine correct performance zone refer to map on Appendix B.
- 5. AVR of last submittal.
- 6. Enter Adjusted AVR from the Appendix(ces) here, if applicable, otherwise enter the AVR from line 3. Adjustments to the AVR: Check all that apply and complete corresponding Appendix(ces).

Off-Peak Credits (Complete Appendix C)

Reduced Staffing (Complete Appendix D)

Non-Regulated Sites (Complete Appendix E)

Multiple Adjustment Worksheet (Complete Appendix F)





RULE 2202 - REGISTRATION FORM

YEAR:	
SITE ID:	

ETC Instructions for Completing the Weekly AVR Calculations

Determine if you wish to survey and calculate AVR solely on the peak window employees, or if you would also like to claim the optional off-peak credit as well. If all employees were surveyed to capture both the peak and off-peak credit, then separate the surveys into three stacks:

- One stack for all those employees who reported for work only in the 6:00 10:00 a.m. window (peak).
- The second stack is for those who worked at anytime both in the peak window and outside of the window that week (mixed schedule); and
- The last stack of surveys would be everyone who works strictly outside the 6:00 10:00 a.m. window (off-peak) for the five days of the survey week.
- 1. Beginning with the "peak only" surveys, total the number of responses for each mode and for each day and enter the daily total in the appropriate boxes on the Weekly Employee Survey Summary Form.
- 2. Now add the mixed schedule survey information to the same Weekly Employee Survey Summary Form for those employees who worked in the peak. The mixed schedule must be the same five days as the peak.
 - For the days they worked in the peak, tabulate their mode as usual.
 - For the days worked in the off-peak, tabulate those totals on line "OO" Off-Peak. This way you are tabulating five answers for each person.
 - Total each row going across for the Total of the week.
 - Total each column going down per day for the Daily Total.
 - The Daily Total should match the total number of employees in the window which was reported on page 5. These totals will be used for your peak AVR calculation on page 7.
- 3. You must account for all missing surveys which would be considered as "no survey response (NSR)". Be sure and enter the daily total for each day.
 - If the response rate is 60-89%, put the totals in line NSR.
 - If the response rate was 90% or higher, put the totals in line DD.
- 4. Now for the third stack of surveys in the off-peak. Go through the same process for all of those employees who worked only in the off-peak and include the mixed schedule surveys. However, this time, use the Off-Peak Weekly Employee Survey Summary Form on page 42.
 - Count the mode that the employee chose while working the days in the off-peak. Then for the days they worked outside of the off-peak (or in the window) tabulate those responses on line "OO" Peak.
 - It's important to realize that you are tabulating five answers for each person.
 - The Daily Totals for the off-peak may represent more answers than what the true off peak number is. Don't worry about this yet, it will balance out later.

Instructions for Completing the Weekly Employee/Vehicle Calculation Form (Peak) on Pages 7-8:

- 5. Transfer the weekly totals from last column in the Weekly Employee Survey Summary Form to the corresponding category in Column I of the Weekly Employee/Vehicle Calculation Form.
- Perform the operations indicated in Column II and enter the results there. For example: Total number of drive alone employee trips should be divided by 1; total number of employee trips made in "3 persons in vehicle" should be divided by 3; etc.
- 7. Add line NSR thru Z from Column 1 and enter total in line "ET". This number represents the total weekly employee trips. Add lines NSR thru W in Column II and enter total in line "TV". This number represents the total weekly vehicle trips.
- 8. Add ET + AA + BB + CC + DD + OO (if applicable) and enter result in line "EE", Column 1.
- 9. Enter the number of employees reporting within window in line "FF", multiply by 5, and enter result in line "GG". Number of employees in window (line "FF") must correspond with number given on page 5.
- 10. Be sure that line EE equals line GG.

Instructions for Completing the AVR Planning Form on Page 8:

- 11. Transfer the Total Employee Trips (ET) and Total Vehicle Trips (TV) from the Weekly Employee/Vehicle Calculation (Peak) form to the AVR Planning form, lines 1 and 2 respectively.
- 12. Divide line 1 by line 2 to calculate your AVR. Enter the results on line 3.
- 13. Transfer the totals from Off-Peak Weekly Summary Form on Page 42 and tabulate the results on the Weekly Vehicle Calculation Off-Peak on page 43. Then take the data from both the Peak Weekly Vehicle Calculation page 7 and the Off-Peak Weekly Vehicle Calculation page 43 and tabulate the adjusted AVR credit on Appendix C Page 44 and any other applicable appendices.

For specific information on how to calculate your AVR, please contact AQMD staff at (909) 396-3271.



YEAR:	

Section IV-2: Good Faith Effort Determination Elements

MARKETING STRATEGIES

Employers who have not attained the target AVR must select at least five (5) Marketing Strategies to be implemented at each site by inserting the appropriate frequency code inside the box from the following:

*Frequency Codes Table:

- D = Daily B = Bi-monthlyW = Weekly Q = Quarterly
- M = MonthlyS = Semi-annually O = Other (specify)A = Annually

Attendance at a Marketing Class, at least Annually (must submit proof of attendance)
Direct Communication by CEO, at least Annually (written)
Employer Newsletter Distributed at least Quarterly, or Rideshare Website with Notices to Employees, at least Quarterly
Employer Rideshare Events, at least Annually
Flyer/Announcements/Memo/Letter to Employees, at least Quarterly
New Hire Orientation, as needed
Rideshare Bulletin Boards/Commuter Information Kiosks/Display Racks
Rideshare Meetings/ Focus Group(s), at least Semi-Annually
Other Marketing Strategies (please specify below):



2. SUMMARY OF STRATEGIES AND ADDITIONAL REQUIREMENTS

Employers who have not attained the target AVR must select and complete the corresponding pages for at least five (5) Basic/Support and five (5) Direct Strategies from the following menu that the worksite will be implementing.

BASIC/SUPPORT STRATEGIES

Commuter Choice Program	Preferential Parking for Ridesharers
Flex Time Schedules	Rideshare Matching Services
Guaranteed Return Trip	Transit Information Center
Personalized Commute Assistance	Other
DIRECTS	STRATEGIES
Auto Services	Parking Charge/Subsidy
Bicycle Program	Points Program
Carpool Program	Prize Drawings
Compressed Work Week	Start-up Incentives
Direct Financial Awards	Telecommuting
Discounted or Free Meals	Time Off with Pay
Employee Clean Vehicle Purchases	Transit Subsidy
Gift Certificates	Vanpool Program
Off Peak Rideshare Program	Other

ADDITIONAL REQUIREMENTS

- 1	-	-	-	-
				_

Employer Clean Fleet Vehicle Purchase/Lease Program – Check this box and complete Appendix G, if applicable, or write N/A in this box (Please note that Government fleets that are subject to Rule 1191 but have 4-14 vehicles must also comply with this provision. (See ECRP Guidelines for applicability requirements).

Mobile Source Diesel PM/NOx Emission Minimization Plan – Check this box and
complete Appendix H, if applicable, or write N/A in this box (see ECRP Guidelines for
applicability requirements).



YEAR:	
ILAN.	
SITE ID:	

2a. BASIC/SUPPORT STRATEGIES

Complete the information for the corresponding basic/support strategies that were previously chosen on page 11. Do not repeat the same strategy in more than one place. Please use the appropriate Frequency Codes whenever applicable for the strategies being implemented. The Frequency Code is defined as how often the employer is awarding the benefit or strategy.

* Frequency Codes Table:

D = Daily	B = Bi-monthly
W= Weekly	Q = Quarterly
M = Monthly	S = Semi-annually
A = Annually	O = Other (specify)

Commuter Choice Program- A monthly transportation fringe benefit used exclusively for regular direct commutes by public transit or vanpools from home to work, and does not exceed the average monthly commuting cost based on a 20-day month. Employers can pay for their employees to commute by transit or vanpool, up to a limit of \$110/month and get a tax deduction for the expense, or employers can allow employees to set aside up to \$110/month of pre-tax income to pay for transit or vanpooling. This amount of an employee's salary is not subject to income tax.

<u>Flex Time Schedules</u> - The employer permits employees to adjust their work hours in order to accommodate public transit schedules or rideshare arrangements. Please check the appropriate type of flex time offered and the flexibility in minutes. (Do not use this section unless flex time is linked to your rideshare program.)

Grace Period		Shift Flexibility		15 Minutes
30 Minutes		45 Minutes		60 Minutes
Other (in minutes)]	
Does a written policy exist?	Yes	No		

<u>Guaranteed Return Trip</u> - The employer provides eligible employees with a return trip (or to the point of commute origin), when a need for the return trip arises.

Check all that apply:

	Personal Emergency Situation
[Unplanned Business-related Activities
[Planned Business-related Activities
[Other (specify)



Guaranteed Return Trip will be provided by utilizing one or more of the following transportation modes or options:

Empl	oyer Vehicle		TMA/TMO F	Provided
Supe	rvisor or Fellow Employee		Rental car	
Тахі			Other (specify)	
	Commute Assistance – The employ bol matching and personal follow-up			assistance such as transit
Check all that ap	oply:			
Orga	nize Focus Group(s) or Task Force(s))		
Coord	dinate the Formation of Carpools/Var	npools		
Assist in Identifying Park & Ride Lots				
Assist in Identifying Bicycle and Pedestrian Routes				
Assis	t in Providing Personalized Transit Ro	outes and Sc	hedule Infor	mation
Provid	de Personalized Follow-up Assistance to N	Maintain Partic	cipation in the	Commute Program
parking spaces t	arking for Ridesharers o park their vehicles. These spaces r carpool and vanpool use only.			
	Number of Preferential Parking Spa	aces		
	Minimum Number of Persons (per	vehicle) Req	uired to be E	ligible
	Minimum Number of Days or % of	Ridesharing	Required to	be Eligible
	Method of Vehicle Identification (i.	e. tags, stick	kers, license	plate No.)

	5	No.
the second	Y	
1	AQMD	i.

RULE 2202 - REGISTRATION FORM

YEAR:	
SITE ID:	

<u>Rideshare Matching Services</u> – The employer provides rideshare matching service or assistance in finding commute alternatives for all employees, at least annually.

Check all that apply:

Employer Based System	TMA/TMO System
Regional Commute Management Agency	Zip Code Lists/Maps
How and when do you match people (check all that	apply) Frequency Code*
During New Hire Orientation	
As Part of an Employer Wide Survey	
On Demand	

Transit Information Center - The employer provides a transit information center that makes available general transit information (updated at least quarterly), and/or the on-site sale of public transit passes to the worksite employees.

Do you provide on-site sale of transit passes or tokens?	Yes	No
Location of Transit Information:		

YEAR:	
SITE ID:	



<u>Other Basic/Support Strategies -</u> The employer can provide other types of basic/support strategies designed to encourage solo commuters to participate in the Employee Commute Reduction Program. If your worksite is implementing strategies not identified in this package, please provide a detailed description, identifying eligibility requirements and all information needed to implement the strategy. If additional space is needed, you may photocopy this page and include it in this submittal.




YEAR:	
SITE ID:	

2b. DIRECT STRATEGIES

Complete the information for the corresponding direct strategies that were previously chosen on page 11. Do not repeat the same strategy in more than one place. Please use the appropriate Frequency and Eligibility Codes whenever applicable for the strategies being implemented. The Frequency Code* is defined as how often the employer is awarding the benefit or strategy. The Eligibility Code** is defined as the unit of measurement used for participation eligibility.

*Frequency Codes Table:



**Eligibility Codes Table:

Unit of Measurement D = Daily participation DW= Days/Week DM = Days/Month WD = % of Working Days O = Other (specify) * * * Minimum Requirement

The Minimum Requirement***

The actual number of days or % of time the employee must participate in order to qualify.

<u>Auto Services</u> - The employer provides auto services for employees participating in the employee commute reduction program. Each employee will receive the following: *(check each element that applies)*

Services	Average Value	Frequency Code*	Eligibility Code**	Minimum Requirement***
Fuel				
Oil				
Tune-Up				
Repair Certificate				
Car Wash				
Other (specify below)				

<u>Bicycle Program</u> - The employer provides eligible employees who commute by bicycle with biking equipment, special meetings, or other bike related services.

Check each element that applies	Frequency Code*	Eligibility Code**	Minimum Requirement***
Bicycle Matching/Meetings			
Shoes/Clothing/Helmets/Locks/etc.			
Bicycle Repairs/Kits			
Discounts at Local Bike Shops			
Other (specify below)			





<u>**Carpool Program</u>** - The employer provides eligible employees with a carpool program designed to encourage the use of existing carpools or the development of new carpools.</u>

Mode	Award Amount	Frequency Code*	Eligibility Code**	Minimum Requirement***
2 person vehicle				
3 person vehicle				
4 person vehicle				
5 person vehicle				
6 person vehicle				



<u>Compressed Work Week</u> - A Compressed Work Week (CWW) schedule applies to employees who, as an alternative to completing the basic work requirement in five eight-hour workdays in one week, or ten eight-hour days in two weeks, are scheduled in a manner which reduces trips to the worksite.

	 -
Voc	
162	

No

The Compressed Work Week schedule is offered to:

All employees Eligible employees/Depts.

Please enter the number of employees for each type of CWW used:

-		Current No. Emp.	Projected No. Emp.
	3/36 Compressed Work Week		
	4/40 Compressed Work Week		
	9/80 Compressed Work Week		



<u>Direct Financial Awards</u> - The employer, or other funding source, provides eligible employees with direct cash awards for participation in the employee commute reduction program.

Mode	Award Amount	Frequency Code*	Eligibility Code**	Minimum Requirement***
2 person vehicle				
3 person vehicle				
4 person vehicle				
5 person vehicle				
6 person vehicle				
Vanpool (7 – 15)				
Bus				
Rail/plane				
Walk				
Bicycle				
Telecommuting				

Discounted/Free Meals - The employer provides eligible employees with free or discounted meals for their participation in the employee commute reduction program.

	The employer provides eligible employees free meals
	The employer provides eligible employees discounted meals

Participation in the employer's discounted/free meals program is as follows:

Average Value Per Meal	Frequency Code*	Eligibility Code**	Minimum Requirement***





Employee Clean Vehicle Purchase Program - The employer provides eligible employees incentives to purchase ULEV passenger cars or better, ULEV light-duty trucks or better, or SULEV medium-duty trucks or better.

Average Value of Incentive	Frequency Code*	Eligibility Code**	Minimum Requirement***

The program consists of:

(Check each element that applies.)

Credit Union/Bank/Financial Institution Loan Rate Discounts
Employer Direct Financial Incentives or Subsidies
Employer Sponsored Benefits
Other (specify)

<u>Gift Certificates</u> - The employer provides gift certificates to all eligible employees for participation in the employee commute reduction program.

Average Value Per Gift	Frequency Code*	Eligibility Code**	Minimum Requirement***

<u>Off-Peak Rideshare Program</u> - The employer may voluntarily expand its employee commute reduction program to include employees who commute outside of the designated peak window. Please check off all Employee Commute Reduction Strategies that your worksite will be implementing for employees who are scheduled to report to work during the off-peak period, or check the box below if all strategies offered to peak employees will also be offered to off-peak employees.



Check here if <u>all</u> strategies offered to peak employees will also be offered to off-peak employees

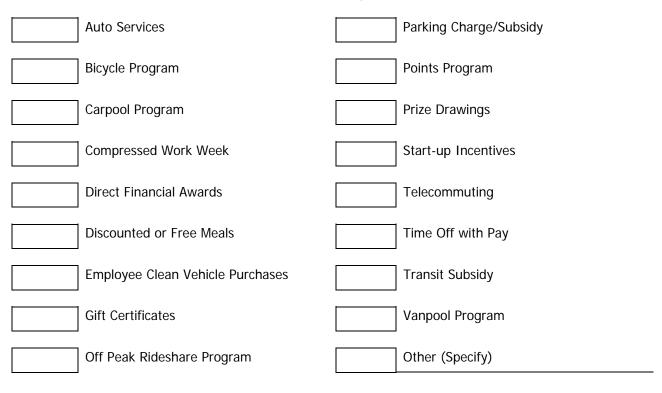
Off-Peak Basic/Support Strategies

Commuter Choice Program	Preferential Parking for Ridesharers
Flex Time Schedules	Rideshare Matching Services
Guaranteed Return Trip	Transit Information Center
Personalized Commute Assistance	Other (specify below)



Off-Peak Rideshare Program (cont.)

Off-Peak Direct Strategies



Parking Charge/Subsidy – A parking fee is charged to employees who drive alone to the worksite, and/or in exchange, a subsidy is provided to employees towards costs of alternative transportation modes.

\$

Monthly Rate

Employee Parking Charge Per Space:

The employer will subsidize the parking charge for eligible employees. Each parking space will be subsidized as follows (*check each mode that applies*):

Mode	Subsidy Per Space	Frequency Code*	Eligibility Code**	Minimum Requirement***
2 person vehicle				
3 person vehicle				
4 person vehicle				
5 person vehicle				
6 person vehicle				
Vanpool (7 – 15)				
Bus				
Rail/plane				
Walk				
Bicycle				
Telecommuting				





Parking Cash Out/Parking Management Strategies

The State's Parking Cash-Out Program, California Health & Safety Code, Section 43845, requires certain employers who provide subsidized parking for their employees to offer a cash allowance in lieu of a parking space.

The law applies to employers (public or private) who:

- employ at least 50 employees;
- have worksites in an air basin designated non-attainment for any state air quality standard;
- subsidize employee parking that they don't own;
- can calculate the out-of-pocket expense of the parking subsidies they provide; and
- can reduce the number of parking spaces without penalty in any lease agreements.

IF YOU ARE IMPLEMENTING PARKING CASH OUT, PLEASE PROVIDE THE FOLLOWING INFORMATION:

Date Parking Cash Out Program was implemented? How many parking spaces fall under the parking Cash Out State requirement?

How many employees will receive subsidies instead of the parking space? \$Amount per space: ____

Is there street parking or alternative parking close to your facility? Yes No How Far? (miles)

How is the program monitored?	On-Site Security	Card Reader	Honor System	Other

Please add pages if other details will help in explaining your site specific parking situation.

Points Program - Employees earn points for each day of participation in the employee commute reduction program. Points are redeemed for such rewards as time off, gift certificates, cash or merchandise.

Value of Point	Per # of Points	Frequency Code*	Eligibility Code**	Minimum Requirement * * *
\$				

<u>Prize Drawings</u> - The employer provides eligible employees with a chance to win prizes for participation in the employee commute reduction program.

Type of Prize	Average Value Per Prize	Number of Prizes	Frequency Code*	Eligibility Code**	Minimum Requirement * * *



RULE 2202 - REGISTRATION FORM

 YEAR:	
SITE ID:	

<u>Start Up Incentive</u> – Incentives designed to reward solo commuters for joining a carpool or vanpool, or using other alternative commute modes and is generally provided over a short period of time.

Mode	Award Amount	Duration	Frequency Code*	Eligibility Code**	Minimum Requirement***		
2 person vehicle							
3 person vehicle							
4 person vehicle							
5 person vehicle							
6 person vehicle							
Vanpool (7 – 15)							
Bus							
Rail/plane							
Walk							
Bicycle							
Telecommuting							
Is Incentive If Other, pl	offered by:	Employe	r	Other			
center for a by more th	an 50%.				a telecommuting istance to the worksite		
Telecommut	tten policy exist?	All Emplo	byees	Eligible employ	yees/Depts.		
The emplo	oyer telecommuti	ng program c	onsists of:				
(Check each	element that applies.)					
Orier	ntation / Training Se	essions					
Work	Working at Home # of Days per Week						
Working at Telecommuting Center # of Days per Week							
Other (specify)							
Please enter th	ne number of progra	am participants Current No. Empl.	Proje	ected			
Work at Ho	No. Empl.No. Empl.Work at Home						
Work at Te	lecommuting Cente	r					
Total							



<u>Time Off with Pay</u> - The employer provides eligible employees additional time off with pay for participation in the employee commute reduction program.

Participation Rate

Number of days of Participation		Time Off Earned (enter # of mins., hrs., days)	Enter Unit of Time Off Earned	<u>Units</u> : M = Minutes H = Hours
	Each day of participation			D = Days
	Per Month			
	Per Quarter:			
	Per Year:			

Maximum amount (if any) of earned time off that can be accumulated within a one-year period:

Number of minutes, hours, days

Unit	of	time	off	earned	

Units:

<u>Transit Subsidy</u> - The employer provides eligible employees a bus and/or rail subsidy for participation in the employee commute reduction program.

Mode	Award Amount	Frequency Code*	Eligibility Code**	Minimum Requirement***
Bus				
Rail				

Do you offer any other type of transit program to employees?		Yes		No
--	--	-----	--	----

If Yes, please explain:



<u>Vanpool Program</u> - The employer provides eligible employees with a vanpool program designed to encourage the use of existing vanpools or the development of new vanpools.

	Employer owned/leased Employee owned/leased Third-party owned/leased
	Total number of vans participating in program
	Employer provided insurance Employer provided fuel/maintenance
	Employer provides cash subsidies for vanpoolers Subsidies prorated based on rideshare participation level
	Ridership Charge for Employer Owned/Leased Vans: \$
	If empty seats are subsidized, how much? \$ per seat How long?
	Do you offer any other type of vanpool program to employees? Yes No
If Yes, p	please explain:



YEAR:	
SITE ID:	



<u>Other Direct Strategies -</u> The employer can provide other types of direct strategies designed to encourage solo commuters to participate in the Employee Commute Reduction Program. If your worksite is implementing strategies not identified in this package, please provide a detailed description, identifying eligibility requirements and all information needed to implement the strategy. If additional space is needed, you may photocopy this page and include it in this submittal.



YFAR

Section IV - 3 **Employee Commute Reduction Program Offset Option** 1. Enter the daily average number of employees reporting to work during the Peak Window of 6am-10am for a typical Monday through Friday period excluding those weeks which include a national holiday. This number can be obtained by dividing the number shown in Section IV-1, item E, Line ET, by 5. 2. Enter the daily average number of vehicles reporting to work during the Peak Window of 6am-10am for a typical Monday through Friday period excluding those weeks which include a national holiday. This number can be obtained by dividing the number shown in Section IV-1, item E, Line TV, by 5. 3. Subtract Line 2 from Line 1 and enter the result. This is the number of Creditable Commute Vehicle Reductions (CCVR) in the Peak Window. VOC Emission Reduction Target (ERT) Calculation NOx CO 4. Enter the Employee Emission Reduction Factors with respect to the worksite's Performance Zone. (see Table 1 in Appendix B). Check one: Zone 1 Zone 3 Zone 2 5. Multiply Line 1 times Line 4 and enter the results. 6. Enter the Emission Factors for Vehicle Trip Emission Credits. (see Table 2 in Appendix B). 7. Multiply Line 3 times Line 6 and enter the results. This is your VTEC calculated from Creditable Commute Vehicle Reductions (CCVR). 8. Subtract Line 7 from Line 5 and enter the results. This is your EMISSION REDUCTION TARGET (ERT). STOP here if this amount is zero or a negative number, you are in compliance. If this amount is a positive number, proceed to either Line 9, and/or Line 10, and/or Line 13. Vehicle Trip Emission Credits (VTEC) from Emission/Trip VOC CO NOx Reduction Sources. Indicate the lbs. of VTECs in this area Emission Reduction Sources (such as Reg XVI, Reg XIII, Area Source Credits, Tug Boat Emission Reductions, or other AQMD approved emission reduction strategies). 10. Trip Reduction Sources (such as other work-related trip reductions, VMT programs, parking cash-out, non-peak CCVR's, etc.). To determine non-peak CCVR, repeat steps 1-3 above for off-peak survey results. Divide the CCVR by 1.15. Enter adjusted CCVR _. Multiply adjusted CCVR by line 6 and enter results. here 11. Enter the sum of Lines 9 and Line 10. 12. Subtract Line 11 from Line 8 and enter the results. This is your Net EMISSION REDUCTION TARGET (ERT). STOP here if this amount is zero or a negative number, you are in compliance. If this amount is still a positive number, proceed to Line 13. Vehicle Trip Emission Credits (VTEC) from AQIP to meet VOC NOx CO the balance ERT 13. Air Quality Investment Program Option to Offset the ERT: Divide Line 12 by the corresponding Equivalent Emission Factor in Line 4. Use round numbers only. Enter results here. 14. **Multiply** the highest number on Line 13 by \$60. This is the equivalent \$ AQIP Fee to Offset your Net ERT. STOP here, you are in compliance.

APPENDIX A

SAMPLE

Average Vehicle Ridership Survey Form & Instructions

- ENGLISH VERSION
- SPANISH VERSION (Survey Form)

Survey Week:						
MO/DAY/YI			/R			
Average Vehicle Ridershi	p Survey	y Form				
Employee Information						
Name:						
				Damt /Car	4	
Employee I.D.#:				Dept./Sec		
Phone Ext.:	Home Zip (Code:		Miles to V	Vorksite (c	one way):
Signature:				Date:		
Time you Began Work	Mon	Tue	Wed	Th	Fri	
Mode	a.m.	a.m.	a.m.	a.m.	a.m.	(circle am or pm as
A. Drive Alone	p.m.	p.m.	p.m.	p.m.	p.m.	applicable)
B. Motorcycle						
C. 2 persons in vehicle						
D. 3 persons in vehicle						
E. 4 persons in vehicle						
F. 5 persons in vehicle						
G. 6 persons in vehicle						
H. 7 persons in vehicle						
I. 8 persons in vehicle						
J. 9 persons in vehicle						
K. 10 persons in vehicle						
L. 11 persons in vehicle						
M. 12 persons in vehicle						
N. 13 persons in vehicle						
O. 14 persons in vehicle						
P. 15 persons in vehicle						
Q. Bus						
R. Rail/plane						
S. Walk						

U. Zero Emission Vehicle (No Hybrids) V. Telecommute (reduction of more than 50% of trip)

T. Bicycle

W. Noncommuting

Compressed Work Week Day(s) Off (Please indicate your typical start time on the day(s) you are on a compressed work week day(s) off.)

X. 3/36 work week days off (2 days)			
Y. 4/40 work week day off (1 day)			
Z. 9/80 work week day off (1 day)			

Other Days Off (Please indicate your typical start time on the day(s) you are off.)

AA. Vacation			
BB. Sick			
CC. Regular Day Off, Jury Duty, LOA, etc.			

You should have only 5 (five) check marks, one for each day of the survey week.

Semana de la Encuest	ta:
----------------------	-----

MES/DIA/AÑO HASTA MES/DIA/AÑO

Encuesta del Viaje Semanal del Empleado

Información sobre el empleado

Nombre Completo:									
Numero de Identificación del Empleado:	ficación del								
Telefono:		Código Post Iugar donde				esde su casa olamente):	al trabajo		
Firma:					Fecha:				
Modo de	Hora que	Lunes	Martes	Miérc.	Jueves	Viernes			
Transporte	comienza a trabajar	a.m. p.m.	a.m. p.m.	a.m. p.m.	a.m. p.m.	a.m. p.m.	(marque am or pm segun corresponda)		
A. Maneja Solo (a)									
B. Motocicleta									
C. 2 personas en el v	rehiculo								
D. 3 personas en el v	rehiculo								
E. 4 personas en el v	ehiculo								
F. 5 personas en el v									
G. 6 personas en el v									
H. 7 personas en el v									
I. 8 personas en el v									
J. 9 personas en el v									
K. 10 personas en el									
L. 11 personas en el									
M. 12 personas en el									
N. 13 personas en el									
O. 14 personas en el									
P. 15 personas en el	vehiculo								
Q. Bus									
R. Tren/Avion									
S. Caminando									
T. Bicicleta									
U. Vehiculo sin emiss									
V. Telecomunicacion	(reduce 50% de la distancia)								
W. No viajo al trabajo									
Semana de trabajo	o comprimida (Por favor indic en la semana			en el dia(s) que	e usted esta lib	re		
X. 3/36 Semana con	2 dias libres			. ,					
Y. 4/40 Semana con	1 dia libre								
Z. 9/80 Semana con	1 dia libre								
	(Por favor indicar su hor	a de llegada ti	pica en el dia(s	s) que usted e	sta libre.)				
AA. Vacaciones									
BB. Enfermedad									

Deberia tener un total de 5 marcas, una por cada dia de la semana de 5 dias.

CC. Dia Libre Regular, Jury Duty, LOA, etc.



APPENDIX A – Average Vehicle Ridership Survey Form & Instructions

Employee Instructions for Completing the Average Vehicle Ridership Survey Form:

- **1. Employee Information:** Complete the Employee Information Section, including signature and date.
- 2. Time You Began Work: Indicate the time you <u>began work</u> each day of the designated survey week and circle a.m. or p.m. as applicable. Also indicate your typical start time on those days that you are scheduled to work but you are absent from work. For example, if you ride with another person, on Monday, Tuesday, Wednesday, and Thursday but you are sick on Friday, check off line "C," "2 persons in vehicle" and indicate the time you began working on each of those four days. Check off line "BB," "Sick" and indicate what would have been your typical start time on Friday.
- **3.** Please be sure you make only one check mark for each day in rows "A" thru "CC" for the week of the survey. There should be a total of only five (5) check marks on the survey form for the entire five (5) day survey week.
- 4. **Mode:** Check off line "A" if you drive to work alone in a passenger car, truck, or van. Check off line "B" if you drive to work alone in a motorcycle. Check off one row from line "C" to line "P" for each day of the week you ride in a vehicle occupied by two (2) to fifteen (15) persons. This indicates the number of persons traveling to work together for more than 50% of the total trip distance in each of the corresponding lines. Employees who work for different employers, as well as non-employed people, are included in this count as long as they are in the vehicle for more than 50% of the total trip distance.

For example, if you ride with another person, on Monday and Tuesday, check off line "C," "2 persons in vehicle" on those two days. If, however, you ride with two other persons on Wednesday and Thursday, you should check off line "D," "3 persons in vehicle," on those two days. If you ride to work with three other persons, you should check off line "E," "4 persons in vehicle," for that day. If you ride to work in a 7-pasenger van, but there are only 5 persons in the vehicle, you should check off line "F" "5 persons in vehicle". Please always use the number of persons riding in the vehicle (occupancy), not vehicle capacity.

- 5. **Bus:** Make a check mark on line "Q" for every day that you take a bus to work. You count as a bus rider if you travel to work by bus for more than 50% of the total trip distance.
- 6. **Rail/Plane:** Make a check mark on line "R" for every day that you take rail to work. You can also use this line if you commute to work by plane. You count as a rail/plane rider if you travel to work by rail or plane for more than 50% of the total trip distance.
- 7. Walk or Bicycle: Make a check mark on line "S" or "T" for every day that you report to work by walking or riding a bicycle respectively. You count as a walker/biker if you walk/bike to work for more than 50% of the total trip distance.
- 8. Zero Emission Vehicle: Make a check mark on line "U" for every day that you commute to work in a zero emission vehicle (excluding Hybrid Vehicles). Do not check any other rows for that day. If you carpool in a zero emission vehicle, please check off line "U" on that/those day(s).
- **9. Telecommute:** Make a check mark on the day you telecommute. Telecommuting is defined as working at home, or at a telecommuting center during the entire day. Make a check mark on line "V" if you work at home, or if your commute to a telecommuting center results in a reduction of more than 50% or your commute distance between your home and your worksite.



APPENDIX A – Average Vehicle Ridership Survey Form & Instructions

- 10. Noncommuting: Make a check mark on line "W" to indicate the days you are either outside the SCAQMD jurisdiction (all of Orange County and the non-desert portions of Los Angeles, San Bernardino, and Riverside counties) to complete work assignments, or you generate no vehicle trips associated with <u>arriving at the worksite</u> (e.g., hospital employees, fire fighters, airline employees, etc.)
- 11. Compressed Work Week Day(s) Off: Make a check mark on line "X" or "Y" or "Z" to indicate your compressed work week day off. Check this only if you were off during the survey week. Please include your typical start time on the day(s) you are on a compressed work week day(s) off.

3/36- work 3 days/12 hours each day; 2 days off 4/40- work 4 days/10 hours each day; 1 day off 9/80- work 9 days/80 hours; 1 day off in a 2 week period

- 12. Other Days Off: During the week of the survey, if you are on vacation, check "AA" for those days; if you are sick, check "BB" for those days. Please include your typical start time on the day(s) you were off. Check "CC" if you are absent from work for any of the following reasons (other than vacation or sick):
 - 1. Jury duty
 - 2. Military duty
 - 3. Not scheduled to work on that day (other than compressed work day off)
 - 4. Maternity Leave
 - 5. Bereavement Leave
 - 6. Long term Medical/Disability Leave (LOA)

If you have any questions about how to properly complete the survey form, contact your designated Employee Transportation Coordinator ______ at _____.

APPENDIX B

Supplemental Worksheets & Tables





APPENDIX B - SUPPLEMENTAL WORKSHEETS & TABLES

TABLE 1 Employee Emission Reduction Factors

Emission Year	VOC	NOx	СО
2008	2.35	2.85	28.67
2009	2.12	2.57	26.06
2010	1.90	2.33	23.67
2011	1.74	2.12	21.80
2012	1.59	1.93	19.99
2013	1.46	1.75	18.34
2014	1.36	1.60	16.93

Performance Zone 1 (1.75 AVR) (pounds per year per employee)

Performance Zone 2 (1.50 AVR) (pounds per vear per employee)

Emission Year	VOC	NOx	СО
2008	1.83	2.22	22.30
2009	1.65	2.00	20.27
2010	1.48	1.81	18.41
2011	1.35	1.65	16.95
2012	1.24	1.50	15.55
2013	1.14	1.36	14.27
2014	1.05	1.25	13.17

Performance Zone 3 (1.30 AVR) (pounds per year per employee)

Emission Year	VOC	NOx	СО
2008	1.26	1.54	15.44
2009	1.14	1.39	14.03
2010	1.02	1.25	12.75
2011	0.94	1.14	11.74
2012	0.86	1.04	10.76
2013	0.79	0.94	9.88
2014	0.73	0.86	9.12



APPENDIX B - SUPPLEMENTAL WORKSHEETS & TABLES

TABLE 2Emission Factorsfor Vehicle Trip Emission Credit (VTEC)

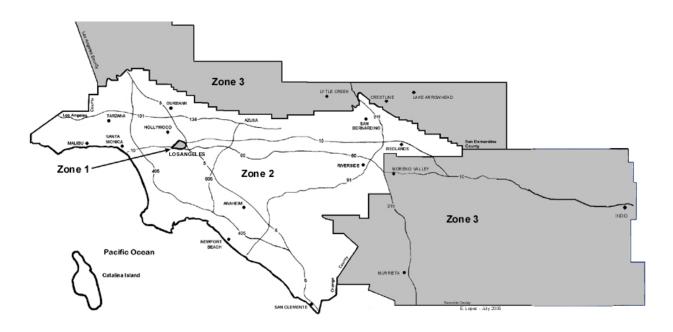
(pounds per year per daily commute vehicle)

Emission Year	VOC	NOx	СО
2008	5.48	6.65	66.89
2009	4.94	6.01	60.82
2010	4.44	5.43	55.23
2011	4.06	4.94	50.86
2012	3.72	4.50	46.65
2013	3.42	4.09	42.80
2014	3.16	3.74	39.51



RULE 2202 - REGISTRATION FORM

APPENDIX B – SUPPLEMENTAL WORKSHEETS & TABLES



PERFORMANCE ZONES

- A worksite's Performance Zone depends on its location.
- District's Source/Receptor Areas are shown in Attachment 3 of Rule 701 - Air Pollution Emergency Contingency Actions.
- **Zone 1** is the Central City Area of Downtown Los Angeles within the AQMD's Source/Receptor Area 1.
- **Zone 2** corresponds to the AQMD's Source/Receptor Areas 2 through 12, 16 through 23, and 32 through 35, excluding the Zone 1 Central City Area.
- **Zone 3** corresponds to the AQMD's Source/Receptor Areas 13, 15, 24 through 31, and 36 through 38.





Introduction

The purpose of the Supplemental Worksheets is to assist the preparer in determining their CCVR (Creditable Commute Vehicle Reduction) Credits or VTEC (Vehicle Trip Emission Credits).

The use of the Worksheets is optional and is not required to be submitted with the Compliance Forms. However, the Worksheets and/or other supporting records must be kept at the worksite and be made available upon request to the AQMD or its representatives.

The employer may calculate their CCVR using any of the following:

- a. AQMD approved survey;
- b. Weighted average of the most immediate past three years of AVR data using the <u>current</u> year employee numbers (this option cannot be used in the ECRP Offset); or
- c. 1.1 AVR default using the <u>current</u> year employee numbers (this option cannot be used in the ECRP Offset); or
- d. Other AQMD approved method.

Notes:

- 1. The AQMD approved survey can be found in Appendix A.
- 2. Other AQMD approved methods <u>must</u> be approved in writing prior to submittal of the Compliance Forms.



SUPPLEMENTAL WORKSHEETS AQMD Approved Survey

By using the AQMD approved survey results, the peak CCVR is determined by the daily average of commute vehicle reductions based on the AVR.

Step 1: Enter in the table below the weekly employee trips from the survey data. Do the same for the weekly vehicle trips.

	Weekly Total Employee Trips (Line ET of Form IV-1)	Weekly Total Vehicle Trips (Line TV of Form IV-1)	
ET			TV

Step 2: Using the table below, subtract the Weekly Total Vehicle Trips (TV) from the Weekly Total Employee Trips (ET) and divide the result by 5 to obtain the daily amount of creditable commute vehicle reductions (CCVR). **[ET-TV]** \div **5 = CCVR**

ET	
TV	
[ET – TV] ÷ 5 = CCVR	

Step 3: Enter this number (CCVR) on line 2, Section III of the compliance forms, or alternatively, line 3, Section IV-3 of the compliance forms.



SUPPLEMENTAL WORKSHEETS Weighted Average

The weighted average is determined by using the survey data of the most immediate past three years. <u>Do not</u> use the arithmetic average of AVR. The weighted average CCVR is determined as follows:

<u>Step 1</u>

Enter in the table below the survey data of the weekly employee trips from the last three years and add. Do the same for the weekly vehicle trips.

		Weekly employee trips (line ET of form IV-1)		Weekly vehicle trips (line TV of form IV-1)
Year 1	ET ₁		TV ₁	
Year 2	ET ₂		TV ₂	
Year 3	ET ₃		TV ₃	
Total	ETτ		TV _T	

<u>Step 2</u>

Using the calculated totals from Step 1, divide the total of column ET by the total of column TV.

ΕΤ _Τ	
TV _τ	
ET _T ÷ TV _T = AVR _{Weighted}	

The result is AVR_{Weighted}.

Continue on to Step 3.



<u>Step 3</u>

Using the AVR_{Weighted} calculated in Step 2, divide the current daily employee ($E_{Current}$) by the AVR_{Weighted}. This will result in the current daily vehicle trips (TV_{Current}).

E _{Current}	
AVR _{Weighted}	
E _{Current} ÷ AVR _{Weighted} =	
TV _{Current}	

The current daily employee number (Ecurrent) may be established through payroll records in determining the number of employee reporting to work in the peak window.

<u>Step 4</u>

Calculate the CCVR using the information from Step 3 by subtracting the current daily vehicle trips (TV_{current}) from the current daily employee (E_{current}).

E _{Current}	
TV _{Current}	
E _{Current} – TV _{Current} =	
CCVR	

This is the CCVR based on the weighted average of three years data.

<u>Step 5</u>

Enter this number on line 2, Section III of the Compliance Forms.



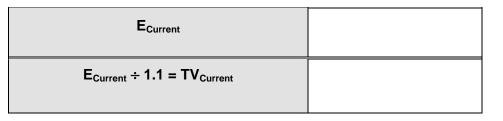
SUPPLEMENTAL WORKSHEETS Default AVR

<u>Step 1</u>

Determine the current daily employee number (Ecurrent). This is the number of employees reporting to work in the peak window. Enter this number in table below.

<u>Step 2</u>

Divide the current daily employee number (Ecurrent) by 1.1 and calculate the current daily vehicle trips (TV_{Current}).



The current daily employee number (E_{Current}) may be established through payroll records in determining the number of employee reporting to work in the peak window

<u>Step 3</u>

Calculate the CCVR using the information from Step 2 by subtracting the current daily vehicle trips (TV_{current}) from the current daily employee (E_{current}).

E _{Current}	
TV _{Current}	
E _{Current} – TV _{Current} =	
CCVR	

This is the CCVR based on the default average vehicle ridership.

<u>Step 4</u>

Enter this number on line 2, Section III of the Compliance Forms.

APPENDIX C

AVR Adjustment Off-Peak Credits

- Off Peak AVR Summary Form
- AVR Adjustment Off Peak Credits Calculation Form



SITE ID:

Weekly Employee Survey Summary Form (Off Peak) See Instructions on Page 9.

Summarize the commute modes of employees reporting to work outside the designated 6-10 a.m., Monday-Friday window

Days of the week:

If different than Monday through Friday, identify the 5 consecutive days above

Mode	MON	TUE	WED	TH	FRI	Total
NSR. No Survey Response (60-89%)						
NSE. Surveys with Errors						
A. Drive Alone						
B. Motorcycle						
C. 2 persons in vehicle						
D. 3 persons in vehicle						
E. 4 persons in vehicle						
F. 5 persons in vehicle						
G. 6 persons in vehicle						
H. 7 persons in vehicle						
I. 8 persons in vehicle						
J. 9 persons in vehicle						
K. 10 persons in vehicle						
L. 11 persons in vehicle						
M. 12 persons in vehicle						
N. 13 persons in vehicle						
O. 14 persons in vehicle						
P. 15 persons in vehicle						
Q. Bus						
R. Rail/plane						
S. Walk						
T. Bicycle						
U. Zero Emission Vehicle (no Hybrids)						
V. Telecommute						
W. Noncommuting						
Compressed Work Week Day(s) Of	f					
X. 3/36 work week						
Y. 4/40 work week						
Z. 9/80 work week						
Other Days Off						
AA. Vacation						
BB. Sick						
CC. Regular Day Off, Jury Duty, LOA, etc.						
DD. NSR (90% or higher response)						
OO. Peak Trips (Mixed Schedule)						
DAILY TOTALS						



APPENDIX C - AVR ADJUSTMENT OFF-PEAK CREDITS

SITE ID:

Column II

Weekly Vehicles Trips

Weekly Employee/Vehicle Calculation (Off Peak) continued

Weekly Employee Trips

Mode	Column I
NSR. No Survey Responses (if 60%-89%)	
NSE. Surveys with Errors	
A. Drive Alone	
B. Motorcycle	
C. 2 persons in vehicle	
D. 3 persons in vehicle	
E. 4 persons in vehicle	
F. 5 persons in vehicle	
G. 6 persons in vehicle	
H. 7 persons in vehicle	
I. 8 persons in vehicle	
J. 9 persons in vehicle	
K. 10 persons in vehicle	
L. 11 persons in vehicle	
M. 12 persons in vehicle	
N. 13 persons in vehicle	
O. 14 persons in vehicle	
P. 15 persons in vehicle	
Q. Bus	
R. Rail/plane	
S. Walk	
T. Bicycle	
U. Zero Emission Vehicle (no Hybrids)	
V. Telecommute	
W. Noncommuting	

-	
NSR. divided by 1	
NSE. divided by 1	
A. divided by 1	
B. divided by 1	
C. divided by 2	
D. divided by 3	
E. divided by 4	
F. divided by 5	
G. divided by 6	
H. divided by 7	
I. divided by 8	
J. divided by 9	
K. divided by 10	
L. divided by 11	
M. divided by 12	
N. divided by 13	
O. divided by 14	
P. divided by 15	
Q. Bus	0
R. Rail/plane	0
S. Walk	0
T. Bicycle	0
U. Zero Emission Vehicle (no Hybrids)	0
V. Telecommute	0
W. Noncommuting	0

Compressed Work Week Day (s) Off

X. 3/36 work week	
Y. 4/40 work week	
Z. 9/80 work week	

Other Days Off

AA. Vacation	
BB. Sick	
CC. Regular Day Off, Jury Duty, LOA, etc.	
*DD. NSR (90% or higher)	
**OO. Peak Trips (Mixed Schedule)	
EE. Total (ET+AA+BB+CC+DD+OO)	
***OO. Off-Peak	
Add Lines **00 Peak and ***00 Off-	
Peak	
Subtract Line above from Line EE	
Divide Line above by 5. This is the total	
number of employees in the Off-Peak	
* * * *	

TV. Total Vehicles (NSR through P)

*DD. No Survey Response for employers that have achieved a 90% or higher survey response rate.

**OO. Peak: See Section IV-1, G - ETC Instructions, on page 9.

***00. Off-Peak: Enter the number from line 00. Off-Peak Trips of the Weekly Employee/Vehicle Calculation (Peak), found on page 7. See Section IV-1, G - ETC Instructions, on page 9.

****The total number of employees in the Off-Peak in this box should match the number reported on Section IV-1, on page 5, item B (Total Number of Employees Reporting to Work during the Off-Peak Period).



SITE ID:

APPENDIX C: AVR ADJUSTMENT OFF-PEAK CREDITS

Employers may receive additional credits from employee trip reductions that occur outside of the peak window. This credit may be calculated as follows:

$$AVR = \frac{E}{V - [CCVR \div 2.3]}$$

Where:

E = Total number of weekly window employees in the peak window.
 V = Total number of weekly window vehicle trips in the peak window.
 CCVR= Weekly Creditable Commute Vehicle Reductions that occur outside of the peak window.
 2.3 = Discount factor.

1.	Enter E - total number of weekly window employee trips in the peak window. (This number is found in Section IV-1, item E, Line ET, on page 7).	
2.	Enter V - total number of weekly window vehicle trips in the peak window. (This number is found in Section IV-1, item E, Line TV, on page 7).	
3.	Enter total number of weekly window employee trips [*] in the off-peak window. (This number is found in Appendix C, Line ET, on page 43).	
4.	Enter total number of weekly window vehicle trips in the off-peak window. (This number is found in Appendix C, Line TV, on page 43).	
5.	Subtract Line 4 from Line 3, and enter the result here.	
6.	Divide Line 5 by 2.3 discount factor, and enter the result here.	
7.	Subtract Line 6 from Line 2.	
8.	Divide Line 1 by Line 7. This is the adjusted AVR for your worksite. Transfer this number to Section IV-1, Line 6 of the AVR Planning Form, on page 8.	

* This number may be calculated by surveying the off-peak employees using the same AVR survey forms found in Appendix A.

APPENDIX D

AVR Adjustment Reduced Staffing



APPENDIX D: AVR ADJUSTMENT REDUCED STAFFING

Employers may receive additional trip reduction credits from reduced staffing that occur during events such as school recesses/breaks, inventory, or temporary facility closures. This credit is not allowed for staff reductions resulting from actions such as layoffs, relocations, transfers, facility closures or temporary closures that are part of regularly scheduled facility vacations.

Reduced Staffing Survey Week: First day of survey_____ Last day of survey_____

Survey Response Rate: ____

$$AVR = \frac{En \ x \ T}{[Vn \ x \ Tn] + [Vr \ x \ Tr \ x \ 1.15]}$$

Where:

En = Total number of weekly window employee trips during the normal operating schedule.

T = Total number of annual operating workdays for the worksite; = Tn + Tr

Vn = Total number of weekly window vehicle trips during the normal operating schedule (Section IV-1, Line TV, on page 7).

Tn = Total number of normal operating days for the worksite.

Vr = Total number of weekly window vehicle trip that occur during the reduced staffing schedule.

Tr = Total number of days during the reduced staffing schedule.

1. Enter En - total number of weekly window employee trips during the normal operating schedule. (This number is found in Section IV-1, item E, Line ET, on page 7)	
2. Enter Tn - total number of normal operating days for the worksite.	
3. Enter Tr - total number of days during the reduced staffing schedule.	
4. Add Line 2 plus Line 3. Enter the result here.	
5. Multiply Line 1 by Line 4. Enter the result here.	
 Enter Vn - total number of weekly window vehicle trips during the normal operating schedule. (This number is found in Section IV-1, item E, Line TV, on page 7.) 	
7. Enter Vr - total number of weekly window vehicle trips that occur during the reduced staffing schedule.	
8. Multiply Line 2 by Line 6. Enter the result here.	
9. Multiply Line 3 by Line 7 by 1.15. Enter the result here.	
10 Add Line 8 plus Line 9. Enter the result here.	
11 Divide Line 5 by Line 10. Enter the result here. Transfer this number to Section IV-1, Line 6 of the AVR Planning Form, on page 8.	

APPENDIX E

AVR Adjustment Non-Regulated Sites



SITE ID:

APPENDIX E: AVR ADJUSTMENT NON REGULATED SITES

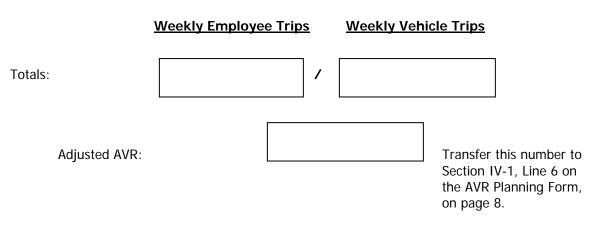
Page: of

Provide all information as requested, for each regulated and non-regulated worksite. Please note that employers may voluntarily include worksites with less than 250 employees, and/or employees of other businesses located at the worksite, not subject to the Rule. Employers who choose to voluntarily include non-regulated employees shall refer to Section II-D of the Employee Commute Reduction Program Guidelines.

Photocopy this page as needed.

Site ID # (if available)	Total Employees	Window Employees	Weekly Employee Trips	Weekly Vehicle Trips	Current AVR	Target AVR

Adjusted AVR:



APPENDIX F

Multiple AVR Adjustments



SITE ID:

APPENDIX F: AVR ADJUSTMENT Multiple AVR Adjustments

Employers may combine the additional credits from Off-Peak Credits, Reduced Staffing, and Non-Regulated Sites.

- One credit adjustment must be completed before going on to the next.
- You may start the Multiple AVR Adjustment at steps A, B, or C.
- All survey data must be *weekly* employee and *weekly* vehicle trip survey numbers, not daily.

Mu	Iltiple AVR adjustments should be calculated in the following sequence:	
Α.	Reduced Staffing Credit (Complete if applicable)	
1.	Calculate the AVR for the Reduced Staffing credit and enter the resulting AVR	
2.	Enter the number of Weekly Employees used in the Reduced Staffing credit calculation.	
3.	Divide the AVR in Line 1 by the Weekly Employees in Line 2 and enter the result here. This is the new adjusted Vehicle-Trips.	
	If you have no Off-Peak Credits skip to Line 7.	
В.	Off-Peak Credits . (If you do not have Reduced Staffing Credit from above start with Line 6.)	
4.	Enter the adjusted Vehicle Trips from Line 3 above in Appendix C Off-Peak Credit, Line 2.	
5.	Continue to calculate the Off-Peak Credits.	
6.	Enter the resulting number from Line 7 of the Off-Peak Credit calculation.	
	This is the new Vehicle Trips from your adjustments.	
C.	Non-Regulated Worksites	
7.	Use the new Vehicle Trips from Line 6 above (or Line 3 if no Off-Peak Credits) as the Weekly Vehicle Trips for the primary worksite in Appendix E - Non-Regulated Sites adjustment calculation.	
8.	Complete the calculation for the Non-Regulated Sites.	
9.	Enter your adjusted AVR here and on Line 6 in Section IV-1, AVR Planning Form, on page 8.	

APPENDIX G

Employer Clean Fleet Vehicle Purchase/Lease Program



RULE 2202 - REGISTRATION FORM APPENDIX G - EMPLOYER CLEAN FLEET VEHICLE PURCHASE / LEASE PROGRAM

YEAR:
SITE ID:

APPENDIX G: Employer Clean Fleet Vehicles Purchase/Lease Survey Form

Rule 2202 Employee Commute Reduction Guidelines Section II-F(4) requires employers who have not attained the target AVR and who are purchasing, or leasing, passenger cars or light-duty or medium-duty trucks owned, or leased by the employer, to acquire Ultra Low Emission Vehicles (ULEV) passenger cars or light-duty trucks or better, or Super Ultra Low Emission Vehicles (SULEV) medium-duty trucks or better, as long as they have four (4) or more vehicles for company operations in the AQMD jurisdiction. To meet this requirement, please complete the information below.

Section I – Existing Fleet Information

Are you replacing any vehicles or increasing your fleet during your program compliance year?

Yes _____ No ____ Don't Know ____

If No, STOP here.

If Yes, please provide the information below:

How many fleet vehicles does your worksite have on-site?	How many vehicles are being added?
Passenger Cars	Passenger Cars
Light Duty Trucks	Light Duty Trucks
Medium Duty Trucks	Medium Duty Trucks
What is the disposition of the replaced vehicle(s)?	How many vehicles are being replaced?
Scrapped	Light Duty Trucks
Transferred to Another Location Outside AQMD	Medium Duty Trucks
Transferred to Another Location Within AQMD	
End of Lease	
Other (Please Explain Below)	

If you Don't Know, please complete and submit Section II of this Appendix for review by AQMD <u>prior</u> to purchasing or leasing the new vehicles. The new vehicles must meet either the ULEV or SULEV Standards specified in Rule 2202 ECRP Guidelines, Section II-F(4). This also applies if you know that you are replacing/increasing your fleet during your program compliance year, but you don't know at the time of submittal the type of vehicles to be purchased/leased.

SIGNATURE OF HIGHEST RANKING OFFICIAL OR INDIVIDUAL RESPONSIBLE FOR ALLOCATING PROGRAM RESOURCES:

______DATE: ______



YEAR: SITE ID:

PRINT NAME:

TITLE: Section II – Vehicles to be Replaced or Purchased/Leased

Beginning January 1, 2005, fleet operators of 4 or more vehicles shall procure ULEV or SULEV vehicles when adding or replacing vehicles to their vehicle fleet. For additional information, please refer to Employee Commute Reduction Program Guidelines.

To verify if the vehicles being purchased meet the required ULEV or SULEV Certification Standards, visit the California Air Resources Board (ARB) website at: www.arb.ca.gov/msprog/ccvl/ccvl.htm or www.arb.ca.gov/msprog/onroad/cert/cert.php, or directly call the ARB at (800) 242-4450.

General Information

Employer Name:_____

Contact Name:______Title:______

Telephone:

Email:

Please list the vehicles being purchased or leased: (Use additional sheets if necessary.)

Vehicles Being Purchased/Leased

VEHICLE MANUFACTURER	FUEL TYPE*	ENGINE FAMILY**	Vehicle Model	Model Year

Vehicle Replaced (if applicable)

VEHICLE MANUFACTURER	FUEL TYPE*	ENGINE FAMILY**	Vehicle Model	Model Year

*DED = Dedicated/Dual Fuel

EV = Electric Vehicle

FF = Flexible Fuel CNG = Compressed Natural Gas HYB = Hybrid

Gas = Gasoline

N/A = Not Applicable

** Engine Family name is an 11 or 12 character alphanumeric identifier located on every engine via a durable label (for example, 3NVXL0365AFA). Occasionally, a character might be a period (such as 3SZXL03.1YNB).

APPENDIX H

Mobile Source Diesel PM/NO_x Emission Minimization Plan



RULE 2202 - REGISTRATION FORM APPENDIX H – MOBILE SOURCE DIESEL PM/NO_x EMISSION MINIMIZATION PLAN

YEAR: SITE ID:

APPENDIX H: Mobile Source Diesel PM/NO_x Emission Minimization Plan

Rule 2202 Employee Commute Reduction Guidelines Section II-F(5) requires the submittal of a mobile source diesel PM/NO_x emission minimization plan. To meet this requirement, complete the information below and the attached equipment inventory. These forms must be submitted every (3) three years on your established Employee Commute Reduction Program (ECRP) due date. A copy of this form must be maintained at the worksite.

Section I - General Information

Employer Name:_____

Contact Name: ______Title: ______Title: ______

Telephone: ______Email: ______Email: ______

Section II - 1,000 or More Window Employees

As of THE DATE of this submittal, this worksite has 1000 or more window employees. The total number of window employees at this worksite is _____

If this box is checked complete section III.

Section III – On-Site Diesel Equipment Audit

·	This worksite	does not	operate a	iny mobile	diesel eq	uipment a	t this location.
---	---------------	----------	-----------	------------	-----------	-----------	------------------

□ This worksite generates emissions from on-site, mobile diesel engines. A diesel engine equipment audit has been completed and is attached. Note: AQMD staff will review the audit information and may require the implementation of diesel PM/NO_x reduction strategies that are found technically feasible and meets the cost schedule provided on the reverse side of this form.

□ This worksite has previously submitted a Mobile Source Diesel Emission Minimization Plan. Date:____

SIGNATURE OF HIGHEST RANKING OFFICIAL OR INDIVIDUAL RESPONSIBLE FOR ALLOCATING PROGRAM RESOURCES:

		_DATE:	/	/
Print Name:	_Title:			



RULE 2202 - REGISTRATION FORM APPENDIX H – MOBILE SOURCE DIESEL PM/NO_x **EMISSION MINIMIZATION PLAN**

YEAR: SITE ID:

Diesel Emissions Minimization Plan
Cost Schedule

Number of	Maximum
Employees	Cost
1,000-1,499	\$9,000
1,500-1,999	\$13,400
2,000-2,499	\$17,900
2,500-2,999	\$22,400
3,000-3,499	\$26,900
3,500-3,999	\$31,400
4,000-4,499	\$35,800
4,500-4,999	\$40,300
5,000-5,499	\$44,800
5,500-5,999	\$49,300
6,000-6,499	\$53,800
6,500-6,999	\$58,200
7,000-7,499	\$62,700
7,500-7,999	\$67,200
8,000-8,499	\$71,700
8,500-8,999	\$76,200
9,000-9,499	\$80,700
9,500-9,999	\$85,100
10,000 and up	\$89,600



APPENDIX H - MOBILE SOURCE DIESEL PM/NO_x Emission Minimization Plan

Date

Rule 2202 Diesel Emissions Minimization Plan

Facility ID#

Facility Name

Equipment Inventory (*Off-Road equipment only)

	Number of						Engine		Fuel Use (gal/yr)	Pollution Control Equipment (Y or N)		
	Vehicles/ Engines	Vehicle Make/Model	Equipment Type	Engine Manufacturer	**Engine Family Name	Model Year	Rating (bhp)	Fuel Type		PM Traps	Oxy Catalyst	Other
1												
2												
3												
4												
5												
6												
7												
8												
9												
10												

*See instructions on next page under Equipment Type

**Engine Family Name is an 11 or 12 character alphanumeric identifier located on every engine via a durable label (for example, 3NVXL0365AFA). Occasionally, a character might be a period (such as 3SZXL03.1YNB).

1



YEAR: SITE ID:

Instructions

Rule 2202 Diesel Emissions Minimization Plan Equipment Inventory

(This applies to Off-Road equipment only)

Number of Vehicles. Complete all information for diesel-powered vehicles that operate at the facility, or provide service to multi-site facilities. This could include fork lifts, man lifts, riding lawnmowers, tractors, service vehicles, etc. Information on identical engines may be aggregated for each type of vehicle.

Vehicle Make and Model. For diesel-powered vehicles, list the vehicle manufacturer (e.g., Ford, Caterpillar) and the model (e.g., Dodge Ram).

Equipment Type. State the type of diesel powered equipment not licensed by the DMV to be used on public roadways (e.g. Tractor, Fork Lift, Man Lift, Riding Lawnmowers, etc.).

Engine Manufacturer. State the engine manufacturer (e.g., Cummins).

Engine Family Name. Engine Family Name is an 11 or 12 character alphanumeric identifier located on every engine via a durable label (for example, 3NVXL0365AFA). Occasionally, a character might be a period (such as 3SZXL03.1YNB).

Model Year. List the model year of the <u>engine</u>. If the vehicle's original engine has been replaced, give the model year of the new engine.

Engine Rating (bhp). List the engine's brake horsepower.

Fuel Type. State the type of fuel that is used in the engine (e.g., #2 diesel, ultra-low sulfur diesel, diesel emulsion, biodiesel, etc.).

Fuel Use. Estimate the annual fuel use (gallons per year) from annual vehicle mileage or from fuel meters, engine hour gauge or fuel records.

Air Pollution Control Equipment. Indicate "Yes" or "No" if the engine is equipped with either a particulate trap or an oxidation catalyst. If the engine utilizes emission control technologies, other than particulate traps or oxidation catalysts, provide a brief description of the control technology in the "Other" box. Examples include fuel additives and advanced emission control technologies, such as NOx catalysts.

APPENDIX I

Rule 2202 Implementation Support Resources



SITE ID

APPENDIX I – Rule 2202 Support Resources

All documents are available for download by accessing our website at http://www.aqmd.gov/trans. If Internet access is unavailable, you may request the paper version be sent to you by calling the Transportation Programs Hotline at (909) 396-3271.

Rule 2202 – On-Road Moto	r Vehicle Mitigation Options

- Rule 308 On-Road Motor Vehicle Mitigation Options Fees
- Rule 311 Air Quality Investment Program (AQIP) Fees
 - Rule 313 Authority to Adjust Fees and Due Dates

_____Rule 2202 – Technical Assistance Staff

Rule 2202 – Employee Commute Reduction Program Training Schedule

____Rule 2202 – Exemption Request Form

____Rule 2202 – List of Holidays

Transportation Management Associations and Organizations

Mobile Source Emission Reduction Credits (MSERCs) - Vendors

____Rule 2202 - Employee Commute Reduction Program – Compliance Forms

_____Rule 2202 – Implementation Guidelines

Rule 2202 – Employee Commute Reduction Program Guidelines

- Rule 2202 Employee Commute Reduction Program Technical Evaluation Overview
- Rule 2202 Employee Commute Reduction Program Confused About Compliance?

Information on California's Parking Cash-Out Program



YEAR:

SITE ID

USEFUL PHONE NUMBERS:

- Transportation Programs Hotline: (909) 396-3271
- Transportation Programs Fee Line:
- Transportation ETC Training Line:
- Transportation Plan Evaluators: (909) 396-3271
- Transportation Programs Fax: (909) 396-3306

INTERNET:

AQMD's Transportation Programs Website:

http://www.aqmd.gov/trans

ARB's Certified Vehicle List Website:

http://www.arb.ca.gov/msprog/ccvl/ccvl.htm

ARB's On-Road New Vehicle & Engine Certification Program:

http://www.arb.ca.gov/msprog/onroad/cert/cert.php

(909) 396-FEES (3337)

(909) 396-2777

AQMD's Programs Phone Numbers:

http://www.aqmd.gov/phone/imp_phone_numbers.html

AQMD's Technology Advancement Programs Lead Staff Website:

http://www.aqmd.gov/tao/lead_staff_contacts.html

AQMD's Publications and Videos Website:

http://www.aqmd.gov/pubinfo/webpubs.htm