Bay Area Air Quality Management District 939 Ellis Street San Francisco, CA 94109

Staff Report

Proposed New

Regulation 6: Particulate Matter, Rule 3: Wood-burning Devices

Amendments to

Regulation 1: General Provisions and Definitions, and Regulation 5: Open Burning

June 4, 2008

Prepared by:

Eric Pop Air Quality Specialist Compliance and Enforcement Division

Reviewed by:

Janet Glasgow Air Quality Program Manager

Adan Schwartz Senior Assistant Counsel

Table of Contents

I.	EX	XECUTIVE SUMMARY	1
II.	BA	ACKGROUND	2
	А. В.	Introduction Emissions Inventory	
	Б. С. D.	Available Control Technology Regulatory Framework	7
III.		EGULATORY PROPOSAL	
IV.	EN	MISSION REDUCTIONS	17
v.	EC	CONOMIC IMPACTS	20
	Α.	Labeling Requirement	
	B.	Curtailment	
	C. D.	New Installations of Cleaner Burning Devices District Staff Impacts	
	D. E.	Incremental Costs	
	F.	Socioeconomic Impacts	
VI.	EN	NVIRONMENTAL IMPACTS	
VIII	. RI	EGULATORY IMPACTS	23
IX.	RU	ULE DEVELOPMENT PROCESS	
X.	C	ONCLUSION	
XI.	RI	EFERENCES	27

APPENDICES

Appendix A. Peer-Reviewed Health Studies	
Appendix B. List of EPA Certified and Exempt Devices	
Appendix C. Response to Comments on Draft Rule	
Appendix D. Socioeconomic Impact Analysis	
Appendix E. CEQA Draft EIR	
Appendix F. District Monitor Sites for 2007	
Appendix G. December 2007 Workshop Comment Summary	

I. EXECUTIVE SUMMARY

The Bay Area Air Quality Management District (Air District) is proposing a new rule, Regulation 6: Particulate Matter, Rule 3: Wood-burning Devices. The purpose of the rule is to limit emissions of particulate matter (PM) and visible emissions from woodburning devices as part of an overall wood smoke reduction program within the jurisdiction of the Air District. In addition, the Air District is proposing minor changes in current Regulation 1: General Provisions and Definitions and Regulation 5: Open burning, which are discussed later in this report.

It is the responsibility of the BAAQMD to ensure that state and federal ambient air quality standards are achieved and maintained in its geographical jurisdiction. Healthbased air quality standards have been established by California and the federal government for the following criteria air pollutants: ozone, carbon monoxide (CO), nitrogen dioxide (NO₂), particulate matter less than 10 microns in diameter (PM₁₀), particulate matter less than 2.5 microns in diameter (PM_{2.5}), sulfur dioxide (SO₂) and lead. The National Ambient Air Quality Standards (NAAQS) were established to protect sensitive receptors with a margin of safety from adverse health impacts due to exposure to air pollution. The California standards are more stringent than the federal standards, and in the cases of PM₁₀ and SO₂, far more stringent. California has also established standards for sulfate, visibility, hydrogen sulfide, and vinyl chloride.

During recent winters, the Bay Area Air Basin exceeded the 24-hour $PM_{2.5}$ NAAQS an average of 17 days. Air District staff anticipates a non-attainment designation for this newly lowered standard. The emission limitations in this proposed rule are intended to address this expected non-attainment status and reduce the adverse public health impacts of PM in the Bay Area. PM is of concern because it can enter nasal passages and the lungs and cause serious health effects such as aggravated asthma, nose and throat irritation, bronchitis, lung damage, and premature death. People with respiratory illnesses, children and the elderly are more sensitive to the effects of PM, but it can affect everyone.

The Bay Area experiences its highest PM concentrations in the winter, especially during the evening and night time hours. Wood-burning is the single greatest source contributing to the PM concentrations, based on an analysis of chemical composition of sampled airborne PM combined with emission inventory data. Emission calculations indicate wood smoke contributes only about 10 percent of total PM emissions on an annual basis, but approximately 33 percent of total wintertime $PM_{2.5}$. Reductions in wood smoke emissions will be necessary to achieve clean air on a district-wide basis. Staff estimated the expected emission reduction of $PM_{2.5}$ due to implementation of this rule will be 983 tons per year or 716 tons in the wintertime (November through February).

A draft Environmental Impact Report (EIR) was prepared to investigate and discuss elements of the proposed regulation that could result in any potential environmental impacts. The EIR concludes that the proposed regulation would have no adverse environmental impact. A socioeconomic analysis mandated by Section 40728.5 of the California Health and Safety Code was prepared by Applied Economic Development, Berkeley, California. The analysis concludes that there are no significant impacts resulting from changes in household spending habits, meaning small businesses, particularly retail and services, are not disproportionately impacted by the rule.

The proposed rule would reduce wintertime $PM_{2.5}$ levels by curtailing wintertime woodburning emissions from all wood-burning devices, which includes fireplaces, EPA certified devices, pellet stoves and masonry heaters, and achieve additional reductions by requiring cleaner burning technologies in new construction. In addition, burning will be improved by limiting the moisture content of wood used throughout the year in woodburning devices.

Currently, there is no Air District rule that directly limits emissions from wood-burning devices. Air District Regulation 1: General Provisions and Definitions has historically excluded regulation of any fires associated with residential heating and will be amended to remove this exclusion. An amendment to existing Regulation 5, Open Burning, will remove an exemption for outdoor wood fires set for recreational purposes and create a requirement to curtail burning outdoors during the winter.

II. BACKGROUND

A. Introduction

Wood-burning devices contribute substantial amounts of fine airborne particulate matter into the atmosphere. It is during the winter months, with certain meteorological conditions, that these devices contribute up to one third of total fine airborne particulate matter in air and threaten the public health.

Wood-burning devices are defined as any wood-burning stove or heater, pellet-fueled device, fireplace, or any indoor permanently installed device burning any solid fuel for space-heating or aesthetic purposes. In the process of burning wood or a solid-fuel product, such as manufactured logs, pressed logs or wood pellets, these devices must vent gases and combustion by-products through a flue or chimney. These emissions contribute to air pollution including PM.

Emissions from wood-burning devices can vary depending on a variety of factors, including the design and age of the wood-burning device, the type and amount of fuel used, and the ability of the user to operate the device in accordance with manufacturer's specifications. This variation may be seen in Figure 1, "Relative Emissions of Fine

Particles". The graph shows the average fine particle emissions in pounds per million Btu (British thermal unit, a heat value unit) for a variety of wood-burning devices. The figure also compares wood-burning devices to oil and gas-fueled furnaces.

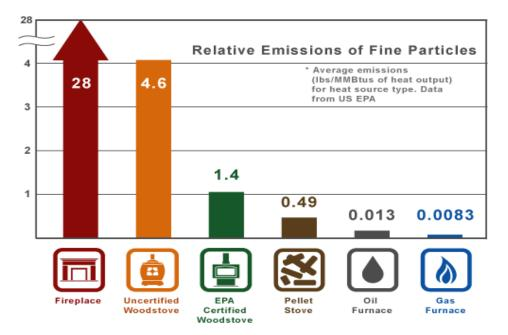


Figure 1 Relative Emissions of Fine Particles, by device type. (http://www.epa.gov/airprogram/oar/woodstoves/refptext.html)


The United States Environmental Protection Agency (EPA) has established new source performance standards for residential wood-burning devices since 1988, including certification procedures.¹ The emission limits and effective dates for wood stoves are shown in Table 1.

¹ Most wood-burning stoves to be sold in the United States must be certified by the U.S. EPA in accordance with Title 40 of the Code of Federal Regulations (CFR), Part 60, Subpart AAA -- Standards of Performance for New Residential Wood Heaters. A list of certified devices, including those that are exempt from certification but meet the emission standards, is maintained by EPA at http://www.epa.gov/woodstoves/index.html

	Wood S	tove Type
	Catalytic	Non-Catalytic
Phase I		
Emission Limit (gr/hr)	5.5	8.5
Effective date for mfg	7/1/88	7/1/88
Effective date for sales	7/1/90	7/1/90
Phase II		
Emission Limit (gr/hr)	4.1	7.5
Effective date for mfg	7/1/90	7/1/90
Effective date for sales	7/1/91	7/1/91

Table 1. Summary of New Source Performance Standards for Residential Wood Stoves. (AP42for Woodstoves, July 29, 1996)

An EPA certified wood stove can be identified by a temporary paper label attached to front of the wood stove and a permanent metal label affixed to the back or side of the wood stove (Figure 2.) One purpose of certification is to verify and document, in accordance with standardized testing by an independent body, the wood-burning device is designed such that the PM emissions to the atmosphere are less than the applicable emission limits for the specific device type.



Temporary Wood Stove Label

Permanent Wood Stove Label

Figure 2. Example of an EPA certification on a wood-burning stove.

Not all wood-burning qualify for EPA certification; however many manufacturers recognize the advantage of certification, which is generally considered proof of cleaner

burning technology. EPA has recognized this demand and is developing test protocols for devices which are not required to get EPA certification, such as masonry heaters. The Air District supports this approach since it leads to cleaner burning devices and provides a national standard for clean burning devices under EPA guidance. These devices could be allowed for new construction, either in a new structure or as part of a remodel in the District, should certain models be able to demonstrate that they can meet future, voluntary EPA approved emission targets according to EPA approved test methods for low-mass fireplaces and masonry heaters.

B. Emissions Inventory

Burning wood dates back to early human history and, since it is a natural process, is sometimes thought to have a benign impact upon human health (Naeher, et al 2007). However, combustion processes, including the combustion of wood in wood-burning devices, are a major source of anthropogenic air pollution, including hydrocarbons, PM, toxic compounds, carbon monoxide, nitrogen oxides, and sulfur dioxides.

PM is a mixture of very small liquid droplets and solid particles suspended in the air. Negative health effects are linked to both droplets and particles. Numerous studies have shown that mortality and hospital admission related to pulmonary and cardiovascular disease increase on days with high particulate air pollution levels (Dominici et. al, 2006; Sällsten et. al, 2006). In addition to premature death in people with heart or lung disease, the EPA has conducted literature surveys on health studies that have linked exposure to PM, especially fine particles. Their synopsis discusses these studies and additional findings that link fine particulate to several other significant health problems, including:

- increased respiratory symptoms, such as irritation of the airways, coughing, or difficulty breathing;
- decreased lung function;
- aggravated asthma;
- development of chronic bronchitis;
- irregular heartbeat;
- nonfatal heart attacks.

The EPA lowered the NAAQS after reviewing numerous health studies examining the deleterious impact of fine airborne particulate matter on public health. Air District staff conducted a peer-reviewed literature search to update staff's understanding of the most recent findings on the public health impacts of fine particulate. These studies find links to lung function decrements, inflammation and permeability, susceptibility to infection, cardiac affects, increased asthma attacks, more use of medicines, more doctor and hospital visits, increased absenteeism, and increased premature mortality within sensitive receptors. Several of these studies are listed in the Appendix of this report.

Residential wood combustion is an important contributor to ambient fine particle levels

in the United States (Fine 2004). Through the use of ambient PM monitoring (see Appendix F for Air District monitoring site map), chemical mass balance, Carbon-14 dating combined with Bay Area winter 2005 emission data, staff has estimated wood smoke as the single greatest contributor (\sim 33%) to PM_{2.5} on peak days in the Bay Area. A breakdown of sources contributing to PM is shown in Figure 2 (Fairly 2008).

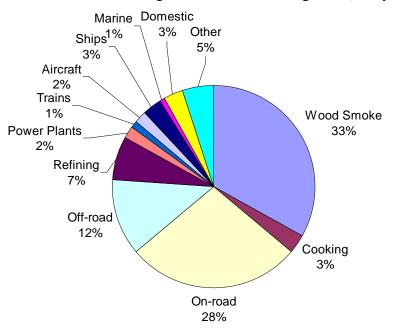


Figure 2. PM_{2.5} Concentration on Peak Days by Constituent in the Bay Area

To estimate the amount of PM coming from wood-burning, Air District staff used data from telephone survey results from Bay Area residents from multiple years. These results were then correlated with projected demographic trends from the Association of Bay Area Governments (ABAG), which were based on U.S. Census data, and used to arrive at the estimated number of devices. These data, along with an annual through-put (fuel load), also derived from survey results, and an emission factor based on EPA documentation in AP-42, where then used to generate a PM estimate for each county in the Bay Area. These data are summarized in Table 2 in tons per day (tpd) and tons per year (tpy), for both PM_{10} and $PM_{2.5}$.

County	Wood Stove, Inserts and Pellet Stoves PM ₁₀	Fireplace PM ₁₀	Wood Stove PM _{2.5}	Fireplace PM _{2.5}
Alameda	0.03 tpd	2.28 tpd	0.03 tpd	2.19 tpd
Contra Costa	0.76 tpd	4.32 tpd	0.73 tpd	4.15 tpd
Marin	1.03 tpd	0.37 tpd	0.99 tpd	0.36 tpd
Napa	0.33 tpd	0.41 tpd	0.32 tpd	0.39 tpd
San Francisco	0.03 tpd	0.28 tpd	0.03 tpd	0.27 tpd
San Mateo	0.38 tpd	0.70 tpd	0.36 tpd	0.67 tpd
Santa Clara	0.65 tpd	3.11 tpd	0.62 tpd	2.99 tpd
Solano (Part within Air District)	0.05 tpd	0.89 tpd	0.05 tpd	0.85 tpd
Sonoma (Part within Air District)	1.27 tpd	1.43 tpd	1.22 tpd	1.37 tpd
Total Emissions Bay Area	4.54 tpd	13.80 tpd	4.36 tpd	13.25 tpd
Total Emissions Bay Area	1657 tpy	5037 tpy	1591 tpy	4836 tpy

Table 2. Summary of PM emissions from wood-burning devices by county (based on 2005 data).

Because the category of PM_{10} also includes $PM_{2.5}$, a large portion of PM_{10} particles are also $PM_{2.5}$ particles (Houck 1998). Therefore, the majority of PM from wood smoke is fine particles. It is these fine particles that are of greatest concern to public health according to recent studies (Woodruff 2006).

C. Available Control Technology

Increased PM emissions from wood-burning result from inefficient combustion of the wood. Increasing combustion efficiency reduces emissions and reductions in PM emissions can be achieved through use of cleaner burning wood devices and proper burning techniques.

Wood stoves are wood-burning devices that are enclosed to control combustion. EPAcertified stoves employ either a catalytic or non-catalytic system to increase combustion of the exhaust stream. These units are either stand alone or installed into a building's walls. A wood-burning insert can be placed in either a new or an existing fireplace.

Some EPA-certified stoves utilize a catalyst to reduce the ignition temperature so that additional combustion continues to occur in the gases exhausted from wood stoves. A catalyst in a stove is a ceramic honey-combed combustor that is coated with a noble metal, such as platinum or palladium. These types of stoves require maintenance and eventually catalyst replacement during the lifetime of the stove in order to operate properly. The EPA certification emission limit for catalytic stoves is 4.1 grams of particulate matter per hour.

EPA-certified non-catalytic stoves, on the other hand, achieve low-emission, cleaner burning by decreasing the firebox size, increasing turbulence (mixing) within the firebox, and adding baffles as well as secondary burn tubes to combust exhaust gases. These stoves still require maintenance to operate effectively, but do not have a catalyst to replace. The EPA certification emission limit for non-catalytic stoves is 7.5 grams per hour.

Pellet stoves were developed during the 1970's to provide additional alternatives to fossil fuel. These devices burn pellets very cleanly and do not require EPA certification, although many manufacturers have the devices certified by the EPA. Pellet stoves burn wood that has been compressed into pellet form for combustion and easy storage. Some pellet stoves burn products other than wood, such as wheat or corn. In addition to the need to be vented to the outside of the structure, pellet stoves require electricity to utilize active air and fuel management systems to control combustion efficiency.

A pellet stove is a factory-built, highly engineered, wood-burning device that utilizes solid-fuel pellets usually made from wood waste products. Some newer pellet stoves can now burn agricultural products such as corn or other biomass renewable energy pellets. Some pellet stoves are not required to be EPA-certified due to either the high air-to-fuel ratios (a high volume of air moving through the device relative to the amount of fuel) or high burn rates (high rate of fuel combustion) they utilize. Pellet stoves control both fueling rates and combustion rates with engineered machinery such as screw conveyors and air blowers. Modern pellet stoves by design are cleaner burning. In fact, some pellet stoves have been EPA certified under the exact same testing methods used by regular wood-burning stoves and inserts, thereby demonstrating equivalent low PM emission levels to EPA-certified devices. For most modern pellet stoves, their emissions have been demonstrated to be in the lower range, lower PM emission levels, of the EPA certification requirements.

A masonry heater is a site-built, or site-assembled, solid-fueled heating device consisting of a firebox, a large masonry mass, and a maze of heat exchange channels. While a masonry heater may look like a fireplace, it operates differently. It stores heat from a rapidly burning fire within its masonry structure, and slowly releases the heat over time. The suggested fueling method is to burn short, hot fires with many hours in between fires. Masonry heaters are not required to be EPA certified due to the high air-to-fuel ratios they utilize and the weight of these devices. While these devices cannot be emission tested using the same testing methods as used for EPA certified devices and many pellet stoves, a conversion is available. This conversion method, however, is not widely accepted.

The EPA does not have any formal or required certification process, mandatory or voluntary, for these devices yet. Until such time as EPA has such a process, staff is proposing that masonry heaters not be considered approved devices in the proposed regulation. However, the proposed rule has a provision to allow masonry heater to be allowed in new construction, either in a new structure or as part of a remodel, should EPA develop a certification process in the future for these devices.

Proper burning techniques focus on proper fuel selection and fire-building. Dry or "seasoned" wood has a moisture content of 20 percent or less. This wood burns more efficiently since less heat is required to vaporize water in the wood. Proper wood placement for a fire also improves the combustion efficiency. Requiring proper labeling of seasoned wood for sale will provide the consumer with the necessary information on how to comply with mandatory wood-burning curtailment. Overall, an efficient fire leads to more complete combustion, lower emissions and lower fuel costs. Table 3 shows the range of efficiencies of various wood heater types.

Wood Heater Type	Efficiency	y %
	Range	Average
Conventional	41.7 - 63.1	53.6
Non-catalytic	66.2 - 72.6	68.3
Pellet - certified	57.6 - 75.2	67.5
Pellet - exempt	33.4 - 70.5	55.5
Catalytic	63.0 - 78.4	67.9
Masonry	54.0 - 65.0	58.4

 Table 3. Summary of Wood Heater Net Efficiencies (AP42 for Woodstoves, July 1996)

D. Regulatory Framework

Wood smoke has been a concern for the Air District as scientific research began establishing a stronger link between emissions from wood combustion and public health. Since 1991, the Air District has promoted various voluntary programs to reduce wood smoke emissions. These programs include a voluntary curtailment program, an annual random public survey to assess wood-burning practices in the Bay Area and a model ordinance for local governments to adopt to reduce PM from wood smoke. The Air District has also directed a financial incentives program on a limited basis promoting cleaner burning technologies.

The voluntary curtailment program is called Spare the Air Tonight (STAT). The program advises Bay Area residents to not burn wood on evenings with meteorological conditions leading to increased PM levels that already impact public health. The Air District has also conducted an annual wintertime survey following STAT advisories in order to ascertain and document the public's attitudes and behavior with respect to burning wood.

The Air District developed and promoted a model ordinance that cities and counties may adopt to further reduce wood smoke impacts in their community. The model ordinance includes the following suggested elements:

- curtails burning during STAT advisories;
- specifies criteria for cleaner wood-burning devices; and

• limits fuel type to materials appropriate for wood-burning devices (no garbage, etc).

Local ordinances, based on the Air District's model ordinance to reduce PM from wood smoke, have been adopted by 40 of the 107 Bay Area cities and eight of nine counties. The local ordinances that have been adopted vary in the degree to which they incorporate elements of the model ordinance. Those jurisdictions that have adopted an ordinance with a mandatory, as opposed to voluntary, curtailment provision are shown in Table 4, along with other provisions of their ordinances.

СІТУ	Adopted	Curtailment Action upon STAT Advisory	Certified Device in New Construction	Certified Device in Remodels	Prohibits Conversion from Gas to Wood
Fremont	Jul 02	Mandatory	✓	\checkmark	\checkmark
Gilroy	Mar 05	Mandatory	\checkmark	\checkmark	
Los Gatos	Dec-92	Mandatory	\checkmark	\checkmark	
Martinez	Sep 05	Mandatory	~	\checkmark	\checkmark
Mill Valley	Sep 05	Mandatory	\checkmark	\checkmark	\checkmark
Oakland	May 05	Mandatory	\checkmark		\checkmark
Rohnert Park	Sep 04	Mandatory	✓	\checkmark	✓
San Pablo	Dec 01	Mandatory	~	\checkmark	\checkmark
Union City	Apr-99	Mandatory	~	~	✓

Table 4. Cities that have adopted a mandatory requirement in local ordinances.

The Air District will continue to support adoption of ordinances in individual jurisdictions. No provision in the proposed new Regulation 6, Rule 3 prohibits a local jurisdiction from adopting a more stringent requirement in a local ordinance.

The Air District co-sponsored and managed a financial incentive, or "wood stove changeout," program in Santa Clara County as part of an air quality mitigation program required by the California Energy Commission. Rebates were offered to residents to remove non-EPA-certified wood-burning devices, install only EPA-certified devices, or to retrofit wood-burning fireplaces with natural gas fireplaces. More recently the Air District offered financial incentives for upgrades throughout the entire Air District. The District distributed \$500,000 in two phases; a pilot phase in January 2008 and an enhanced program in April 2008. The District's Cleaner Burning Technology Incentives Program will provide similar incentives in the future.

In developing the proposed regulation, the Air District reviewed similar regulation in other Air Districts. Table 3 is a summary of the requirements at other air districts. The table heading identifies six elements. These six elements are common in regulations to reduce wood smoke and are described in detail later in this report. The following is a brief description of each standard:

• Mandatory Solid Fuel Burning Curtailment: Prohibits burning wood or other solid fuel during periods when air quality is unhealthy.

- Prohibition of Exceeding Visible Emission Limit: Places limits on the density of emissions resulting from wood or other solid fuel combustion.
- Sale, Transfer or Installation Criteria for Devices: Establishes specifications for wood-burning devices which are to be sold, resold or installed within the air district.
- Criteria for Devices in New Building Construction: Requires new building construction to install wood-burning devices with cleaner burning emissions criteria or gas-fueled devices.
- Prohibition against Burning Garbage or Certain Fuel: Prohibits the burning of garbage and/or other materials not suitable as a fuel in a wood-burning device.
- Requirements for Sale of Seasoned Wood: Establishes criteria for the sale of firewood, such as having a moisture content of less than 20 percent to reduce emissions when combusted.

AIR DISTRICT	RULE			CON	TROL ELEMEN	T	
		Mandatory Solid Fuel Burning Curtailment	Prohibition of Exceeding Visible Emission Limit	Sale, Transfer or Installatio n Criteria for Devices	Criteria for Devices in New Building Construction	Prohibition Against Burning Garbage or Certain Fuel	Requirements for Sale of Seasoned Wood
San Joaquin Valley	4901	~	~	~	~	~	\checkmark
Great Basin	431	~	~	~	~	~	
G (417			√		✓	\checkmark
Sacramento	421	✓	N/A	N/A	N/A	N/A	N/A
Yolo-Solano	2.40			✓	~	~	✓
Northern Sonoma	R4-1			~		~	~
Monterey Bay	400					✓	
Shasta	3.23			✓	✓	✓	
Butte	207			✓	✓	✓	
Feather River	3.17			√	✓		
South Coast	445			✓	~	✓	

Table 5. Other Air Districts' Wood Smoke Reduction Programs.

The control elements shown in the column headings of Table 5 reflect the breadth of current rules regulating wood smoke. The proposed Regulation 6, Rule 3, draws from those control elements which have proven effective in maximizing the reduction of PM from wood smoke and at the same time minimizing economic or lifestyle adjustments required of impacted stakeholders. Stakeholders include individual residents and organizations such as manufacturer and vendor-based industries and hearth-related organizations.

III. REGULATORY PROPOSAL

The proposed new Regulation 6, Rule 3, would:

- Restrict operation of any indoor or outdoor fireplace, fire pit, wood or pellet stove or fireplace insert on specific days during the winter when air quality is forecast to exceed the National Ambient Air Quality Standard for PM_{2.5}.
- Limit excessive visible emissions from wood-burning devices.
- Require cleaner burning technology (EPA Phase II certified wood-burning device, pellet stove, approved low-mass fireplace or masonry heater) when wood-burning devices are sold, resold or installed.
- Require cleaner burning technology (EPA Phase II certified wood-burning device, pellet stove, approved low-mass fireplace or masonry heater) if wood-burning devices are permitted for installation in new building construction.
- Prohibit the burning of garbage, plastics and other inappropriate types of materials.
- Require labeling and disclosure of the moisture content on wood sold for use within District, including instructions on how to dry the wood if it has a moisture content greater than 20 percent by weight.
- Require a warning label on packages of wood and other solid fuels (such as pressed logs and pellets) stating the use of the product can be harmful to public health and a message to check Air Quality status before burning these products.

The proposed new Regulation 6, Rule 3, provides limited exemptions from the curtailment standard.

The proposed rule requires public awareness information to be included with sale of each wood-burning device addressing proper use of the device and information on the health effects of wood smoke. Wood-burning device manufacturers and sellers are required to provide documentation that the device meets the emission limits of this proposed rule. Sellers of firewood must label firewood or solid fuel with a health warning regarding the harmful effects of wood smoke on public health. Sellers of seasoned firewood must properly label firewood as seasoned. Sellers of non-seasoned wood must properly label the wood as not appropriate for burning and provide information on how to properly dry the wood before burning.

The proposed rule includes standard test methods for the determination of visible emissions, the moisture content of wood, the amount of particulate emissions from the use of a wood-burning device, and a reference to the EPA certification and equivalency process.

Mandatory Solid Fuel Burning Curtailment

This standard would prohibit the operation of a wood-burning device whenever the Air District forecasts an excess of the NAAQS for $PM_{2.5}$ levels. Forecasts for mandatory curtailments will be posted on the Air District's website or provided by news releases, phone-line or email list-serve as well as other means deemed appropriate by the Air District.

The proposed rule has a limited exemption from this standard for a person:

- whose wood-burning device is the only source of space heat; or
- located where natural gas is unavailable; or
- located where electrical service is unavailable (which includes power outages).

Visible Emission Limitation

The Ringelmann No. 1 limit is a visible emission standard equivalent to 20% opacity. This standard will limit excessive visible emissions from chimneys, stovepipes or flues based on visual observation of emissions which exceed at least six minutes in any one-hour period. The proposed rule has a limited exemption for emissions from the startup of a new fire for a period that is not to exceed twenty minutes in any four-hour period.

The Air District will conduct outreach to the public on determining excessive smoke opacity, using clean burning techniques and other methods to minimize wood smoke.

Criteria for Sale, Resale or Installation of Wood-burning Devices

This standard applies to both used and new devices. A wood-burning device shall not be sold, resold, transferred or installed within the Bay Area unless it is one of the following:

- A U.S. EPA Phase II certified wood-burning device;
- A pellet-fueled device;
- A low mass fireplace, masonry heater, or other wood-burning device of a make and model that meets EPA emission targets and is approved by the Air District.

Low mass fireplaces, or zero clearance fireplaces which are commonly installed in new housing construction, and masonry heaters or other wood-burning devices would be approved devices if they can demonstrate, under EPA approved test methods under development for low mass fireplaces, that they meet future, voluntary emission reductions. The emission testing methods for this class of wood-burning devices are only comparable methods to EPA certification test methods and the emission test results must be converted. It is the test results conversion, for comparison with EPA certification emission levels that is not widely accepted.

Northern Sonoma County Air Pollution Control District staff submitted comments to Air

District staff raising concerns over the emission testing methods for masonry heaters. While masonry heaters can achieve lower emissions than conventional fireplaces, masonry heaters cannot be certified under the same test methods as EPA-certified stoves. The EPA does not have any formal certification process, mandatory or voluntary, for these devices yet. Until such time as EPA has such a process, staff is proposing that masonry heaters not be considered cleaner burning technology in the proposed regulation. However, the proposed rule has a provision to allow masonry heater to be allowed in new construction, either in a new structure or as part of a remodel, should EPA develop a certification process in the future for these devices.

The voluntary "EPA Low-mass Fireplace Program" is being developed by the EPA utilizing a stakeholder process which considers the mutual needs of EPA, state regulators and device manufacturers. In the first phase of this program, an emission limit of 5.1 g/kg is being proposed with appropriate emission testing methods that can be approved by EPA. While masonry heaters are not currently included in this program, there are proposals to include them and masonry heaters could be allowed for new construction, either in a new structure or as part of a remodel in the District, should certain models be able to demonstrate that they can meet future, voluntary EPA approved emission targets according to EPA approved test methods for low-mass fireplaces and masonry heaters.

Criteria of Wood-burning Devices in New Building Construction

This proposed standard specifies that a wood-burning device installed in new construction must be one of the following:

- A U.S. EPA Phase II certified wood-burning device;
- A pellet-fueled device;
- A low mass fireplace, masonry heater, or other wood-burning device of a make and model that meets EPA emission targets and is approved by the Air District.

This standard applies to new construction where installed in a new building or structure or as part of a remodel. The standard only affects devices that burn wood or other solid fuel. Any device that operates on natural gas or electricity is allowed under this standard.

Prohibition Against Burning Garbage or Inappropriate Materials

This standard requires that the following materials cannot be burned under any circumstance: garbage, chemically treated wood, non-seasoned wood, used or contaminated wood pallets, plastic products, rubber products, waste petroleum products, paints and paint solvents, coal, animal carcasses, glossy and/or colored paper, salt water driftwood, particle board, and any material not intended by a manufacturer for use as a fuel in a wood-burning device.

Retail Sale of Wood

This standard requires that seasoned wood supplied or offered for sale must contain a moisture content of 20 percent or less by weight for cleaner burning. This requirement will be the responsibility of any manufacturer, supplier or retailer of seasoned firewood to ensure moisture content is below 20 percent by weight and appropriate for burning.

Wood that does not have a moisture content of 20 percent or less by weight must be labeled as unseasoned wood and include instructions on how to properly dry the wood before burning. This standard focuses on a manufacturer, supplier or retailer of firewood and not individual residents. The Air District will conduct outreach, however, to individuals to assist them on learning how to season wood.

Administrative Requirements

The Air District has sole authority over enforcing the proposed regulation and will independently verify any violation before issuing a Notice of Violation or taking other enforcement action.

Any person or builder that sells a device or a new building with a wood-burning device must provide public awareness information regarding the proper use and maintenance of the wood-burning devices as well as information on the adverse public health impacts. The following statement must be included in the information provide, "Wood smoke contains harmful particulate matter (PM) which is associated with numerous negative health effects."

The manufacturer or seller of any wood-burning device must provide documentation to any purchaser that the device is U.S. EPA Phase II certified or that the device meets the equivalent U.S. Phase II emission limits or meets the emission limits specified in the proposed Regulation 6, Rule 3. EPA specifies the requirements for documentation in 40CFR60, Subpart AAA.

Six months following rule adoption, the following requirements become effective:

- Any seasoned wood packaged for sale must include a package label identifying the wood as having a moisture content of 20 percent or less by weight. Seasoned wood, with the exception of those intended for cooking (such as charcoal) must also be labeled stating that wood smoke contains harmful PM which is associated with numerous negative health effects. Seasoned wood must be sold with a label attached that has the following statement: "This wood meets air quality regulations for moisture content to be less then 20 % (percent) by weight for cleaner burning."
- Unseasoned wood must be identified as having a moisture content of greater than

20 percent as well as indicate this wood is not appropriate for burning. Informational material will be required to be distributed with unseasoned wood. This material will educate the consumer on the methods required to properly dry the wood. Unseasoned wood must be sold with a label attached that has the following statement: "This wood does NOT meet air quality regulations for moisture content and must be properly dried before burning."

• All solid fuel must be labeled with the following message: "HEALTH WARNING: This product and similar solid fuel products produce particulate matter when burned which can be harmful to public health. Your city, county or air pollution control district may prohibit the use of this product and wood burning on days when air pollution levels may be high. Please check before using. Use of this and other solid fuels may be restricted at times by law. Please check [Toll-Free #] or [web address] before burning."

Documentation

Any person claiming an exemption from the Mandatory Solid-fuel Curtailment requirement must be able to provide documentation or records explaining why the woodburning device is the only source of space heat for the structure and whether the situation is temporary or permanent to the Air District upon request.

Test Methods

Visible emissions shall be determined in accordance with the Air District's Manual of Procedures-Volume 1 – Enforcement Procedures, Evaluation of Visible Emissions.

Moisture content of wood shall be determined by ASTM Test Method D 4442-92 or a hand-held moisture meter operated in accordance with ASTM Test Method D 4444-92, Standard Test Methods for Use and Calibration of Hand-Held Moisture Meters.

The methods used to determine particulate emissions and EPA certification or determination of equivalency shall be performed in accordance with EPA Method 28, 5G, 5H, EPA Guidance Document for Residential Wood-Burning Devices or other EPA approved methodology.

Amendments to Existing Regulations

Regulation 1 establishes general provisions and definitions which apply to all Air District rules and regulations. Regulation 1 currently excludes any fire for residential heating from any Air District requirements. An amendment is being proposed to eliminate this exclusion in order to allow regulation of indoor fires.

Currently, Regulation 5 regulates open burning, or fires conducted outside of buildings.

However, recreational fires are exempt provided only clean and dry wood is used. In order for a mandatory curtailment to be consistent, the curtailment must be applicable also to outdoor recreational fires. Therefore, an amendment to Regulation 5 is being proposed to remove the exemption for recreational fires. Fires used outdoor for residential cooking will not be affected.

IV. EMISSION REDUCTIONS

Emission reduction calculations for the proposed regulation are based upon baseline emission inventory data for wood-burning devices in the Bay Area. Survey data and household population estimates from the ABAG for 2005 were used. Staff estimates 983 tons per year reduction of $PM_{2.5}$ from implementation of the proposed rule. A discussion of the annual average emission reduction associated with each requirement of the proposed regulation follows:

Mandatory Solid Fuel Burning Curtailment

The mandatory curtailment requirement will reduce emissions from solid fuel burning devices during periods when the National Ambient Air Quality Standard is forecast to be exceeded. The requirement will decrease fine PM concentrations during critical winter months when PM air pollution reaches unhealthy levels. Typically, emission reductions are estimated and reported in tons of pollutant per year. Therefore staff calculated the reductions based on the seasonal impact of the proposed standard for the winter burn season of November through February. Staff used the total annual emissions from Table 1 combined with survey results on burning patterns that 78% of the total solid fuel burned occurs in the wintertime.

Over a period of 17 curtailment days (average number of days in excess of NAAQS for $PM_{2.5}$ in past five winter season in Bay Area) during a 120 day long wintertime burn season, the $PM_{2.5}$ reductions are calculated to be 716 tons per wintertime burn season as well as for the annual average since the curtailment only applies from November through February. This is at a 100% compliance rate.

Visible Emission Limitation

Air District staff has not calculated an emission reduction value for this standard due to the lack of sufficient data. There are not consistent quantitative correlations between opacity and PM mass. This lack of correlation is largely due to the various flow rates from chimneys and stove pipes, combined with changing or variable particulate size and composition. A Ringelmann No. 1 standard (20% opacity), however, is consistent with visible emission standards applied to industrial sources and indicates efficient solid fuel combustion. Staff anticipates the cumulative effect of this standard will contribute to lower local and overall ambient PM concentrations.

Criteria for Sale, Transfer or Installation of Wood-burning Devices

To calculate the emission reduction on a per wood-burning device basis, calculations were based on assumptions of 50 grams per hour of $PM_{2.5}$ for high-emitting or non-certified devices and 5 grams per hour of $PM_{2.5}$ for low-emitting or certified devices. Therefore, the reduction is calculated as the difference between the two rates, or 45 grams per hour.

According to Air District survey results, data indicates likely annual burn times in residences range from 30 to 150 hours per year. Therefore, in pounds per year based on a per unit basis for upgraded units, estimated reductions will be 3 to 15 pounds per year of $PM_{2.5}$ per wood-burning device.

The Air District conducted a 'change out' program to assist individuals upgrade to cleaner burning technology. This program occurred in two phases and is ongoing. In the first phase 185 units were converted to cleaner burning technology; 76% were natural gas fueled devices. In the second phase, to date, 139 out of 666 units have been converted to natural gas fueled devices. A gas fueled device is the cleanest burning device in terms of particulate matter, and therefore provides the greatest emission reduction.

This requirement prevents the sale of non-EPA certified wood burning devices or high emitting devices. Some wood stoves are engineered to purposely have an air-to-fuel ratio which exceeds 35 to 1. Since these devices are 'exempted' from EPA certification, the EPA does not prohibit their sale or use. This requirement prevents these high emitting devices from being sold within the Air District.

Criteria of Wood-burning Devices in New Construction

Air District staff anticipates that requiring installation of wood-burning devices which are EPA certified or designated low emitting into any new construction will reduce annual $PM_{2.5}$ by approximately 58 tpy in new buildings, structures and new wood-burning devices in remodels. This emission reduction is based on survey results indicating the type of fuel Bay Area households are burning and the frequency at which the households are burning. These trends were applied to ABAG household projections forward looking to 2015 from 2005.

To calculate the emissions reduction projected for the requirement for cleaner burning devices in new construction, staff started with two assumptions:

(1) Current emission levels carried forward to 2015 without the New Construction Standard will increase by 2.8 tpd of $PM_{2.5}$ over ten years,

And,

(2) Lower emission levels projected forward to 2015 with the New Construction Standard will increase by 1.2 tpd of $PM_{2.5}$ over ten years.

The difference between (1) and (2) is 1.6 tpd of $PM_{2.5}$. The annual results are achieved by multiplying 1.6 by 365, and then dividing by 10 to achieve per year averages which are summarized in Table 6.

	PM _{2.5}
Process description	(tpy)
(1) Projected emissions WITHOUT new construction requirement	102
(2) Projected emissions WITH new construction requirement	44
Bay Area Reduction [Difference between (1) and (2)]	58

Table 6. PM reduction annualized amounts based upon new household population growth.

Prohibition Against Burning Garbage, Non-Seasoned Wood or Certain Materials

The prohibition against burning garbage or other materials not intended for woodburning device use has no emission reduction calculated. This standard, however, is anticipated to reduce toxic air contaminants from residential burning.

Requirements for Seasoned Wood

Air District staff anticipates that burning seasoned wood increases combustion efficiency and decreases emissions. Seasoned wood has a moisture content of less than 20% by weight.

According to Air District survey results, staff estimates that 6.5% of all Bay Area residents burned fresh cut, non-seasoned firewood. Of those that were unsure of their firewood source, Air District staff approximated that half burned unseasoned wood. The total annual emissions (see Table 2) from both wood stoves (including inserts and pellet stoves) (1591 tpy) and fireplaces (4836 tpy) is 6427 tpy of PM_{2.5}. Therefore, approximately 6.5% of total annual emissions from wood burning is from non-seasoned wood and equals 417 tpy of PM_{2.5}.

In "A comparison of Masonry Fireplace Emissions Testing Methods", seasoned wood was demonstrated to emit approximately 50 percent less $PM_{2.5}$ than non-seasoned wood (Senf, 1995) so staff estimated that 50 percent emissions from non-seasoned wood or 209 tpy of $PM_{2.5}$ can be reduced with this requirement.

Reductions Summary

Table 7 below summaries the estimated reductions based on quantifiable reductions on the proposed regulation. Other requirements, while not quantified, are anticipated to better protect public health through emissions reductions. Staff will continue to work toward quantifying total reductions.

Proposed Regulation Requirement	Estimated TPY Reduction of PM _{2.5}
Mandatory Curtailment	716
New Construction	58
Requirements for Seasoned Wood	209
Total	983

 Table 7. Summary of reductions based on proposed rule requirements.

V. ECONOMIC IMPACTS

This section discusses the estimated costs associated with the proposed rule.

A. Labeling Requirement

The proposed regulation requires a label be placed on solid fuel, which includes manufactured logs. The manufactured log industry estimates it will cost \$1.25 million to comply with the labeling requirement given the full range of different packaging types (95 types of packaging).

Staff estimated a cost for industry compliance (further analysis is provided in socioeconomic analysis in the Appendix of this report) requiring just the Individual logs to be labeled. Since just the individual logs need to be labeled, and not the carton, staff subtracted the cost for adding a label to the carton. This distinction drops the industry estimate for cost of compliance by \$875,000 for the first year to \$347,500.

Industry estimated an additional 10%, or \$34,750, to account for smaller purchase amounts of labels due to geographical limitations of the labels. Staff estimated an additional cost of 15%, or \$52,125 for each year to account for this cost. This factor increased the first year cost to \$399,625 and \$660,250 for five years to comply with the labeling requirement.

Industry provided total annual sales data (but only for grocery store sales, which approximates only 45% of total sales): \$21,000,000; or \$105,000,000 for five years.

Table 8 below summaries the costs on a 1-year and 5-year time horizon based on total sales and total volume:

Description	1 year	5 year
Percent of cost to		
comply, total sales	1.9%	0.63%
Cost on a per unit (6 log box)		
basis	\$0.30	\$0.11
Cost per individually		
wrapped log	\$0.05	\$0.02

Table 8. Summary of estimated costs for industry compliance with labeling requirement.

B. Curtailment

The curtailment standard of the proposed regulation will prohibit the operation of a wood-burning device when air quality reaches unhealthy levels. Therefore, during these times, individuals will be required to operate another form of space heating. Because unavailability of natural gas is an exemption from this standard, the price of natural gas is used for a cost analysis.

The average PG&E customer winter natural gas usage is 60 therms per month, while the average PG&E customer summer natural gas usage is 24 therms per month. Therefore, the difference or 36 therms per month is used for winter usage for heating.

In summary, at 36 therms per month, the average daily usage (in a 30 day month) is 1.2 therms per day for heat. Therefore, at \$1.21 to \$1.44 per therm per day for 1.2 therms per day the cost to heat will be \$1.45 to \$1.72 per day of curtailment, minus the cost of solid fuel.

C. New Installations of Cleaner Burning Devices

The proposed rule will require homebuilders that install a wood-burning device chose an approved wood-burning device (EPA-Phase II certified or a pellet fueled device.) While these devices produce less emissions than a typical fireplace (a "zero clearance" or "low-mass" fireplace), they have a higher cost. However, homebuilders can install gas fueled devices, which are not affected by the proposed rule, and the installation cost of these devices will not be affected by the proposed rule. A builder choosing to install an approved device rather than a gas fueled device will have an increased cost. However, eight of the nine bay area counties have adopted the Air District's model ordinance for wood-burning devices, which requires cleaner burning technology in new construction, subject to county building permits. Therefore, industry costs will not be impacted in these counties.

D. District Staff Impacts

Currently, the District does not regulate emissions from residential wood-burning but does respond to air pollution complaints, which are handled by air quality inspectors. In

2007 there were 78 wood smoke complaints received by the Air District; no notices of violations were issued. It is difficult to predict the number of complaints that will be received due to implementation of the rule; however, staff expects an increase in the number of complaints received after rule adoption. In addition, shift or overtime work is anticipated as the majority of wood-burning complaints occur in the evening.

Since the proposed new rule adds new standards for wood-burning devices it is anticipated that additional resources will be needed to handle the increase in inspections and investigations, process non-compliance letters and settle notices of violation, purchase moisture meters, track curtailment days and update the emission inventory, and to enhance current outreach efforts. These costs have been considered in the District's budget.

E. Incremental Costs

Under California Health and Safety Code Section 40920.6, the District is required to perform an incremental cost analysis for a proposed rule under certain circumstances. To perform this analysis, the District must (1) identify one or more control options achieving the emission reduction objectives for the proposed rule, (2) determine the cost effectiveness for each option, and (3) calculate the incremental cost effectiveness for each option. To determine incremental costs, the District must "calculate the difference in the dollar costs divided by the difference in the emission reduction potentials between each progressively more stringent potential control option as compared to the next less expensive control option."

For the proposed regulation, staff has not identified any incremental costs since the regulation does not impose any one specific control technology. EPA-certified devices are the industry standard for any new wood-burning devices.

F. Socioeconomic Impacts

A socioeconomic analysis mandated by Section 40728.5 of the Health and Safety Code was prepared by Applied Economic Development, Berkeley, California. The analysis concludes there are no secondary impacts resulting from changes in household spending habits, meaning small businesses, particularly retail and services, are not disproportionately impacted by the rule.

VI. ENVIRONMENTAL IMPACTS

Pursuant to the California Environmental Quality Act, the District's environmental consultant, Environmental Audit, Inc., has prepared a draft Environmental Impact Report (EIR) for the proposed rule to determine whether it would result in any significant environmental impacts. The draft EIR concludes that the proposed rule would not have any adverse impacts and an increase in greenhouse gas emissions is not significant. The EIR is available on the Air District's website at <u>www.baaqmd.gov</u> and open for public

comment until June 18, 2008.

VIII. REGULATORY IMPACTS

Section 40727.2 of the Health and Safety Code requires an air district, in adopting, amending, or repealing an air district regulation, to identify existing federal and district air pollution control requirements for the equipment or source type affected by the proposed change in district rules. The district must then note any differences between these existing requirements and the requirements imposed by the proposed change. Adoption of this rule would not conflict with any existing federal or Air District requirement.

IX. RULE DEVELOPMENT PROCESS

District staff has undertaken a rule development process with extensive public outreach to involve all stakeholders in developing this proposal, including solid fuel manufacturers, hearth product trade organizations and industry representatives, national and local health organizations, county health departments, wood suppliers and members of the public with an interest in wood burning. This included a series of seven workshops, nine informational meetings and ongoing outreach to interested parties and the general public.

The purpose of the rule workshops was to solicit comments from the public on the proposed Regulation 6, Rule 3. In November 2007, the Air District conducted seven rule development workshops in the following cities: Oakland, Santa Rosa, San Jose, Concord, Vallejo, Redwood City, and Livermore.

These workshops were well received and generated several common questions and comments. These may be summarized as follows:

- EPA-certified devices and pellet fueled devices should be allowed to operate during a curtailment.
- Sub-divide the Air District into smaller zones for curtailment, rather than implementing a curtailment throughout the entire District.
- The effectiveness and methodology of enforceability of the proposed regulation should be explained.
- Clarification is needed in the language for the exemption when the only source of heat is a wood-burning device.
- The notification methods for informing the public of a curtailment period should be expanded and made better known.

Proposed New Regulation 6, Rule 3: Wood-burning Devices Staff Report • <u>Masonry heaters should be permitted as approved devices in new construction</u> <u>and remodels.</u>

As a result of these comments, staff revised the rule where deemed appropriate. These changes include:

- An exemption from the curtailment standard to permit those individuals relying on wood burning as an only source of heat to burn solid fuel during a curtailment, and a provision to provide documentation explaining why the device is the only source of heat for a residence and if the situation is temporary or permanent.
- Clarification to the Administrative Requirements specifying the Air District has sole authority regarding enforcement and will independently verify any violation.
- Notification of curtailment periods will be made broadly available to the public through 1-800-HELP-AIR, <u>www.baaqmd.gov</u>, email updates and various media outlets.
- <u>These devices could be allowed for new construction, either in a new structure or as part of a remodel in the District, should certain models be able to demonstrate that they can meet future, voluntary EPA approved emission targets according to EPA approved test methods for low-mass fireplaces and masonry heaters.</u>

In April 2008, the Air District conducted nine informational meetings in the following cities: Redwood City, Napa, Santa Rosa, Vallejo, Concord, Livermore, Novato, San Jose and Oakland. The purpose of these meetings was to explain recent changes and obtain public input.

Throughout the rule development process staff presented to the following Air District committees:

- Staff is scheduled to present to Advisory Council Public Health Committee on June 9, 2008
- Stationary Source Committee meeting on May 19, 2008
- Advisory Council Public Health Committee on March 12, 2008
- Stationary Source Committee meeting on March 3, 2008
- Stationary Source Committee meeting on December 3, 2007
- Budget and Finance Committee meeting on December 12, 2007
- Stationary Source Committee meeting on September 17, 2007
- Stationary Source Committee meeting on March 8, 2007.

Staff has met with concerned and interested stakeholders including Realtor Associations,

Proposed New Regulation 6, Rule 3: Wood-burning Devices Staff Report

the American Lung Association and members of the Hearth, Patio & Barbecue Association, which includes retail stores and manufacturers. Air District staff has also spoken with the Home Builders Association of Northern California and the Marin County Community Development Sustainability Team.

X. CONCLUSION

Pursuant to Section 40727 of the California Health and Safety Code, the proposed rule must meet findings of necessity, authority, clarity, consistency, non-duplication, and reference. The proposed regulation is:

- Necessary to protect public health by reducing particulate matter emissions to meet the requirements of Senate Bill 656 Particulate Matter Implementation Schedule;
- Authorized by California Health and Safety Code Sections 40000, 40001, 40702, and 40725 through 40728;
- Clear, in that the new regulation specifically delineates the affected industry, compliance options, and administrative requirements for industry subject to this rule, so that its meaning can be easily understood by the persons directly affected by it;
- Consistent with other District rules, and not in conflict with state or federal law;
- Non-duplicative of other statutes, rules, or regulations; and
- Implementing, interpreting and making specific the provisions of the California Health and Safety Code sections 40000 and 40702.

An Environmental Impact Report prepared by Environmental Audit, Inc., concludes that there will be no adverse environmental impacts from adoption of the proposed rule. A socioeconomic analysis prepared by Applied Development Economics concludes that the affected industries will be able to absorb the costs of compliance with the proposed rule without economic dislocation or loss of jobs.

District staff recommends adoption of proposed Regulation 6, Rule 3: Wood-burning Devices, approval of proposed amendments to Regulation 1 and Regulation 5, and certification of the draft Environmental Impact Report.

XI. REFERENCES

Association of the Bay Area Governments, Projections 2007

Boman, B Christoffer, A Forsberg, and Bengt Jarvholm. "Adverse Health Effects from Ambient Air Pollution in Relation to Residential Wood Combustion in Modern Society." <u>Scan J Work Environ Health</u> 29(2003): 251-260.

Dominici, Francesca; Roger Peng, Michelle Bell, Luu Pham, Aidan McDermott, Scott, Zeger, and Jonathan Samet. "Fine Particulate Air Pollution and Hospital Admission for Cardiovascular and Respiratory Diseases." <u>The Journal of the American Medical Association</u>. 295(2006): 1127-1134.

Fairley, David. "Sources of Bay Area Fine Particles." Bay Area Air Quality Management District. Dated April 2008.

Houch, James, Paul Tiegs, Robert McCrillis, Carter Keithley, and John Crouch. "Air Emissions from Residential Heating: The Wood Heating Option Put into Environmental Perspective" <u>U.S.</u> <u>EPA and Air Waster Management Association Conference: Emission Inventory: living in a Global Environment.</u> 1(1998): 373-384.

Naeher, Luke, Michael Brauer, Michael Lipsett, Judith Zelikoff, Christopher Simpson, Jane Koenig and Kirk Smith. "Woodsmoke Health Effects: A Review." <u>Inhalation Toxicology</u>. 19(2007): 67-106.

Sacramento Metropolitan Air Quality Management District, 2007. Staff Report for Proposed Rule 417 – Wood Burning Appliances. Dated June 7, 2007.

Sällsten, Gerd, Pernilla Gustafson, Linda Johansson, Sandra Johannesson, Peter Molnar, Bo Strandberg, Claes Tullin and Lars Barregard. "Experimental Wood Smoke Exposure in Humans." Inhalation Toxicology. 18(2006): 855-864.

Senf, Norbert. "A Comparison of Masonry Fireplace Emission Testing Methods." The Brick Institute of America. 1995.

San Joaquin Valley Air Pollution Control District Rule 4901, "Wood Burning Fireplaces and Wood Burning Heaters." Adopted July 15, 1993.

South Coast Air Pollution Control District Proposed Rule 445, "Wood Burning Appliances." Dated March 13, 2007.

Washington State Department of Ecology, Chapter 173 – 433 WAC. "Solid Fuel Burning Devices." Adopted February 3, 1993.

Woodruff, Tracey, Jennifer D. Parker, Kenneth Schoendorf. "Fine Particulate Matter (PM2.5) Air Pollution and Selected Causes of Postneonatal Infant Mortality in California." <u>Environment Health Perspectives.</u> 114(2006): 786-790.

Proposed New Regulation 6, Rule 3: Wood-burning Devices Staff Report Report On Revisions To 5th Edition Ap-42 Section 1.10:Residential Wood Stoves. Prepared for:Contract No. 68-D2-0160, Work Assignment 50 EPA Work Assignment Officer: Roy Huntley Office of Air Quality Planning and Standards Office of Air and Radiation U. S. Environmental Protection Agency Research Triangle Park, North Carolina 27711 Prepared by:Eastern Research Group, July 29, 1996

EPA-450/2-92-002, <u>Technical Information Document For Residential Wood Combustion</u> <u>Best Available Control Measures</u>, September 1992

Lists of EPA Certified and Exempt Devices: <u>http://www.epa.gov/woodstoves/index.html</u>

EPA Low Mass Fireplace Program link: http://www.epa.gov/woodstoves/programs.html#2008workshop Appendix A Peer-Reviewed Health Studies

Particulate Matter Pyramid of Effects and Pertinent Health Studies

(Note: These are only selected studies that were chosen by the Air District to exemplify the health effects of PM. Refer to the EPA listed health studies for a comprehensive listing considered for NAAQS revision.)

Lung function decrements, inflammation and permeability, susceptibility to infection, cardiac effects

Author	Journal	Factoid
Kunzli, N. et al. 2005	Environmental Health	The study showed a 4.3% increase in carotid artery intima-media thickness (CIMT) per 10 μ g/m ³
	Perspectives	PM _{2.5} , which is epidemiologic evidence of an association between atherosclerosis and PM _{2.5} .
Gauderman, W.J. et al.	New England Journal	An eight year study of more than 1,700 children (average age, 10 years) from 12 southern California
2004	of Medicine	communities, found that the proportion of children with low lung function was about five times greater
		in the community with the highest level of PM _{2.5} compared with the community with the lowest levels.

Respiratory symptoms, medication use, asthma attacks

Author	Journal	Factoid
Mar, T.F. et al. 2004	Inhalation Toxicology	Strong association was found between cough and PM _{2.5} in children.
Rabinovitch, N. et al.		In a two-year study of schoolchildren with severe asthma, peak concentrations of PM _{2.5} were found
2006	Respiratory and Critical	to be associated with increase use of asthma medication.
	Care Medicine	

Doctor visits, school absences

Author	Journal	Factoid	
Ransom, M.R. and Pope, C.A. III 1992	Environmental Research	A study of kindergarten children found that a 100 μ g/m ³ increase in the 28-day moving average of PM ₁₀ was associated with a 40% increase in overall school absences. This association was	
		observed even at PM ₁₀ levels below 150 μ g/m ³ .	

ER visits, hospital admissions

Author	Journal	Factoid	
	Journal of the	A study of 11.5 million Medicare participants found 1.28% increase in hospital admission rate for	
Dominici, F. et al. 2006	American Medical	heart failure per 10 μ g/m ³ increase in same-day PM _{2.5} . Short-term exposure to PM _{2.5} increases the	
	Association	risk for hospital admission for cardiovascular and respiratory diseases.	
Metzger, K.B. et al.	Epidemiology	Cardiovascular disease emergency department visits were associated with PM _{2.5} . Associations were	
2004		strongest with same-day PM _{2.5} levels.	

Death

Death			
Author	Journal	Factoid	
Chen, L. H. et al. 2005	Environmental Health	In females, the relative risk for fatal coronary heart disease (CHD) with each 10 μ g/m ³ increase in	
	Perspectives	PM _{2.5} was 1.42. Those exposed to levels greater than 38 µg/m ³ PM _{2.5} were 2.3 times more likely	
		to die of CHD than those living in areas where concentrations were less than or equal to 25 μ g/m ³ .	
Pope, C.A. et al. 2002	Journal of the American	A study of approximately 1.2 million adults found a 6% and 8% increased risk of cardiopulmonary and lung cancer mortality, respectively, for each 10 μ g/m ³ elevation in long-term average PM _{2.5}	
	Medical Association		
		ambient air concentration.	
Pope, C.A. et al. 2004	Circulation	Statistically robust associations between PM _{2.5} and overall cardiovascular disease mortality were	
		observed. Fine particulate air pollution is a risk factor for cardiovascular disease mortality.	

Bibliography

Chen, L.H.; Knutsen, S.F.; Shavlik, D.; Beeson, W.L.; Peterson, F.; Ghamsary, M.; Abbey, D. (2005) The association between fatal coronary heart disease and ambient particulate air pollution: Are females at greater risk? Environ. Health Perspect. 113:1723-1729

Dominici, F.; Peng, R.D.; Bell, M.L.; Pham, L.; McDermott, A.; Zeger, S.L.; (2006) Fine particulate air pollution and hospital admission for cardiovascular and respiratory diseases. J. Am. Med. Assoc. JAMA 295: 1127-1134

Gauderman, W.J.; Avol, E.; Gilliland, F.; Vora, H.; Thomas, D.; Berhane, K.; McConnell, R.; Kuenzli, N.; Lurmann, F.; Rappaport, E.; Margolis, H.; Bates, D.; Peters, J. (2004) The effect of air pollution on lung development from 10 to 18 years of age. N. Engl. J. Med. 351:1057-1067.

Kunzli, N.; Jerrett, M.; Mack, W.J.; Beckerman, B.; LaBree, L.; Gilliland, F.; Thomas, D.; Peters, J.; Hodis, H.N. (2005) Ambient air pollution and atherosclerosis in Los Angeles. Environ. Heath Perspect. 113:201-206.

Mar, T.F.; Larson, T.V.; Stier, R.A.; Claiborn, C.; Koenig, J.Q. (2004) An analysis of the association between respiratory symptoms in subjects with asthma and daily air pollution in Spokane, Washington. Inhalation Toxicol. 16:809-815.

Metzger, K.B.; Tolbert, P.E.; Klein, M.; Peel, J.L.; Flanders, W.D.; Todd, K.H.; Mulholland, J.A.; Ryan, P.B.; Frumkin, H. (2004) Ambient air pollution and cardiovascular emergency department visits. Epidemiology 15:46-56.

Pope, C.A., III; Burnett, R.T.; Thun, M.J.; Calle, E.E.; Krewski, D.; Ito, K.; Thurston. G.D. (2002) Lung Cancer, Cardiopulmonary Mortality, and Long-term Exposure to Fine Particulate Air Pollution. J. Am. Med. Assoc. JAMA 287:1132-1141

Pope, C.A., III; Burnett, R.T.; Thurston, G.D.; Thun, M.J.; Calle, E.E.; Krewski, D.; Godleski, J.J. (2004) Cardiovascular mortality and long-term exposure to particulate air pollution: epidemiological evidence of general pathophysiological pathways of disease. Circulation 109:71-77.

Rabinovitch, N.; Strand, M.; Gelfand, E.W. (2006) Particulate levels are associated with early asthma worsening in children with persistent disease. Am. J. Respir. Crit. Care Med. 173:1098-1105.

Ransom, M.R.; Pope, C.A., III (1992) Elementary school absences and PM10 pollution in Utah Valley. Environ. Res. 58:204-219.

Appendix B List of EPA Certified and Exempt Devices



List of EPA Exempt Wood Heating Appliances



EPA Wood Heater Program

The United States Environmental Protection Agency (EPA) regulates particulate emissions from wood heating appliances as part of the Clean Air Act's New Source Performance Standard for Residential Wood Heating Appliances at 40 CFR Part 60, Subpart AAA. Wood heating appliances subject to this regulation must have a firebox volume less 20 cubic feet, weigh less 800 kilograms, possess a burn rate less than 5 grams per hour and have an air to fuel ratio less than 35 to 1. The wood stove regulations apply to wood heating appliances intended for residential heating. Appliances such as cookstoves, wood burning furnaces, outdoor wood boilers, coal stoves and fireplaces are not subject to these regulations.

The following is a list of wood heating appliances that have been formally exempted from the EPA wood stove program. The manufacturers of these appliances demonstrated that they do not meet the criteria necessary for EPA wood stove certification by submitting test reports and engineering drawings to the EPA. Please note, the appliances on this list are not EPA certified wood stoves and therefore may not be legal for sale or installation in some jurisdictions in the United States.

Please contact John DuPree at 202-564-5950 should you have questions regarding the EPA Wood Heater Program or EPA certified wood stoves.



EXEMPT APPLIANCES

Manufacturer Model Name	Basis for Exemption
Alpha Energy Designs	
815 D Street Lewiston ID 83501	
, USA 208-746-5502	
Alpha A20 Fireplace Insert	Burn Rate > 5kg/hr
Alternative Energy Northwest, Incorporated	
16311 Smokey Point Blvd Arlington WA 98223	
, USA 206-652-8124	
2001 Pellet Stove	Air-to-Fuel Ratio > 35:1
American Energy Systems R.D.M.	
50 Academy Lane Hutchinson MN 55350	
, USA 612-587-6565	
Magnum ZC	Burn rate > 5 kg/hr
American Road Equipment Company 4201 North 26th Street Omaha NE 68111	
, USA	
402-451-2575 Erik Jr. Elite M	Air-to-Fuel Ratio > 35:1
Andersen Mfg., Inc.	
3125 N. Yellowstone Box 434D Idaho Falls 'ID 83401	
USA (208) 523-6460	
Elco Fireplace	Burn Rate > 5 kg/hr

Aqua II Manufacturing

2421 west Clemmonsville road Winston Salem NC 27127 USA

(919)768-4800

Aqua II Water Stove

Qualifies as Furnace

Qualifies as Boiler

Qualifies as a Furnace.

Weight > 800 Kg

Burn Rate > 5 Kg/hr

Burn Rate > 5 Kg/hr

Burn Rate > 5 Kg/hr

Aqua-Therm

Route 1, Box 1 Brooten MN 56316 USA

612-346-2264

Aqua-Therm 145, 275, 345

Ardisam

1690 Elm Street Cumberland WI 54829

MF3500

Biofire, Inc.

3220 Melbourne Salt Lake City UT 84106

USA

801-486-0266

3x3, 4x3, 4x4, 5x3

Century Manufacturing Company, Inc.

1620 East 20th Street P.O. Box 1744 Joplin ' MO 64801 USA (417) 624-1480 CO-28-WG

CO-36 Fireplace Furnace

CFM Corporation (Vermont Castings, Inc.)

Route 107, Box 501 Bethel VT 05032 , USA (802) 234-2300 Dauntless Fireplace

Cool Country Enterprises

P.O. Box 786 41508 Maycreek Road Gold Bar 'WA 98251 USA 360-793-2110 Earth Friendly P.S.

Air-to-fuel ratio > 35:1.

Country Flame Technologies, Inc. 900 George Street Marshfield MO 65706 USA 417-466-7161 Air-to-fuel Ratio > 35:1 NPS-1000 **Country Stoves, Inc.** Air to Fuel Ratio PS 40 & PI 40 Dovre, Inc. 401 Hankes Avenue Aurora IL 60505 USA (312) 844-3353 Qualifies as Coal Stove Focus II, Model FOC2 Sunburst II 2100 Burn Rate > 5 kg/hr **Dumont Refrigeration Corp.** P.O. Box 148 Monmouth ME 04259 USA 207-933-4811 Qualifies as Boiler Temptest 150, 350 Earthstone 2733 Mariquinta Street Suite 101 Long Beach' CA 90803 USA 310-434-7095 Wood-fired ovens Earthstone Wood Burning Ovens 60, 90, 130 ECOHEAT of Canada Inc.

P.O. Box 93110, 1450 Headon Road Burlington, Ontario , L7M 4A3

Canada 905-331-2702 Ecoheat Cookstove

Energy Equipment and Manufacturing Company 615 South 32nd Avenue Yakima WA 98902 USA 509-457-1108 Energy Hearth Fireplace Furnace Burn Rate > 5 Kg/hr England's Stove Works, Inc. 589 S. Five Forks Road Monroe VA 24574 USA (804) 929-0120

Model 25-PDV and 55-SHP22Air-To-Fuel ratio > 35:1Models 25-PDVC and 55-SHP10Air-to-Fuel-Ratio > 35:1Models 25-PDVC and 55-SHP10Air-to-Fuel-Ratio > 35:1

GEMSTAR Fireplace Co., Ltd.

6265 19th Stre	et
Surrey, B.C.	V3S 5M8
,	
Canada	
604-530-9060	
GEMSTAR	

Gibraltar Stoves, Inc.

512 - 72nd Street Holmes Beach FL 34217 , USA

813-779-2217 LCC, MCC, SCC, CFS, CFI & DDI

Hardy Manufacturing Co., Inc.

Route 4, Box 156 Philadelphia MS 39350 USA 601-656-5866

Hardy, Hardy Jr.

Hearth and Home Technologies

1445 North Highway Colville WA 99114 USA 509-684-3745 Quadrafire 1000 Pellet Stove Quadrafire 1000 Pellet Stove Air-to-Fuel Ratio > 35:1

Classified as Coal Stove

Qualifies as Boiler

Burn Rate > 5 Kg/hr. Air-to-Fuel ratio > 35-to-1

Hearth & Home Technologies

PEL-30 Contour	Air-to-Fuel Ratio > 35
Heartland Appliances, Inc.	
1050 Fountain Street North Cambridge Ontario N3H 4R7	
Canada (519)743-8111	
A-19-3 Oval Woodburning	Cookstove
A263 Sweetheart	Cookstove
Artisan	Cookstove
Heating Energy Systems, Inc.	
P.O. Box 593 14300 SE Industrial Way Clackamas 'OR 97015 USA	
503-786-4004	
Trailblazer Classic 1600PS	Air-To-Fuel Ratio > 35:1
Heatmor Outdoor Wood Burning Furnaces Highway 11 East, Box 787	
Warroad, MN 56763	
, USA	
218-386-2769	
100CSS, 175SSE,200CSS, 400CSS and 400DCSS	Qualifies as Furnace
Hicks Waterstoves & Solar System	
2541 South Main Street Mt. Airy NC 27030	
, USA 919-789-4977	
500, 700, 1000 gallon waterstoves	Qualifies as Boile
High Energy Manufacturing	
Vermillion Bay Ontario 54829	
, Canada POV 2VO	
J2000	Qualifies as a Furnace

Jensen Metal Products, Inc.	
7800 Northwestern Avenue	
Racine WI 53406	
, USA	
(414)886-9318	
Models 24A,24AC,30A & 30AC	Qualifies as Furnace
Ka-Heat Kachelofen, Ltd.	
R.R. NO4, 670 Packer Road Roseneath, Ontario K0K 2X0	
,	
Canada	
905-352-3848	Durp roto y 5 kg/br
FK07 and FK09	Burn rate > 5 kg/hr
Klass Waterstove	
4931 Elkorn Ct.	
Salem OR 97301	
USA	
503-391-2880	
Klass Waterstove	Qualifies as Furnace
L.B. Brunk & Sons, Inc.	
10460 S.R. 45N	
Salem OH 44460	
, USA	
(216) 332-4297	
120, 150, 190	Qualifies as Furnace
Lamppa Manufacturing & Distributing Co., Inc.	
P. O. Box 422	
Tower MN 55790	
USA	
218-753-2330	
Kuuma Wood Sauna Stove	Air-To-Fuel Ratio > 35:1
Lennox Hearth Products	
1110 West Taft Ave.	
Orange CA 92865	
, USA	
714-921-6100	
Whitfield Profile 20 / Optima 20	Air-to-Fuel ratio < 35:1
Whitfield Profile 30 / Optima 3	Qualified for exemption.
Whitfield Renaissance WW 1 Pellet Stove	Air-To-Fuel Ratio > 35:1

Model Name

Majco Building Specialties, L.P.	
1000 East Market Street	
P.O. Box 800	
Huntington 'IN 46750 USA	
(219) 356-8000	
Majestic BFC 36	Burn rate > 5 kg/hr.
Model FC-36	Burn rate > 5kg/hr.
National Steelcrafters of Oregon	
P.O. Box 2501	
Eugene OR 97402	
, USA	
(503) 683-3210	
P24FS and P24I	Air-to-Fuel Ratio > 35:1
P2700FSA	Air-to-Fuel Ratio > 35:1
Nature's Furnace, Inc.	
3338 Ute Avenue	
Waukee IA 50263	
USA	
515-987-2397	
Biomass Reactor	Qualifies as Furnace.
NHC Inc.	
317 Stafford Avenue	
Morrisville VT 05661	
USA	
802-888-5232	
L07	Cookstove
Model American Heritage Wood Burning Stove	Burn Rate > 5 Kg/hr
	Burn Rate > 5 Kg/hr

23 Hack Green Road Pound Ridge NY

Pound Ridge NY 10576 USA (914) 764-5679 Rais #2,#3,#4,#86,#101,#106,#115

Cookstove

Reed Metal Works, Inc.	
HC2, Box 656	
Warroad MN 56763	
USA 218-386-2769	
JR Heatmor Model 200CSS and 400CSS	Qualifies as Furnace.
Reliant Industries, Inc. 333 Industrial Dr. #3	
Placerville CA 95667-6849	
, USA	
916-622-5887	
Essex	Air-to-Fuel Ratio > 35:1
Reliant Tempest Pellet Stove	Air-To-Fuel > 35:1.
Riteway-Dominion Manufacturing Company, Inc.	
1680 Country Club Road	
Box 5 Harrisonburg 'VA 22801	
Harrisonburg 'VA 22801 USA	
(703) 434-3800	
Omni I, Omni II	Qualifies as Furnace.
	Qualifies as Furnace.
RJM Manufacturing, Inc.	Qualifies as Furnace.
RJM Manufacturing, Inc. Route 5, Box 190 Chippewa Falls WI 54729	Qualifies as Furnace.
RJM Manufacturing, Inc. Route 5, Box 190	Qualifies as Furnace.
RJM Manufacturing, Inc. Route 5, Box 190 Chippewa Falls , WI 54729	Qualifies as Furnace.
RJM Manufacturing, Inc. Route 5, Box 190 Chippewa Falls , WI 54729 USA	Qualifies as Furnace. Qualifies as Furnace
RJM Manufacturing, Inc. Route 5, Box 190 Chippewa Falls WI 54729 USA 715-723-9667	
RJM Manufacturing, Inc. Route 5, Box 190 Chippewa Falls WI 54729 USA 715-723-9667 Energy King Furnace 120, 145, 185 Royal Crown European Fireplaces, Inc. 333 East State, Suite 206	
RJM Manufacturing, Inc. Route 5, Box 190 Chippewa Falls WI 54729 USA 715-723-9667 Energy King Furnace 120, 145, 185 Royal Crown European Fireplaces, Inc.	
RJM Manufacturing, Inc. Route 5, Box 190 Chippewa Falls WI 54729 USA 715-723-9667 Energy King Furnace 120, 145, 185 Royal Crown European Fireplaces, Inc. 333 East State, Suite 206 Rockford, IL 61104 USA	
RJM Manufacturing, Inc. Route 5, Box 190 Chippewa Falls WI 54729 USA 715-723-9667 Energy King Furnace 120, 145, 185 Royal Crown European Fireplaces, Inc. 333 East State, Suite 206 Rockford, IL 61104 USA 815-968-2022	Qualifies as Furnace
RJM Manufacturing, Inc. Route 5, Box 190 Chippewa Falls WI 54729 USA 715-723-9667 Energy King Furnace 120, 145, 185 Royal Crown European Fireplaces, Inc. 333 East State, Suite 206 Rockford, IL 61104 USA	
RJM Manufacturing, Inc. Route 5, Box 190 Chippewa Falls WI 54729 USA 715-723-9667 Energy King Furnace 120, 145, 185 Royal Crown European Fireplaces, Inc. 333 East State, Suite 206 Rockford, IL 61104 USA 815-968-2022	Qualifies as Furnace
RJM Manufacturing, Inc. Route 5, Box 190 Chippewa Falls WI 54729 USA 715-723-9667 Energy King Furnace 120, 145, 185 Royal Crown European Fireplaces, Inc. 333 East State, Suite 206 Rockford, IL 61104 USA 815-968-2022 100-0, 100-2, 200-0, 200-3, 202-1, 202-4, 206-0 RSF Energy Ltd. 801 St Nicholas	Qualifies as Furnace
RJM Manufacturing, Inc. Route 5, Box 190 Chippewa Falls WI 54729 USA 715-723-9667 Energy King Furnace 120, 145, 185 Royal Crown European Fireplaces, Inc. 333 East State, Suite 206 Rockford, IL 61104 USA 815-968-2022 100-0, 100-2, 200-0, 200-3, 202-1, 202-4, 206-0 RSF Energy Ltd.	Qualifies as Furnace
RJM Manufacturing, Inc. Route 5, Box 190 Chippewa Falls WI 54729 USA 715-723-9667 Energy King Furnace 120, 145, 185 Royal Crown European Fireplaces, Inc. 333 East State, Suite 206 Rockford, IL 61104 USA 815-968-2022 100-0, 100-2, 200-0, 200-3, 202-1, 202-4, 206-0 RSF Energy Ltd. 801 St Nicholas St Jerome QC J7Y 4C7 Canada	Qualifies as Furnace
RJM Manufacturing, Inc. Route 5, Box 190 Chippewa Falls WI 54729 USA 715-723-9667 Energy King Furnace 120, 145, 185 Royal Crown European Fireplaces, Inc. 333 East State, Suite 206 Rockford, IL 61104 USA 815-968-2022 100-0, 100-2, 200-0, 200-3, 202-1, 202-4, 206-0 RSF Energy Ltd. 801 St Nicholas St Jerome QC J7Y 4C7 Canada 450-565-6336	Qualifies as Furnace Weight > 800 Kg
RJM Manufacturing, Inc. Route 5, Box 190 Chippewa Falls WI 54729 USA 715-723-9667 Energy King Furnace 120, 145, 185 Royal Crown European Fireplaces, Inc. 333 East State, Suite 206 Rockford, IL 61104 USA 815-968-2022 100-0, 100-2, 200-0, 200-3, 202-1, 202-4, 206-0 RSF Energy Ltd. 801 St Nicholas St Jerome QC J7Y 4C7 Canada 450-565-6336 Omega	Qualifies as Furnace Weight > 800 Kg Burn Rate > 5 Kg/hr
RJM Manufacturing, Inc. Route 5, Box 190 Chippewa Falls WI 54729 USA 715-723-9667 Energy King Furnace 120, 145, 185 Royal Crown European Fireplaces, Inc. 333 East State, Suite 206 Rockford, IL 61104 USA 815-968-2022 100-0, 100-2, 200-0, 200-3, 202-1, 202-4, 206-0 RSF Energy Ltd. 801 St Nicholas St Jerome QC J7Y 4C7 Canada 450-565-6336	Qualifies as Furnace Weight > 800 Kg

Coalmaster C6-88

Woodchief FP6-88U & FP6-88WCU

Model Name	Basis for Exemption
Scott Stoves, Inc.	
P.O. Box 1033	
Hayden Lake ID 83835	
USA	
208-772-7310	
Pellet Stove Model 1	Air-to-Fuel Ratio > 35:1
Sherwood Industries, Ltd.	
6782 Oldfield Road Saanichton BC V8M 2A3	
Canada 604-652-6080	
EF 3, Meridian and VF 100	Air to Fuel Ratio
Empress/Windsor	Air to Fuel Ratio
Vista Flame Envirofire EF II	Air to Fuel Ratio
Vista Flame Envirofire Evolution Model EF 5/VF 5	Air to Fuel Ratio
Vista Flame Envirofire Pellet Stove	Air to Fuel Ratio
Snorkel Stove Company	
108 Elliott Avenue West Post Office Box 20068 Seattle 'WA 98102 USA 206-283-5701	
Snorkel, Scuba Hot Tub Heater	Hot Tub Heater
Stove Builder International Inc.	
1700 Leonharmel Street Quebec City Quebec G1N 4R9 Canada 418-527-3060	
Series EE1200 Acorn	Minimum burn rate greater than
Suburban Manufacturing Company	
P.O. Box 399 676 Broadway Street Dayton 'TN 37321 USA (615) 775-2131	
Coalchief CC6-88	Coal Stove

Coal Stove Coal Stove Burn Rate > 5.0 kg/hr

9

Model Name	Basis for Exemption
Taylor Products, Inc.	
P.O. Box 518 Elizabethtown NC 28337	
, USA (919) 862-2576	
Taylor Outside Wood Fired Hot Water Furnace	Qualifies as Furnace.
The Maxson Company/Acucraft Fireplace Systems	
3	
Z-Max	Burn Rate > 5 Kg/hr
The New Alberene Stone Company	
P.O. Box 300 Schuyler VA 22969	
, USA	
804-831-2228	
H 950, HPU 950	Weight > 800 Kg
HU 2850, HU 3750	Weight > 800 Kg
KTU 1650, KTU 1650L, KTU 1900L	Weight > 800 Kg
LLU 1150 1H, LLU 1150 2H, LU 2150, HU 3750, LU2750	Weight > 800 Kg
LU 1900, KTLU 1800L, TLU 2700L, TLU 2800L, TLU3300	Weight > 800 Kg
P&M 1450, P&M 1500, P&M 2050	Weight > 800 Kg
SKU 850	Weight > 800 Kg
TU 1100	Weight > 800 Kg
	Weight > 800 Kg
TU 1400, TU 1400L	
	Weight > 800 Kg

Nevada City NV 95959	
USA	
(916) 273-1976	
Echo	Air-to-Fuel Ratio > 35:1
Focus II, FOC2	Coal Stove
Thompson, Design E	Air-to-Fuel Ratio > 35:1

Turbo-Burn, Inc.

4225 E Joseph Spokane WA 99207 , USA (509) 487-3609 TB-1 & TB-2

Qualifies as Furnace.

U.S. Stove Company	
227 Industrial Park Drive South Pittsburg TN 37380	
USA ,	
(615) 837-2100	
Logwood 2421	Burn Rate > 5 Kg/hr
Model 1261	Burn Rate > 5 kg/hr
MODEL 127	Burn rate > 5 kg/hr
MODEL 4300	Burn Rate > 5 Kg/hr
Paragon 5440	Air-To-Fuel Ratio > 35:1
Tri-Star 5448-Q	Air-To-Fuel Ratio > 35:1
Unique Functional Products	
135 Sunshine Lane San Marcos CA 92069	
, USA (619) 744-1610	
UFP Free Heat Machine	Fireplace Accessory
Vogelzang International Incorporated	
400 West 17th Street Holland MI 49423	
USA	
(616) 396-1911 BK50E, BK100E, BK150E	Burn Rate > 5.0kg/hr
	Burn Rate > 5.0kg/hr
BX42E, FS260E, HH005, P205E, PB65XL, SR57E	Burn Rate > 5.0kg/hr
VG450ELG, VG450EL, VG450ELGB, VG650ELGB, VG810CL	
Waterford Stanley Limited	
Bilberry Waterford	
Ireland 011-353-51-302300	
The Stanley Cookstove	Qualifies as Cookstove
Wolf SteelLimited	
24 Napolean Road	
Barrie Ontario Canada	
, Canada L4M 4Y8	
NPS 40	Qualifies as a Furnace.
NZ6000	Qualifies as a Furnace.

Manufacturer Model Name	Basis for Exemption
Wood-aire	
P.O. Box 296 Commerce OK 74339	
3225 Fireplace Furnace	Burn Rate > 5 Kg/hr

N.B.: This list only shows those appliances for which manufacturers have requested and been granted exemption by EPA. Other appliances may exist which are exempt but for which EPA has not made a determination. EPA does not require manufacturers of exempt appliances to demonstrate that their products are exempt. However, to appear on this list, a manufacturer must submit documentation or test data from an accredited testing laboratory.

Other States and localities may have other exempt appliance policies which differ from EPA's policy.



*

List of EPA Certified Wood Stoves March 12, 2008



EPA Wood Heater Program

Enclosed is the list of wood stoves certified by the United States Environmental Protection Agency. An EPA certified wood stove or wood heating appliance has been independently tested by an accredited laboratory to meet a particulate emissions limit of 7.5* grams per hour for noncatalytic wood stoves and 4.1* grams per hour for catalytic wood stoves. All wood heating appliances subject to the New Source Performance Standard for Residential Wood Heaters under the Clean Air Act offered for sale in the United States are required to meet these emission limits. An EPA certified wood stove can be identified by a temporary paper label attached to front of the wood stove and a permanent metal label affixed to the back or side of the wood stove (See examples below). Please contact John DuPree at 202-564-5950 should you have questions regarding a particular model line or manufacturer.



Wood stoves offered for sale in the state of Washington must meet a particulate emissions limit of 4.5 grams per hour for non catalytic wood stoves and 2.5 grams per hour for catalytic wood stoves.



Certified Wood Heaters

Manufacturer		Emissions (g/hr)	Efficiency	Heat Output (BTU/hr)	
Aladdin Hearth Produ 1445 North Highway Colville WA991 USA 509-684-3745					
http://www.aladdinhearth	n.com/				
Sunburst II Model 220					
	Noncatalytic	4.4	63 %	11500-36300	
American Road Equip 4201 North 26th Street Omaha NE6817 USA 402-451-2575					
Erik SW II Catalytic E	nvironmentalist SSW-1000				
	Catalytic	1.2	72 %	9800-46900	
Amesti LTDA Jose Miguel Carrera N 6 Santiago Chile ,					
Rondo 450	Noncatalytic	4.0	63 %	11,842-24,288	

Model Name	Emissions (g/hr)	Efficiency	Heat Output (BTU/hr)	
Appalachian Stove & Fabricators, Inc. 329 Emma Road Asheville NC28806 , USA (828) 253-0164				
http://www.appalachianstove.com/				
28 CD Catalytic	4.5	72 %	9500-16300	
32-BW-XL-88, Gemini-XLB 1989 Catalytic	4.0	72 %	8400-19800	
36-BW-1988 Catalytic	3.9	72 %	9500-19300	
Heritage Classic A, T16, Cast heat & Catskill Noncatalytic	4.4	63 %	10,300-31,200	
Heritage Classic; Noncatalytic	6.8	63 %	11057-31327	
Model 30-CD Catalytic	3.7	72 %	8500-21400	
Model 32-BW Catalytic	2.5	72 %	10400-24500	

Model Name	e	Emissions (g/hr)	Efficiency	Heat Output (BTU/hr)	
Model 36 BW	Catalytic	3.3	72 %	10600-30200	
Model 360-CR	Catalytic	2.8	72 %	10600-29100	
Model 52 WXL 1988	Catalytic	4.2	72 %	10500-15400	
Trailmaster 4N1-XL	Catalytic	4.7	72 %	9600-19600	
Trailmaster Model 4	N1-XL II Catalytic	3.4	72 %	10100-26900	
Archgard Industries, 7116 Beatty Dr. Mission BCV2 Canada 604-820-8262					
http://www.archgard.com	m/				
Chalet 1600 and Ch	alet 1600 Insert Noncatalytic	2.9	63 %	10,611-29,181	
Chalet 1800	Noncatalytic	3.6	63 %	10,700-35,500	

Model Name		Emissions (g/hr)	Efficiency	Heat Output (BTU/hr)
Optima PS1	Noncatalytic	0.9	63 %	10,196-29,581
Austroflamm Industries Inc. 1007 International Drive Oakdale PA15071-922 USA 724-695-2430	,			
http://www.austroflamm.com/				
Esprit Wood 119.1	Noncatalytic	6.3	63 %	11400-43600
Integra C1121	Pellet	2.7	78 %	9300-31100
Irony M	Pellet	6.6	63 %	11800-46800
Barbeques Galore/Pricotech 45 Princes Road West Auburn 02144 , Australia +61 363811322				
http://www.tasmaniacentral.tas.g	ov.au/saxon/			
Rosewood	Noncatalytic	2.7	63 %	11600-36200

М	odel Name		Emissions (g/hr)	Efficiency	Heat Output (BTU/hr)
Blaze King In 146 A Street Walla Walla USA 509-522-2730	ndustries, Inc. WA99362 ,				
http://www.bla	zeking.com/				
Blaze King	g, Auto Light PAL-4000	Pellet	2.5	78 %	12200-33700
Blaze Kinţ	g KEJ 1107	Catalytic	1.8	72 %	9100-39800
Blaze King	g KEJ-1102	Catalytic	3.9	72 %	7900-42600
Blaze King	g, King Catalytic Insert KE	l-1300 Catalytic	2.2	72 %	10100-34500
Blaze Kin(g, King Catalytic KEJ-1101	Catalytic	1.9	72 %	9000-35300
Blaze King	g PEJ 1003	Catalytic	3.5	72 %	10300-41600
Blaze King	g, Princess Catalytic PEJ-′	1002 Catalytic	3.7	72 %	8400-35400

Model Name		Emissions (g/hr)	Efficiency	Heat Output (BTU/hr)	
Blaze King Princess Insert Model F	PI 1010 Catalytic	2.8	72 %	9,300-31,200	
Blaze King, Royal Guardian RGT-3 N	3001 Noncatalytic	5.8	63 %	9400-39800	
Blaze King, Royal Heir RHT-2100	Catalytic	3.0	72 %	6800-57100	
Blaze King, Royal Heir RHT-2200,	2250 Catalytic	2.5	72 %	7700-31100	
Briarwood II/90	Noncatalytic	3.5	63 %	10600-36000	
Eagle/Pioneer E90, PZ-90, Briarwo	ood XE-90, XEI-90 Noncatalytic	5.2	63 %	13500-38000	
Heat Pro C110	Catalytic	2.8	72 %	9600-32400	
Heat Pro C210	Catalytic	2.1	72 %	10700-43300	
Princess Insert Model PI 1010A	Catalytic	2.0	72 %	7,200-29,500	

Model Name		Emissions (g/hr)	Efficiency	Heat Output (BTU/hr)	
Princess PEJ 1006					
	Catalytic	2.4	72 %	12000-35600	
Ceramiche Savio di Elio & C. s 10010 Torre Canavese , Italy	S.n.C.				
http://www.ceramichesavio.it/uk/de	fault.htm				
Catellante di Castellante and Re	al Castillo di Ague Mo	del CS1			
	Noncatalytic	5.1	63 %	11200-40800	
Real Castelllo di Moncaueri/Cas	tllo Della Venaria				
	Noncatalytic	5.6	63 %	10100-24200	
CFM Corporation Route 107, P.O. Box 501 Bethel VT05032 , USA 802-234-2300					
http://www.cfmcorp.com/					
Aspen 1920 & Plymouth HWS10)				
	Noncatalytic	4.3	63 %	9100-18000	
CW2500X00, CW2500X02, JW2	2500X00,CJW2500X02 Noncatalytic	2, DW2500 and 4.7	I JW2500X10 63 %	9500-57800	
	Noncalarylic	7.7	00 70	5500-57,000	
DutchWest Large 2479	Noncatalytic	1.3	63 %	11,300-26,500	

Model Name		Emissions (g/hr)	Efficiency	Heat Output (BTU/hr)			
DutchWest Medium 2478	Noncatalytic	1.5	63 %	10,600-25,300			
DutchWest Small Model	Noncatalytic	1.4	63 %	7,800-25,100			
EWF 30	Noncatalytic	3.5	63 %	11,100-40,500			
FW247001 to FE247004 and JW	/1000PF1 Noncatalytic	5.0	63 %	11500-18900			
Model EWF 36A	Catalytic	2.4	72 %	11,300-75,500			
Vermont Castings Defiant 1610	Noncatalytic	2.9	63 %	10,000-30,000			
CFM Corporation (Jacuzzi Leisure Products, Inc.) Route 107, P.O. Box 501 Bethel VT05032 , USA 802-234-2300							
Campbell/Jacuzzi FW300005-FV	W300008 & FW30001	9-FW300027,					
	Noncatalytic	4.4	63 %	12000-55100			

Model Name		Emissions (g/hr)	Efficiency	Heat Output (BTU/hr)	
S27X/S28X & FW27 Series,	CJW1500L02, JW1500L	10 and JW1500	P10, FW1500,	DW1500	
	Noncatalytic	4.4	63 %	10300-29200	
CFM Corporation (Vermont Route 107, Box 501 Bethel VT05032 , USA (802) 234-2300 http://www.vermontcastings.cor					
2370	Catalytic	1.0	72 %	5700-18300	
2370	Noncatalytic	3.0	72 %	10.094-27,550	
Aspen Model 1920	Noncatalytic	6.3	63 %	10100-26400	
C.D. Adirondack Wood Heate	er FA267CL Catalytic	3.7	72 %	8400-40000	
C.D. Extra-Lg. Federal Conve	ection Heater FA288CCL Catalytic	- 2.6	72 %	8400-38700	
C.D. Federal "A Plus" FA224,	ACL Catalytic	3.5	72 %	7200-30000	

Model Name		Emissions (g/hr)	Efficiency	Heat Output (BTU/hr)	
C.D. Large Federal Box Heater	FA209CL				
-	Catalytic	4.3	72 %	9000-25600	
C.D. Lg. Fed. Convection Heate	er FA264CCL, FA2640	CCR			
	Catalytic	1.6	72 %	6600-26700	
C.D. Rocky Mountain Heater FA	211CL				
	Catalytic	2.9	72 %	6800-27800	
C.D. Sequoia FA455					
	Catalytic	3.6	72 %	8700-60300	
C.D. Small Federal Box Heater FA207CL					
C.D. Smail Federal Box Healer	Catalytic	4.3	72 %	6200-28000	
C.D. Small Federal Convection	Catalytic	2.8	72 %	7000-30600	
	,		//		
Century/Dutchmaster FW and C	DW Noncatalytic	1.0	63 %	11,800-32,300	
	Noncatalytic	1.0	03 /0	11,800-32,300	
Defiant 1610					
	Noncatalytic	0.0	0 %		
Defiant 1910 & 1945					
	Catalytic	0.8	72 %	10600-44400	

Model Name		Emissions (g/hr)	Efficiency	Heat Output (BTU/hr)	
Defiant Encore	Catalytic	0.6	72 %	6200-32900	
Defiant Encore 2140	Catalytic	1.8	72 %	9000-41300	
Defiant Encore 2550 (Formerly 21	90) Catalytic	1.6	72 %	8700-41700	
Dutchwest Extra Large Convectior	n 2462 Catalytic	1.3	72 %	8300-28000	
Dutchwest Large Convection Heat	er (Model 2461) Catalytic	1.4	72 %	10700-29500	
Dutchwest Small Convection Heat	er #2460 Catalytic	1.1	72 %	6600-27300	
Encore 1450 N/C	Noncatalytic	0.7	63 %	10,600-24050	
EWF36		2.7	72 %	11,800-68,600	
FA224	Catalytic	3.1	72 %	9100-34800	

Model Name		Emissions (g/hr)	Efficiency	Heat Output (BTU/hr)	
FA264	Catalytic	2.2	72 %	9500-31700	
FA288	Catalytic	3.1	72 %	7800-29300	
FA455	Catalytic	1.3	72 %	10400-26500	
Intrepid II 1308	Catalytic	3.1	72 %	10200-22500	
Intrepid II Model 1990	Catalytic	2.1	72 %	8300-26700	
Intrepid II Model 2070	Catalytic	2.4	72 %	9200-19300	
Intrepid Model 1640	Noncatalytic	3.3	63 %	8200-19500	
Madison 1650	Noncatalytic	5.5	63 %	11400-31000	
Model 2170	Catalytic	2.1	72 %	9400-22800	

Model Name		Emissions (g/hr)	Efficiency	Heat Output (BTU/hr)	
Resolute Acclaim 0041	Catalytic	5.1	72 %	8700-30900	
Resolute Acclaim (Model Numb	er 2490) & TLWS1 Noncatalytic	3.4	63 %	9500-33900	
Seville 1630	Noncatalytic	6.3	63 %	12000-27300	
Seville 1635 and 1600 Insert	Noncatalytic	4.5	63 %	9,900-30,800	
Seville Insert	Noncatalytic	5.5	63 %	10200-27400	
WinterWarm Fireplace Insert Model 1280 Catalytic		2.1	72 %	10300-30000	
WinterWarm Small Insert Mode	l 2080 Catalytic	2.1	72 %	8700-31100	
WinterWarm Small Insert (mode	el 2370) Catalytic	4.0	72 %	9250-21500	

Model Nan	ne	Emissions (g/hr)	Efficiency	Heat Output (BTU/hr)	
Consuming Fire, Inc 12033 Mariposa Road Wrightwood CA9 USA 760-949-2077	2345 ,				
Perfect Hearth	Noncatalytic	3.4	63 %	11,700-38,100	
Country Flame Tech 900 George Street Marshfield MO6 USA 417-466-7161	nnologies, Inc. 55706 ,				
http://www.countryflan	ne.com/				
B-6, B-I	Catalytic	4.6	72 %	9600-48200	
B/A	Catalytic	2.0	72 %	10400-55500	
BBF	Catalytic	3.0	72 %	10500-51400	
BBF-6, BBF-I	Catalytic	3.0	72 %	9500-48600	
Combo Air	Noncatalytic	7.0	63 %	9300-46400	

Model Name		Emissions (g/hr)	Efficiency	Heat Output (BTU/hr)	
E-1/90	Catalytic	1.7	72 %	9600-37800	
E-2	Catalytic	3.3	72 %	13000-34400	
E1-6, E1-I	Catalytic	3.7	72 %	12400-55300	
Inglenook INGW-02	Noncatalytic	4.4	63 %	11,600-38,000	
NC-6D	Noncatalytic	4.7	63 %	11700-54900	
0-2	Catalytic	2.5	72 %	8000-30000	
O-2/90	Catalytic	3.0	72 %	10800-34100	
OV-21	Noncatalytic	4.2	63 %	11700-42200	
OV-2100	Noncatalytic	4.1	63 %	11700-32700	

Model Name		Emissions (g/hr)	Efficiency	Heat Output (BTU/hr)	
OV-2600	Noncatalytic	3.5	63 %	11500-33600	
OV-26BF-I	Noncatalytic	3.7	63 %	11400-41300	
OV-3000	Noncatalytic	2.9	63 %	11800-34000	
Patriot	Noncatalytic	6.9	63 %	11300-34000	
R-6	Catalytic	3.3	72 %	13800-50700	
R/90	Catalytic	1.5	72 %	10600-46800	
S-6, S-I	Catalytic	6.5	72 %	13100-48900	
SBF/A	Catalytic	3.6	72 %	8700-33600	

Model Name		Emissions (g/hr)	Efficiency	Heat Output (BTU/hr)
Country Stoves, Inc. 1502 14th Street NW Auburn WA98071 , USA 253-735-1100				
http://www.countrystoves.com/				
Alpine	Noncatalytic	3.5	63 %	11,455-42,445
C-240 and E-240	Noncatalytic	5.1	63 %	11500-36700
Canyon C310/ST310, Elite E310	Noncatalytic	3.5	63 %	11600-38800
Canyon S310, T-Top Model S310	0 Noncatalytic	3.2	63 %	11400-34900
Converter C-30, C-35	Catalytic	4.0	72 %	8000-49200
Legacy S260, T-TOP S260, CON	IVERTER C260, and E Noncatalytic	ELITE E260 4.1	63 %	11800-48000
Performer C-210, SS210, SA210	and ST210 Noncatalytic	4.2	63 %	9500-36100

Model Name		Emissions (g/hr)	Efficiency	Heat Output (BTU/hr)	
Performer S180, C180, E180	Noncatalytic	6.6	63 %	11400-38700	
PS 40 & PI 40	Pellet	1.1	63 %	7,476-21,343	
Starlite C-20, C-21	Noncatalytic	9.6	63 %	7700-43500	
Starlite C-20, C-21	Noncatalytic	9.6	63 %	7700-43500	
Striker Model S 160/C 160	Noncatalytic	1.6	63 %	12500-41200	
STRIKER S130, C-50L, C130, 0	CA-50, CA-50L, CA-55 Noncatalytic	5.6	63 %	9300-43600	
T-Top C-40, C-45, C-46	Noncatalytic	5.7	63 %	10700-40900	
T-TOP S 240	Noncatalytic	4.9	63 %	11300-42700	

Model Name		Emissions (g/hr)	Efficiency	Heat Output (BTU/hr)
CRD Precision Fabricators Inc Route 5, Box 190 Chippewa Falls WI54729 , USA 715-723-9667	. (Chippewa)			
Energy King Legacy 1600	Noncatalytic	7.0	63 %	11700-23100
Energy King Legacy 1650	Noncatalytic	3.7	63 %	11400-41300
Energy King Legacy 2100	Noncatalytic	3.2	63 %	11000-31100
Energy King Legacy 2150	Noncatalytic	2.9	63 %	11800-34000
Energy King Legacy 900	Noncatalytic	6.5	63 %	10200-30800
Energy King Legacy 950	Noncatalytic	4.2	63 %	11700-42200

Model Name		Emissions (g/hr)	Efficiency	Heat Output (BTU/hr)
Dell Point Technologies 3 Rue Montmartre Blainville QuebecJ7C 2Z6 Canada 514-331-6212	,			
http://www.pelletstove.com/				
DC 2000, Europa	Pellet	0.6	78 %	10400-24100
Derco, Inc./Grizzly Stoves 10005 East U.S. 223 P.O. Box 9 Blissfield MI49228 , USA				
Little Blazer FP-20	Catalytic	4.7	72 %	7200-28400
Little Blazer FP-20	Catalytic	4.7	72 %	7200-28400
Super Achiever FPI-2-LEX	Catalytic	2.4	72 %	9800-34200

Model Name		Emissions (g/hr)	Efficiency	Heat Output (BTU/hr)	
Deville , Charleville , France					
http://www.flamme-bleue.com/en	glish.php				
Deville 7794 - Comfort	Noncatalytic	6.9	63 %	11,300-35,100	
Dovre, Inc. 401 Hankes Avenue Aurora IL60505 , USA (312) 844-3353					
http://www.aladdinhearth.com/					
Heirloom 300 HC	Catalytic	4.5	72 %	11600-45100	
Horizon 500 CC	Catalytic	2.9	72 %	10300-33800	
Horizon 500 CC	Catalytic	3.6	72 %	8300-28000	

Model Name		Emissions (g/hr)	Efficiency	Heat Output (BTU/hr)
Dovre, Incorporated 1445 North Highway Colville WA99114 , USA 509-684-3745				
http://www.aladdinhearth.com/				
Heirloom 390	Catalytic	2.8	72 %	9100-31800
Empire Products, Inc. 5061 Brooks Street Montclair CA91763 , USA 909-399-3355 http://www.empireproductsinc.com	n/			
EF-2100				
	Noncatalytic	5.7	63 %	11,000-42,900
Sweet Home AFX-HT, AFI-HT	Noncatalytic	6.4	63 %	11300-28200
England's Stove Works, Inc. 589 S. Five Forks Road Monroe VA24574 , USA (804) 929-0120				
http://www.englanderstoves.com/				
10-CPM, 49-TRCPM, 49-SHCP	M Pellet	1.6	78 %	10,455-24,566

Model Name		Emissions (g/hr)	Efficiency	Heat Output (BTU/hr)
13-NCMH, 50-SNC13,	Noncatalytic	2.4	63 %	11,579-32,017
22 PIC	Catalytic	5.1	72 %	9000-30200
24 ACD	Catalytic	2.7	72 %	9000-20100
30-NC, 50-TNC30L, 50-TNC300	G Noncatalytic	1.6	63 %	11,950-28,337
Englander 13-NC Summers Hea	at,50-snc Golden Eagle Noncatalytic	e and 50-TNC 1 2.6	Fimber Ridge 63 %	13-NCI/50-TNC131 10,000-29,200
Englander 25-PDV, Summers H	eat 55SHP22, and Tin Pellet	nber Ridge 55T 2.6	RP22 Pellet 78 %	10,700-24,500
Englander Econo Radiant 18PC	Catalytic	3.6	72 %	8500-31000
Englander Fireplace Insert 28JC	Catalytic	4.4	72 %	8400-29100
Englander Freestanding Radian	t 24FC Catalytic	2.4	72 %	7200-35600

Model Name		Emissions (g/hr)	Efficiency	Heat Output (BTU/hr)
Englander Front Loading Fireplace 281	C			
C	Catalytic	2.5	72 %	8200-24400
Englander Front Loading Space Saver	28CC			
C	atalytic	2.7	72 %	7900-25500
Model 18 PC				
C	Catalytic	2.2	72 %	8700-26400
Model 18M-H				
C	Catalytic	2.0	72 %	7800-26900
Model 24IC	atalytic	2.6	72 %	10200-27100
	alaiyiic	2.0	12 70	10200-27100
Pellet Fuel Burning Room Heater	atalytic	3.1	78 %	8200-22400
		0.1	,	0200 22 100
Summers Heat Model 50-SHW20 C	atalytic	2.1	72 %	7200-28600
Summers Heat Model 50-SHW22				
	atalytic	3.8	72 %	9100-25400
Summers Heat Model 50-SHW25				
	Catalytic	2.4	72 %	5400-17400

Model Name		Emissions (g/hr)	Efficiency	Heat Output (BTU/hr)
Eureka Heating PTY Limited 459 Dorset Road Bayswater Victori&153 , Australia 01161397291422 http://www.eureka-heating.com/				
Emerald				
	Noncatalytic	4.4	63 %	11000-35500
Evergreen Marketing, Inc. Suite 310 8196 SW Hall Boulevard Beaverton OR97229 , USA 503-598-7667				
Mohawk 60A				
	Catalytic	3.8	72 %	4700-14300
Evergreen Metal Products Inc. 910 Sleater-Kinney Road S.E. Suite 202 Lacey WA98503 , USA 206-459-0445				
Schrader Pelletmiser 905-P				
	Pellet	1.0	78 %	11000-32700

Model Name		Emissions (g/hr)	Efficiency	Heat Output (BTU/hr)	
F. Huemer Ges. M.B.H. A-4631 Krenglbach Schmieding 25 , Austria					
Austroflamm Wega II	Pellet	1.3	78 %	8500-42000	
Fireplace Products Internation 6988 Venture Street Delta BCV4G 1H4 , Canada 604-946-5155					
http://www.regency-fire.com/					
F1100S, I1100S I1200S , HI200					
	Noncatalytic	3.0	63 %	10600-34700	
F1100S, I1100S Small Flush Ins	ert, F1100S-1 Noncatalytic	3.8	63 %	09400-38700	
F2000M Medium Freestanding S	Stove				
	Noncatalytic	7.1	63 %	11800-34200	
F2100M-Medium Freestanding S	Stoves, I2100M-Mediu Noncatalytic	m Fireplace Ins 3.8	ert 63 %	11700-38700	
F2100MI	Noncatalytic	3.9	63 %	11,300-38,800	

Model Name		Emissions (g/hr)	Efficiency	Heat Output (BTU/hr)	
Fireplace Insert R-16	Noncatalytic	6.6	63 %	11100-32900	
	Torroadaly lie	0.0		11100 02000	
FP90, EX-90/R90 Wood Firepla	ace Noncatalytic	3.8	63 %	11,700-42,300	
	Noncatalytic	0.0	00 /0	11,700 42,000	
H200 Hampton Cast Freestand	-		00.94	40.000 40.400	
	Noncatalytic	3.9	63 %	10,900 - 19,400	
H2100M Hearth Heater Insert			22 34		
	Noncatalytic	3.5	63 %	10800-46900	
Hampton Medium Cast Freesta	-		22 24		
	Noncatalytic	4.2	63 %	10,600-28,500	
I2000M14					
	Noncatalytic	4.5	63 %	11200-42700	
Large Freestanding Stove - F31	-				
	Noncatalytic	4.2	63 %	11900-42900	
Large Freestanding Woodstove					
	Noncatalytic	3.9	63 %	11500-59000	
Medium Freestanding R3, RA3,	, R9				
	Noncatalytic	4.2	63 %	11200-35500	

Model Name		Emissions (g/hr)	Efficiency	Heat Output (BTU/hr)	
Model 2400M, I2400M, S3400, I	HI300, CC75				
	Noncatalytic	3.4	63 %	12000- 36800	
Regency R14-2	Noncatalytic	5.0	63 %	11500-37500	
Small Freestanding R7, RA7, R	5				
	Noncatalytic	8.3	63 %	5900-33500	
Z2500L Zero Clearance Fireplac	ce Noncatalytic	5.2	63 %	10600-39700	
Foundries du Lion S.A. 5 Voie Axiale Couvin 5660 , Belgium + 32 60 31 01 04					
Efel Harmony 386.75	Catalytic	3.8	72 %	7100-51000	
Efel Symphony 387.74	Catalytic	5.1	72 %	10600-49700	
Efel Symphony 390.74	Catalytic	1.8	72 %	10700-33000	

Model Name		Emissions (g/hr)	Efficiency	Heat Output (BTU/hr)
Harmony I	Noncatalytic	4.4	63 %	11800-55000
Harmony IIIB	Noncatalytic	2.7	63 %	11,200-57,300
Model S-33,S-83,H33,R33,X33	Noncatalytic	3.3	63 %	8,600-37,300
Foyers Supreme Incorporated 3594 Jarry East Montreal, Quebec H1Z2G4 ,				
http://www.supremem.com/index.ht	tml			
Supreme Plus	Noncatalytic	7.0	63 %	96,000-16,300
Volcano Plus	Noncatalytic	4.3	63 %	11,310-25,189
Frantech, Inc. 900 George Street Marshfield MO65706 , USA 417-466-7161				
http://www.countryflame.com/				
Seefire 1600 S	Noncatalytic	7.0	63 %	11700-23100

Model Name	e	Emissions (g/hr)	Efficiency	Heat Output (BTU/hr)
Seefire 2100 S	Noncatalytic	3.2	63 %	11000-31100
Seefire 900 S	Noncatalytic	6.5	63 %	10200-30800
Gibraltar Stoves, Inc. 512-72nd Street Holmes Beach FL342 USA 813-779-2217				
LCC, MCC, SCC, CI	FS, CFI & DDI Catalytic	2.8	72 %	8400-28700
GLG Australia Auburn New Australia	,			
Pearl Bay	Noncatalytic	3.8	63 %	11,300-35,300

Мос	lel Name		Emissions (g/hr)	Efficiency	Heat Output (BTU/hr)
Glo King/Pierc P.O. Box 10107 Eugene USA	e Engineered F OR97440 ,	Products Inc.			
400HT		Noncatalytic	7.0	63 %	10000-40200
GK 100 HT		Noncatalytic	3.2	63 %	10600-61400
GK-300HT		Noncatalytic	7.0	63 %	11000-31000
GK-500HT		Noncatalytic	6.4	63 %	10000-22400
Godin Imports 8 Lahave St. South Portland USA 207-773-1920	, Inc. ME04106-490	3			
Nouvelle Ep	oque 3137	Catalytic	3.9	72 %	10500-20700

Model Name		Emissions (g/hr)	Efficiency	Heat Output (BTU/hr)
H.M.F. Forlong and Maisey Lto 15 Vickery Street Private Bag 3126 Te Rapa - Hamilton , New Zealand 64-7-849 2212 http://www.forlongmaisey.co.nz/	I.			
Merlin "3", M 3000	Noncatalytic	6.1	63 %	12300-37000
Hajduk ,				
Prima MR-51	Noncatalytic	3.8	63 %	11,636-35,246
Harman Stove Company Box 619 352 Mountain House Road Halifax PA17032 , USA (717) 362-9080				
CW30	Noncatalytic	3.6	63 %	10000-34000
Invincible RS	Pellet	1.5	78 %	6200-32800

Model Name		Emissions (g/hr)	Efficiency	Heat Output (BTU/hr)	
Model Exception TL200	Noncatalytic	4.4	63 %	11000-42400	_
Model Exception TL300	Noncatalytic	1.1	63 %	11,238-34921	
Oakwood	Noncatalytic	2.3	63 %	10,900-30,500	
Treemont TAC-260C,TAC-260C	Catalytic	3.9	72 %	8400-40700	
Treemont TAC-340C	Catalytic	2.8	72 %	7400-33800	
Treemont TAC-520C	Catalytic	5.2	72 %	12000-37300	
Hase Kaminofenbau Care of Hearthstone 317 Stafford Avenue , Morrisville, VT 05661					
Bari	Noncatalytic	3.6	63 %	11,805-31,653	

Model Name		Emissions (g/hr)	Efficiency	Heat Output (BTU/hr)	
Hawke Manufacturing 19 Warehouse Circle P.O. Box 507 Marietta SC2960 USA 803-836-8008					
HMI 28II	Catalytic	2.6	72 %	6100-39600	
Hearth and Home Tec	hnologies				
2100 ACC	Noncatalytic	2.1	63 %	11,400-27,200	
4300ACC	Noncatalytic	1.1	63 %	11,842-38,305	
5700 ACT	Noncatalytic	4.2	63 %	11800-45900	
7100FP	Noncatalytic	3.1	63 %	13,800-67,300	
Arrow 14, 20	Noncatalytic	4.0	63 %	14000-36100	

Model Name		Emissions (g/hr)	Efficiency	Heat Output (BTU/hr)	
Arrow 18	Noncatalytic	7.2	63 %	14500-34400	
Arrow 55	Catalytic	3.0	72 %	9900-37500	
Arrow Fireplace Insert 25	Catalytic	4.7	72 %	11300-55000	
Arrow S12 (Stove) & I12 (Insert)) Noncatalytic	3.7	63 %	9900-32100	
Aurora Model 700	Noncatalytic	4.3	63 %	11800-30900	
Heat N Glo FT-210	Noncatalytic	3.9	63 %	9,800-36,600	
Heat N Glo Number FT-300	Noncatalytic	3.3	63 %	10,000-41,000	
Heat-N-Glo FT-210	Noncatalytic	3.9	63 %	9,800-36,600	
Heatilator 11, 12	Noncatalytic	5.1	63 %	12400-36100	

Model Name		Emissions (g/hr)	Efficiency	Heat Output (BTU/hr)	
Heatilator 1190/Arrow 1490(S2	0) Noncatalytic	6.1	63 %	10500-44500	
Model 2590	Catalytic	3.8	72 %	9900-34300	
Model 2700I	Noncatalytic	4.2	63 %	11200-35900	
Model 400	Noncatalytic	2.9	63 %	8700-2200	
Northstar/Constitution	Noncatalytic	3.3	63 %	11,300-51,200	
Quadra Fire 2100 Millinnium &	2100 ACT Noncatalytic	2.0	63 %	10900- 37200	
Quadra Fire 4300 ACT	Noncatalytic	1.2	63 %	11900-58500	
Quadra-Fire 1800	Noncatalytic	5.1	63 %	10600-31300	
Quadra-Fire 2000, 2000-I	Noncatalytic	6.1	63 %	7400-43700	

Model Name		Emissions (g/hr)	Efficiency	Heat Output (BTU/hr)	
Quadra-Fire 2100, 2100 I	Noncatalytic	3.6	63 %	9300-39300	
Quadra-Fire 3000F, 3000 I	Noncatalytic	6.5	63 %	9000-44700	
Quadra-Fire 3100 ACC	Noncatalytic	1.1	63 %	11900-43200	
Quadra-Fire 3100 ACT & 3100	ACT Noncatalytic	1.3	63 %	11400-46900	
Quadra-Fire 3100F, 3100 I	Noncatalytic	2.1	63 %	11900-43200	
Quadra-Fire 4100	Noncatalytic	4.0	63 %	11700-50500	
Quadra-Fire 5100 I ACT B		2.0	63 %	11,900-50,600	
Quadra-Fire 5100-I Fireplace Ir	isert Noncatalytic	2.7	63 %	11800-49900	
Quadra-fire Cape Cod	Noncatalytic	2.2	63 %	11500-43000	

Model Name		Emissions (g/hr)	Efficiency	Heat Output (BTU/hr)
Quadra-Fire Cumberland Gap	Noncatalytic	3.4	63 %	11,200-44,300
Quadra-Fire Isle Royale	Noncatalytic	2.9	63 %	10400-46800
Quadra-Fire Model 4100I and B	odega Bay Noncatalytic	3.1	63 %	9,000-41,800
Quadrafire 1800 I	Noncatalytic	4.9	63 %	10000-33200
Quadrafire 1900	Noncatalytic	2.2	63 %	11500-32200
Quadrafire 4300	Noncatalytic	2.1	63 %	11900-39900
S-22 & S-22I	Noncatalytic	4.0	63 %	12000-36900
S10 and I10	Noncatalytic	5.9	63 %	11200-40600
Yosemite	Noncatalytic	2.7	63 %	10900-28600

Model Name		Emissions (g/hr)	Efficiency	Heat Output (BTU/hr)	
Hearthstone Quality Home H 317 Stafford Avenue Morrisville VT05661 , USA 802-888-5232	eating Products I	nc.			
http://www.hearthstonestoves.co	m/				
Bennington	Noncatalytic	3.6	63 %	11900-32600	
Clydesdale Model 8490	Noncatalytic	3.1	63 %	11,900-33,100	
Craftsbury 8390	Noncatalytic	3.1	63 %	10,973-25,563	
Equinox	Noncatalytic	3.1	63 %	12,000-37,900	
Heritage	Noncatalytic	2.3	63 %	10700-29400	
Homestead 8570	Noncatalytic	1.9	63 %	10500-33600	
Morgan model 8470	Noncatalytic	4.3	63 %	10500-29300	

Model Name		Emissions (g/hr)	Efficiency	Heat Output (BTU/hr)			
Phoenix 8612	Noncatalytic	2.4	63 %	10500-41500			
Shelburne Model 8370	Noncatalytic	2.1	63 %	11,800-32,400			
Starlet	Noncatalytic	3.6	63 %	9200-25400			
Tribute Model 8040	Noncatalytic	3.0	63 %	10,600-28,300			
HearthStone Quality Home Heating Products, Incorporated 317 Stafford Avenue Morrisville VT05661 , USA 802-888-5232							
http://www.hearthstonestoves.com	n/						
Heritage I, Model 8021	Noncatalytic	2.7	63 %	11,700-32,800			
Heat Tech Industries P.O. Box 727 Biggs CA95917 , USA 916-868-1020 http://www.heat-techstoves.com/							
No. 26 GM	Noncatalytic	4.0	63 %	11300-35800			

Model Name		Emissions (g/hr)	Efficiency	Heat Output (BTU/hr)
Heat-N-Glo Fireplace Products 1445 North Highway Colville WA99114 , USA 509-684-3745	s, Inc.			
http://www.heatnglo.com/				
CBS-41	Noncatalytic	3.9	63 %	10000-30300
Heatilator, Inc. 1445 North Highway Colville WA99114 , USA 509-684-3745				
http://www.aladdinhearth.com/				
1890(S30)	Pellet	5.7	78 %	11200-42700
Heatilator LE	Noncatalytic	4.5	63 %	11500-44400
Heating Energy Systems, Inc. 14300 SE Industrial Way P.O. Box 593 Clackamas OR97015 , USA 503-786-4004				
Trailblazer 1700/1706	Noncatalytic	4.6	63 %	11000-32400

Model Name		Emissions (g/hr)	Efficiency	Heat Output (BTU/hr)
Trailblazer Classic 1300/1306	Noncatalytic	3.2	72 %	11300-32400
Trailblazer Classic 1500/1700	Noncatalytic	4.9	63 %	9500-36600
Trailblazer Genesis 1600, Class	ic 1500 Noncatalytic	8.2	63 %	12100-28100
Trailblazer Genesis 1600/1800	Noncatalytic	3.0	63 %	11400-36400
Trailblazer Genesis 2000-C	Catalytic	3.1	72 %	10600-37500
Heritage Stoves Inc. 352 South Main Street Clearfield UT84015 , USA 801-773-8606				
American 2000C	Catalytic	5.5	72 %	13600-33800
Bostonian 2500 C (Insert)	Catalytic	3.8	72 %	10600-22300

Model Name		Emissions (g/hr)	Efficiency	Heat Output (BTU/hr)	
Bostonian 2500C	Catalytic	6.8	72 %	9600-37300	
Hestia Heating Products ,					
Model HHP 1	Pellet	2.9	78 %	7,900-30,200	
Hi-Teck Stoves 2985 South, 3600 West Salt Lake City UT84119 , USA 1-800-456-8606					
Hi Teck H 2000C	Catalytic	3.6	72 %	12600-41400	
High Energy Manufacturing, Lin PO Box 400 Vermillion Bay, Ontario POV 2VO Canada 807-227-2745					
J1000 Pellet Stove	Pellet	2.1	78 %	13,000 - 21,800	

Model Name		Emissions (g/hr)	Efficiency	Heat Output (BTU/hr)	
High Sierra Stoves, Ltd. P.O. Box 1247 720 North Mulberry Street Hildale UT84784 , USA					
Ambassador 4700TE	Catalytic	2.5	72 %	10100-37600	
Cricket 5300	Noncatalytic	6.6	63 %	11000-36400	
Cricket MHCR 5200	Catalytic	3.5	72 %	6800-27600	
Diplomat 4300 TE	Catalytic	5.1	72 %	10400-53400	
Evolution 7000TE,7000C	Catalytic	4.0	72 %	11200-43000	
Evolution 8000TE	Catalytic	2.2	72 %	7900-40500	
Evolution Model 7000C	Catalytic	2.8	72 %	7700-29400	

Model Name		Emissions (g/hr)	Efficiency	Heat Output (BTU/hr)	
Sierra Ambassador 4700 TEC	Catalytic	3.2	72 %	10800-42600	
Sierra Classic 1500B	Noncatalytic	6.9	63 %	8600-34700	
Sierra Classic 1500T	Noncatalytic	7.5	63 %	6900-34600	
Sierra Evolution 8000 TEC	Catalytic	2.5	72 %	9700-35900	
Sweet Home Catalytic Fir AK-1	8 Catalytic	3.1	72 %	8800-29500	
Sweet Home NFX-HT	Noncatalytic	7.8	63 %	14500-33200	
Sweet Home Solitaire PFA 200	0 Pellet	4.0	78 %	9700-28200	

Model Name		Emissions (g/hr)	Efficiency	Heat Output (BTU/hr)	
High Valley Construction & Ma 6573 Highway 226S Spruce Pine NC28777 , USA 828-765-4004	intenance Corp.				
http://www.highvalleystoves.com/st	art.shtml				
High Valley 2000, Craft Stove 20	00 Catalytic	3.3	72 %	10800-43100	
High Valley Bay 2500	Catalytic	3.1	72 %	7700-40900	
High Valley Model 1500	Catalytic	3.4	72 %	9400-34200	
Model 1600	Noncatalytic	2.7	63 %	11800-40400	
Hitzer, Inc. 269 East Main Street Berne IN46711 , USA (219) 589-8536					
http://www.hitzer.com/					
Glo King 300HT	Noncatalytic	7.0	63 %	11000-31000	
Glo King 400HT	Noncatalytic	7.0	63 %	10000-40200	

Model Name		Emissions (g/hr)	Efficiency	Heat Output (BTU/hr)	
Glo King 500SD	Noncatalytic	6.4	63 %	10000-22400	
	Noncatarytic	0.4	03 78	10000-22400	
Horizon Research Inc. Suite #105 17905 Bothell Way Southeast Bothell WA98012 USA	,				
Eclipse	Pellet	1.0	78 %	7800-33100	
Model HR-2	Pellet	0.9	78 %	10500-33400	

Hussong Manufacturin Company, Inc.(Kozy Heat)

,

Olivia, Model Number OVL-PC				
	Noncatalytic	2.5	63 %	8,100-21,400

Mode	l Name		Emissions (g/hr)	Efficiency	Heat Output (BTU/hr)
Hussong Manuf 204 Industrial Par Lakefield USA 507-662-6641		ıny, Inc.			
http://www.kozyhe	eat.com/				
Kozy Heat Z 4		Noncatalytic	3.3	63 %	11500-35100
Hutch Manufact 200 Commerce Av P.O. Box 350 Loudon USA (800) 251-9232					
DWI-42C		Catalytic	1.6	72 %	9800-54600
DWI-42C-2 (E	PA)	Catalytic	1.5	72 %	10700-52800
HRD-18C		Catalytic	4.5	72 %	9300-39100
HRD-27C Cat	alytic Freestanding	Catalytic	2.5	72 %	10300-56200
HRS-18C Sm	all Freestanding	Catalytic	2.9	72 %	10300-38400

Model Name		Emissions (g/hr)	Efficiency	Heat Output (BTU/hr)	
Ingenieria De Combustion B Americo Vespucio 2077 Santiago , Chile	osca Chile S.A.				
Gold 400	Noncatalytic	4.4	63 %	11,800-26,800	
Spirit 500	Pellet	1.2	78 %	8,700-21,700	
Spirit 550	Noncatalytic	3.6	63 %	11,359-26,100	
J. A. Roby 490 Rue de L'Argon Charlesbourg, Quebec , G2N 2C9					
Evolution and Atmosphere	Noncatalytic	6.9	63 %	9,043 - 28,675	
Mystere	Catalytic	6.0	63 %	12,900-24,200	
Vulcain	Noncatalytic	6.1	63 %	9,50129180	

Model Name		Emissions (g/hr)	Efficiency	Heat Output (BTU/hr)
Jacuzzi Leisure Products, Inc Route 107, P.O. Box 501 Bethel VT05032 , USA 802-234-2300				
Cabot Elite S17XE	Noncatalytic	4.5	63 %	11300-34400
Campbell Elite S14XE	Noncatalytic	5.1	63 %	11000-31100
Douglas Elite S131E, S132E; M	lini Elite S111E,S112E Noncatalytic	7.1	63 %	10400-22200
Fraser Elite I, S407E, S408E, S	409E Noncatalytic	3.4	63 %	10000-37900
Gordon Elite S18XE	Noncatalytic	3.0	63 %	11300-31200
Model Campbell II Elite S-24X 8	FW24 Series, CJW10 Noncatalytic	00L02, 5.3	63 %	10600-26100

Model Name		Emissions (g/hr)	Efficiency	Heat Output (BTU/hr)	
Jayline Heating Ltd. 106 Henderson Valley Road Auckland , New Zealand 64 9 836 0858					
AMZED JAYLINE 1B AND FS	Noncatalytic	5.4	63 %	9500-40400	
Amzed Jayline Ukal U-12	Noncatalytic	2.9	63 %	9900-28200	
Jotul North America (Jotul U.S 400 Riverside Street Portland ME04104 , USA 207-797-5912	S.A., Inc.)				
http://www.jotulflame.com/					
Alpha 350132	Catalytic	3.1	72 %	10100-33000	
American Fireplace Stove 3TDC	Catalytic	4.0	72 %	8800-31700	
C450, Tamarack	Noncatalytic	4.4	63 %	11,900-36,100	
C550	Noncatalytic	7.1	063 %	12,034-36,669	

Model Name		Emissions (g/hr)	Efficiency	Heat Output (BTU/hr)	
Castine F400	Noncatalytic	3.8	63 %	11300-27800	
F100 Nordic QT	Noncatalytic	3.0	63 %	7,700- 27,400	
F118 CB	Noncatalytic	3.5	63 %	12,000-23,500	
F3CBII	Noncatalytic	3.8	63 %	11400-43500	
F500	Noncatalytic	3.2	63 %	12000-34700	
Firelight 12	Catalytic	2.4	72 %	10500-32100	
Firelight 12CB	Noncatalytic	4.4	63 %	13500-45900	
Jotul F600	Noncatalytic	4.1	63 %	11,600-32,500	
Jotul Model 602 CB Classic	Noncatalytic	5.2	63 %	9700-42100	

Model Name		Emissions (g/hr)	Efficiency	Heat Output (BTU/hr)	
Jotul Oslo F-500	Noncatalytic	3.0	63 %	10900-35000	
Jotul Petite	Noncatalytic	4.5	63 %	10500-39900	
Model 3 CB	Noncatalytic	5.8	63 %	11900-58300	
Model 3 TDIC-2	Catalytic	3.6	72 %	10900-30600	
Model 8 TDIC	Catalytic	3.8	72 %	10900-35100	
Model C350	Noncatalytic	4.0	63 %	11,500-34,200	
Model Series 8	Catalytic	3.1	72 %	12600-33000	

Model Name		Emissions (g/hr)	Efficiency	Heat Output (BTU/hr)	
Jydepejsan A/S Wittus Fire by Design PO Box 120 , Pound Ridge, NY 10576 914-764-5679					
www.wittus.com					
H530	Noncatalytic		63 %	0	
Trendline, Soft Line, Fine Li	ne, Zeus, Athene, Troja,	Hera, Avanti			
	Noncatalytic	3.9	63 %	11300- 28100	
Kent Heating Limited P.O. Box 23-340 Papatoetoe 59 Tidal Road Mangere Auckland , New Zealand Fax 649-275-7558 http://www.kentheating.com/					
Catalytic Tile Fire	Catalytic	2.0	72 %	5900-24500	
Log Fire 2000	Noncatalytic	7.0	63 %	11200-23700	
Log Fire LPE	Noncatalytic	5.9	63 %	8900-28200	
Sherwood 2000	Noncatalytic	8.1	63 %	13000-26600	

Model Name		Emissions (g/hr)	Efficiency	Heat Output (BTU/hr)
Sherwood L.E.M. XLE-1	Noncatalytic	6.5	63 %	9600-33400
Tile Fire 2000, Ultima 2000	Noncatalytic	6.3	63 %	12500-21700
Tile Fire L.E.M. TLE-1	Noncatalytic	5.9	63 %	8500-38600
Ultima 2000S	Noncatalytic	4.5	63 %	11000-23000
Krog Iversen & Co. A/S Glasvaenget 3-9 Postboks 60 Vissenbjerg 5492 , Denmark 45 64 47 31 31 http://www.warmfurniture.com/				
Andersen 8	Noncatalytic	2.9	63 %	11900-30100
Andersen 8.2	Noncatalytic	3.5	63 %	7,600-28,800
Basic 1 & 3	Noncatalytic	2.2	63 %	10032-17906

Model Name		Emissions (g/hr)	Efficiency	Heat Output (BTU/hr)	
Basic 4	Noncatalytic	2.2	63 %	10000-22100	
DSA 4	Noncatalytic	1.1	63 %	10,500-27,900	
Model Scan 61	Noncatalytic	4.5	63 %	10,600-29,300	
Scan 10-A	Noncatalytic	4.4	63 %	11,600-37,700	
Scan 20	Noncatalytic	5.1	63 %	9900-19000	
Scan 24	Noncatalytic	2.9	63 %	11300-22500	
Scan 4.5	Noncatalytic	3.3	63 %	9,500-31,000	
Scan 47.2	Noncatalytic	3.1	63 %	10400 - 30900	
Scan 5.2	Noncatalytic	4.2	63 %	11800-26500	

Model Name	Emissions (g/hr)	Efficiency	Heat Output (BTU/hr)	
Kuma Stove And Iron Works 450 Old Highway 95 Hayden ID83858 , USA 208-762-8002				
http://www.kumastoves.com/				
Kuma K-300/K-400, K-100B Catalytic	2.8	72 %	12100-65200	
Kuma Scott HT-1 Noncatalytic	3.5	63 %	11700-29800	
Kuma Wood Classic Model HT-2 Noncatalytic	3.2	63 %	11300-48000	
Model Kuma 100/300/400 Catalytic	2.2	72 %	10100-52100	
Lennox Hearth Products 1110 West Taft Ave. Orange CA92865 , USA 714-921-6100				
http://www.lennoxhearthproducts.com/				
1000HT, 1100HT, 2000HT, 2200HT Noncatalytic	8.3	63 %	6600-32200	
1003-C Catalytic	3.7	72 %	11700-36800	

Model Name		Emissions (g/hr)	Efficiency	Heat Output (BTU/hr)	
2800HT	Noncatalytic	4.5	63 %	11500-46700	
Bayview BV400, BV450	Catalytic	5.5	72 %	11000-53700	
Bayview BV450C/BV400C-2	Catalytic	3.0	72 %	11000-48100	
Bayview II, 2000C,BV4000C, B	V4000C-2 Catalytic	1.9	72 %	6600-40900	
Bayview II BV4000	Catalytic	3.1	72 %	9200-42300	
Brass Flame KS-1005, KS-200	DI Noncatalytic	6.0	63 %	11800-44000	
Brass Flame KS-805	Noncatalytic	6.0	63 %	9300-49800	
Brass Flame KS-805	Noncatalytic	5.3	63 %	9300-49800	
Earth Stove and Ranger 1500H	T, 1400HT Noncatalytic	6.6	63 %	11700-37000	

Model Name		Emissions (g/hr)	Efficiency	Heat Output (BTU/hr)	
KS-1005, SV-14; KS-2000, FI-15	Noncatalytic	6.0	63 %	9500-41100	
	Noncatalytic	0.0	00 /0	3300-41100	
Model T200C			70.04	0500.04000	
	Catalytic	3.2	72 %	8500-34900	
Traditions T-100			70.0/	0000 40000	
	Catalytic	3.8	72 %	8300-43800	
Traditions T150C, T100SC			70.0/		
	Catalytic	4.1	72 %	6500-35300	
Traditions T300HT & T3000HT	Noncatalytic	2.6	63 %	10700-37400	
	Noncatalytic	2.0	03 %	10700-37400	
Whitfield Advantage WP-2	Pellet	1.3	78 %	10900-35100	
	reliet	1.5	10 70	10900-33100	
Whitfield Fireplace/Hearth Stove	Pellet	1.0	78 %	11000-35700	
	i ener	1.0	70 /0	11000-33700	
Whitfield WP-1, III T, II-T, II-TC, J	Advantage Series Pellet	1.0	78 %	0100 37800	
	rellet	1.0	10 70	9100-37800	
WP-2 III T, II-TC, Advantage Ser		10	70 0/	0400 37800	
	Pellet	1.0	78 %	9100-37800	

Model Name		Emissions (g/hr)	Efficiency	Heat Output (BTU/hr)	
Les Produits d'Acier Nordic 11725 Philippe-Panneton Montreal QuebecH1E 4 Canada 514-494-4522					
Diamant	Noncatalytic	7.5	63 %	11,100-26,100	
Olympia	Catalytic	4.6	72 %	9,659-26,407	
Rustic 2100 and Tradition 21	00 Noncatalytic	5.0	63 %	11,700-29,700	
Lexington Forge ,					
Savannah SSW 20 and Wind	sor WCS20 Noncatalytic	3.8	63 %	11,000-45000	
SSI 30	Noncatalytic	3.5	63 %	11,000-30,600	
SSW 30	Noncatalytic	3.5	63 %	11,000-30,600	

Model Name		Emissions (g/hr)	Efficiency	Heat Output (BTU/hr)
Long Agribusiness 111 Fairview Street P.O. Box 1139 Tarboro NC27886 , USA 252-823-4151				
2062 Catalytic freestanding/insert	Catalytic	3.3	72 %	10600-20700
Silent Flame 2058	Catalytic	5.3	72 %	9000-27100
Silent Flame Model 2058A	Catalytic	2.3	72 %	9600-30600
Silent Flame Model 2062	Catalytic	2.4	72 %	9900-32600
Luap Associates, Inc. 2720 Roosevelt Blvd. Eugene OR97402 , USA 503-461-2141				
Eagle 2001	Pellet	2.6	78 %	8400-55200

Model Name		Emissions (g/hr)	Efficiency	Heat Output (BTU/hr)	
Lucky Distributing 8111 NE Columbia Blvd Portland, OR 92718 , 503-252-1249					_
Esprit	Noncatalytic	4.4	63 %	11,817-32,263	
Integra	Pellet	3.6	78 %	10,024-31,268	
M. Texeira Internationa 85 Myer Street Hackensack, New Jersey 210-525-0024 , www.soapstones.com					
520 H	Noncatalytic	6.4	63 %	11,721-25,859	
Martin Industries, Inc. 301 E. Tennessee Str. P.O. Box 128 Florence AL3563 USA 256-767-0330	Ι,				
Ashley	Catalytic	3.8	72 %	5700-35300	

Model Name		Emissions (g/hr)	Efficiency	Heat Output (BTU/hr)	
Ashley APC2, APC2C; King KC2,	KC2B; Atlanta AC2,	AC2B			
	Catalytic	3.0	72 %	9700-27900	
Ashley APS5,APS5B; King KC5,F	≺C5B: Atlanta AC5./	AC5B			
· · · · · · · · · · · · · · · · · · ·	Catalytic	3.8	72 %	9400-35400	
Ashley CAHF,CAHFB; King MCF	MCEB: Atlanta ACE				
	Catalytic	4.8	72 %	9900-30000	
C-92	Catalytic	2.4	72 %	7200-29500	
C-92	Catalytic	5.3	72 %	5200-33200	
C-92	Catalytic	3.0	72 %	13900-35700	
Max Blank GmbH Lake Bluff IL , USA					
http://www.maxblank.com/					
Atlanta K02, Siena, Monza, Davo		-			
	Noncatalytic	4.5	63 %	11,479-36,009	

Model Name		Emissions (g/hr)	Efficiency	Heat Output (BTU/hr)
Bordeaux				
	Noncatalytic	5.6	63 %	10,129-34,342
Florenz K0 2, Volterra, Padua, A	tlanta BF			
	Noncatalytic	3.1	63 %	11,842-34,680
Mega K 03				
	Noncatalytic	5.1	63 %	10,500-33,000
Metal M.D.R. Inc. 536 Guy Street				
Granby QuebecJ2G 7J8 Canada	3			
450-777-6070				
Model HE-1400, XE-1400, & XT	D-1.5			
	Noncatalytic	4.3	63 %	10800-34000
XVR-111, XT-4000, XLT-11000				
,,,,,,,,,,,,,,,,,,,,,,,	Noncatalytic		%	11,700-28,300
Morso Jernstaberi				
Furvej 6 DK-7900				
Nykobing Mor , Denmark				
45 96 69 19 00				
http://www.morsoe.com/us/index.h	tml			
2B Classic				
	Noncatalytic	3.9	63 %	10900 -23600

Model Name		Emissions (g/hr)	Efficiency	Heat Output (BTU/hr)
Morso Jernstoberi				
,				
6100	Noncatalytic		63 %	
Model 2B	No control d'a		00.04	0 000 00 700
	Noncatalytic	4.1	63 %	9,300-30,700
Model 5660,				
	Noncatalytic		%	
Morso Jernstoberi A/S Furvej 6 DK-7900 Nykobing Mors , Denmark				
45 96 69 19 00 http://www.morsoe.com/us/index	.html			
3600 Series				
Sood Genes	Noncatalytic	5.2	63 %	11,400-49,500
8140, 8142, 8147, 8151 and 8	150 Noncatalytic	4.5	63 %	10,864-25,370
			00 /0	
Model 2040				
	Noncatalytic	3.8	63 %	11,100-40,100

Model Name		Emissions (g/hr)	Efficiency	Heat Output (BTU/hr)
Model 4600	Noncatalytic	3.2	63 %	11,100-25,600
Model 4650 (Soapstone)	Noncatalytic	3.7	63 %	10,900-25,700
Model 7110	Noncatalytic	3.8	63 %	10,700-27,900
Morso 1710	Noncatalytic	4.4	63 %	12,000-39,800
Owl 3410/3440 & 3450	Noncatalytic	3.5	63 %	8400-23600
Panther 2110	Noncatalytic	4.7	63 %	10300-60500
Panther Model 2110B	Noncatalytic	4.3	63 %	8,600-42,100
Squirrel 1410 and 1420	Noncatalytic	3.3	63 %	9600-22000

Model Name		Emissions (g/hr)	Efficiency	Heat Output (BTU/hr)	
National Steelcrafters of P.O. Box 24910 P.O. Box 2501 Eugene OR97402					
USA (503) 683-3210 http://www.breckwell.com/	,				
Breckwell W3000FS/W300	00I Noncatalytic	2.3	63 %	11600-33700	
Chateau NC24	Noncatalytic	5.4	63 %	14500-51000	
Craft CB-4830 Insert	Catalytic	3.4	72 %	9100-22400	
	Galalytic	0.4	12 /0	5100 22400	
Craft Stove CB-4426	Catalytic	3.9	72 %	12100-35600	
Craft Stove CB-4426, CB-					
	Catalytic	3.9	72 %	12100-35600	
Craft Stove CB-4830	Catalytic	3.1	72 %	11600-41100	
Craft Stove CB-4830, CB-	300				
	Catalytic	3.1	72 %	11600-41100	

	Model Name		Emissions (g/hr)	Efficiency	Heat Output (BTU/hr)	
68 S Bro USA	gator Stove Works, Inc. South First St. oklyn N.Y.11211 , A					
http	://www.marinestove.com/					
	Navigator NSW2	Noncatalytic	3.6	63 %	10500-28200	
	NSW-1 Sardine	Noncatalytic	3.5	63 %	11,400-19,400	
1265 P.O. Spri USA 828-	Buck Corporation (Buck 5 5 Bakersville Highway . Box 69 uce Spring NC28777 , 765-6144 ://www.buckstovecorp.com/	Stove Corp.)				
	41BCV, BBay, CD, CS, CV, CBA	AY, PCV, PCBAY Catalytic	2.6	72 %	6900-27800	
	50PCV, 50PBay, 50CV, 50CBay	r, 50CD, 50BCV, 50BE Catalytic	ay 2.5	72 %	10100-38000	
	Bay Model 91	Catalytic	3.5	72 %	10400-50400	
	Big Buck 28000-C	Catalytic	4.7	72 %	8500-39100	

Model Name		Emissions (g/hr)	Efficiency	Heat Output (BTU/hr)	
Buck Bay Model 91	Catalytic	1.2	72 %	8,800-51,200	
Buck Carolina/Tharington 51/T	-51 Noncatalytic	6.7	63 %	11800-40900	
Buck Master	Catalytic	2.1	72 %	10,800-49,800	
Buck/Tharrington 74/T-74	Noncatalytic	3.6	63 %	11,600-41,400	
Little Buck 26000-C	Catalytic	4.0	72 %	6800-38700	
Model 18	Noncatalytic	3.1	63 %	10000-22400	
Model 20, catalytic	Catalytic	3.2	72 %	10800-37500	
Model 21	Noncatalytic	6.2	63 %	11400-41200	
Model 21	Noncatalytic	4.4	63 %	12,000-444,000	

Model Name		Emissions (g/hr)	Efficiency	Heat Output (BTU/hr)	
Model 26	Noncatalytic	5.4	63 %	11900-42600	
Model 261	Noncatalytic	2.9	63 %	10271-32263	
Model 70	Catalytic	5.0	72 %	9800-31300	
Model 71 Freestanding/Insert	Catalytic Catalytic	3.6	72 %	13100-40200	
Model 81/85	Noncatalytic	4.3	63 %	11900-45400	
MODEL XL-80	Catalytic	2.7	72 %	9200-40500	
New Buck/Carolina Model 17	Catalytic	1.2	72 %	8100-27900	
Regular Buck 27000-C	Catalytic	3.8	72 %	14700-25100	
Regular Buck 27000-CR	Catalytic	4.8	72 %	14700-30800	

Model Name		Emissions (g/hr)	Efficiency	Heat Output (BTU/hr)
NHC Inc. 317 Stafford Avenue Morrisville VT05661 , USA 802-888-5232				
http://www.hearthstonestoves.co	m/			
Harvest A-HII catalytic	Catalytic	2.5	72 %	10500-36400
Harvest HII	Catalytic	3.8	72 %	8800-28900
Mansfield	Noncatalytic	3.2	63 %	10200-27900
Mansfield I	Noncatalytic	2.9	63 %	13600-45300
Model 3-C	Noncatalytic	2.0	72 %	7900-15000
Phoenix	Noncatalytic	4.9	63 %	10300-43000
Phoenix	Noncatalytic	3.4	63 %	10400-35200

Model Name		Emissions (g/hr)	Efficiency	Heat Output (BTU/hr)
Nordpeis A/S Lierskogen , Norway				
http://www.nordpeis.no/				
Saturn A	Noncatalytic	6.0	63 %	10,100-25,000
NU-TEC/Upland Distributors, I 72 College Street P.O. Box 908 East Greenwich RI02818 , USA (401) 738-2915 http://www.nutec-castings.com/	nc.			
Brenden BR-60	Catalytic	1.4	72 %	11000-29400
Townsend Woodstove TN-25	Catalytic	2.7	72 %	10200-27500
Upland Amity AM-40	Catalytic	2.6	72 %	10600-23600

Mode	el Name	Emissions (g/hr)	Efficiency	Heat Output (BTU/hr)	
OK Doke, Ltd. 1425 Weld Count Longmont USA (303) 776-2300	y Road 32 CO80501-961 ,				
Sweethearth	Presidential 800/800XL				
	Catalytic	3.6	72 %	9900-20000	
Olsberg Herma 176 Saunders Ro Barrie Canada 705-721-1388	nn Everken, Gmbh ^{bad} ONL4N 9A4 ,				
http://www.olsbe	rg.com/				
Bristol OH-L	Noncatalytic	2.1	63 %	11,800-32,200	
Bristol OH-M	Noncatalytic	2.7	63 %	11,000-33,200	
Oregon Woods 1844 Main St. P.O. Box 70107 Springfield USA 541-747-8868	toves, Inc. OR97477 ,				
#1, Design 0	1 Catalytic	2.7	72 %	9600-49700	

Model Nam	e	Emissions (g/hr)	Efficiency	Heat Output (BTU/hr)	
Model OS/1					
	Catalytic	1.4	72 %	7800-40000	
Orley's Manufacturin 1718 W. Antelope Road White City OR97 USA 503-777-5340					
Cougar G-225	Catalytic	2.7	72 %	9100-36200	
Leopard U245,U246	6,UO245,UO246; Panther F245,F2 Catalytic	246 3.5	72 %	9100-39000	
Orrville Products, Inc 375 East Orr Street P.O. Box 902 Orrville OH44 USA 800-232-4010 http://www.comfortecga	667-090 ,				
CC 350	Catalytic	3.8	72 %	13700-68900	
CC-185I and 165I	Noncatalytic	3.8	63 %	11500-48600	
CC175 and CC155	Noncatalytic	4.4	63 %	10900-39200	

Model Name		Emissions (g/hr)	Efficiency	Heat Output (BTU/hr)	
CC180	Noncatalytic	3.9	63 %	10700-57600	
CC185 and CC165	Noncatalytic	5.3	63 %	11300-46100	
CC250	Catalytic	3.5	72 %	13200-29800	
Country Comfort CC100	Noncatalytic	8.5	63 %	8700-33400	
Country Comfort CC125	Noncatalytic	9.5	63 %	12300-27600	
Country Comfort CC150, CC100	00, CC150H Noncatalytic	7.5	63 %	7200-23900	
Country Comfort CC160	Noncatalytic	5.3	63 %	11600-36500	
COUNTRY COMFORT CC160	Noncatalytic	2.9	63 %	11900-47800	
Country Comfort CC325	Catalytic	3.5	72 %	18600-60600	

Model Nan	ne	Emissions (g/hr)	Efficiency	Heat Output (BTU/hr)	
Country Comfort C	C350				
	Catalytic	4.3	72 %	11200-29100	
Osburn Manufacturi	ing, Inc.				
1700 Leonharmel Quebec City Que	becG1N 4R9 ,				
Canada 418-527-3060	, , , , , , , , , , , , , , , , , , ,				
http://www.drolet.ca/Ei	ngindex2.htm				
1050					
	Noncatalytic	6.9	63 %	10600-42900	
2200					
	Noncatalytic	5.7	63 %	10400-41500	
Imperial 2000					
	Noncatalytic	4.6	63 %	9000-33000	
Imporial MKIL MKI	Lincort Coldonaira				
	I Insert, Goldenaire Noncatalytic	7.0	63 %	10700-51600	
		-		-	
Pacific Energy Firep	place Products Limited				
B O Box 1060					

P.O. Box 1060 Duncan BCV9L 3Y2 , Canada 250-748-1184

http://www.pacificenergy.net/

Alderlea, Super 27 Design D, Spectrum, Standard, Pacific Ins, Spectrum Classic and FusionNoncatalytic3.463 %11000-34600

Model Name		Emissions (g/hr)	Efficiency	Heat Output (BTU/hr)					
S-27, Spectrum, Standard, Pa	cific								
	Noncatalytic	6.4	63 %	10600-36400					
Summit Series A, Summit Inse	Summit Series A, Summit Insert, Summit Classic and Alderlea T6								
	Noncatalytic	3.6	63 %	10300-37500					
Vista Series C, Vista Classic, \	∕ista Artisan, Vista Inse								
	Noncatalytic	2.9	63 %	12400-26300					
Panda Wood Stoves 6261 Crater Lake Highway Medford OR97504 , USA 503-826-7804 UMF-400									
	Catalytic	5.0	72 %	7600-38300					
Pellefier Inc. P.O. Box 487 Morton WA98356-048 USA	,								
Venturi PVI-87	Pellet	0.5	78 %	9000-31800					

Model Name		Emissions (g/hr)	Efficiency	Heat Output (BTU/hr)
Piazzetta S.p.A. 31010 Casell d'Asolo Treviso , Italy				
904	Noncatalytic	7.5	63 %	6700-28300
Model 905	Noncatalytic	6.8	63 %	11600-30300
Polar Fireplaces 4390 Paletta Court Burlington OntarioL7L 5R2 Canada 905-632-4710	,			
Woodchief 300 E	Noncatalytic	4.8	63 %	11600-43700
Woodchief 400 E	Noncatalytic	5.1	63 %	11500-59000

Model Name		Emissions (g/hr)	Efficiency	Heat Output (BTU/hr)
Precision Gas Technologies 1390 17th Avenue S.E. Calgary AlbertaT2G 5J3 Canada 403-262-4421	,			
WS-250	Noncatalytic	4.0	63 %	11700-50500
PSG Distribution Inc. 798, 8 leme Avenue Est. La Guadeloupe QuebecG0M 1G0 Canada 1-418-459-6458	3			
http://www.psg-distribution.com/si	te.asp			
Caddy (duct furnacea0	Noncatalytic	6.6	63 %	12000-52900
Rais A/S 23 Hack Green Road Pound Ridge NY10576 , USA (914) 764-5679 http://www.raiswittus.com/				
Gabo Pina Vola	Noncatalytic	2.1	63 %	12,000-26,700
Malta, Bando and Bora	Noncatalytic	4.3	63 %	11400-32900

Model Name		Emissions (g/hr)	Efficiency	Heat Output (BTU/hr)
Rais 60-A Insert				
	Noncatalytic	7.2	63 %	11600-51300
Rondo, Mino II Steel and Mino II	SST			
	Noncatalytic	4.3	63 %	11,431-22,561
Renfyre Stove Co./Maco Enter	prises, Inc			
Drayton OntarioN0G 1P0 Canada 519-638-2746	3			
2800	Noncatalytic	3.4	63 %	11900-23700
5000 Combination Range Desigr	n #50001			
	Noncatalytic	5.5	63 %	13600-21600
Fireview 2300	Noncatalytic	7.0	63 %	11700-27500
Fireview Insert 2700	Noncatalytic	3.8	63 %	9400-27500

Model Name		Emissions (g/hr)	Efficiency	Heat Output (BTU/hr)	
Reverso Manufacturing, Ltd. 790 Rowntree Dairy Road Woodbridge OntarioL4L 5V3 Canada (416) 748-3064	3				
Challenger MMX					
	Noncatalytic	2.6	63 %	11200-33800	
Riteway-Dominion Manufactur Box 5 1680 Country Club Road Harrisonburg VA22801 , USA (703) 434-3800 Dominion 005	ring Company, Ind	.			
	Catalytic	4.5	72 %	7000-29100	
RJM Manufacturing, Inc P.O. Box 27 1210 Lowater Road Chippewa Falls WI54729 , USA 715-720-1794 http://www.energyking.com					
Achiever FPI-1-LEX	Catalytic	2.0	72 %	7900-26700	
Energy King 2500C	Catalytic	3.0	72 %	16100-39800	

Model Name		Emissions (g/hr)	Efficiency	Heat Output (BTU/hr)	
Energy King Bay 2000C	Catalytic	2.5	72 %	11400-34600	
FPI-2-LEX/90	Catalytic	1.6	72 %	10300-36500	
Model Silhouette 2850C	Catalytic	3.2	72 %	8100-34700	
RSF / Industrial Chimney Con 400 J-F Kennedy St. Jerome QCJ7Y 4C7 , Canada 450-565-6336		ed			
www.icc-rsf.com					
Ardent HF 40	Noncatalytic	9.9	63 %	6400-30600	
HT (Onyx), ONYX AP	Noncatalytic	4.5	63 %	11800-35600	
Opel 2000C, OPEL AP	Catalytic	3.7	72 %	10600-49700	
TOPAZ/CHAEMELON (With Fa	n) Noncatalytic	5.5	63 %	9500-25800	

Model Name		Emissions (g/hr)	Efficiency	Heat Output (BTU/hr)	
TOPAZ/CHAMELEON (Witho	ut Fan), TOPAZ, Cham	eleon			
	Noncatalytic	4.0	63 %	11100-25700	
Russo Products, Inc. 61 Pleasant Street Randolph MA02368 , USA 781-963-1182					
GV-30C	Catalytic	3.1	72 %	10300-39400	
GV-30S	Catalytic	2.5	72 %	9500-38700	
Russo Glassview GV-21	Catalytic	2.9	72 %	10200-29600	
W-18C	Catalytic	6.2	72 %	7900-40900	
W-25C	Catalytic	2.4	72 %	8400-31300	

Model Name		Emissions (g/hr)	Efficiency	Heat Output (BTU/hr)
Salvo Machinery, Inc. P.O. Box 6145 220 Shove Street Fall River MA02724 , USA 508-678-7507				
Citation Classic W45NC/WI45N	С			
	Noncatalytic	7.1	63 %	11800-32200
Model Citation	Catalytic	2.4	72 %	9600-33500
Sarratt Agencies Limited 1/677 Boronia Road c/o Meridian Heating Wantirna 3152 , Australia (0061-3) 887-2687				
Merlin 3 FS-15, IS-15	Noncatalytic	6.1	63 %	9800-21100
Saxon Wood Heaters Pty, Ltd. 45 Princes Road West Auburn 02144 , Australia +61 363811322				
http://www.tasmaniacentral.tas.gov	v.au/saxon/			
Rosewood	Noncatalytic	2.7	63 %	11600-36200

Мо	del Name		Emissions (g/hr)	Efficiency	Heat Output (BTU/hr)	
Security Chim 2125 Monterey Laval Canada 450-973-9999	neys Internation QuebecH7L 3T6	al Ltd. ,				
http://www.secu	uritychimneys.com/					
BIS Design	No. 1.2	Noncatalytic	5.5	63 %	14200-55800	
BIS II		Noncatalytic	5.3	63 %	11300-41500	
BIS Panora	ma, Villa Vista	Catalytic	4.1	72 %	10900-35,600	
BIS Traditic	on and Montecito Esta	ate Noncatalytic	7.3	63 %	11,500-39-300	
BIS Ultima,	Brentwood, BIS Trac	lition CE, and Montec Noncatalytic	ito 3.7	63 %	10,442-27,746	
BIS Ultra		Noncatalytic	5.1	63 %	11033-46700	

Model Name		Emissions (g/hr)	Efficiency	Heat Output (BTU/hr)
Selkirk Canada Corporation				
,				
Model: HE36				
Model. HESO	Noncatalytic	1.0	63 %	6,668-15,290
Model HE40	Noncatalytic	5.7	63 %	11,383-45,459
Shenandoah Manufacturing C P.O. Box 839 Harrisonburg VA22801 , USA (703) 434-3838	Company, Inc.			
CH-77, CH-84				
	Catalytic	3.1	72 %	8000-33800
Sherwood Industries, Ltd. 6782 Oldfield Road Saanichton BCV8M 2A3 Canada 604-652-6080 http://www.enviro-fire.com/	,			
EF 3, Meridian and VF 100	Pellet	2.0	0 %	

Model Name		Emissions (g/hr)	Efficiency	Heat Output (BTU/hr)
Empress/Windsor	Pellet		78 %	
Enviro 1200, 1200I, Vista Flame 1200, Non	1200I catalytic	3.3	63 %	11,500-34,200
Enviro Fire 1000FS and Vista Flame 1 Non	000FS catalytic	4.1	63 %	11700-32700
Enviro Model 1700l, 1700 & Vista Flan Non	ne 1700l, 1700 catalytic	4.5	63 %	9,400-31,800
Envirofire EF2, EF2i, FS and FPI	Pellet	1.3	78 %	6,500-34,000
Envirofire - EF3 FS, FPI, EF3Bi FS, Vi	sta Flame VF100 Pellet	0 FS 2.0	78 %	6,500-40,000
Envirofire - Meridian FS & FPI	Pellet	2.0	78 %	6,500-40,000
Greenfire GF55, GFI55	Pellet	2.0	78 %	6,500-40,000
OMEGA	Pellet		%	

Model Name		Emissions (g/hr)	Efficiency	Heat Output (BTU/hr)				
Vista Flame 1600 FS, 1600 FPI, Envirofire 1600 FS, 1600 FPI								
	Noncatalytic	3.5	63 %	11500-33600				
Vista Flame 2100 FS, Envirofire	e 2100 FS							
	Noncatalytic	2.9	63 %	11800-34000				
Vista Flame Envirofire 1000	Noncatalytic	6.5	63 %	10200-30800				
Vista Flame Envirofire 1500	N	- 0	00.04					
	Noncatalytic	7.0	63 %	11700-23100				
Vista Flame Envirofire 2000								
	Noncatalytic	3.2	63 %	11000-31100				
Vista Flame Envirofire EF II								
	Pellet		78 %					
Vista Flame Envirofire Evolution	n Model EE 5/1/E 5							
	Pellet		%					
Vista Flame Envirofire Pellet St	ove Pellet		78 %					
	r ellet		10 /0					

Model Name		Emissions (g/hr)	Efficiency	Heat Output (BTU/hr)
Stove Builder International				
3				
Apollo	Noncatalytic		63 %	
	Noncatalytic		03 /0	
BIO-35MF	Noncotolytic		63 %	6,668-15,290
	Noncatalytic		03 //	0,000-13,290
BIO-45MF	Newsetshits	1.0		0 500 00 704
	Noncatalytic	1.2	63 %	8,569-29,784
FP2, FP5, FP7				
	Pellet		78 %	
Monaco				
	Noncatalytic	4.4	63 %	11,479-30,450
Stove Builder International Inc 1700 Leonharmel				
Quebec City QuebecG1N 4R9 Canada	3			
418-527-3060				
http://www.drolet.ca/Engindex2.htm	n			
1600				
1600	Noncatalytic	4.4	63 %	11800-42400
	-			

Model Name		Emissions (g/hr)	Efficiency	Heat Output (BTU/hr)				
1600 B-I/Ashley 4600/Forester 4700								
,	Noncatalytic	4.8	63 %	11900-35500				
2200 Bay/2000	Noncatalytic	2.7	63 %	11700-30400				
	Noncatalytic	2.1	00 /0	11700 30400				
Apollo/Apollo II								
	Noncatalytic	3.6	63 %	10600-24700				
Emerald 2000	Pellet	1.7	78 %	7500-24500				
Gemini 1500 (With Blower)								
	Noncatalytic	6.2	63 %	11500-43900				
Gemini 1500N (Without Blower)) Noncatalytic	7.5	63 %	11100-37300				
	·							
HT 1600-Standard/HT 1600 De	luxe/HT-1600 Siberian/	Ashley 1600						
	Noncatalytic	3.5	63 %	11200-26400				
HT-2000 Standard/HT-2000 De								
	Noncatalytic	3.9	63 %	11600-60300				
Le Changelier NYT 4 and Calu	tion 2.0							
Le Chancelier, NXT-1 and Solu	Noncatalytic	4.5	63 %	11900-29400				

Model Name		Emissions (g/hr)	Efficiency	Heat Output (BTU/hr)	
LeBachelier	Noncatalytic	4.9	63 %	11800-24500	
New Generation NG 1800/Magr	nolia 2015 Noncatalytic	5.7	63 %	11,500-30,800	
Osburn 1100	Noncatalytic	5.7	63 %	11000-35000	
Osburn 1800	Noncatalytic	2.7	63 %	9700-36300	
Osburn 2400 B	Noncatalytic	3.5	63 %	11900-40900	
Sahara	Noncatalytic	7.5	63 %	11,000-25,700	
XVR-I/XLT-1/XT-1800 Classic E	PA Noncatalytic	6.9	63 %	11,400-27,500	
XVR-II, XT-1400 adn XLT-II	Noncatalytic	5.9	63 %	11800-27300	

Mod	el Name		Emissions (g/hr)	Efficiency	Heat Output (BTU/hr)	
Stove Builder I 1700 Leonharme Quebec City Canada 418-527-3060	nternational Inc I Street QuebecG1N 4R9	orporated				
http://www.drole	t.ca/Engindex2.htm	ı				
HT-1200 and	Ashley 1200					
		Noncatalytic	6.5	63 %	8300-36000	
StoveBuilder Ir 536 Guy Street Granby Canada 450-777-6070	nternational, Inc QuebecJ2G 7J8	. .				
Model HE-18	300, XE-1800 & XTD	0-1.9 Noncatalytic	5.9	63 %	11600-38700	
XTD1.1/XE-1	1000	Noncatalytic	6.0	63 %	9900-47300	
Suburban Manu 676 Broadway St P.O. Box 399 Dayton USA (615) 775-2131	ufacturing Com reet TN37321 ,	pany				
Woodchief W	/6-88C, Woodmaste	er W6-88WC Catalytic	3.4	72 %	9500-42500	

Mod	el Name		Emissions (g/hr)	Efficiency	Heat Output (BTU/hr)	
TEC Enterprise Box 23 Lewiston USA (208) 843-7297	es ID83501 ,					
2000 pellet s	stove	Pellet	4.7	78 %	11600-22500	
Thelin Compar P.O. Box 847 Nevada City USA (916) 273-1976	ny Inc. NV95959 ,					
http://www.thelir	nco.com/					
Thelin T-400	00	Noncatalytic	3.6	63 %	9,900-38400	
Thermic Distril 5 Voie Axiale Couvin Belgium + 32 60 31 01 04	oution Europe 5660 ,					
Efel Harmon	y 386.75	Catalytic	3.8	72 %	7100-51000	
Efel Sympho	ony 387.74	Catalytic	5.1	72 %	10600-49700	

Model Name		Emissions (g/hr)	Efficiency	Heat Output (BTU/hr)	
Efel Symphony 390.74	Catalytic	1.8	72 %	10700-33000	
Harmony I	Noncatalytic	4.4	63 %	11800-55000	
Harmony IIIB	Noncatalytic	2.7	63 %	11,200-57,300	
Model S-33,H33,R33,33	Noncatalytic	3.3	63 %	8,600-37,300	
Thermic, Inc. P.O. Box 11986 N. 9510 Newport Highway Spokane WA99211 , USA 509-467-4328					
Crossfire FS-1	Pellet	0.5	78 %	6900-39900	
Tianjin Berkeley Furniture Co 18400 East Gale Avenue Berkeley Forge and Foundry City of Industry CA91748 , USA 626-810-0101 http://www.berkeleyforge.com/	orporation				
TR 001	Noncatalytic	4.2	63 %	9200-28300	

Model N	lame	Emissions (g/hr)	Efficiency	Heat Output (BTU/hr)	
Tolotti Manufactu 670 Dunn Circle Sparks N USA 702-359-5661	ring, Inc. V89431 ,				
Benchmark, 180	00; P,I,ZC Noncatalytic	7.8	63 %	10000-32000	
Travis Industries, 4800 Harbour Point Mukilteo W USA 425-827-9505					
http://www.travispro	oducts.com/				
Avalon 1000C2	Catalytic	3.5	72 %	7300-47100	
Avalon 1196, Lo	opi 520/96, Flush Bay-96 Noncatalytic	7.4	63 %	11300-43600	
Avalon 700	Noncatalytic	5.9	63 %	9200-39100	
Avalon 901	Noncatalytic	5.2	63 %	7500-45500	
Avalon 996	Noncatalytic	5.5	63 %	9500-45600	

Model Name		Emissions (g/hr)	Efficiency	Heat Output (BTU/hr)	
Avalon Cottage/Mission	Noncatalytic	2.9	63 %	11600-36500	
Avalon Olympic,Lopi Liberty, Lo	pi Freedom Bay Noncatalytic	2.6	63 %	12000-45100	
Avalon Pendelton 90/Pendelton	45 Noncatalytic	3.0	63 %	8700-44400	
Avalon Rainier 90/Rainier 45	Noncatalytic	2.0	63 %	11200-40000	
Fireplace Xtrordinair 44 Elite	Catalytic	2.5	72 %	11000-45300	
Fireplace Xtrordinair Elite 36 Z.0	C. & B.I. Catalytic	2.3	72 %	11900-47100	
Fireplace Xtrordinair Model 36A	Catalytic	4.1	72 %	10300-54700	
Flex-95 FL, LX, and FS	Catalytic	4.1	72 %	10900-55300	
Flush Wood A Fireplace Insert	Noncatalytic	4.1	63 %	11,300-33,400	

Model Name		Emissions (g/hr)	Efficiency	Heat Output (BTU/hr)
Leyden and Avalon Arbor	Noncatalytic	2.4	63 %	10,700-33,900
LOPI 380-96	Noncatalytic	5.2	63 %	9400-52800
LOPI ANSWER/LOPI PATRIOT	/LOPI PARLOR/LOPI I	Republic, Mode	l Number 125	0 and Avalon Spokane
	Noncatalytic	4.4	63 %	11600-38500
LOPI Answer/Patriot (Formerly	Answer-NT) Noncatalytic	3.3	63 %	12000-41000
Lopi Elan E1, E2	Noncatalytic	4.3	63 %	11700-26300
Lopi Elan-96	Noncatalytic	7.4	63 %	12000-51400
Lopi Endeavor, Lopi Revere (Fo	ormerly 380-NT & X-NT Noncatalytic) 1.9	63 %	9300-42200
Lopi Flawless Performance 380	, 440 Noncatalytic	7.0	63 %	6900-48700
Lopi Flex FS, FL, LX	Catalytic	2.9	72 %	10900-31000

Model Name		Emissions (g/hr)	Efficiency	Heat Output (BTU/hr)	
LOPI Freedom	Noncatalytic	3.6	63 %	11800-47500	
Lopi Premiere Answer Series P	A1, PA2, PA3, PA4,PA Noncatalytic	.5 7.0	63 %	8000-31500	
Lopi Sheffield	Noncatalytic	3.9	63 %	10,300-34,400	
Lopi The Answer	Noncatalytic	6.7	63 %	10500-63100	
Lopi X Fireplace Insert	Noncatalytic	6.0	63 %	13600-29100	
Lopi X/96	Noncatalytic	7.2	63 %	11600-53900	
Model 36 F	Catalytic	4.0	72 %	11900-55000	
Model 44-A BI and Z.C.	Catalytic	2.3	72 %	10700-75700	

Model Name		Emissions (g/hr)	Efficiency	Heat Output (BTU/hr)
Tri-Fab, Inc. 62880 Peerless Court Bend OR97701 , USA 503-389-0304				
SunRise P-48-H, P-48-L	Noncatalytic	5.5	63 %	11700-25800
SunRise P-54 & SunRise PIL-8	Noncatalytic	5.0	63 %	10600-26500
SunRise P56	Noncatalytic	6.2	63 %	10700-39700
Tulikivi Oyj				
Tulikivi Maxi XV 2	Noncatalytic	4.2	63 %	12,058-38,224
Tulikivi MINI XV 1	Noncatalytic	4.5	63 %	12,100-38,200

Model Name		Emissions (g/hr)	Efficiency	Heat Output (BTU/hr)
U.S. Stove Company 227 Industrial Park Drive South Pittsburg TN37380 , USA (615) 837-2100				
http://www.usstove.com/				
Ashley AFS24, King K3, cat., freestandin	g/insert			
Cat	alytic	2.6	72 %	10300-34600
Ashley AHS2, AHS2B; King KHS2 Cat	alytic	1.9	72 %	13700-34300
Ashley C-92 Cat	alytic	3.0	72 %	11000-36900
Ashley CAHF-2, Atlanta ACF-2, King MC	F-2			
	alytic	1.6	72 %	12800-38900
ASHLEY NCA-1/KING KPS Noncat	alytic	7.2	63 %	6500-23200
Bay Insert 4500 Cat	alytic	3.7	72 %	9600-30700
Clayton Mfg Clay 60B, 70 Cat	alytic	2.7	72 %	12100-54300

Model Name	Emissions (g/hr)	Efficiency	Heat Output (BTU/hr)			
Wonder Wood 6000, 2821, Sears 143.8404						
Catalytic	3.7	72 %	9100-18700			
Wonder Wood (Glass Front) 2921, Sears 143.84						
Catalytic	3.3	72 %	12500-54600			
United States Stove Company						
,						
5500M, 5500XL, 5500XLT						
Pellet	1.6	78 %	9,126-27,677			
6039, 6039 T, 6039 HF, 6039 TP						
Pellet	1.5	78 %	8,528-29,921			
APS 1100B						
Noncatalytic	5.9	63 %	10,100-25,000			
Vestal Manufacturing P.O. Box 420 Sweetwater TN37874 , USA 615-337-6125						
Vestal Fireplace Insert V-200-I, V-200-P, V-200-L						
Catalytic	2.0	72 %	11700-26500			

Model Name		Emissions (g/hr)	Efficiency	Heat Output (BTU/hr)
Vestal Radiant Heater V-100				
	Catalytic	2.2	72 %	9400-27700
Vogelzang International Incor 18400 East Gale Avenue 400 West 17th Street Holland MI49423 , USA 616-396-1911 http://www.berkeleyforge.com/	porated			
Defender				
	Noncatalytic	4.2	63 %	9200-28300
Highlander, Shiloh Insert, Mode	I TR003			
	Noncatalytic	5.8	63 %	9000-26300
Wamsler Herd und Ofen Gmb Landsberger Strasse 372 D-8000 Munchen 21 , Germany 89-589-6243	н			
HOK 10	Noncatalytic	4.6	63 %	9200-16900
	i tonoatary to	т.0	00 /0	0200 10000

Model Name		Emissions (g/hr)	Efficiency	Heat Output (BTU/hr)
Waterford Stanley Limited Bilberry Waterfo , Ireland 011-353-51-302300				
http://www.waterfordstanley.com/				
100B 90 32 RV	Noncatalytic	3.9	63 %	10600-26500
100B 90 32 TV	Noncatalytic	3.1	63 %	10800-32400
100B Design 29	Noncatalytic	7.5	63 %	7200-27500
104 MK II 31	Noncatalytic	2.9	63 %	8800-25900
Ashling	Noncatalytic	4.1	63 %	12000-29800
Erin	Noncatalytic	7.6	63 %	11800-41500
Erin OA	Noncatalytic	4.1	63 %	10400-30300

Model Name		Emissions (g/hr)	Efficiency	Heat Output (BTU/hr)
Erin/90 TV	Noncatalytic	5.7	63 %	10200-39900
Erin/90 TV	Noncatalytic	4.2	63 %	10500-40900
Model 100B, 100B O.S.A., Le	prechaun Noncatalytic	4.3	63 %	9000-26700
Trinity 35	Noncatalytic	7.0	63 %	11800-39300
Trinity OA	Noncatalytic	4.0	63 %	11500-43800
Webco Industries 105 East Street Woodland CA95695 , USA (916) 666-6107				
Marquis 800, 800 XL	Catalytic	3.6	72 %	9900-20000

Model Name		Emissions (g/hr)	Efficiency	Heat Output (BTU/hr)
Weitz & Co., Inc. 1447 E. State St. P.O. Box 340 Boise ID83616 , USA 208-939-8218 http://www.blazeking.com/				
Briarwood BB, BBI and BBZC	Noncatalytic	4.8	63 %	10600-25300
Briarwood II 87	Noncatalytic	7.3	63 %	9900-45900
Briarwood XE 88	Noncatalytic	6.4	63 %	12800-34200
Eagle 88, Pioneer ZC	Noncatalytic	6.4	63 %	12800-22800
Welenco Manufacturing, Inc. 533 Thain Rd Lewiston ID83501-553 USA (208) 743-5525	3			
P-1000W	Pellet	0.7	78 %	9600-23900

Model Name		Emissions (g/hr)	Efficiency	Heat Output (BTU/hr)
Weso-Aurorahautte GmbH Pleasant Drive Ceramic Radiant Heat Lochmere NH03252 , USA 603-524-9663				
Prestige 125, 225, 325, 425	Noncatalytic	7.3	63 %	8900-31200
Renaissance 326	Noncatalytic	8.0	63 %	9200-32900
Winrich International P.O. Box 51 Bristol WI53104 , USA 414-857-7800				
Winrich Pellet Stove	Pellet	1.6	78 %	8500-27900
Winston Stove Company 13643 Fifth Street Chino CA91710 , USA 909-591-7405				
Model WP-18	Pellet	0.6	78 %	10000-21300

Model Name		Emissions (g/hr)	Efficiency	Heat Output (BTU/hr)	
Model WP-24	Pellet	1.5	78 %	9700-29400	
Wittus Fire By Design PO Box120 Pound Ridge, NY 10576 ,					
Shaker Stove	Catalytic	7.3	63 %	9,667-29,242	
Wolf Steel Ltd. 24 Napoleon Road Barrie ONL4M 4Y8 Canada 705-721-1212	,				
http://www.napoleon.on.ca/					
1600C-1	Noncatalytic	7.2	63 %	9,200-33,400	
EPA1600C	Noncatalytic	5.4	63 %	12,375-28,127	
Napoleon 1000	Noncatalytic	6.5	63 %	10200-30800	
Napoleon 1100	Noncatalytic	4.1	63 %	11700-32700	

Model Name		Emissions (g/hr)	Efficiency	Heat Output (BTU/hr)
Napoleon 1400	Noncatalytic	3.5	63 %	11500-33600
Napoleon 1500	Noncatalytic	7.0	63 %	11700-23100
Napoleon 1900	Noncatalytic	2.9	63 %	11800-34000
Napoleon 2000	Noncatalytic	3.2	63 %	11000-31100
Napoleon Prestige NZ-26	Noncatalytic	5.4	63 %	11500-27400
Wolf's Casual Living 6101 N Blackstone Avenue Fresno CA93710 , USA 559-431-6120				
BV	Catalytic	3.8	72 %	10800-35400

Catalytic 3.8 72 % 10800-35400

Model Name		Emissions (g/hr)	Efficiency	Heat Output (BTU/hr)		
Woodkiln Inc. 24 Jamestown Street Sinclairville NY14782 , USA (716) 962-8178						
Woodkiln WK-23 No	ncatalytic	3.8	63 %	10700-27200		
Woodstock Soapstone Company, Inc. 66 Airpark Road West Lebanon NH03784 , USA 603-298-5955						
http://www.woodstocksoapstone.com/						
Catalytic Fairview Soapstone Stove #	#201 Catalytic	3.5	72 %	13200-40000		
Catalytic Fireview Soapstone Stove #	≇205 Catalytic	1.4	72 %	10900-42900		
Paladian Model 202 & Model 203	Catalytic	1.9	72 %	8500-35000		

Model Name		Emissions (g/hr)	Efficiency	Heat Output (BTU/hr)	
Yunca Heating P.O. Box 932 38 Bowmont Street Invercargill , New Zealand					
Yunca WEGJ E/481	Noncatalytic	5.0	63 %	10700-30300	
Zephyr Stoves, Inc. 2800 Pringle Road SE Ste 130 Salem Oregon, 97,302					
888-842-8454					
Volcano Plus					
	Noncatalytic	4.5	63 %	10,700-34,800	
Total number of certified sto	ves:	705			

Efficiencies shown are default efficiencies. These stoves have not been laboratory tested for efficiency.

The default efficiencies are: noncatalytic wood heaters - 63%, catalytic wood heaters - 72% and pellet stoves - 78%.

Appendix C Response to Comments on Draft Rule

Comment #1 (Maureen Killoran):

It's amazing to me that the BAAQMD goes to all this trouble to draft pollution regulation on wood burning devices in people's homes, but completely ignores the popular fire bowls that are marketed at every home and garden center, and are on the cover of every home and garden magazine. It seems to me that if reducing particulate matter and carbon emissions is the goal, then these backyard fire bowls need to be included in the district's legislation. Not including these devices is inconsistent with your intent. Every day needs to be considered "Spare the Air Day".

The fire bowls do not serve an essential purpose like wood burning stoves in homes do (as a source of heat). No, these "campfire bowls" provide atmosphere only, in suburban backyards. It used to be that campfires were only seen in campgrounds, in the great outdoors, with plenty of space for the smoke to mix in and dissipate it. Now, backyard woodsmoke from fire bowls is commonplace every warm night in neighborhood blocks where neighbors have no choice but the breath it in. These devices have no "second-burn" at all, like many of the stoves that you reject.

I urge the district to consider these unregulated polluters in their wood burning restrictions, for the health of the community, and for the health of the environment.

District Response:

Fires set for recreational purposes using only clean dry wood or charcoal are currently exempt from District regulations. Staff is proposing to amend Regulations 5: Open Burning to regulate the devices mentioned by the commenter. This proposed new standard would curtail the use of these devices when wintertime air quality is forecast to be unhealthy.

Comment #2 (Chris Knight):

Thanks for holding the town hall meetings. I respectfully request the following comments be added to the record; I had stated these in person but would like to re-iterate them here.

1) Lack of enforcement - the proposed regulation, as far as I can tell, lacks any process for investigating violations of this rule and the rule lacks any details on funding and staffing changes necessary to properly enforce the requirements as put forward. While voluntary compliance with a "mandatory" Spare the Air Night is likely to be significantly more than the current voluntary events, the compliance would be far greater if a combination of roving inspectors and a call-in system (a-la the smoking vehicle program). I hope to see some stronger enforcement proposals in the future, particularly for repeat and gross violators.

2) Phase-in of EPA-certified devices - as citizens become more aware of the new regulation, they will be more likely to change out equipment for EPA-certified equipment

if the proposed regulation did not apply to those devices. As we discussed at the San Jose meeting, the regulation could propose a 5-year phase-in of the requirement that exempted EPA-certified devices unless/until it is found that the policy as it applied to non-EPA-certified devices does not particulate matter air quality metrics below the EPA-suggested limit. Phasing in EPA-certified devices would also allow for the BAAQMD to examine the impact of non-EPA devices in isolation and highlight to consumers that there are two classes of devices available on the market, those that are and are not certified. This will also offset some of the concerns from appliance vendors as they will see an increase in business as folks trade-out equipment.

3) Cost modeling of impacts to neighbors and community of particulate matter pollution -As we discussed at the San Jose meeting, I request that the models developed by the BAAQMD for cost-benefit analysis include the cost to citizens who live in areas with high particulate matter. Many citizens, myself included, spend thousands of dollars upgrading windows, doors, insulation, HVAC equipment, and buying expensive filtering equipment in order to reduce the amount of particulate matter in our homes. While you may be already modeling the health impact, there is a significant financial impact as well.

Thanks again for your consideration and, overall, I am very happy to see this change move forward.

District Response:

1) First and foremost, the Air District is going to get the word out to the residents of the Bay Area, through outreach, to inform the public of the adverse health effects of wood smoke and about the requirements of this new regulation. The Air District has sole responsibility to enforce this regulation. The Air District will first provide a warning letter to someone found be in violation of the regulation, explaining how to avoid any violations in the future and why it is important that they do their part to avoid the harmful public health effects of wood smoke. People who follow the advice in the warning letter and change their burning practices should be able to avoid additional violations and a citation. Repeat violators will receive a citation through the mail, followed by enforcement action by the Air District. The District is considering alternatives to monetary penalties, but standard policy for the Air District is to assess penalties for air pollution violations.

Traditionally, investigation processes and funding mechanism are not specified in the rule but are discussed in the draft staff report and CEQA documents, where applicable. However, staff is proposing to include regulatory language that addresses, in part, enforcement procedures. Section 6-3-401 specifies that the District has sole responsibility to enforce the rule. A discussion of enforcement procedures and costs associated with the implementation of the rule are contained in the draft staff report. Additional discussion on costs associated with the rule can be found in the socioeconomic report. The suggestions for enforcement, roving inspectors and a call-in, are used by the District's Compliance and Enforcement Division staff to perform their normal duties. The District will continue to use these procedures where appropriate, but will not send Inspectors knocking on doors. The District will use the progressive outreach system described above to advise and enforce the rule. The Air District will handle any wood smoke air pollution complains along with the over 3,000 air pollution complains received annually. Each complaint is investigated and the results of the investigation are reported back to the caller.

2) While EPA-certified devices and pellet stoves are designed to pollute less than openhearth fireplaces or uncertified wood stoves, they still emit fine airborne particulate matter (PM). Therefore, a phase-in of these devices will increase the air pollution on days with already unhealthy air quality as more devices are phased in. Particulate emissions from EPA-certified devices are still at least 10 times higher than natural gasfueled devices and can also generate excessive smoke if not installed or operated properly. Whenever the Air District forecasts unhealthy air pollution levels it is critical that all unnecessary burning is eliminated in order to meet the EPA fine particulate air quality standard, thereby preventing negative public health impacts on the residents of the Bay Area.

3) The EPA reviewed the health related literature regarding the public health effects of elevate $PM_{2.5}$. As a result of this review the EPA lowered the National Ambient Air Quality Standard for PM2.5. The adverse public health impact of $PM_{2.5}$ is the reason the Air District has proposed this regulation. At this time, there is insufficient data from individuals who voluntarily spend money to reduce their exposure to particulate matter air pollution as well as the effectiveness of such measures.

Comment # 3 (Katherine Brooks):

I would like to register my concern about outdoor burning and I wonder if there are any projected regulations to control that source of air pollution.

District Response: See District response to comment #1

Comment # 4 (Gayle Rubin)

Having just read the draft report on the proposed regulations, I am confused about how these regulations pertain to EPA Phase II certified wood stoves with catalytic converters to control emissions. Assuming these are in well maintained working order, would their use be prohibited or not? It seems to me they should be exempt from these prohibitions as they are not comparable to regular fireplaces with no such emission control. Please clarify the status of such EPA certified devices, and record my strong opinion that such devices in good working order should be exempted.

District Response:

While EPA-certified devices, those with and without catalytic converters, and pellet stoves are designed to pollute less than open-hearth fireplaces or uncertified wood stoves, they still emit fine airborne particulate matter (PM) which increases the air pollution on days with already unhealthy air quality. Particulate emissions from EPA-certified devices are still at least 10 times higher than natural gas-fueled devices and can also generate excessive smoke if not installed or operated properly. Whenever the Air District forecasts unhealthy air pollution levels it is critical that all unnecessary burning is limited in order to meet the EPA PM_{2.5} standards, thereby preventing negative public health impacts on the residents of the Bay Area.

Comment # 6 (Bob Moore):

I would like to suggest that the air board fine people who drive their cars on days like today. This should have been a Spare the Air day. 100% of the PM 2.5 and Ozone was caused by the burning of petroleum products and the BAAQMD needs to do something about this. The BAAQMD has no problem restricting wood burning but when it comes to petroleum burning nothing is done. Makes me wonder whose pocket the BAAQMD is in. Today will be the first of many horrible air days this summer caused by burning petroleum products.

District Response:

Emissions from cars, trucks and other mobile sources are regulated at the State level by the California Air Resources Board. The District has developed programs to reduce emissions from vehicles where allowed by law; one to report smoking vehicles that emit excessive pollution and the second is the Spare the Air program which encourage public transit use and reduced petroleum consumption. Both programs have a strong public outreach component, which was considered and used in the development of the proposed new wood-burning device rule.

Emissions from burning in fireplaces and stoves are the largest source of winter PM in the Bay Area that is currently not regulated. The Air District cannot meet the recently lowered EPA ambient air standard for fine particulate to protect public health unless emissions from fireplaces and woodstoves are also reduced.

Comment # 5 (Mona Wright):

I live next door to neighbors who burn wood all winter in their fireplace. They use it to heat their home. I have asthma and allergies, and the days that they burn I have problems breathing. These new regulations are not enough for my health.

District Response:

While the mandatory curtailment component of the proposed regulation is focused on reducing the impact of woodsmoke on public health when fine particulate levels are at unhealthy concentrations, other components of the regulation such as the visible emission standard will apply all year. This requirement will result in cleaner burning and less PM air pollution. The Air District will increase efforts to inform the public of the adverse health effects of wood smoke and explore other incentives such as the recent change-out program offered to residents to upgrade to clean-burning devices to further reduce air pollution from woodsmoke.

Comment # 7 (Laura Wuest):

I live in La Honda in a community of mostly all historic buildings, classic log cabins that date back to almost 100 years ago. Many of us have only one source of heat, that is wood. I heard there are hearings coming up soon. I thought we would always be exempt if our sole source of heat is wood. There aren't that many of us. Are you telling me I should start being concerned the government is thinking of taking away our only source of heat?

District Response:

Households whose only source of space heat comes from a wood burning device would be exempt from the proposed curtailment standard. The proposed rule does not have any provision that would allow the District to take away wood burning devices.

In an effort to protect public health by reducing fine particulate air pollution from wood burning devices, the proposed rule would require cleaner burning technologies in new installations. Existing households will not need to be retrofitted. There are restrictions on the amount of smoke that may be emitted from wood-burning devices. Excessive smoke is an indication that the wood burning is not occurring as efficiently as it should. This excessive smoke may be due to wet wood or not enough air to maintain a hot fire or some other malfunction. People should follow manufacturer's recommendations for proper installation and use of wood burning devices.

Comment # 8 (Michael Schwab):

After looking at how this issue has evolved over many months, I am deeply disturbed at what has been included in the draft proposal. The Bay Area has some of the smartest, most environmentally sensitive people in the United States, yet somehow BAAQMD thinks the only way to achieve reduced emissions from regular wood is to expand the scope of government, monitor the output from fireplaces and chimneys on bad air days, create environmental police, and impose fines. It's the completely wrong approach and those who are promoting it should be ashamed.

The solution to the air quality issue should come through good old-fashioned common sense. The government should promote rebates for fuel-inserts and make citizens aware of the problem with burning wood, especially on bad air days. It's that simple . Do those steps and you can [come] to a solution faster and cheaper, and most importantly, without restricting liberty. Liberty and independence are two of our most cherished values, and if you tramble on those values to promote clearer air and environmentalism rather than educating the public and encouraging behavior, I hope the public revolts and works to undermine your efforts at every turn. BAAQMD can do far, far better, and should go back to the drawing board to put the focus on education and low-cost tools to solve the problem rather than excessive government intervention.

District Response:

The Air District has promoted a voluntary burn restriction through the Spare the Air Tonight program since 1991. However, this approach has only had limited success in reducing fine particulate. The Air District agrees that incentives are an important tool to inform people of the negative health impacts from fine particulates in wood smoke and encourage residents to switch to clean-burning hearth products. This winter the Air District had two rounds of incentive programs with total funding of \$500,000. While these measures reduced over 12.5 tons of fine particulate matter and are important to assist the Air District in its efforts of reducing contributions to fine airborne particulate matter from wood smoke, it has not been enough to meet strict EPA air quality standards and protect public health. The Air District believes the mandatory curtailment component of the proposed rule is the most effective tool to prevent PM_{2.5} levels from reaching unhealthy levels. Other air districts within the state and other states have implemented similar strategies and have seen significant improvements in air quality.

Public education and outreach will continue to be emphasized as primary Air District programs to reduce elevated levels of fine particulate matter. The proposed regulation is necessary to reduce the contribution from woodsmoke to fine airborne particulate pollution, improve public health, and meet EPA ambient air quality standards for fine particulate matter.

Comment # 9 (Judith Serin):

I strongly support any regulations that will limit or prohibit wood burning due to the health problems that it causes. Thank you--

District Response: Your comment has been noted.

Comment # 10 (Ruth Waldhauer):

The day the Summit Fire began was very windy. Winds were from the east and dry, dry, dry. BAAQMD nonetheless announced it to be a "burn day". How wrong!!! Anyone with common sense would never do a burn on such a day.

This is another example of how off base BAAQMD is.

The proposed Regulation 6, Rule 3: Wood-Burning Devices is deeply flawed.

BAAQMD district should be abolished. Government funds would be better spent on education.

District Response:

Open burning refers to outdoor fires that occur in the open without an enclosure or flue. Open burning is generally prohibited with the exception of certain fire types allowed by Regulation 5: Open Burning. Most allowable fires are limited to "burn" days. The Air District designates each day of the year as either a "burn" or "no burn" day based on meteorological standards established by the California Air Resource Board. These standards include requirements for expected daytime wind velocity, temperature, and atmospheric stability. "Burn" days are approved only if particulate matter concentrations are safe and weather conditions will keep smoke from creating unhealthy conditions for the general public. The proposed regulation does not affect the burn day status forecasting process. The proposed regulation is focused on reducing the impact of woodsmoke from fireplaces and woodstoves on public health when fine particulate levels are at unhealthy concentrations in the wintertime.

The District regulates open burns to manage various types of fires that have been determined to be beneficial. The District uses various tools to determine the amount of allowable fires that may occur within the Bay Area without causing or creating a potential to exceed the national air quality standard for particulate matter. The focus is not on fire risk during high winds. The District considers wind speed and prohibits setting of allowable fires when wind speeds are less than 5 miles per hour. It is these stagnant conditions that contribute most to unhealthy air and are the focus of the proposed requirement for wintertime curtailment on days forecast to be in excess of the national ambient air quality health based standard.

The proposed regulation is similar to other air pollution agency's rules which have been proven to reduce fine particulate air pollution form wood-burning devices. The proposed rule is an appropriate measure for reducing the contribution to fine airborne particulate levels from woodsmoke in the Bay Area during winter months.

Comment # 11 (Peter M. Pollock, Susan H. Pollock):

A few days ago I heard a radio interview with a BAAQMD staffer enthusing over how clean our air was by the recent assessment. He was right. It is very clean.

How clean is "clean enough?" How much are we to sacrifice in comfort and wellbeing, including aesthetics, to the God of Ultimate Purity? Should not the moving of decimal places end somewhere? (Keeping in mind that the acolytes of the God - the environmental bureaucrats whose jobs will vanish once "clean enough" is reached -will always claim the next decimal is required.)

I like my fireplace. My neighbor likes his BBQ. They do my soul good, as does the wonderful smell of the woodsmoke from them or those of other neighbors. Have you made the least attempt to put a value - including to mental health, lessened stress, etc. - on our fireplaces? I have no doubt that this value has never occurred to you- too hard to quantify.

You can count specs of soot in a filter and plug the number into a computer model, getting something you can point at as a quantity (but in reality entirely meaningless at the low levels we have reached, well below the margin of error, dwarfed by other elements). How about attending to other aspects of health no less real?

Please also consider our mental -including aesthetic- health. The sterile world you are pushing to create would be much less healthy than the one we have now. Fireplaces and backyard BBQs do us far more good than any putative small health effect from their emissions.

District Response:

Fires and fireplaces are not being banned and you can still enjoy your fireplace when the air quality is not unhealthy. When the air quality is unhealthy, however, the burning of wood or other solid fuels will be prohibited. However, even when air quality is unhealthy from elevated levels of fine particulate pollution you will still be able to enjoy a gas fueled fireplace. Barbecue activities will not be affected by the proposed regulation and are not prohibited by the Air District.

Comment # 12 (Kevin Carley):

On Tuesday, April 29, 2008 in San Jose City Hall, the Air District had a public information meeting to propose regulation 6-3 concerning wood-burning devices. The meeting started with a very informative power point presentation describing the problem with particulate matter caused by wood smoke. I thought Eric Pop did an excellent job explaining the difference issues that were brought up, and he answered the meeting attendee's questions very well. I feel that the proposed regulation sounded good but it

seems even more actions can be taken to improve our air quality than those addressed for the few selected "spare the air tonight," nights that occur during the year.

Yes, this is a good step in the right direction but more should be done. With the proposed regulation more monitoring, using devices like the Ambient $PM_{2.5}$, should be used to give a more accurate readings of air quality in our cities. The public can now sign up to be on an e-mail list to be notified if there is a "spare the air tonight" in affect. Has the district considered other passive ways to get the word out? A passive notification method will ensure that citizens are made aware of unhealthy evenings, without the need to log in and look for an e-mail message, before starting a fire in their fireplaces and other wood-burning devices. Text messaging was mentioned in the presentation, but many people block text messages from their phones, or have to pay for each message, which makes this method only marginally helpful.

I also see enforcement of this proposed regulation to be a real headache. I doubt that drive-by neighborhood audits and enforcement will be effectively and fairly applied throughout the effected cities. This is logistically problematic, and the resources just won't be available to enforce this regulation properly and fairly. The district's proposed first step, as described in the meeting, was to present "warnings" to individuals when found in violation for the first time. Following this first warning, the individual would then be fined in the future should they be found in violation again. In addition to my doubts on whether enforcement can be applied uniformly throughout our cities, I also feel that a fine for the second violation is a weak incentive to change violator's behavior. The odds of getting caught in the first place are very slim, couple this with the enormous size and difficulty of the audit enforcement process, it may still be worth the risk of this fine for some violators to continue their bad burning behavior. This has clearly been seen before in our carpool lanes. People make judgments as to whether the fine is worth the risk compared to the time they reduce in their daily commutes, and often decide to continue to violate the carpool regulations. After years of this cheating behavior, traffic enforcement officials then beefed up their incentive program by "doubling" fines for each repeating offense. This solution seemed to work for daily daytime commuter violations, but the enforcement of this proposed spare the air tonight regulation will be much more difficult to oversee than the carpool program.

I strongly feel that this proposed regulation on wood burning is not really realistic, from and enforcement standpoint. It is truly a step in the right direction but needs to have a more realistic enforcement policy with bigger teeth for those that violate the community's health standards. Overall a think BAAQMD in on the right trace but needs to make more changes faster if they really want to make a difference in our air quality. Pollution, Greenhouse gases, and Global Warming in general are in our newspapers and on TV daily. These subjects are entering the public's awareness and are becoming part of our lives as the word is finally getting out. I believe that this issue of the management of wood-burning devices within our cities is similar to these larger issues and therefore it needs to be integrated in our cities' and nation's overall response to this severe and worsening situation.

District Response:

First and foremost, the Air District is going to get the word out to the residents of the Bay Area, through public outreach, to inform the public of the adverse health effects of wood smoke and about the requirements of this new regulation. The proposed new rule has identified various ways to inform and educate including providing a link to the District's web site and list-server. Staff is proposing additional methods for those without internet access, including media outlets – radio, television and news print.

Also see district response to comment #2.

Comment # 13 (Stanton Klose):

I didn't search exhaustively, but I don't see anything about enforcement mechanisms. Where should I be looking? Thanks.

I continue to be surprised that public hearings such as this one are scheduled during working hours. This is a convenience to the Board, no doubt, but it limits attendees to retirees, the unemployed and people with flexible work hours.

District Response:

A discussion of enforcement mechanisms is in the draft staff report and is briefly described above in comment # 2.

The District is mindful of scheduling and during the development of the proposed rule held extensive meetings throughout the Bay Area during the day and in the evening hours. The District will make available on our web site or by request all documents and comments processed during the public hearing on July 9th.

Comment # 14 (Stanton Klose)

Dear BAAQMD Board of Directors,

I'm writing in general terms to encourage you to enact any measures you deem necessary to ensure that fireplaces and other wood burning devices in urban areas do not affect the health or well being of any citizen. It seems to me that the current process of regulating urban wood smoke is similar to the decades-long effort to control cigarette smoke.

When I was a child, smokers lit up on buses and airplane and in theatres and college classrooms. My pediatrician smoked in his exam room. In the intervening generation or two, the public's understanding of the risks of both direct and second hand smoke has become universal, and attitudes toward smoking have changed fundamentally.

When I was a child, my family cooked over an open campfire at our beachfront vacation property. Until twenty or so years ago, I built small campfires when I backpacked in the High Sierra. My mother (who lived in a rural area) heated her house principally with a Franklin Stove until her death at 84. I know, perhaps better than many people, the fundamental pleasure of sitting in front of a fire on a chilly evening and watching the wood burn to embers.

I now live in Terra Linda in Marin County. Several of my neighbors often use their fireplaces during the fall and winter when the evening temperature drops into the forties. There is typically little or no wind at these times, so stale smoke drifts around the neighborhood, hanging in the air and contributing to the haze that, unfortunately, soon forms after a storm clears the air. Apart from these annoyances, we now know that "second hand" smoke from fireplaces is a significant health hazard.

My neighbor's right to sit in front of a crackling fire must be weighed against my right to crack open my bedroom window at night for a bit of fresh air, or to take a run without breathing polluted air, or to hike up Mt. Tamalpais to see if the Sierra Crest is visible after a winter storm.

Someday, perhaps, people with fireplaces will be able to equip them with scrubbers that allow them their enjoyment without diminishing mine. In the meantime, it's important to acknowledge that we no longer live in Little Houses on the Prairie where our neighbors are miles away.

Please vote in favor of the proposed wood burning regulation. Thank you so very much for your support!

District Response: Your comment has been noted.

Comment # 15 (Susan Frank)

Dear Supervisor Kniss and Council Member Kishimoto,

I urge the BAAQMD Board's adoption of a strong wood smoke regulation. I live in a community in Mountain View where wood smoke is particularly an issue – an immediate neighbor burns almost year round (including burning trash, food products and in the past pressed wood) causing signifcant breathing issues for another neighbor with asthma. Given air quality issues throughout the Bay Area, I believe it is critical to adopt a regulation that is the strongest possible to protect public health.

Thank you for your consideration.

District Response: Your comment has been noted.

Comment # 16 (Al Sekela)

Dear Supervisor Smith,

I'm a resident of Santa Rosa and have been following the public discussions held by the Bay Area Air Quality Management District concerning proposed regulations of wood burning.

I support the proposed regulations, and wish they were stronger. I do not have lung disease, but there are times when my neighbor's wood smoke causes me severe distress. These depend on local air movement, and are not always on days when the proposed regulations would ban burning. However, the proposed regulations are a good start.

District Response: Your comment has been noted.

Comment # 17 (Patricia Briskin)

Jerry,

I have followed this issue carefully and sent you numerous emails in the last few months. I fully support this regulation, without any dilution. In fact, I would support a total ban on all wood burning smoke, as it contributes to air pollution, and is a health hazard as well as carcinogen.

I urge you to lead in voting for this regulation, and continuing regulation and eventual banning of all woodburning, whether by fireplace, stove, or outdoor firepit. The bay area is now a dense population center, with the potential to harm the health and welfare of our citizens.

I voted for you at the recent election, and expect you to continue fighting sources of health hazards, such as wood burning smoke.

District Response: Your comment has been noted.

Comment # 18 (Giel Witt):

I would like to comment on Rule 6. I attended your informational meeting in Santa Rosa and after hearing your presentation, I would like to go on record as being against this regulation. I believe it does not take into account the advances made in wood stove clean burning technology. During the current oil crisis, we need good alternatives to wean America off of petroleum. Rule 6 will take us in the opposite direction.

District Response:

While EPA-certified devices and pellet stoves are designed to pollute less than openhearth fireplaces or uncertified wood stoves, they still emit fine airborne particulate matter (PM) which increases the air pollution on days with already unhealthy air quality (approximately 10 to 20 days per winter season). Particulate emissions from EPAcertified devices are still at least 10 times higher than natural gas-fueled devices and can also generate excessive smoke if not installed or operated properly. Whenever the Air District forecasts unhealthy air pollution levels it is critical that all unnecessary burning is limited in order to meet the EPA ambient air quality standards, thereby preventing negative public health impacts on the residents of the Bay Area. When air quality is good residents can use their woodstove for heating.

Comment # 19 (Judith Bruno):

Dear Supervisor Wagenknecht,

The Napa County Asthma Coalition (NCAC) is writing to encourage your strong support of proposed regulations by the Bay Area Air Quality Management District to control wood smoke pollution (Regulation 6, Rule 3). Our newly formed coalition has identified particle pollution from wood burning as a leading air quality issue in Napa County. It is well documented that particulate matter pollution from wood burning can adversely affect lung function and is a health hazard for those with asthma and other respiratory diseases.

In addition to particulate matter, wood smoke contains components such as carbon monoxide; various irritant gases such as nitrogen dioxide, sulfur dioxide, hydrochloric acid and formaldehyde; and carcinogens such as polycyclic aromatic hydrocarbons (PAHs) and dioxin.

These particles are small enough to bypass the body's defense system and lodge deep in the lung where they can damage cells and lung tissue. The elderly, children and those with lung and heart disease are at greatest risk.

Asthma is the leading chronic illness in Napa County among children. Napa County has the second highest asthma prevalence rates in California. It only takes a few neighbors using their fireplaces and woodstoves on calm winter nights to cause air pollution concentrations that can result in asthma attacks, hospital visits and missed school and work days.

For all the above reasons, we encourage you to support the air district regulation. This regulation is long overdue and will help protect the health of our community.

We thank you for your past support of efforts to reduce wood smoke pollution and urge you to vote yes on July 9 when this matter comes before your board.

District Response: Your comment has been noted.

Comment # 20 (Rachel Hunter):

I'm writing to encourage you to support proposed wood burning regulations. as a health care professional who have been personally affected by air quality issues (we moved here from Washington, DC partly for better air quality only to discover we can't leave the house in the winter due to TERRIBLE smoke levels). my father also has compromised lung function due to years of wood smoke exposure who cannot visit us in the winter since it even comes in through the sealed house enough to irritate him. yes, wood smoke puts more than just particle in our air. it is a known carcinogen which also contains dangerous gases and very fine particulate that can actually penetrate building envelopes and even contaminate indoor air quality. although people associate wood burning with cozy memories and healthy life-styles, it is actually a major health concern. we're seriously considering moving because of the serious nature of this problem for us.

we also have serious concerns about enforcement even if these regulations pass. this past season, even on no burn days our air was filled with smoke and there was no enforcement and not enough public awareness of the regulations.

please help us create a healthy environment for our 2 year old (asthma rates are directly related to particulate and exhaust levels in the air) as a place our whole family can finally settle and feel safe.

District Response: Your comment has been noted.

Comment # 21 (Carol Evans):

I support this regulation. In fact, I think wood burning should be banned outright. It's a health and environmental hazard.

Neighbors on my street burn wood frequently during the winter, forcing me to breath their smoke. These people have children and/or have senior neighbors in fragile health and subject them to this too. Maybe they know not what they do, but the Board members do, and they can do something about it.

I think that it's wrong to have the public hearing (or any public hearing) during working hours. This is anti-democratic in its exclusion. I'm beyond disappointed that I cannot attend, especially since even this limited regulatory proposal has been in process for far too long.

District Response: Your comment has been noted.

Comment # 22 (Craig Harrison):

Why the prohibition on burning wood pallets?

We have burned a few some years ago after we built our home because they were left over from construction activities. We converted something that otherwise would have gone to a landfill site into fuel. They seem like regular wood.

Please educate me.

District Response:

The proposed rule does prohibit use of treated wood or contaminated wood pallets due to the hazardous byproducts of combustion that are released into the atmosphere when burning these materials. The proposed regulation does not prohibit the burning of clean dry pallet wood, except for those days forecast to be in excess of the national ambient air quality based standard for particulate matter. Owners of wood-burning devices should follow manufacturer's recommendation for the appropriate fuel for their device. For instance, pallet wood is typically kiln dried and may combust too quickly for use as firewood.

Comment # 23 (Craig Harrison):

Thank you for this.

If Santa Rosa's highest 24-hr average for $PM_{2.5}$ in 2006 was 59, how could there be a federal exceedance when the federal standard for a 24-hr average is 150?

District Response:

The national ambient air quality standard (NAAQS) for fine particulate matter (particulate matter less than 2.5 microns in size) is expressed in micrograms per cubic meter, and has recently been lowered to 35 micrograms per cubic meter for a twenty-four hour average; Santa Rosa's highest 24-hr average for $PM_{2.5}$ in 2006 was 59.

The value of 150 corresponds to the category for unhealthy for sensitive groups on the Air Quality Index (AQI) scale, which is different than the federal ambient air quality standards. The AQI numbers refer to specific amounts of pollution in the air. It's based on the federal air quality standards for six major pollutants - ozone, carbon monoxide, nitrogen dioxide, sulfur dioxide, and two sizes of particulate matter. The index is from 0-500 ranking the air quality into general categories ranging from "Good" to "Hazardous". The proposed regulation uses the particulate matter NAAQS as a threshold for curtailment which is 35 micrograms per cubic meter.

In most cases, the federal standard for these air pollutants corresponds to the number 100 on the AQI chart. If the concentration of any of these pollutants rises above its respective standard, it can be unhealthy for the public. When the Air District prepares its daily AQI forecast, we take the anticipated concentration measurements for each of the major pollutants, convert them into AQI numbers, and post the highest AQI number for each reporting zone. Readings below 100 on the AQI scale should not affect the health of the general public (although readings in the moderate range of 50 to 100 may affect unusually sensitive people). Levels above 300 rarely occur in the United States, and readings above 200 have not occurred in the Bay Area in decades, despite recent wildfires.

Comment # 24 (Kathy Voss-Jensen & Joel Jensen):

Dear Members of the Board of Directors of the Bay Area Air Quality Management District:

- Mayor Yoriko Kishimoto,
- Supervisor Jerry Hill,
- Mayor Pamela Torliatt, and
- Supervisor Brad Wagenknecht,

We are writing to urge you to adopt the strictest limitations possible on woodsmoke produced by residential fireplaces and woodstoves. The fine particles produced by woodburning are a serious health hazard, especially to those among us who have heart and lung diseases. No one should be allowed to pollute the air we all breathe with such noxious materials, especially when the negative health impact is well documented, and when so many other means of home heating are available to all residents of the San Francisco Bay area.

Please do all you can to limit woodsmoke pollution in the Bay Area, including:

(a) 24 hour enforcement of woodburning prohibition on "Spare the Air" days, with hefty fines that increase with each offense, and

(b) Prohibition of excessively smokey fires (due to poor woodburning technique) throughout the year.

District Response:

The District will continue to strive to protect public health through measures such as this proposed, new regulation intended to reduce fine particulate air pollution. The proposed rule contains language that would prohibit the use of wood-burning devices on days forecast to be unhealthy air quality, and a prohibition of excessive smoke from any wood-burning devices at all times.

Comment # 25 (Rainer Richter):

I am concerned about the effects of section 6-3-112, which allows an exemption for sole source heaters. If I disable my primary heater in some manner, then I no longer have a "functioning space heater" and would therefore be exempt from the regulation. What if my pilot light is not on yet? would that also be considered non functioning?

There should only be exemptions for temporary periods. Either due to a lack of power or gas, as already stated, or for some fixed period, 7 days, which would enable someone to get a furnace repaired. There should be no allowance for any structures with no primary sources of heat other than wood. These will be the gross polluters, burning lots of wood 24/7 to keep warm. They will contribute much more pollution than people with a fire one evening on a weekend.

There should also be some disincentive on fireplaces versus wood burning stoves. Maybe staged curtailments where fireplaces are not allowed but stoves etc. are. It's great that new fireplaces are banned but there should be more incentive for owners of existing ones to retrofit inserts as I have done.

Thanks for keeping the air clean!

District Response:

The Air District revised the sole source of heat exemption to be more specific. In order to qualify for the "Only Source of Space Heat" limited exemption to curtailment, a person must not have any other means of heating that is permanently affixed to the structure. Portable electric space heaters do not meet this definition of another means of heating because they are not permanently affixed to the structure. A person claiming this exemption must be able to provide, upon request, documentation to the Air District stating whether the "Only Source of Space Heat" is temporary or permanent. There is an exemption for "Natural Gas Service Unavailability", for persons who operate a wood-burning device in an area where natural gas service is not available. Unavailability of natural gas service will be determined by the utility provider. In addition, Regulation 1, Section 104: Circumvention Not Permitted, prohibits any person from undertaking any practice intended or designed to evade or circumvent District rules or regulations.

Comment # 26 (Bill Bozym):

Section 6-3-112 states "A person claiming this exemption cannot have use of another form of functioning space heating". There is usually an electrical outlet available somewhere. Does this exemption assume you have no electricity and cannot use an electric heater? How is "only source of heat for residential space" defined?

District Response: See response to comment #25.

Comment # 27 (Craig Harrison):

I appreciate receiving a fair amount of background information on this rule from Mr. Eric Pop. Most of it was not available when the rule was originally proposed, such as "Sources of Bay Area Fine particles" by David Fairley (April 2008). This seems a case of Alice in Wonderland's "sentence first - -verdict afterward." Since the premise of the rulemaking is a concern that EPA might designate some or all counties in the BAQMD as nonattainment, I should think that the public and the board would want the Workshop Report justifying the rule to contain a map showing exactly where are all PM2.5 monitors located, which monitors have registered exceedances, and when those exceedances occurred. In addition, the public and decision makers would want an explanation of whether the entire BAAQMD must be deemed attainment or nonattainment, or whether such designations are done on a county-by county basis (which I believe is the approach in the federal Clean Air Act). For these reasons, I do not believe that this rulemaking has not complied with the California Administrative Procedure Act, Government Code §§ 11340 et. seq. You propose to interfere with the daily activities of ordinary people to keep warm in their homes during winter cold spells, and should explain all of these issues carefully and fully in your justification documents.

District Response:

A District monitoring map has been included in the appendix of the Staff Report and is also available on the Air District's website.

Attainment designations in California are given for individual air districts, which may be composed of one or many counties. The Bay Area District's jurisdiction encompasses all of seven counties - Alameda, Contra Costa, Marin, San Francisco, San Mateo, Santa Clara and Napa, and portions of two others - southwestern Solano and southern Sonoma. For more information on the criteria used to designate attainment see http://www.epa.gov/air/urbanair/designations.html.

Staff believes that the proposed rule is supported by the factual record. All documents associated with the development of this proposed new rule are a matter of public record and many are available on the District's web site. Additional information regarding public records available from the District may be found on the District's web site; <u>www.baaqmd.gov</u>.

The decision to designate a curtailment period for the winter months on days when air quality is unhealthy as district wide or smaller 'curtailment zones' was evaluated. After modeling the behavior of wintertime fine airborne particulate, it was determined that fine particulate air pollution from wood-burning devices is regional and does not stay where it is emitted. Therefore, a district wide curtailment is necessary in the proposed regulation. There are exemptions from the curtailment standard of the proposed rule so that individuals dependent upon wood burning for heat will not be negatively impacted.

Comment # 28 (Craig Harrison):

I have found little data or explanation to justify regulating wood smoke in southern Sonoma County. My previous comments suggested regulating on a county or city basis, but since I really only care about the county where I and my extended family live, I will focus on southern Sonoma County. At this time I know of but a single instance of a PM2.5 exceedance in Sonoma County in 2006 and none from 2002-2005. This type of minor infraction can and should be handled locally, not regionally. The recent report by the American Lung Association, "State of the Air 2008" on page 65 states that from 2004 to 2006 in Sonoma County there were no high ozone days (rating an "A" grade) and a single "orange" PM exceedance (rating a "B" Bay Area Quality Management District June 20, 2008 grade) (Enclosure). There were no "red" or "purple" PM2.5 days, which are worse than "orange" days. There is nothing in the record to indicate that regulating Sonoma County will improve the quality of air in any other county. The prevailing winds blow from the southwest to the northeast. Thus any PM2.5 from Sonoma County would blow into Lake County, where the air quality for PM2.5 is listed as one of the cleanest counties in the nation for both 24-hour and annual PM2.5 (Table 6, State of the Air 2008). Sonoma County cannot possibly cause or contribute to problems in the remainder of the BAAQMD because the prevailing winds do not blow in that direction and the entire premise of the regulation is that the air is still and does not move in the episode of high PM2.5.

Thus I remain skeptical that a BAAQMD-wide policy is warranted, let alone necessary, with respect to Sonoma County. The proposed rule does not seem to be technically justified and including Sonoma County does not seem to have any reasonable prospect of curing any PM2.5 exceedances of the National Ambient Air Quality Standards.

Why is there no report on how smoke or PM2.5 is transported in the BAAQMD? As I discussed in my December letter, the contribution of wood smoke to PM2.5 exceedances is very localized and the problems in Santa Clara County (39 orange days for PM, resulting in a "F" grade) and Contra Costa County -- huge distances away -- are unrelated to wood smoke in Sonoma County.

This proposal seems to be another example of an agency over-reaching its regulatory authority. A more rational approach would be to apply your rule to Santa Clara County and Contra Costa County for a few years and see if any further regulation is needed. The entire Bay Area Basin is not a single homogenous air mass, yet this assumption underlies your entire approach. Indeed, your revised proposal is worse than the original in that you have extended the period during which you can ban fires by an additional 30 days.

District Response: See response to Comment #27.

Comment # 29 (Craig Harrison):

New Diesel Rule May Solve PM2.5 Problems

In my December letter I noted that on-road vehicles account for 23% of the PM2.5 emissions in this area (original Workshop Report, p. 9) and that better regulation of diesel-fueled vehicles seems a better regulatory approach. On May 13, 2008, the California Air Resources Board proposed new rules along these lines. The trucking industry will be required to retrofit and replace 300,000 diesel trucks and buses as part of a campaign to cut diesel particulate matter emissions. The rule would make truckers retrofit pre-2007 models with soot filters and gradually replace all trucks with newer models beginning in 2012. It seems to me that this regulatory initiate may well solve the PM2.5 problem without any need to dictate to people when they can warm themselves with a wood fire in their own homes.

District Response:

The District strongly supports recently promulgated diesel regulations by the California Air Resources Board. These reductions will go a long way in protecting public health especially for those most impacted by diesel emissions, along freeways and close to ports. During wintertime when the air is unhealthy, wood smoke contributes up to 33% of fine airborne particulate matter. The District anticipates that it cannot achieve attainment with the recently lowered national ambient air quality public health standard for fine particulate without the proposed, new rule for wood-burning devices.

Comment # 30 (Craig Harrison):

Definition of "Garbage"

The proposed rule defines "garbage" in 6-3-206 as follows: Any solid, semisolid, or liquid waste generated from residential, commercial, and industrial sources, including trash, refuse, rubbish, industrial wastes, asphaltic products, manure, vegetable or animal solid or semisolid wastes, and other discarded solid or semisolid wastes. I agree that no one should burn "garbage" in a fireplace, but the proposed definition is overly broad. As the saying goes, "one man's trash is another man's treasure." Most anyone has to use kindling to get a fire started, and newspaper, discarded stationary, cardboard, small pieces of wood from a home construction project and many other items are appropriate kindling. Under your definition, these might be "illegal." They are surely "solid" and "residential," and to some they might be deemed to be "wastes." I suggest that you provide some reasonable latitude for kindling. I am concerned that no one on staff who worked on this proposed rule actually has much experience with wood fireplaces.

District Response:

The definition of garbage specifies materials that are not appropriate for burning by a reasonable person. If a material is appropriate for kindling then it is not garbage. Specifically, clean, dry scrap wood and newspaper are appropriate for starting a fire.

Cardboard and windowed envelopes contain adhesives and plastics which should not be burned.

Comment # 31 (Craig Harrison):

I request a copy of any response to comments document that the BAAQMD prepares. I would hope that this document is available to the public and to BAAQMD board of directors well before the District Directors consider adopting this rule (presumably on July 9, 2008). I don't understand how any defensible rulemaking could entail a decision making process where the decision makers have not had an opportunity to reflect on the comments that have been raised and the responses to those comments. For example, the latest staff report notes that subdividing the district was brought up repeatedly and rejected without explaining why this approach was rejected. I am keenly interested in that explanation.

District Response:

There has been extensive public outreach in developing this rule; 16 workshops and informational meetings were held where the public was given opportunities to comment and hear the District's explanations and intent of the rule. In addition to these meetings, staff reported to eight various district governing board committees on several occasions with the purpose of communicating the comments that had been heard at the numerous public meetings and the public's concerns about the proposed, new rule. The public's comments and staff's responses are included in the staff report which is submitted to the District's Board of Directors prior to the public hearing to consider adoption of the rule.

Comment # 32 (Susan K. Goldsborough):

We write today to comment upon the proposed Bay Area Air Quality Management District Regulation 6, Rule 3 to help control particulate matter and visible emissions from wood-burning devices.

Families for Clean Air is a Marin County based organization working to protect the public's health from the harmful effects of air pollution. The negative health consequences of residential wood combustion have been extensively documented in the scientific and medical literature, so we will refrain from repeating that information in these comments.

Our organization and its membership are in support of the rule as presented at the most recent round of public workshops. If anything, we think there are several areas where the current rule should go farther in protecting the public's health from the hazards of residential wood burning.

Despite the efforts of the hearth products industry to manufacture controversy surrounding this rule, the public has clearly shown its support for this rule as presented.

While the hearth products industry has lobbied for exemptions from the mandatory curtailment provision of this rule for EPA certified wood stoves, we believe that granting these exemptions would be detrimental to the public's health. EPA certified wood stoves produce hundreds of times more particulate pollution than heaters that burn natural gas. In addition, the stated performance of EPA certified wood stoves has been shown to degrade with use to the point where their particulate emissions are comparable to non-certified wood stoves. (Source: Environmental Protection Agency, Long-Term Performance of EPA-Certified Phase 2 Woodstoves, December 2000.)

Also at issue is the fact that residential wood burning is the second largest source of dioxin in the Bay Area (Source: BAAQMD, Air Emissions of Dioxin in the Bay Area, 1996.) EPA Certified wood burning appliances have been found to emit amounts of dioxin and furan that are equal to, or even greater, than that emitted by conventional devices (Source: Environmental Protection Branch, Environment Canada, Impact of Residential Wood Stove Replacement on Air Emissions in Canada, 2005.) We can think of no logical reason why the BAAQMD would exempt EPA certified wood stoves from the curtailment provisions of Regulation 6, Rule 3.

We thank the staff and board of the Bay Area Air Quality Management District for all of your efforts in developing this long-overdue, well-reasoned and necessary rule-- and urge its adoption and implementation as quickly as possible.

District Response: See response to comment #18.

Comment # 33 (Christine Anastasi):

I urge you to vote for this minimal ban on wood burning on Spare the Air Days. I am really shocked that anyone would even hesitate to give up burning fires on so few days. It speaks to the burners mentality that they are going to burn no matter who it hurts. There may be people who are ignorant of the ill effects and the BAAQMD and the media has to do a better job of publicizing the facts. Your pamphlet Reducing Wood Smoke is excellent and I am sharing the information with friends and family.

My mother and I were finally driven out of her home because of a neighbor's, and former friend, constant wood burning extending into the spring. I couldn't smell the smoke for a long time but I was coughing at night thinking it was allergies and my mother, a heart patient, was coughing all the time. Finally, the air became acrid and I said we couldn't stay any longer. We moved back to my home which is in the same neighborhood and I stopped coughing, and my mother's coughing has diminished. The friendship ended when I mailed them a non confrontational letter stating the facts and alternatives. They are not talking to us after ten years of friendship. I recently sent your Reducing Wood Smoke pamphlet still hoping that they realize that the smoke is hurting themselves and their neighbors.

It turns out, after my becoming involved in this issue, that my story is fairly typical. Even when people learn that their wood burning is hurting people, they continue. The people I know of are intelligent, they have enough money to either turn the heater on or convert to gas but their mentality is like a smokers. They like the feeling and they don't want anyone telling them what to do. Many of the people I have talked to who are affected by the wood burning, especially seniors, know that if they confront the wood burner they will have the same outcome. One gentleman I talked to who lives next to a burner said you can't pit neighbor against neighbor and it is the government's responsibility to regulate wood burning.

Your proposed regulation is better than nothing but it has to be the first step in eliminating all wood burning. No one has the right to pollute their air in my home or anyone else's. I have learned that people are really suffering and some have to leave their homes. It is inexcusable. This ban cannot be voluntary, it needs strict regulation and substantial fines. The people who truly cannot afford to turn on their heaters or convert to gas should receive financial assistance. The wood industry and the few protesters cannot continue to sway air boards into weakening air pollution regulation. Protecting people's health takes precedence above financial interests and people's right to contaminate their own air and everyone else's.

People are now being protected against second hand smoke in public places. Now the Board must protect our air inside our own homes.

Breathing wood smoke is like being forced to inhale someone else's cigarette smoke. Only worse.

District Response: Your comment has been noted.

Comment # 34 (Chris Sharron, West Oregon Wood Products)

West Oregon Wood Products is a small company that manufacturers wood pellet fuel and all-wood (no waxes or additives of any kind) firelogs. As such I urge you to alter the provision of draft Regulation 6, Rule 3, wood burning devices that apply to labeling of solid fuel for sale in your region. Although my products are not generally for sale in your region, there is the possibility that a dealer or distributor will ship some of my pellets into you region. This is especially true when sudden weather changes effect pellet fuel/firelog availability.

The message conveyed in this label, that local counties my prohibit the use of this product on certain days, does not apply to most of the U.S. and much of my company's market area. Furthermore, conveying information about prohibition on use is the job of your agency. The burden of such notification should not be shifted to companies that potentially could be doing business in your region.

My company orders our pellet bags and firelog labels only a couple of times a year, and this is a very difficult – if not impossible- provision with which to comply, as we would

have to carry specific inventory of products destined only for your region. Please reconsider this provision and the breadth of impact it could have beyond your region.

District Response:

The Air District conducted a socioeconomic analysis of the impact of the labeling requirement. It was determined, based on this analysis, that the cost of the labeling requirement is not significant since any increase in manufacturing cost can be passed on at the point of purchase. The proposed rule states the labeling requirement will apply to "any person offering for sale, selling or providing solid fuel or wood intended for use in a woodburning device within District boundaries..." therefore a manufacturer of a product not generally for sale within the district may opt to have this requirement met by the distributor or retailer of the product.

Similar Air District labeling requirements have been met by other industries in a cost effective manner. Some chose to affix labels after the manufacturing as a cost effective means of compliance.

Comment # 35 (Chris Caron, DuraFlame Inc.):

Duraflame remains deeply concerned about the above referenced proposed rule. While we support the Air District's objective to reduce PM 2.5 emissions from residential solid fuel burning to attempt to attain federal air quality standards, the district's public information policies and proposed administrative requirements for Rule 3 go beyond reasonable requirements to attain such standards.

Duraflame particularly objects to the overreaching requirement that manufacturers and sellers of solid fuel for wood burning devices be required to label their products with a Health Warning label per section 404.1 of the draft rule.

Duraflame has participated extensively in the rulemaking process over many months submitting written comments, meeting several times with the Director and staff, and suggesting alternative measures to achieve the same objectives of the Districts current proposal. The District Staff has failed to give reasonable consideration to any of the alternatives Duraflame has proposed, and has not met its obligation to demonstrate that its solid fuel labeling proposals will facilitate attainment of air quality standards.

Duraflame respectfully requests the District reconsider the proposed warning label for the following reasons:

1. The District has provided no evidence of a direct health impact from the burning of Duraflame or other brand firelogs on the consumer of the product or the general public and therefore has not established a valid problem which the proposed Health warning label should alleviate.

2. The District has not provided any analysis that product labeling can quantitatively reduce particulate matter emissions and therefore the district has failed to meet its obligation to demonstrate that the proposed product label will promote attainment of state or federal ambient air quality standards.

3. The proposed regulation does not provide for any alternative methods to product labeling that would equally meet the District's regulatory and administrative objectives without undue prejudice to Duraflame economically or unfairly stigmatizing the clean burning nature of its products.

Further the rule could establish a precedent for product labeling that may subject Duraflame to multi-state, county or local regulation throughout the United States. The label is arbitrary in that regard, and will impact interstate commerce. If product labeling was warranted to promote attainment of state or federal ambient air quality standards then the proper jurisdiction for establishment of such a provision is that of a state or federal agency and beyond the purview of a local air quality management district.

While Jeff McKay's May 8, 2008 letter to our company indicates the staff has attempted to make its labeling requirement more general and non specific to the District in order to reduce the financial and logistical impact of implementation on manufacturers such as Duraflame, due to the unsubstantiated, negative health stigma the proposed label connotes, no reasonable manufacturer would distribute products to any geography beyond which it is obligated to do so.

The arbitrary nature of the proposed labeling could also subject manufacturers such as Duraflame to inadvertent violation of the rule in a manner beyond its knowledge or control. Duraflame distributes its products to multiregional retailers and distributors of solid fuel products which operate distribution centers outside of the District. Duraflame may ship product intended for sale outside of the Bay Area to such multi-regional distributors, but cannot control such distributors from mistakenly or intentionally shipping non-compliant product into the Bay Area creating a violation beyond the reasonable control of the manufacturer.

Lastly, should the District ignore these valid concerns and implement the proposed labeling Duraflame could not reasonably comply with the planned implementation date of January 1, 2009 without being exposed to significant financial harm as it has already purchased product packaging and manufactured products that would likely be in distribution beyond that date. Duraflame requests that implementation of any required change in product labeling be extended until September, 2009 to allow for an orderly sell through and transition to new compliant packaging that does not unduly prejudice Duraflame or its distributors.

We appreciate your consideration of the significant problems caused by the proposed label requirement and look forward to working with the District toward a mutually satisfactory solution.

District Response:

The content or specific language that needed to be provided as part of the solid fuel labeling requirement was amended to assist industry with implementing this important requirement. Industry expressed concerns that the language that the District was requiring to be provided necessitated packaging changes for just the Bay Area sales market. For products that are marketed across the country, the narrow focus of special packaging to only the Bay Area market presented industry significant challenges. In order to address these concerns, staff amended the required information to allow wider distribution to the largest sales/marketing area possible.

The Air District conducted a socioeconomic analysis of the impact of the labeling requirement. It was determined, based on this analysis, that the cost of the labeling requirement is not significant since any increase in manufacturing cost can be passed on at the point of purchase. Other consumer products (aerosol spray paints) have demonstrated that they can meet similar labeling requirement in a cost effective manner and resolve the challenges associated with distributing their products to regional markets.

The Air District has changed the implementation date of the labeling requirement to July 2009 to allow industry time for a sell through of existing product and create new product labels.

Comment #36 Air Resources Board (Sally Rump):

The rule should specify the date when the mandatory solid-fuel burning curtailment will be effective. Since the effective date for other requirements in the rule is January 1, 2009 and curtailment will run from November through February, the District may already be intending to start the program on November 1st, 2008. The District's Spare the Air Tonight voluntary curtailment program already provides the infrastructure needed for the mandatory program. Starting the program this year also provides the benefit of PM2.5 emission reductions well before PM2.5 attainment Plans for the national 24 hour PM2.5 standard of 35 ug/m3 are due in 2012.

The enforcement actions the District will take if a violation of the mandatory curtailment occurs should be specified in the rule. For example, for a first violation, the person may be required to attend a smoke awareness course, or pay a penalty. Penalty amount would increase with number of violations.

District Response:

The effective date for the curtailment standard will be the date of adoption of the proposed regulation. Therefore, a curtailment of wood burning will be in effect when concentrations of PM2.5 exceed the National Ambient Air Quality Standard of 35 micrograms per cubic meter from November 1, 2008 to February 28, 2009.

Also see response to Comment #2.

Comment #37 (Lia Gaertner)

I am writing this letter in support of the strictest wood smoke regulation possible. Wood smoke is a VERY troublesome issue in our Sonoma County neighborhood. In fact, I have paid \$7000 to install gas stoves in two of my neighbors' homes. We are not rich; rather, we are in debt since my husband has been in medical school and residency for the past 8 years while I have been home raising our children. Needless to say, \$7000 is an extraordinary sum to pay for slightly cleaner air in our house. Many of our other neighbors burn all winter, so our cul-de-sac is still filled with smoke all day and night from October through April. Our house becomes smokey and it is literally impossible to walk or play outside without gasping for those 6 months, even if it is 78 degrees and gorgeous. When we walk from the car to the house (less than 10 feet), we smell as if we have just come from a campfire.

When we bought our house in the summer of 2004, we had no concept of what winter was like in a cul-de-sac in a valley with no breeze. We were clueless that everyone around us would be burning all winter long, all night and day long. We had no idea how hard it would be to breath or how toxic it was to our croup-prone daughter, our fetus (now a 3 year old with severe allergies), and to ourselves. We have a two-story home that is surrounded on each side by one story homes that are around 15 feet from our house. Their chimneys align directly with our second story bedroom windows. The neighbors on the right and left side of our house are senior citizens who stay home all day, with only a few outings per week. They would light their fires all day and let them smolder all night. One neighbor had an EPA-certified pellet stove that she always burned too cold (the smoke was thick, black, and smelly). The neighbor on the other side had a fireplace. We felt desperate and asked them if they could limit the burning or at least warn us (when they burned on 78 degree days) so we could have time to close our windows. They were unwilling to negotiate and stated their right to burn. Our daughter was very sick with croup and pneumonia that winter. We called the BAQMD who sent out a representative to try to assess the situation. He told us that the only way he could do anything was if the neighbor was burning garbage, which was impossible to prove. He assisted me in trying to confront the neighbor's son (who lived with his mother), and he threatened us (I was 8 months pregnant and holding a 3 year old) with his mafia connections.

After much research, we realized that we had no legal rights and no other option but to offer to buy them stoves. They refused. It's a long story, but after months of mediation by a local police officer (our hero, Dennis Colthurst), we were finally allowed to buy both neighbors top-of-the-line gas stoves with remote control heating and enough Btu's to heat a house 3 times their size. NOTE: THEY BOTH HAVE HIGHLY EFFICIENT HOME HEATING SYSTEMS which they also use.

We understand each citizen's right to have a fire in their fireplace or woodstove, but we think that there is such a high cost in the whole neighborhood's health, that there must be

some compromise. I heard someone say, "If it's not legal for my 6 year old to smoke a pack of cigarettes a day, then why is it legal for our neighbors to force that much smoke into my child's lungs?"

My grandmother just died of lung cancer (after never having smoked cigarettes) and now my very fit mother has COPD/emphysema (after never having smoked cigarettes). I feel that my children and I have the right to try to avoid lung disease, as do we all. Please help us.

District Response:

Your comment has been noted. Staff believes adoption of this proposed new rule will provide additional mechanisms that may help to address these types of occurrences.

Comment #38 (Karen Fulton Holine)

The American Lung Association of California (ALAC) wishes to commend the Bay Area Air Quality Management District for developing a vitally important public health measure to reduce harmful exposures of wood smoke pollution in the Bay Area. Regulation 6, Rule 3 to Control Particulate Matter and Visible Emissions from Wood-Burning Devices will provide public health protections for years to come for the seven million residents of the Bay Area, including more than one million who suffer from lung disease.

The staff has done an excellent job in crafting a sensible regulation that will not only promote improved air quality regionally, but will provide much needed protections for residents in their communities from toxic wood smoke exposures. The public has been waiting for this regulation for many years. As you know, the air district sought to adopt a regulation as far back as 1994 because it understood how harmful wood smoke pollution is. Despite two decades of voluntary efforts to educate the public about the harmful effects of wood smoke pollution and cleaner burning alternatives, lack of controls has created unhealthy air for everyone, and a situation where residents are being sickened in their homes and communities.

The hazards of particle pollution are well known. More than 2,000 peerreviewed studies showing the dangers of particle pollution have been published since 1996. Particle pollution diminishes lung function; causes inflammation of lung tissue in young, healthy adults; causes greater use of asthma medications; results in increased hospitalization for asthma among children, as well as increasing the severity of pediatric asthma. Particle pollution can damage the body in ways similar to cigarette smoking. This finding helps explain why particle pollution can cause heart attacks and strokes. Even short term exposures can be fatal. We are in strong support of this regulation and hope that BAAQMD will move quickly to adopt it.

The American Lung Association is especially pleased that this regulation will curtail all wood burning when air quality reaches unhealthy levels. When air pollution levels are already unhealthy, it makes no sense to allow additional pollution to be added to it from EPA-certified devices. While it is true that EPA certified wood stoves may produce less particulate air pollution than uncertified ones when new and operated according to manufacturer specifications, they produce hundreds of times more particulate pollution than heaters that burn natural gas. Many of the calls we get at the ALAC are from families whose health is being impacted by individuals burning in EPA-certified stoves. As we heard during the public comment, many of these devices pollute significantly – either due to age, lack of maintenance, or incorrect operation. A study conducted by the US EPA found that Phase II Certified devices can emit significant levels of pollution above certified values.

In summary, the ALA is gratified the Bay Area Air Quality Management District is finally moving forward to adopt a regulation that will protect public health and allow the air district to respond to public complaints of wood smoke exposures. As shown by the letters to the air district and from the many workshops held around the Bay Area, the public supports this rule. On behalf of those we serve, thank you for your leadership in achieving healthy air for all residents. By supporting this regulation, your actions will help improve breathing, health and quality of life for everyone.

District Response: Your comment has been noted.

Comment # 39 (Armand M. Estrada)

Are there any plans to regulate/prohibit the use of outdoor wood pits? During the evenings, many homeowners create wood fires for "entertainment". The air is bad enough around here-Contra Costa County (Alamo) from BBQs etc. It is difficult trying to convince neighbors not to burn even in light of the smoke pouring into my house and damaging my trees.

Now that I read the changes, I must say that they do little to curtail outdoor firepits. First, rarely do people use them in the winter as it is too cold and as you know, such pits provide little heat. Moreover, the permitted use should be prohibited if the smoke flows onto neighboring properties. Is the comment period over for these proposed amendments?

District Response:

See response to Comment #1. The formal comment period for the proposed regulation ended June 27, 2008, but your comment has been noted.

Comment #40 (Sheila Lagios)

I have been against your proposal to ban use of home fireplaces CEQA, regulation 6, rule 3 and the events of this past week have underscored my objections on several levels. The amount of smoke (particulates and carbon monoxide) produced by home fireplaces is relatively small by your own calculations in the overall contribution to air quality except on certain air inversion days. However it does make you look as though you are doing something positive and it is not a front on which you will receive "big money" opposition.

We are currently and have been for over a week engulfed by the smoke of the hundreds of wildfires which have hit northern California. The smoke levels have been so bad that any outdoor activities have produced respiratory distress, even in healthy individuals. However, I have failed to see "Save the Air" days called for the entire week which would have been most appropriate. Somehow there seems to be a disconnect here.

Again, I voice my opposition to your plans to ban or limit the use of home fireplaces except on critical days. Perhaps you should focus your energies where the majority of the air pollution is generated. And you certainly should be more responsive when we have such critical air quality days as this past week has produced.

District Response:

The contribution to wintertime peak airborne fine particulate levels from wood-burning devices is significant. Reaching levels up to thirty-three percent of total fine airborne particulate matter, wood burning devices must be curtailed for these elevated levels to be reduced. The Air District believes that it cannot achieve compliance with the recently lowered National Ambient Air Quality Standard for fine particulate without this proposed rule.

The proposed regulation limits curtailment of wood-burning devices to the winter months in which wood smoke is routinely a public health concern. The Spare the Air advisories for the summertime are issued when ozone levels are forecast to reach unsafe levels. Actions taken by individuals participating in the Spare the Air program reduces air pollutants but would not have had a significant impact on overall air quality over the prior week because the source of unhealthy air quality were the numerous wildfires. The causes of these wildfires are events beyond the scope of the proposed regulation.

During the recent air pollution incidents involving both the Summit fire in Santa Cruz County and the wide-spread impacts from all the Northern California wildfires, the Air District issued smoke and/or Health Advisories to inform Bay Area residents of the elevated levels of fine particulate matter air pollution being measured. The public could then make more informed decisions regarding their daily activities in order to reduce their exposure to the air pollution. In fact the air pollution levels were at elevated values typically only seen during the winter months. Currently, spare the air is only a voluntary program and any reductions in particulate matter air pollution from reduced driving or reduced wood burning in June would have been insignificant given the magnitude and meteorology occurring during the fires.

Comment #41 (Howard Read)

I have been in touch with Jenny Bard of the American Lung Association, and have learned about the public hearing in San Francisco on July 9th. It's not possible for me to attend that hearing; thus, I'm sending my comments to you.

I support any wood burning regulation (the tougher the better) you approve that you feel will be legally successful and enforceable.

My Berkeley hills neighborhood literally stinks in wood burning season, November-February. I hate to think about the harmful pollutants in the air, all because of selfindulgent neighbors who seem not to care that their chimney emissions are very near my home. Ideally, I would like to see a total ban on wood burning in the entire Bay area. Short of that, wood burning in dense residential neighborhoods should be banned totally when homes are very close together.

District Response: Your comment has been noted.

Comment # 42 (Mark A. Medearis, American Wood Fibers)

As a manufacture of wood pellet fuel, I strongly urge you to alter the provisions of draft regulation 6. Rule 3, wood burning devices that apply to labeling of solid fuel for sale in your region. Although my products are not generally for sale in your region, there is the possibility that a dealer or distributor wills hip some of my pellets into your region. This is especially true when sudden changes in market factors effect pellet fuel availability.

The message conveyed in this label, that local counties may prohibit the use of this product on certain days, does not apply to most of the U.S. and much of my company's market area.

Furthermore, conveying information about prohibitions on use is the job of your agency. The burden of such notification should not be shifted to companies that potentially could be doing business in your region.

My company orders our product bags once a year, and this is a very difficult,-if not impossible-provision with which to comply. Please reconsider this provision and the breadth of impact it could have.

District Response: See response to comment #34.

Appendix D Socioeconomic Impact Analysis SOCIOECONOMIC ANALYSIS PROPOSED RULE

REGULATION 6, RULE 3: CONTROLLING PARTICULATE MATTER AND VISIBLE EMISSIONS FROM WOOD-BURNING DEVICES

June, 2008

Prepared for

Bay Area Air Quality Management District Prepared by

Applied Development Economics

100 Pringle Avenue, Suite 560 • Walnut Creek, California 94596 • (925) 934-8712 2151 River Plaza Drive, Suite 150 • Sacramento, California 95833 • (916) 923-1562 www.adeusa.com





CONTENTS

1. Description of the Proposed Rule	4
2. Impact of Proposed Rule Amendments	6
Methodology	6
Regional Demographic Trends	7
Regional Economic Trends	8
Description of Affected Households and Industries	10
Impact on Small Business	22
Definition of Small Business Per California Statute	22
Small Business Impact Analysis	22

Regulation 6, Rule 3 (Controlling Particulate Matter and Visible Emissions from Wood-burning Devices) limits both emissions of particulate matter (PM) and visible emissions (VE) from wood-burning devices, as part of an overall wood smoke reduction program within the jurisdiction of the Air District. The proposed rule would reduce wintertime PM2.5 levels by curtailing wintertime wood-burning emissions from wood-burning devices, which includes fireplaces, and achieve additional reductions by requiring cleaner burning technologies in new construction. In addition, nonwintertime burning will be improved by requiring appropriate fuel with low-moisture content be used throughout the year in woodburning devices.

Currently, there is no Air District rule which directly limits emissions from wood-burning devices. Air District Regulation 1 has historically excluded regulation of any fires associated with residential heating and will be amended to remove this exclusion. An amendment to existing Regulation 5, Open Burning, will remove an exemption for outdoor wood fires set for recreational purposes and create a similar requirement to curtail wintertime burning outdoor as well as indoor.

A wood-burning device is any indoor wood-burning stove or insert, pellet-fueled device, conventional fireplace and/or any indoor permanently-installed device burning solid-fuel for aesthetic or space-heating purposes in structures for residential or commercial use. The proposal for woodburning devices would:

1. Curtail operation of any wood-burning device during periods forecast to negatively impact public heath due to PM2.5 levels;

2. Establish limitations on visible emissions from wood burning;

3. Establish criteria for the sale, transfer or installation of wood-burning devices;

4. Establish criteria for the installation of wood-burning devices in new building construction;

5. Prohibit the burning of garbage and certain types of materials;

6. Establish requirements for the sale of wood products for use in wood-burning devices.

This section of the socioeconomic analysis describes demographic and economic trends in the San Francisco Bay Area (Bay Area) region. Following an overview of the methodology for the socioeconomic analysis, the first part of this section compares the Bay Area against California and provides a context for understanding demographic and economic changes that have occurred within the Bay Area between 1996 and 2006. After an overview of Bay Area industries, we focus on households and industries impacted by the proposed Regulation 6, Rule 3.

For the purposes of this report, the Bay Area region is defined as Alameda, Contra Costa, Marin, Napa, San Francisco, San Mateo, Santa Clara, Solano, and Sonoma Counties.

METHODOLOGY

The socioeconomic analysis of the proposed wood-burning devices rule involves the use of information provided directly by BAAQMD, as well as secondary data used to describe the industries affected by the proposed rule amendments.

Based on information provided by BAAQMD staff, ADE determined that the impacts would affect households and businesses in a narrow set of industries. With this information we began to prepare economic descriptions of the industry groups of which the impacted sites are a part, as well as to analyze data on the number of jobs, sales levels, the typical profit ratios and other economic indicators for the Bay Area businesses. In addition, we collected demographic information of typical households living in various housing settings, from owner-occupied single-family homes to renters living in large apartment complexes.

With the annual reports and data from the US Economic Census and other sources such as US IRS, ADE was able to estimate revenues and profit ratios for many of the sites impacted by the proposed rule amendments. In calculating aggregate revenues generated by Bay Area businesses in affected industries, ADE first estimated annual revenue based upon available data. Using annual reports and publicly available data, ADE calculated ratios of profit per dollar of sales for the businesses on which the analysis focused. ADE also utilized data from California's Board of Equalization.

The result of the socioeconomic analysis shows what proportion of profit the compliance costs represent. Based on a given threshold of significance, ADE discusses in the report whether the affected sites are likely to reduce jobs as a means of recouping the cost of compliance or as a result of reducing business operations. ADE also examines whether affected industries can pass costs to consumers. To the extent that such job losses appear likely, the indirect multiplier effects of the job losses area estimated using a regional IMPLAN inputoutput model.

With respect to impacts on households purchasing new homes with fireplaces that meet BAAQMD's proposed new guidelines, ADE gathered information from US Census, particularly 2006 American Community Survey (ACS) data on households in the nine-county Bay Area. ADE identified typical households in a variety of housing arrangements, from households in owner-occupied single-family homes to renters living in large apartment complex. ADE identified average household incomes for households in various housing arrangements, and based on this information, compared incremental cost impacts stemming from the new wood burning rule against household incomes, to analyze whether incremental cost impacts are significant when analyzed as a percent of household income.

REGIONAL DEMOGRAPHIC TRENDS

The Bay Area experienced moderate population growth from 1996 to 2006. Between 1996 and 2001, the nine-county region increased by 1.3 percent annually, from 6.5 million in 1996 to almost 6.8 million in 2001. From 1996 to 2006, the population increase was from 6.5 million to close to 7.1 million for an increase of approximately one percent annually. Over the same period, California grew at a faster rate of 1.4 percent per year.

Within the Bay Area, the greatest percentage increase occurred in Contra Costa County. From 1996 to 2006 Contra Costa increased its population by nearly 1.7 percent annually. All other Bay Area counties had population increases slower than Contra Costa County and the State. The smallest percentage increase occurred in Marin County where population grew annually by 0.5 percent from 1996 to 2006.

	Population Growt	h: San Francis	co Bay Area			
		Population		Perc	ent Cha	nge
	1996	2001	2006	96- 01	01- 06	96- 06
California	32,222,873	34,441,561	37,195,240	1.3%	1.6%	1.4%
Bay Area	6,454,434	6,872,313	7,135,505	1.3%	0.8%	1.0%
Alameda County	1,356,339	1,465,753	1,509,981	1.6%	0.6%	1.1%
Contra Costa County	872,631	966,845	1,030,732	2.1%	1.3%	1.7%
Marin County	239,251	248,994	253,818	0.8%	0.4%	0.6%
Napa County	118,381	126,093	134,326	1.3%	1.3%	1.3%
San Francisco County	759,833	784,031	800,099	0.6%	0.4%	0.5%
San Mateo County	693,815	712,527	726,336	0.5%	0.4%	0.5%
Santa Clara County	1,620,744	1,701,665	1,780,449	1.0%	0.9%	0.9%
Solano County	371,453	401,662	421,542	1.6%	1.0%	1.3%
Sonoma County	421,987	464,743	478,222	1.9%	0.6%	1.3%

TABLE 1

Source: Applied Development Economics, based on household population estimates from The California Department of Finance

REGIONAL ECONOMIC TRENDS

The Bay Area is one of the world's greatest regional economies. It benefits from pre-eminent knowledge-based industries, with competitive strength flowing from an unmatched culture of entrepreneurship, world-leading research institutions, and some of the nation's best educated and most highly skilled workforce. With these remarkable advantages, it has led through innovation in a wide range of research and industrial fields. However, in the five year period between 2001 and 2006, the Bay Area economy has not grown significantly with respect to employment, which contrasts with robust employment growth in the Bay Area between 1996 and 2001.

As Table 2 shows, as of 2006, the professional and business services sector was the largest employer in the region, at 554,576 jobs or 17 percent of all private and public sector

jobs. This is a change from 1996 when professional and business services accounted for 16 percent of all Bay Area employment. While professional and business service increased annually by a rapid rate of four percent between 1996 and 2001, between 2001 and 2006 employment actually declined in this sector by an annual clip of two percent. The broad category of Trade, Transportation and Utilities also boasts large workforce at 17 percent of total public and private employment; but a large part of this category consists of workers in Retail, a sub-sector within Trade, Transportation and Utilities. Another large industry in the Bay Area is public service, or government, with 442,000 jobs, or almost 14 percent of the total. Within the public sector, employment has risen fastest since 2001 in state government, whereas local government employment barely grew at a 0.2 percent annual pace between 2001 and 2006, and employment in federal agencies declined over the five year period. Employment in manufacturing accounted for slightly over 10 percent of total employment, but this sector declined significantly between 2001 and 2006, dropping annually by over five percent. Overall, since 2001, total public and private employment dropped by slightly over one percent a year, going from 3,484,800 workers in 2001 to 3,275,600 workers in 2006.

Industry	1996	2001	2006	% of Total Employment in 2006	% Change 1996 - 2001	% Change 2001 - 2006
Total, all private industries	2,654,847	3,047,015	2,833,513		2.8%	-1.4%
Goods-Producing	612,549	682,135	567,697		2.2%	-3.6%
Natural Resources and Mining	26,861	29,517	22,760	0.7%	1.9%	-5.1%
Construction	128,937	192,338	192,897	5.9%	8.3%	0.1%
Manufacturing	456,754	460,281	352,040	10.7%	0.2%	-5.2%
Service-Providing	2,042,295	2,364,884	2,265,815		3.0%	-0.9%
Trade, Transportation, and Utilities	563,672	608,241	561,357	17.1%	1.5%	-1.6%
Information	96,876	147,581	112,820	3.4%	8.8%	-5.2%
Financial Activities	194,069	208,854	213,378	6.5%	1.5%	0.4%
Professional and Business Services	509,591	619,989	554,576	16.9%	4.0%	-2.2%
Education and Health Services	285,917	337,874	360,678	11.0%	3.4%	1.3%
Leisure and Hospitality	273,778	304,944	320,772	9.8%	2.2%	1.0%
Other Services	117,887	131,398	142,238	4.3%	2.2%	1.6%
Government Ownership:						
Federal Government	83,162	57,652	53,001	1.6%	-7.1%	-1.7%
State Government	108,771	81,895	87,874	2.7%	-5.5%	1.4%
Local Government	231,635	298,251	301,173	9.2%	5.2%	0.2%
Total, all public and private industries	3,078,415	3,484,813	3,275,561	100.00%	2.5%	-1.2%

TABLE 2 Employment Profile of the San Francisco Bay Area, 1996-2006

Source: Applied Development Economics from data supplied by the Labor Market Information Division of the California Employment Development Department

DESCRIPTION OF AFFECTED HOUSEHOLDS AND INDUSTRIES

Proposed Regulation 9, Rule 3 potentially affects particular wood products manufacturers, retailers, and households in the Bay Area. Table 3 below identifies wood product manufacturers in the San Francisco Bay Area. Table 3 shows that this industry has declined since 2001 in terms of number of businesses and employment. It is important to note that, while there are a number of wood products manufacturers in the region served by the BAAQMD, none actually manufacture fire logs and other products subject to the proposed regulation.

TABLE 3
Wood Products Manufacturing Industries: Nine-County San Francisco Bay Area, 2001-2006

			2001		
NAICS Code	Description	Establishments	Employment	Average Size	Avg Wages
3219	Other wood product manufacturing	190	2,706	14	\$36,548
32191	Millwork	83	980	12	\$42,541
3219x	Rest of "Other wood product" excluding millwork	107	1,726	16	\$33,145
21999	All other miscellaneous woods products manufacturing	28	216	8	\$34,623

NAICS			2006	Average	Ava
Code	Description	Establishments	Employment	Average Size	Avg Wages
3219	Other wood product manufacturing	147	2,167	15	\$38,401
32191	Millwork	75	850	11	\$43,163
3219x	Rest of "Other wood product" excluding millwork	72	1,317	18	\$35,328
21999	All other miscellaneous woods products manufacturing	20	146	7	\$37,561

		2001-2006 Cha	nge		
Description	Establishments	Employment	Average Size	Avg Wages	
Other wood product manufacturing	-43	-539	1	\$1,854	
Millwork	-8	-130	0	\$623	
Rest of "Other wood product" excluding millwork	-35	-409	2	\$2,183	
All other miscellaneous woods products manufacturing	-8	-70	-1	\$2,938	
-	Other wood product manufacturing Millwork Rest of "Other wood product" excluding millwork	Other wood product manufacturing -43 Millwork -8 Rest of "Other wood product" excluding millwork -35	DescriptionEstablishmentsEmploymentOther wood product manufacturing-43-539Millwork-8-130Rest of "Other wood product" excluding millwork-35-409	DescriptionEstablishmentsEmploymentSizeOther wood product manufacturing-43-5391Millwork-8-1300Rest of "Other wood product" excluding millwork-35-4092	

Source: Applied Development Economics, based on Minnesota IMPLAN Group 2001-2006 ES202 dataset. [Note: there are no fire log manufacturing plants in the 9-county SF Bay Area. Duraflame and Jarden's Java Logs are based outside of the region.

While there are no manufacturers of fire logs in the ninecounty Bay Area, there is a major manufacturing and wholesale distribution facility in Stockton, California, which is operated by Duraflame. In addition to Duraflame, Bay Area consumers purchase fire logs from producers located outside of the San Francisco Bay Area-San Joaquin County region, if not the State of California.

Table 4 includes an estimate on the total value of fire logs sold in the nine-county Bay Area to consumers. This value is based on an estimate on number of fire logs used by consumers in the region. Table 4 shows that fire log sales amount to a \$203.9 million market. Fire log producers generate an estimated \$6.9 million in net profits. The table below shows that annual aggregate costs resulting from the proposed regulation will amount to \$3.3 million per year in the first five years after rule adoption. At \$3.3 million, aggregate costs amount to almost half of net profits generated by affected wood products manufacturers, none of whom, it is worth noting, are in the nine-county Bay Area. More than likely, fire log producers including Duraflame will pass costs to retailers as affected manufacturers can not sustain these cost impacts to their respective profits. The analysis below demonstrates that there will be little to no significant impacts to retailers and consumers who must ultimately bear added costs stemming from the proposed rule.

I firelog producers, including Duraflame	Market
\$203,950,13	Est. Revenues
	Market Share
\$6,954,700	Est. Net Profits
\$3,365,17	Initial Annual Compliance Cost (\$0.05 per log)
48.4%	Initial Cost to Estimated Net Profits
ye	Significant
\$3,365,177	Costs Passed on To Retailers

Table 4. Profile of All Fire-Log Producers Serving SF Bay Area Market

Source: Applied Development Economics, based on Dun and Bradstreet, Duraflame, Conros Corp., Jarden Corp., BAAQMD, US Economic Census 2002 and US Census County Business Patterns, Fundinguniverse.com; and, US Internal Revenue Service.

Table 5. Total Annual Costs of All Affected Fire-log Manufacturers Passed Onto Retailers in the Nine-County San Francisco Bay Area Region

	All	Gen Merch Stores	Drug Stores	Food Stores	Lumber\Bldg Materials	Hardware Stores
Stores	5,919	2,208	727	1,462	1,083	439
Taxable Sales	\$21,155,256,048	\$10,662,100,000	\$1,725,058,048	\$2,889,891,000	\$4,954,219,000	\$923,988,000
Actual Sales	\$187,349,822,622	\$174,788,524,590	\$2,755,683,782	\$3,926,482,337	\$4,954,219,000	\$924,912,913
Net Profit Rate	2.72%	2.73%	2.68%	1.47%	3.67%	1.76%
Est. Net Profits	\$5,101,396,642	\$4,771,726,721	\$73,852,325	\$57,719,290	\$181,819,837	\$16,278,467
Initial Annual Cost Passed to Retailers By Fire-Log Producers	\$3,365,177	\$983,595	\$323,856	\$1,379,723	\$482,443	\$195,561
Costs as Percent of Net Profits	0.07%	0.02%	0.44%	2.39%	0.27%	1.20%
Significant	no	no	no	no	no	no

Source: ADE, Inc., based on BAAQMD, California Board of Equalization, ADE Retail Model, US IRS

Table 5 above identifies the type and number of retailers in the Bay Area that potentially sell fire logs. The type of retailer that sell fire log is based on information presented by Duraflame. Table 5 above shows that there are 5,919 retailers in five broad retail categories that potentially sell fire logs. According to California's Board of Equalization, these retailers generated \$21 billion in taxable sales in 2006. Factoring in non-taxable sales, these retailers generated an estimated \$187 billion in retail sales, from which was generated an estimated \$5.1 billion in aggregate profits. At \$3.3 million per year over the first five years after rule adoption, the estimated cost amounts to 0.07 percent of aggregate net profits. Also, within the particular retail segments affected by the rule, cost-to-net profit ratios are similarly low. In other words, impacts to retailers are not significant. Thus, impacted stores might not pass costs onto ultimate end-users, the consumer. While impacts to retailers are less than significant, given that both locally-owned and national retailers typically operate on low profit margins, there is still a possibility that affected retailers will pass costs stemming from the proposed regulation to consumers. For this reason, below we analyze a scenario in which costs are passed on in case this does happen.

Household Trends and Impacts

As Table 6 shows, there are 2.5 million households in the nine-county Bay Area. Of these households, 1.5 million live in owner-occupied housing in which households maintain a mortgage. Of these 1.5 million households, the bulk live in single-family units, or 1.3 million households. Table 6 also shows that there are over 1 million renting households in the Bay Area.

Table 6. Profile of Households By Housing Type, Tenure, and Average Household Income

	Number of Households	Percentage of households with woodburning appliance	Distribution of wood- burning appliances by housing type and tenure	Number of households with woodburning appliance	Average Household Income: all households	Average Household Income: owner- occupied mortgage	Average Household Income: owner- occupied no mortgage	Average Household Income: renter- occupied
Total Housing Units	2,519,760	48%		1,209,485				
Owner occupied:	1,507,511				\$93,634	\$126,345	\$65,778	na
1, detached or attached	1,335,577		100%	1,066,968	\$122,230	\$132,790	\$87,127	na
2 to 4	42,950		0%	0	\$111,654	\$121,301	\$79,588	na
5 to 9	31,746		0%	0	\$83,582	\$90,802	\$59,577	na
10 or more	52,515		0%	0	\$59,328	\$54,891	\$36,015	na
Mobile home and all other units	44,723		0%	0	\$44,045	\$47,850	\$31,396	na
Renter occupied:	1,012,249		0%	0	\$59,882	na	na	\$59,882
1, detached or attached	296,909		100%	142,516	\$77,652	na	na	\$77,652
2 to 4	176,792		0%	0	\$62,073	na	na	\$62,073
5 to 9	130,672		0%	0	\$50,111	na	na	\$50,111
10 or more	399,274		0%	0	\$49,200	na	na	\$49,200
Mobile home and all other units	8,601		0%	0	\$45,767	na	na adhuming ann	\$45,767

Source: Applied Development Economics, based on US Census ACS 2006, Association of Bay Area Governments, and BAAQMD (see "Woodburning appliances in the SFBA", page 1 and "Revised Est. of Wood Burning in SFBA", page 13)

Data in Table 6 above is also broken into three broad categories of "mortgage," "no mortgage," and "renters" as incomes for households in each of these broad categories typically differ even when adjusted for housing unit type (i.e. single-family units, duplex, small apartment, mid-sized apartment, and large apartment). Thus, the average household income for households in owner-occupied unit living situations with a mortgage is \$126,345 versus \$65,778 for households without a mortgage. Because spending on a wide variety of goods varies with income, it is important to characterize average household incomes as accurately as possible. Table 6 shows that, of the 2.5 million households in the Bay Area, an estimated 48 percent utilize fire places or wood burning stoves. According to the BAAQMD, almost all of these fire places are in single-family dwelling units. Thus, of the 2.5 million households, 1.2 million have fire places and wood stoves that are potentially subject to the proposed regulation.

In the event retailers pass costs to households, households will bear an estimated \$3.5 million in annual costs over the first five years after rule adoption. This figure is based on the aggregate annual number of logs burned by the 1.2 million households, which is then multiplied against the \$0.05 per log cost (in addition to a certain mark-up for retailers). When the \$3.5 million amount is translated on a per household basis, we arrive at an annual cost of \$2.92 per household. Table 8 is similar to Table 7 except that it analyzes cost impacts stemming from annual compliance costs five years after rule adoption. In both instances, impacts to households are very small.

Table 7. Aggregate and Per Households Passed to Households: San Francisco Bay Area

		Total Households Living in SFU	Woodburning Households Living in SFU	Annual average # of logs per day per household fireplaces woodstoves		Annual aggregate # of logs per day per All wood- burning household fireplaces woodstoves		Initial Annual Cost of Compliance (\$0.05 per label)	Markup	Total Unit Cost	Aggregate Annual Cost Borne By All Woodburing Households	Annual Cost Per Woodburning Household
		1,632,486	1,209,485	-		61,631,520	5,672,024	\$0.05	0.25%	\$0.053	\$3,533,436	\$2.92
Owner-occupied	1, detached or attached	1,335,577	1,066,968	0.13	0.07	54,811,801	4,973,967	\$0.05	0.25%	\$0.053	\$3,138,753	\$2.94
Renter-occupied	1, detached or attached	296,909	142,516	0.13	0.07	6,819,719	698,057	\$0.05	0.25%	\$0.053	\$394,683	\$2.77

Source: Applied Development Economics, based on US Census ACS 2006, ABAG, and BAAQMD

Table 8. Aggregate and Per Households Passed to Households: Five Years After Rule Adoption: San Francisco Bay Area

		Total Households Living in SFU	Woodburning Households Living in SFU	Annual average # of logs per day per household		Annual aggregate # of logs per day per All wood- burning household fireplaces woodstoves		Initial Annual Cost of Compliance (\$0.05 per		Aggregate Annual Cost Borne Total By All Unit Woodburing Cost Household		Annual Cost Per Woodburning Household
		1,632,486	1,209,485			61,631,520	5,672,024	\$0.02	0.25%	\$0.023	\$1,514,330	\$1.25
Owner-occupied	1, detached or attached	1,335,577	1,066,968	0.13	0.07	54,811,801	4,973,967	\$0.02	0.25%	\$0.023	\$1,345,180	\$1.26
Renter-occupied	1, detached or attached	296,909	142,516	0.13	0.07	6,819,719	698,057	\$0.02	0.25%	\$0.023	\$169,150	\$1.19

Source: Applied Development Economics, based on US Census ACS 2006, ABAG, and BAAQMD

Table 9 below expresses annual costs as a percent of household incomes. As the table demonstrates, impacts are significantly below one percent, meaning that, more than likely, consumers will not be impacted by costs stemming from the proposed regulation.

Table 9. Costs as a Percent of Household Income

		Annual C	ost as Percen	t of Income		t of Income Adoption)	
		Owner- occupied household with mortgage	Owner- occupied household with no mortgage	Renter households	Owner- occupied household with mortgage	Owner- occupied household with no mortgage	Renter households
Owner-occupied	1, detached or attached	0.002%	0.003%		0.001%	0.001%	
Renter-occupied	1, detached or attached			0.004%			0.002%

Source: Applied Development Economics, based on US Census ACS 2006, ABAG, and BAAQMD

Impacts to purchasers of new homes: \$500 per fire place unit impact

The proposed regulation will also affect construction of new homes. Once adopted, home builders will no longer be able to include wood burning fire places in their new units. Instead, they will be required to include natural gas-fired fire places, for those who choose to include fire places in their respective new units. The cost of a new fire place subject to the new proposed regulation is an estimated \$500. Table 10 analyzes what impacts, if any, a \$500 fire place will have on households interested in purchasing new single-family and multi-family units (i.e. condominiums and townhouses). Data in Table 10 comes from Realtor.com, and is broken down by various housing sub-markets within the nine-county region. The table includes median home prices and the minimum incomes needed to afford new homes at the median price point.

Table 10. Impact of \$500 on New Single-Family and Multi-Family Dwelling Units: Housing Affordability

	Original Median Price		Qualifying Household Income before rule	
Housing Sub-Market	New Single- Family Unit	New Condo\Townh ouse	New Single- Family Unit	New Condo\Townh ouse
San Jose-Campbell-Cupertino-Los Gatos-Milpitas-Morgan Hill-Santa Clara-Sunnyvale-Saratoga	\$965,000	\$584,488	\$263,516	\$159,608
San Francisco-Oakland	\$729,000	\$569,990	\$199,070	\$155,649
Santa Rosa-Healdsburg-Sebastapol-Rohnert Park-Windsor	\$509,975	\$428,285	\$139,260	\$116,953
Antioch-Blackhawk-Brentwood-Concord-Pittsburg-Pleasant-San Ramon-Suisun	\$734,900	\$507,335	\$200,681	\$138,540
Livermore-Danville-Dublin-Sunol	\$899,000	\$499,000	\$245,493	\$136,263

	Median Price Post \$500		Qualifying Household Income after rule	
Housing Sub-Market	New Single- Family Unit	New Condo\Townh ouse	New Single- Family Unit	New Condo\Townh ouse
San Jose-Campbell-Cupertino-Los Gatos-Milpitas-Morgan Hill-Santa Clara-Sunnyvale-Saratoga	\$965,706	\$585,053	\$263,708	\$159,762
San Francisco-Oakland	\$729,706	\$570,555	\$199,263	\$155,803
Santa Rosa-Healdsburg-Sebastapol-Rohnert Park-Windsor	\$510,681	\$428,850	\$139,453	\$117,107
Antioch-Blackhawk-Brentwood-Concord-Pittsburg-Pleasant-San Ramon-Suisun	\$735,606	\$507,900	\$200,874	\$138,694
Livermore-Danville-Dublin-Sunol	\$899,706	\$499,565	\$245,686	\$136,418

	Impact: Change in Qualifying Household Income		Qualifyin	Impact: Percent Change Qualifying Household Income	
Housing Sub-Market	New Single- Family Unit	New Condo\Townh ouse	New Single- Family Unit	New Condo\Townh ouse	
San Jose-Campbell-Cupertino-Los Gatos-Milpitas-Morgan Hill-Santa Clara-Sunnyvale-Saratoga	\$193	\$154	0.07%	0.10%	
San Francisco-Oakland	\$193	\$154	0.10%	0.10%	
Santa Rosa-Healdsburg-Sebastapol-Rohnert Park-Windsor	\$193	\$154	0.14%	0.13%	
Antioch-Blackhawk-Brentwood-Concord-Pittsburg-Pleasant-San Ramon-Suisun	\$193	\$154	0.10%	0.11%	
Livermore-Danville-Dublin-Sunol	\$193	\$154	0.08%	0.11%	

As Table 10 above shows, the \$500 per fireplace impact would alter qualifying income very little. Prior to rule adoption, households interested in purchasing a new medianpriced single-family home (\$965,000) in the San Jose-Silicon Valley sub-market needs at least \$263,500, assuming 20 percent down and an interest rate of 6.5 percent. After rule adoption, the qualifying income rises to \$263,700, for a change of less than one percent (or 0.07 percent). Across the board, impacts stemming from the rule do not affect housing affordability.

Table 11 below is included to show how a 25 basis points change in the interest rate, from 6.5 percent to 6.75 percent, impacts housing affordability. Changes in interest rates by 25 basis points alter minimum qualifying incomes by approximately 2.13 percent for households interested in purchasing new median-priced single-family homes. Interest rate changes also affect households interested in purchasing new median-priced town houses or condominiums. In short, larger market forces with respect to interest rates and overall home prices exert greater influence on housing affordability than the \$500 per fireplace impact associated with the BAAQMD's proposed wood-burning rule.

Table 11. Impact of 25 Basis Point Change in Interest Rate on New Single-Family and Multi-Family Dwelling Units:Housing Affordability

	Median Price		Qualifying Household Income at 6.5% interest	
Housing Sub-Market	New Single- Family Unit	New Condo\Townh ouse	New Single- Family Unit	New Condo\Townh ouse
San Jose-Campbell-Cupertino-Los Gatos-Milpitas-Morgan Hill-Santa Clara-Sunnyvale-Saratoga	\$965,000	\$584,488	\$263,516	\$159,608
San Francisco-Oakland	\$729,000	\$569,990	\$199,070	\$155,649
Santa Rosa-Healdsburg-Sebastapol-Rohnert Park-Windsor	\$509,975	\$428,285	\$139,260	\$116,953
Antioch-Blackhawk-Brentwood-Concord-Pittsburg-Pleasant-San Ramon-Suisun	\$734,900	\$507,335	\$200,681	\$138,540
Livermore-Danville-Dublin-Sunol	\$899,000	\$499,000	\$245,493	\$136,263

	Median Price		Qualifying Household Income at 6.75% interest	
Housing Sub-Market	New Single- Family Unit	New Condo\Townh ouse	New Single- Family Unit	New Condo\Townh ouse
San Jose-Campbell-Cupertino-Los Gatos-Milpitas-Morgan Hill-Santa Clara-Sunnyvale-Saratoga	\$965,000	\$584,488	\$269,118	\$163,001
San Francisco-Oakland	\$729,000	\$569,990	\$203,303	\$158,958
Santa Rosa-Healdsburg-Sebastapol-Rohnert Park-Windsor	\$509,975	\$428,285	\$142,221	\$119,440
Antioch-Blackhawk-Brentwood-Concord-Pittsburg-Pleasant-San Ramon-Suisun	\$734,900	\$507,335	\$204,948	\$141,485
Livermore-Danville-Dublin-Sunol	\$899,000	\$499,000	\$250,712	\$139,161

	Impact: Change in Qualifying Household Income		Qualifyin	Impact: Percent Change Qualifying Household Income	
Housing Sub-Market	New Single- Family Unit	New Condo\Townh ouse	New Single- Family Unit	New Condo\Townh ouse	
San Jose-Campbell-Cupertino-Los Gatos-Milpitas-Morgan Hill-Santa Clara-Sunnyvale-Saratoga	\$5,603	\$3,393	2.13%	2.13%	
San Francisco-Oakland	\$4,232	\$3,309	2.13%	2.13%	
Santa Rosa-Healdsburg-Sebastapol-Rohnert Park-Windsor	\$2,961	\$2,487	2.13%	2.13%	
Antioch-Blackhawk-Brentwood-Concord-Pittsburg-Pleasant-San Ramon-Suisun	\$4,267	\$2,945	2.13%	2.13%	
Livermore-Danville-Dublin-Sunol	\$5,219	\$2,897	2.13%	2.13%	

IMPACT ON SMALL BUSINESS

DEFINITION OF SMALL BUSINESS PER CALIFORNIA STATUTE

For purposes of qualifying small businesses for bid preferences on state contracts and other benefits, the State of California defines small businesses in the following manner:

- Must be independently owned and operated;
- Cannot be dominant in its field of operation;
- Must have its principal office located in California
- Must have its owners (or officers in the case of a corporation) domiciled in California; and,
- Together with its affiliates, be either:
 - A business with 100 or fewer employees, and an average gross receipts of \$10 million or less over the previous tax years, or
 - A manufacturer with 100 or fewer employees

SMALL BUSINESS IMPACT ANALYSIS

The analysis above shows that impacts stemming from the \$0.05 label are less than significant, particularly from the vantage point of the ultimate end-user of fire logs, namely households. In addition, the analysis shows that impacts to purchasers of new homes subject to the proposed regulation are not significantly impacted. As a result, there are no secondary impacts resulting from changes in household spending habits, meaning small businesses, particularly retail and services, are not disproportionately impacted by the rule. Appendix E CEQA Draft EIR

Draft Environmental Impact Report for the Bay Area Air Quality Management District's Proposed Regulation 6, Rule 3 Wood-Burning Devices

May 5, 2008

Prepared for:

Bay Area Air Quality Management District 939 Ellis Street San Francisco, CA 94109 Contact: Eric Pop (415) 749-5172

Prepared By:

Environmental Audit, Inc. 1000-A Ortega Way Placentia, CA 92870 Contact: Debra Bright Stevens (714) 632-8521

BAY AREA AIR QUALITY MANAGEMENT DISTRICT

DRAFT ENVIRONMENT IMPACT REPORT

PROPOSED REGULATION 6, RULE 3: WOOD-BURNING DEVICES

TABLE OF CONTENTS

Page No.

CHAPTER 1 – INTRODUCTION AND EXECUTIVE SUMMARY

1.1	Introd	luction	1-1
	1.1.1	California Environmental Quality Act	1-1
	1.1.2	Notice of Preparation and Initial Study	1-1
	1.1.3	Type of EIR	1-2
	1.1.4	Intended Uses of This Document	1-2
	1.1.5	Areas of Controversy	1-3
	1.1.6	Project Objectives	1-4
	1.1.7	Document Format	1-4
1.2	Exect	tive Summary of Draft EIR	1-5
	1.2.1	Executive Summary – Chapter 2: Project Description	1-5
	1.2.2	Executive Summary – Chapter 3: Environmental Setting, Impacts and	
		Mitigation Measures	1-5
	1.2.3	Executive Summary – Chapter 4: Alternatives	1-8
	1.2.4	Executive Summary – Chapter 5: Other CEQA Topics	1-8
	1.2.5	Executive Summary – Chapters 6 and 7: References and Acronyms	1-9

CHAPTER 2 – PROJECT DESCRIPTION

2.1	Introduction	2-	1
2.2	Project Location	2-	2
	Background		
	Project Objectives		
2.5	Proposed Project	2-	7

CHAPTER 3 – ENVIRONMENTAL SETTING, IMPACTS AND MITIGATION MEASURES

3.1	Introdu	iction	. 3-1
	3.1.1	Environmental Setting	. 3-1
		Thresholds of Significance	
		Environmental Impacts	
		Mitigation Measures	
		0	

Page No.

3.2	Air Quality	
	3.2.1 Environmental Setting	
	3.2.2 Significance Criteria	
	3.2.3 Environmental Impacts	
	3.2.4 Mitigation Measures	
	3.2.5 Cumulative Air Quality Impacts	
	3.2.6 Cumulative Mitigation Measures	
3.3	Conclusion	
СНАРТЕР	R 4 – ALTERNATIVES	
	Discussion	4-1
4.1		
CHAPTER	8 5 – OTHER CEQA TOPICS	
	Relationship Between Short-Term and Long-Term Productivity	5-1
	Significant Irreversible Environmental Changes	
	Growth-Inducing Impacts	
СНАРТЕР	R 6 – REFERENCES	
	References	6-1
	Organizations and Persons Consulted	
0.2	Organizations and refsons consulted	0-1
CHAPTER	A 7 – ACRONYMS	
		7-1
FIGURES:		
Figure 2-1:	Location of Bay Area Air Quality Management District	
Figure 2-2:	PM2.5 Concentration on Peak Days by Constituent in the Bay Area	
Figure 3-1:	PM2.5 Concentration on Peak Days by Constituent in the Bay Area	
TABLES:		2.5
Table 3-1:	Federal and State Ambient Air Quality Standards	
Table 3-2:	Bay Area Air Pollution Summary 2006	
Table 3-3:	Summary of 2003 BAAQMD Ambient Air Toxics Monitoring Data	
Table 3-4:	Global Warming Potentials (GWPs) for Greenhouse Gases	
Table 3-5:	California GHG Emissions and Sinks Summary	
Table 3-6:	Greenhouse Gas Emissions by Major Category, BAAQMD	
Table 3-7:	Summary of PM Emissions from Wood-Burning Devices by County	
Table 3-8:	Air Quality Significance Thresholds for Project Operations	
Table 3-9:	Toxic Significance Thresholds for Project Operations	
Table 3-10:	Emission Reductions due to Curtailment, Tons per Year	
Table 3-11:	GHG Emissions, Direct Comparison, Wood Heat Replaced by Nat	tural
	Gas Heat	

APPENDICES:

Appendix A:Notice of Preparation and Initial Study on the Draft EIRAppendix B:Response to Comments Received on Draft EIR

CHAPTER 1

INTRODUCTION

Introduction California Environmental Quality Act Notice of Preparation and Initial Study Type of EIR Intended Uses of this Document Areas of Controversy Project Objectives Document Format Executive Summary of Draft EIR Executive Summary – Chapter 2: Project Description Executive Summary – Chapter 3: Environmental Settings, Impacts and Mitigation Measures Executive Summary – Chapter 4: Alternatives Executive Summary – Chapter 5: Other CEQA Topics

1.1 INTRODUCTION

The Bay Area Air Quality Management District (BAAQMD or District) was established in 1955 by the California Legislature to control air pollution in the counties around the San Francisco Bay and to attain federal air quality standards by the dates specified in federal law. There have been significant improvements in air quality in the Bay Area over the last several decades. The BAAQMD is also required to meet state standards by the earliest date achievable.

For the last several years the District has been refining the emission inventory for emissions from wood-burning devices, which are a significant source of particulate emissions, and attempting to reduce fine particulates from these devices. Considerable further reductions in emissions from wood-burning devices are available through the implementation of Regulation 6, Rule 3 (Reg 6-3): Particulate Matter and Visible Emissions from Woodburning Devices. The District is proposing to adopt this new rule to ensure these reductions are realized, and to encourage residences and businesses to operate wood-burning devices appropriately to ensure reductions in emissions.

This Environmental Impact Report (EIR) addresses the impacts due to implementation of the Bay Area Air Quality Management District Regulation 6, Rule 3, Woodburning Devices. The District is also proposing to amend District Regulation 1: General Provisions and Definitions, to remove the existing exclusion of residential fires from regulation; and Regulation 5: Open Burning, to require a provision for outdoor recreational fires similar to that proposed in Reg 6-3.

1.1.1 CALIFORNIA ENVIRONMENTAL QUALITY ACT

The California Environmental Quality Act (CEQA), Public Resources Code Section 21000 et seq., requires that the potential environmental impacts of proposed projects be evaluated and that feasible methods to reduce or avoid identified significant adverse environmental impacts of these projects be identified.

To fulfill the purpose and intent of CEQA, the BAAQMD has prepared this EIR under the requirements of CEQA Guidelines §15187 to address the potential environmental impacts associated with the proposed Regulation 6, Rule 3. Amendments to several other District rules are also proposed in order to allow regulation of this type of source and to maintain consistency with Regulation 6, Rule 3 for similar types of sources. Prior to making a decision on the adoption of the new wood-burning device rule, the BAAQMD Governing Board must review and certify the EIR as providing adequate information on the potential adverse environmental impacts of implementing the proposed Rule.

1.1.2 NOTICE OF PREPARATION AND INITIAL STUDY

A Notice of Preparation and Initial Study (NOP/IS) for the adoption of District Regulation 6, Rule 3 (included as Appendix A of this EIR) was distributed to responsible agencies and interested parties for a 30-day review on March 10, 2008. A notice of the availability of this document was distributed to other agencies and organizations and was placed on the BAAQMD's web site, and was also published in newspapers throughout the area of the BAAQMD's jurisdiction.

The NOP/IS identified the following environmental resources as being potentially significant, requiring further analysis in the EIR: air quality. The following environmental resources were considered to be less than significant in the NOP/IS: aesthetics, agricultural resources, biological resources, cultural resources, geology and soils, hazards and hazardous materials, hydrology and water quality, land use and planning, mineral resources, noise, population and housing, public services, recreation, transportation and traffic, and utilities service systems (see Appendix A).

1.1.3 TYPE OF EIR

In accordance with §15121(a) of the State CEQA Guidelines (California Administrative Code, Title 14, Division 6, Chapter 3), the purpose of an EIR is to serve as an informational document that: "will inform public agency decision-makers and the public generally of the significant environmental effect of a project, identify possible ways to minimize the significant effects, and describe reasonable alternatives to the project."

The EIR is an informational document for use by decision-makers, public agencies and the general public. The proposed project requires discretionary approval and, therefore, it is subject to the requirements of CEQA (Public Resources Code, §21000 et seq.).

The focus of this EIR is to address the environmental impacts of the proposed project as identified in the NOP and Initial Study (included as Appendix A of this EIR). The degree of specificity required in an EIR corresponds to the degree of specificity involved in the underlying activity described in the EIR (CEQA Guidelines §15146). Because the level of information regarding potential impacts from the adoption of Regulation 6, Rule 3, is relatively general at this time, the environmental impact forecasts are also general or qualitative in nature.

1.1.4 INTENDED USES OF THIS DOCUMENT

In general, a CEQA document is an informational document that informs a public agency's decision-makers, and the public generally, of potentially significant adverse environmental effects of a project, identifies possible ways to avoid or minimize the significant effects, and describes reasonable alternatives to the project (CEQA Guidelines §15121). A public agency's decision-makers must consider the information in a CEQA document prior to making a decision on the project. Accordingly, this EIR is intended to: (a) provide the BAAQMD Governing Board and the public with information on the environmental effects of the proposed project; and, (b) be used as a tool by the BAAQMD Governing Board to facilitate decision making on the proposed project.

Additionally, CEQA Guidelines 15124(d)(1) require a public agency to identify the following specific types of intended uses of a CEQA document:

- 1. A list of the agencies that are expected to use the EIR in their decisionmaking;
- 2. A list of permits and other approvals required to implement the project; and
- 3. A list of related environmental review and consultation requirements required by federal, state, or local laws, regulations, or policies.

Other local public agencies, such as cities, county planning commissions, etc., may use the EIR for the purpose of developing projects consistent with Regulation 6, Rule 3 if local building permits are required. No other permits will be required by single purpose public agencies.

1.1.5 AREAS OF CONTROVERSY

In accordance to CEQA Guidelines §15123(b)(2), the areas of controversy known to the lead agency including issues raised by agencies and the public shall be identified in the EIR. Several areas of controversy have been expressed during public workshops or in the letter received on the NOP.

Concerns that the rule could create extra fuel load for wildland fires were raised during public meetings. No increase in hazards related to wildfires is anticipated from the proposed rule which would apply to existing structures utilizing compliant wood-burning devices. The proposed rule will not create new residential or commercial land use projects. Any new development that might occur in the District would occur for reasons other than the proposed rule. New land use projects would require a CEQA analysis that would evaluate wildfire risks. Mitigation measures would be required to reduce impacts to the maximum extent feasible if the analysis determined such risks to be significant. Proposed Rule 6-3 is not expected to reduce the amount of brush cleared in wildfire hazard areas as the brush clearing is generally required for compliance with fire codes. The burning of brush in wood burning devices under proposed Rule 6-3 could still be accomplished, as long as the brush is seasoned and not burned on curtailment days. The proposed rule does not prevent the California Department of Forestry and Fire Protection (CAL FIRE) or fire districts from conducting controlled burns on non-curtailment days. CAL FIRE is subject to the limitations in Regulation 5: Open Burning. The only change to Regulation 5 would limit recreational fires on curtailment days. Curtailment days only occur about 20 days a year so burning would be allowed on most days (about 345) of the year. In addition, wood can be disposed of in other manners other than burning, such as mulching or chipping. Most wood brush from private property that would be burned is seasoned before burning to produce a desirable (hot) fire. As Rule 6-3 would only provide minor and sporadic delays in burning, no significant impacts are expected.

There is some uncertainty in the appropriate analysis of greenhouse gas emissions from the burning of wood and the comparison to the combustion of natural gas. To respond to this uncertainty, emission estimates for greenhouse gases are evaluated using several different methodologies.

1.1.6 PROJECT OBJECTIVES

CEQA Guidelines §15124(b) requires an EIR to include a statement of objectives, which describes the underlying purpose of the proposed project. The purpose of the statement of objectives is to aid the lead agency in identifying alternatives and the decision-makers in preparing a statement of findings and a statement of overriding considerations, if necessary. The objectives of the proposed Regulation 6, Rule 3 are summarized in the following bullet points.

- reduce particulate matter and visible emissions from wood-burning devices in order to reduce ambient levels of particulate matter in the Bay Area;
- reduce wintertime peak concentrations to attain the federal particulate matter less than 2.5 microns in diameter (PM2.5) standard; and
- further reduce emissions of particulate matter to comply with the State particulate matter less than 10 microns in diameter (PM10) and PM2.5 standards.

1.1.7 DOCUMENT FORMAT

State CEQA Guidelines outline the information required in an EIR, but allow the format of the document to vary [CEQA Guidelines §15120(a)]. The information in the EIR complies with CEQA Guidelines §15122 through §15131 and consists of the following:

Chapter 1: Introduction

Chapter 2: Project Description

Chapter 3: Environmental Setting, Impacts and Mitigation Measures

Chapter 4: Alternatives

Chapter 5: Other CEQA Topics

Chapter 6: References

Chapter 7: Acronyms

Appendix A: Notice of Preparation/Initial Study

1.2 EXECUTIVE SUMMARY OF DRAFT EIR

1.2.1 EXECUTIVE SUMMARY – CHAPTER 2: PROJECT DESCRIPTION

Regulation 6, Particulate Matter and Visible Emissions, Rule 3, Wood-Burning Devices is a proposed new rule initiated by the District's Particulate Matter Implementation Schedule. It is intended to reduce emissions from wood-burning devices in residences and businesses by curtailing burning during specific periods and regulating fuels and materials to be used in wood-burning devices.

A wood-burning device is any indoor wood-burning stove or insert, pellet-fueled device, conventional fireplace and/or any indoor permanently-installed device burning solid-fuel for aesthetic or space-heating purposes in structures for residential or commercial use. Proposed Rule 6-3 for control of wood-burning devices would:

- Curtail operation of any wood-burning device during periods forecast to negatively impact public heath due to PM2.5 levels.
- Establish limitations on visible emissions from wood burning.
- Establish criteria for the sale, transfer or installation of wood-burning devices.
- Establish criteria for the installation of wood-burning devices in new building construction.
- Prohibit the burning of garbage and certain types of materials.
- Establish requirements for the sale of wood products for use in wood burning devices.
- The proposal to amend Regulation 5, Open Burning, would create only a limited exemption for outdoor fires set for recreational purposes which would require curtailment during periods forecast to negatively impact public heath due to PM2.5 levels.
- The proposal to amend Regulation 1, General Provisions and Definitions, would remove the language "residential heating" to allow for the regulation of indoor wood-burning devices.

1.2.2 EXECUTIVE SUMMARY – CHAPTER 3: ENVIRONMENTAL SETTINGS, IMPACTS AND MITIGATION MEASURES

1.2.2.1 Air Quality

Environmental Setting

It is the responsibility of the BAAQMD to ensure that state and federal ambient air quality standards are achieved and maintained in its geographical jurisdiction. Healthbased air quality standards have been established by California and the federal government for the following criteria air pollutants: ozone, carbon monoxide (CO), nitrogen dioxide (NO₂), particulate matter less than 10 microns in diameter (PM10), particulate matter less than 2.5 microns in diameter (PM2.5), sulfur dioxide (SO₂) and lead. These standards were established to protect sensitive receptors with a margin of safety from adverse health impacts due to exposure to air pollution.

Air quality conditions in the San Francisco Bay Area have improved since the Air District was created in 1955. Ambient concentrations of air pollutants and the number of days on which the region exceeds air quality standards have fallen dramatically. The Air District is in attainment of the State and federal ambient air quality standards for CO, nitrogen oxides (NOx), and sulfur dioxides (SO₂). The Air District is not considered to be in attainment with the State PM10 and PM2.5 standards. The Bay Area is designated as a marginal non-attainment area for the federal 8-hour ozone standard and as a serious non-attainment area for the California 1-hour ozone standard. The District has been designated as non-attainment for the new State 8-hour standard.

Wood-burning devices generate particulate matter. Combustion of wood also creates carbon dioxide, water vapor, carbon monoxide and volatile organic compounds, including toxic compounds. Partial or incomplete combustion, or burning wood that is not seasoned and dry, or burning garbage or other materials, generates more particulate matter, carbon monoxide, and increases toxic compounds. Residential wood combustion is an important contributor to ambient fine particle levels in the United States.

To estimate the amount of particulate matter coming from wood-burning devices, including fireplaces, District staff used data from survey sample results from Bay Area residents. These results were then correlated with projected demographic trends from the Association of Bay Area Governments (ABAG), which were based on U.S. Census data, and used to arrive at the estimated number of devices. The total annual emissions from both wood stoves (1,657 tons per year (tpy)) and fireplaces (5,037 tpy) is estimated to be 6,694 tpy of PM10. The total annual emissions from both wood stoves (1,591 tpy) and fireplaces (4,836 tpy) is estimated to be 6,427 tpy of PM2.5.

Environmental Impacts

Proposed Rule 6-3 would not generate any new construction. Rule 6-3 proposes that new or used wood stoves sold or installed in the Bay Area would be required to meet EPA Phase II standards for wood burning devices. In addition, new commercial and residential buildings would not be allowed to be constructed with wood burning devices that are not Phase II, pellet or equivalent devices. Natural gas-burning fireplaces or conventional fireplaces with natural gas inserts would be allowed. Therefore, Rule 6-3 is not expected to require or generate additional construction activities or additional construction emissions.

Operational Emission Impacts: The overall objective of the proposed project is to reduce PM10 and PM2.5 emissions from wood burning devices. The operational PM10 and PM2.5 emission reductions were estimated according to the methodology developed

in the Staff Report (BAAQMD, 2007). The overall emission reductions are expected to be in the range of 263 to 917 tpy of PM10 and 254 to 887 tpy of PM2.5, providing an overall beneficial impact on air quality.

Since Rule 6-3 compliant wood burning devices are more efficient, requiring the sale, transfer and installation of only EPA Phase II certified, pellet or equivalent devices would reduce the amount of air toxics emitted. Natural gas is a cleaner burning fuel than wood; therefore, the installation or replacement of pre-EPA approved devices with natural gas appliances would reduce toxic emissions. Therefore, Rule 6-3 is expected to provide beneficial impacts on toxic air contaminants and related beneficial health impacts.

Cumulative Impacts

Criteria and Toxic Air Contaminants: Cumulative air quality impacts on criteria and toxic air contaminants due to implementation of proposed Rule 6-3 and all air pollution control rules currently being developed, considered together, are not expected to be significant because implementation of all control measures is expected to result in net emission reductions and overall air quality improvement. Implementation of Rule 6-3 will result in reductions in emissions of PM10, PM2.5, and toxic air contaminants, providing a cumulative air quality and public health benefit. Therefore, no significant adverse cumulative air quality impacts related to criteria and toxic air contaminants are expected.

Greenhouse Gases: Global climate change refers to changes in average climatic conditions on the earth as a whole, including temperature, wind patterns, precipitation and storms. Global warming, a related concept, is the observed increase in average temperature of the earth's surface and atmosphere. One identified cause of global warming is an increase of Greenhouse Gases (GHG) in the atmosphere.

Events and activities, such as the industrial revolution and the increased combustion of fossil fuels (e.g., gasoline, diesel, coal, etc.), have heavily contributed to the increase in atmospheric levels of GHG. As reported by the CEC, California contributes 1.4 percent of the global and 6.2 percent of the national GHG emissions. Approximately 80 percent of GHG in California are from fossil fuel combustion and over 70 percent of GHG emissions are carbon dioxide emissions.

Depending on the assumptions used and whether or not direct emissions or life cycle emissions are estimated, there is a wide variability in terms of the potential GHG emissions resulting from implementing Rule 6-3. Based on the best available studies and available information about firewood used in the Bay Area, the imposition of a curtailment requirement on some days during the winter season is not expected to result in an increase in GHG emissions.

1.2.3 EXECUTIVE SUMMARY – CHAPTER 4: ALTERNATIVES

An EIR is required to describe a reasonable range of feasible alternatives to the proposed project that could feasibly attain most of the basic project objectives and would avoid or substantially lessen any of the significant environmental impacts of the proposed project (CEQA Guidelines §15126.6(a)). As discussed in Chapter 3 of this EIR and the Initial Study (see Appendix A), the proposed new rule is not expected to result in significant impacts to any environmental resources including aesthetics, agricultural resources, air quality, biological resources, cultural resources, geology and soils, hazards and hazardous materials, hydrology and water quality, land use and planning, mineral resources, noise, population and housing, public services, recreation, transportation and traffic, and utilities service systems. Because no significant impacts have been identified for the proposed project, alternatives are not required to be analyzed in this EIR. The requirement to develop alternatives under CEQA Guidelines §15126.6 has been satisfied because no significant adverse impacts were identified for the proposed project. No further discussion of alternatives is required for this EIR.

1.2.4 EXECUTIVE SUMMARY – CHAPTER 5: OTHER CEQA TOPICS

1.2.4.1 Relationship Between Short-term Uses and Long-Term Productivity

Implementing Rule 6-3 is not expected to achieve short-term goals at the expense of long-term environmental productivity or goal achievement. Of the potential environmental impacts discussed in Chapter 3, no significant adverse impacts were identified. The purpose of the proposed rule is to reduce emissions of particulate matter and visible emissions (as well as toxic air contaminants and other criteria pollutants), particularly on winter nights when particulate matter concentrations could exceed the national health-based air quality standard for PM10 and PM2.5. By reducing particulate matter and visible emissions, human exposure to air pollutants would also be reduced, providing long-term health benefits. Therefore, no short-term benefits at the expense of long-term impacts have been identified due to implementation of the proposed rule.

Because no short-term environmental benefits are expected at the expense of long-term environmental goals being achieved, there is no justification for delaying the proposed action. The proposed project should be implemented now as the District is required to make progress toward attaining state and federal particulate matter standards, and has identified it as a control measure in accordance with requirements of Senate Bill 656 (SB 656, Sher).

1.2.4.2 Significant Irreversible Environmental Changes

Implementation of the proposed rule is not expected to result in significant irreversible adverse environmental changes. Of the potential environmental impacts discussed in Chapter 3, no significant impacts to any environmental resource are expected. Cumulative air quality impacts are expected to be less than significant as implementation of the proposed rule will result in overall emission reductions of PM10 and PM2.5, as

well as TACs, other criteria pollutants, and GHG. Proposed Rule 6-3 is expected to result in long-term benefits associated with improved air quality even though the use of natural gas in the Bay Area may increase. The project would result in reduced emissions, thereby improving air quality and related public health.

1.2.4.3 Growth-Inducing Impacts

Growth-inducing impacts can generally be characterized in three ways: (1) a project includes sufficient urban infrastructure to result in development pressure being placed on less developed adjacent areas; (2) a large project affects the surrounding community by producing a "multiplier effect," which results in additional community growth; and (3) a new type of development is allowed in an area, which subsequently establishes a precedent for additional development of a similar character. None of the above scenarios characterize the project evaluated in the EIR since it will control emissions from wood-burning devices.

1.2.5 EXECUTIVE SUMMARY – CHAPTERS 6 AND 7: REFERENCES AND ACRONYMS

Information on references cited (including organizations and persons consulted) and the acronyms are presented in Chapters 6 and 7, respectively.

CHAPTER 2

PROJECT DESCRIPTION

Introduction Project Location Background Project Objective Proposed Project

2.0 **PROJECT DESCRIPTION**

2.1 INTRODUCTION

Regulation 6, Particulate Matter and Visible Emissions, Rule 3, Wood-Burning Devices is a proposed new rule initiated by the Bay Area Air Quality Management District (BAAQMD) and is included as part of the District's Particulate Matter Implementation Schedule. The purpose of the rule is to limit emissions of particulate matter and visible emissions from wood-burning devices as part of an overall wood smoke reduction program within the jurisdiction of the BAAQMD. Minor changes in current Regulation 1 and Regulation 5 are required as they are necessary to accomplish the associated reductions.

Particulate matter consists of very small liquid and solid particles suspended in the air, and includes particulate matter less than 10 microns equivalent aerodynamic diameter (PM10) as well as finer particulate matter less than 2.5 microns equivalent aerodynamic diameter (PM2.5). Particulate matter is of concern because it can cause serious health effects. People with respiratory illnesses, children, and the elderly are more sensitive to the effects of particulate matter, but it can affect everyone.

The Bay Area experiences its highest particulate matter concentrations in the winter, especially during the evening and night time hours. Wood-burning is the single greatest source contributing to the particulate matter concentrations, based on chemical composition analysis of deposited airborne particulate matter. Emissions calculations indicate wood smoke contributes only about 10 percent of total particulate matter emissions on an annual basis, but approximately 30 percent of total wintertime PM2.5.

During recent winters, the Bay Area Air District exceeded the 24-hour PM2.5 National Ambient Air Quality Standard (NAAQS) 20 to 30 days. The BAAQMD staff anticipates a non-attainment designation for this newly revised standard. The emission limitations in this proposed rule are intended to address this expected non-attainment status and reduce the health impacts of particulate matter in the Bay Area. Reductions in wood smoke emissions will be necessary to achieve clean air on a district-wide basis.

The proposed rule would reduce wintertime PM2.5 levels by curtailing wintertime woodburning emissions from wood-burning devices, including fireplaces, and achieve additional reductions by requiring cleaner burning technologies in new construction. In addition, non-wintertime burning will be improved by requiring appropriate fuel with low-moisture content be used throughout the year in wood-burning devices. Currently, there is no Air District rule which directly limits emissions from wood-burning devices. Air District Regulation 1 has historically excluded regulation of any fires associated with residential heating and will be amended to remove this exclusion. An amendment to existing Regulation 5, Open Burning, will remove an exemption for outdoor fires set for recreational purposes and create a similar requirement to curtail wintertime wood burning outdoors as well as indoors when air quality conditions dictate. A wood-burning device is any indoor wood-burning stove or insert, pellet-fueled device, conventional fireplace and/or any indoor permanently-installed device burning solid-fuel for aesthetic or space-heating purposes in structures for residential or commercial use. The proposal for wood-burning devices would:

- Curtail operation of any wood-burning device during periods forecast to negatively impact public heath due to PM2.5 levels;
- Establish limitations on visible emissions from wood burning;
- Establish criteria for the sale, transfer or installation of wood-burning devices;
- Establish criteria for the installation of wood-burning devices in new building construction;
- Prohibit the burning of garbage and certain types of materials;
- Establish requirements for the sale of wood products for use in wood burning devices.
- The proposal to amend Regulation 5, Open Burning, would create only a limited exemption for outdoor fires set for recreational purposes which would require curtailment during periods forecast to negatively impact public heath due to PM2.5 levels in ambient air.
- The proposal to amend Regulation 1, General Provisions and Definitions, would remove the language "residential heating" to allow for the regulation of indoor wood-burning devices.

2.2 **PROJECT LOCATION**

The BAAQMD has jurisdiction of an area encompassing 5,600 square miles. The Air District includes all of Alameda, Contra Costa, Marin, San Francisco, San Mateo, Santa Clara, and Napa Counties, and portions of southwestern Solano and southern Sonoma counties. The San Francisco Bay Area is characterized by a large, shallow basin surrounded by coastal mountain ranges tapering into sheltered inland valleys. The combined climatic and topographic factors result in increased potential for the accumulation of air pollutants in the inland valleys and reduced potential for buildup of air pollutants along the coast. The Basin is bounded by the Pacific Ocean to the west and includes complex terrain consisting of coastal mountain ranges, inland valleys and bays (see Figure 2-1).

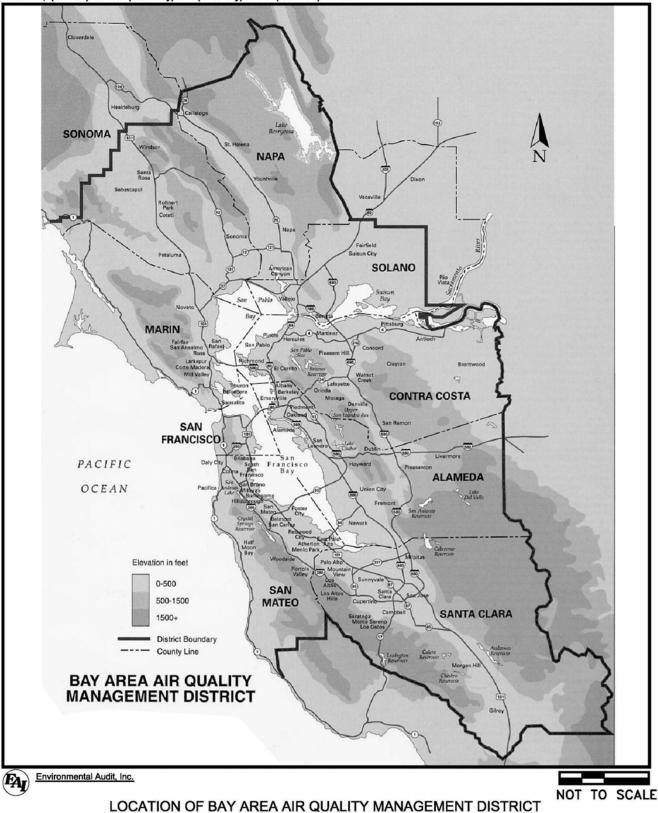
2.3 BACKGROUND

The Bay Area Air Quality Management District (BAAQMD) is proposing adoption of Regulation 6, Particulate Matter and Visible Emissions, Rule 3 Wood-Burning Devices (Rule 6-3). This proposed rule would control air pollution from wood-burning stoves, fireplaces and heaters, including wood pellet stoves. The BAAQMD proposes adoption of Rule 6-3 to reduce emissions of particulate matter and visible emissions, particularly on winter nights when particulate matter concentrations could exceed the national health-based air quality standard for fine particulate matter, or particulate matter of 2.5 microns diameter or less (PM2.5). The national 24-hour standard for fine particulate matter in ambient air was lowered from 65 micrograms/cubic meter (μ g/m³), to 35 μ g/m³, in December 2006.

Currently, fireplaces and wood stoves used to heat residences are exempt from District rules by Regulation 1, Section 110.4. However, from time to time the District receives complaints about residential wood-burning devices, such as excessive smoke and odor. The District's regulations of general applicability, such as Regulation 6 - Particulate Matter and Visible Emissions, and Regulation 7 - Odorous Substances, and the public nuisance standard in Regulation 1 do not apply. District inspectors respond to such complaints with informational literature advising residents of the dangers of particulate matter and how to burn with a minimum of smoke.

The District also has a voluntary program to minimize particulate matter emissions from wood-burning devices, called Spare the Air Tonight (STAT). The STAT program asks residents, via e-mail, the District website and press releases to radio and TV, not to burn during predicted excesses of the $35 \,\mu\text{g/m}^3$ standard for PM2.5 in ambient air. The STAT season runs from mid-November through mid-February, and has been active since 1991. Typically, there are between 20 and 30 STAT nights, however, during the 2007-2008 season, there were only six. The District has averaged 17 STAT nights in the past five years. During the STAT season, the District follows up with surveys to determine the amount of success of the voluntary program and public attitudes and behaviors associated with wood burning.

In addition, the District has promoted a model ordinance to cities and counties that contains various elements that can reduce particulate matter from wood smoke. The ordinance serves as a template or guidance document for cities and counties that wish to regulate sources of particulate matter in their communities. The model ordinance does not ban wood burning in fireplaces but seeks to take advantage of new, cleaner technologies that have been developed to effectively reduce wood smoke pollution. The model ordinance includes options for mandatory burning curtailments on STAT nights, a requirement that new or re-modeled homes contain only EPA Phase II certified devices, a prohibition on gas to wood heating conversion and limitations on fuel that can be burned.



I:\2591\Map (Created) 10/27/04 (Drawn By) M.B. (Check By) D.B.S. (Last Rev.) 10/27/04

When a city or a county adopts all or only parts of the model wood smoke ordinance, enforcement typically takes place through the permit process at local building departments. The ordinance requires residents to provide documentation that the device to be installed is allowed by the ordinance. To date, 41 Bay Area cities and eight counties have adopted aspects of this model ordinance, including a mix of voluntary and mandatory standards.

Finally, the District co-sponsored and managed a financial incentive, or "wood stove change-out", program in Santa Clara County as part of an air quality mitigation program required by the California Energy Commission. Rebates were offered to residents to upgrade to cleaner burning wood-burning devices. The District's Cleaner Burning Technology Incentives Program offered a similar District-wide incentive program in 2008.

Wood stoves are wood-burning devices that are enclosed to control combustion. EPAcertified stoves employ either a catalytic or non-catalytic system to increase combustion of the exhaust stream. These units are either stand alone or installed into a building's walls. A wood-burning insert can be placed in either a new or an existing fireplace.

Some EPA-certified stoves utilize a catalyst to reduce the ignition temperature of volatile gases resulting from wood combustion. A catalyst in a stove is a ceramic honey-combed combustor that is coated with a noble metal, such as platinum or palladium. These types of stoves require maintenance and eventually catalyst replacement during the lifetime of the stove in order to operate properly. The EPA Phase II certification emission limit for catalytic stoves is 4.1 grams per hour (g/hr).

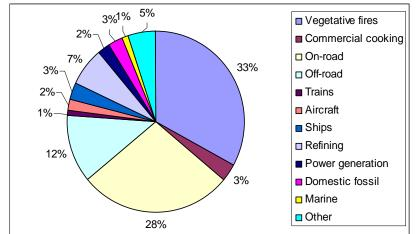
Non-catalytic stoves, on the other hand, achieve low-emission, cleaner burning by decreasing the firebox size, increasing turbulence (mixing) within the firebox, and adding baffles as well as secondary burn tubes to combust emission gases. These stoves still require maintenance to operate effectively, but do not have a catalyst to replace. The EPA certification emission limit for non-catalytic stoves is 7.5 g/hr.

Pellet stoves were developed during the 1970's to develop alternatives to fossil fuel. These devices burn pellets very cleanly and do not require EPA certification, although many manufacturers have the devices certified by the EPA. Pellet stoves burn wood that has been compressed into pellet form for combustion and easy storage. Some pellet stoves burn products other than wood, such as wheat or corn. In addition to the need to be vented to the outside of the structure, pellet stoves require electricity to operate in order to utilize active air and fuel management systems to control combustion efficiency. Some pellet stoves cannot meet the EPA certification requirements due to excessive airto-fuel ratios. These stoves, however, are efficient and clean burning.

A masonry heater is a site-built, or site-assembled, solid-fueled heating device consisting of a firebox, a large masonry mass, and a maze of heat exchange channels. While a masonry heater may look like a fireplace, it operates differently. It stores heat from a rapidly burning fire within its masonry structure, and slowly releases the heat over time. These devices currently do not require EPA-certification.

Wood-burning devices generate particulate matter. Combustion of wood also creates carbon dioxide, water vapor, carbon monoxide and volatile organic compounds, including toxic compounds. Partial or incomplete combustion, or burning wood that is not seasoned and dry, or burning garbage or other materials generates more particulate matter, carbon monoxide, and increases toxic compounds.

Residential wood combustion is an important contributor to ambient fine particle levels in the United States. District staff has identified wood smoke as the single greatest contributor on wintertime peak days (33 percent) to PM2.5 in the Bay Area, as shown in Figure 2-2.



Note: Smoke from residential wood burning constitutes nearly all of the vegetative fires category during peak periods. The other major contributors, agricultural and wildland management burns, are prohibited under District Regulation 5 during "no-burn" days, when peak concentrations occur.

FIGURE 2-2: PM2.5 Concentration on Peak Days by Constituent in the Bay Area.

Other studies find results and trends that support emission inventory estimates derived from the District data. The California Air Resources Board (CARB) found (Magliano, 1999) that residential wood combustion makes up 20 percent to 35 percent of wintertime particulate matter.

To estimate the amount of particulate matter coming from wood-burning devices, including fireplaces, District staff used data from survey sample results from Bay Area residents. These results were then correlated with projected demographic trends from the Association of Bay Area Governments (ABAG), which were based on U.S. Census data, and used to arrive at the estimated number of devices. These data, along with an annual through-put (fuel load), also derived from survey results, and an emission factor were then used to generate a particulate matter 10 microns and below in diameter (PM10) estimate for each county in the Bay Area. Wood stoves and fireplaces are expected to generate 1,657 tons per year (tpy) and 5,037 tpy of PM10 emissions, respectively. Wood stoves and fireplaces are expected to generate 1,591 tpy and 4,836 tpy of PM2.5 emissions, respectively (see Chapter 3 for further details). Because the category of

PM10 also includes PM2.5, a large portion of PM10 particles are also PM2.5 particles. Therefore, the majority of particulate matter from wood smoke are fine particles. It is these fine particles that are of greatest concern to public health.

2.4 **PROJECT OBJECTIVES**

The objective of Rule 6-3 is to reduce particulate matter and visible emissions from wood-burning devices in order to reduce ambient levels of particulate matter in the Bay Area, and to reduce wintertime peak concentrations to attain the federal PM2.5 standard. The Bay Area is also not in attainment with the State particulate matter standards, so further reductions in emissions of particulate matter are needed.

The Bay Area attains the federal annual PM10 standard, but is not in attainment of the California annual PM10 or PM2.5 or the California 24-hour PM10 standard. The Bay Area is unclassified for the federal 24-hour PM10 and new 24-hour PM2.5 standard.

2.5 PROPOSED PROJECT

This section presents the proposed Regulation 6, Rule 3 components to reduce particulate matter and visible emissions from wood-burning devices in order to reduce ambient levels of particulate matter in the Bay Area, and to reduce wintertime peak concentrations to attain the federal PM2.5 standard.

Visible Emissions: Rule 6-3 proposes to limit visible emissions from wood-burning devices, except six minutes during any one-hour period, to 20 percent visible emissions (equivalent to 1 on a Ringelmann Scale). This opacity limit would not apply during a 20-minute start-up period for any wood fire. This opacity standard is similar to that required of other District operations from stationary sources, including dust from construction sites and any other regulated sources (20 percent visible emissions except for three minutes in any one-hour period). Failure to meet a visible emissions standard is indicative of poor ventilation to a fire, or poorly seasoned or wet wood. Based on District inspection staff observations, this standard is not difficult to meet for properly maintained and operated wood burning devices.

Prohibit Burning of Garbage: Rule 6-3 proposes to prohibit the burning of garbage, treated wood, non-seasoned wood, used or contaminated wood pallets, plastic products, rubber products, waste petroleum products, paints and paint solvents, coal, animal carcasses, glossy and/or colored paper, salt water driftwood, particle board, and any material not intended by a manufacturer for use as a fuel in a wood-burning device at any time. These materials produce volatile organic compounds (VOCs), particulate matter and toxic compounds.

Labeling: Rule 6-3 proposes to require a label be placed on firewood for sale, including manufactured wood products such as artificial logs and wood pellets. The label would warn consumers about the health impacts from burning wood and where to find out if burning is prohibited. Unseasoned wood (moisture content of greater than 20 percent)

would be required to be labeled as such and contain a notification that burning unseasoned wood is not allowed and provide instructions for seasoning.

Seasoned wood: Rule 6-3 proposes to require that seasoned firewood must have a moisture content of 20 percent or less. Only seasoned wood can be burned in a wood-burning device. Unseasoned firewood may be sold, but must include a warning that it is not legal to burn before seasoning and instructions must be provided for seasoning.

Sale, transfer or installation: Federal law already requires newly manufactured wood stoves to meet EPA Phase II certification standards. Rule 6-3 proposes to require that wood stoves sold, transferred or installed in the District to meet these standards. Stoves sold as part of a house or other real estate transaction would not be affected by this prohibition.

New Construction: Rule 6-3 proposes to allow only EPA certified wood-burning devices or pellet stoves or equivalent devices in new construction. This would prohibit conventional wood-burning fireplaces in new housing developments.

Burning Curtailment: Rule 6-3 proposes to limit the ability to burn on STAT nights, defined as a night when the particulate matter is forecast to exceed the 24-hour National Ambient Air Quality Standard of 35 μ g/m³. An exemption would be provided if wood burning was the sole source of heat for a home.

CHAPTER 3

ENVIRONMENTAL SETTING, IMPACTS AND MITIGATION MEASURES

Introduction Air Quality

3.0 ENVIRONMENTAL SETTING, IMPACTS AND MITIGATION MEASURES

3.1 INTRODUCTION

A NOP/IS was prepared for Regulation 6: Particulate Matter and Visible Emissions, Rule 3: Wood-Burning Devices and Amendment of Regulation 5: Open Burning and Regulation 1: General Provisions and Definitions on March 10, 2008 (see Appendix A). The NOP/IS identified air quality as the environmental resource to be potentially significant, requiring further analysis in the EIR. The following environmental resources were considered to be less than significant and will not be further evaluated: aesthetics, agricultural resources, biological resources, cultural resources, geology and soils, hazards and hazardous materials, hydrology and water quality, land use and planning, mineral resources, noise, population and housing, public services, recreation, transportation and traffic, and utilities service systems.

The environmental resource section is organized into the following subsections: (1) Environmental Setting; (2) Thresholds of Significance; (3) Environmental Impacts; and (4) Mitigation Measures. A description of each subsection follows.

3.1.1 Environmental Setting

CEQA Guidelines §15125 requires that an EIR include a description of the physical environmental conditions in the vicinity of the proposed project as they exist at the time the NOP/IS is published, or if no NOP/IS is published, at the time the environmental analysis is commenced, from both a local and regional perspective. This Chapter describes the existing environment in the Bay Area as they exist at the time the NOP/IS was prepared (March 2008). The environmental topics identified in this Chapter include both a regional and local setting. The analysis included in this chapter focus on those aspects of the environmental resource areas that could be adversely affected by the implementation of the proposed project (implementation of Regulation 6, Rule 3 and amendment of Regulations 5 and 1) as determined in the NOP/IS (see Appendix A), and not those environmental resource areas determined to have no potential adverse impact from the proposed project.

3.1.2 Thresholds of Significance

This section identifies the criteria used to determine when physical changes to the environment created as a result of the project approval would be considered significant. The levels of significance for each environmental resource were established by identifying significance criteria. These criteria are based upon those presented in the California Environmental Quality Act (CEQA) environmental checklist and the BAAQMD's CEQA Guidelines (BAAQMD, 1999).

The significance determination under each impact analysis is made by comparing the proposed project impacts with the conditions in the environmental setting and comparing the difference to the significance criteria.

3.1.3 Environmental Impacts

The potential impacts associated with each discipline are either quantitatively analyzed where possible or qualitatively analyzed where data were insufficient to quantify impacts. The impacts are compared to the significance criteria to determine the level of significance.

The impact sections of this chapter focus on those impacts that are considered potentially significant per the requirements of the California Environmental Quality Act. An impact is considered significant if it leads to a "substantial, or potentially substantial, adverse change in the environment." Impacts from the project fall within one of the following categories:

Beneficial – Impacts will have a positive effect on the resource.

No Impact: There would be no impact to the identified resource as a result of the project.

Less Than Significant: Some impacts may result from the project; however, they are judged to be less than significant. Impacts are frequently considered less than significant when the changes are minor relative to the size of the available resource base or would not change an existing resource. A "less than significant impact" applies where the environmental impact does not exceed the significance threshold.

Potentially Significant But Mitigation Measures Can Reduce Impacts to Less Than Significant: Significant adverse impacts may occur; however, with proper mitigation, the impacts can be reduced to less than significant.

Potentially Significant or Significant Impacts: Adverse impacts may occur that would be significant even after mitigation measures have been applied to minimize their severity. A "potentially significant or significant impacts" applies where the environmental impact exceeds the significance threshold, or information was lacking to make a finding of insignificance.

3.1.4 Mitigation Measures

This section describes feasible mitigation measures that could minimize potentially significant or significant impacts that may result from project approval. CEQA Guidelines (§15370) defines mitigation to include:

• Avoiding the impact altogether by not taking a certain action or parts of an action.

- Minimizing impacts by limiting the degree or magnitude of the action and its implementation.
- Rectifying the impact by repairing, rehabilitating or restoring the impacted environment.
- Reducing or eliminating the impact over time by preservation and maintenance operations during the life of the action.
- Compensating for the impact by replacing or providing substitute resources or environments.

In accordance with CEQA statutes (§21081.6), a mitigation and monitoring program would be required to be adopted to demonstrate and monitor compliance with any mitigation measures identified in this EIR. The program would identify specific mitigation measures to be undertaken, when the measure would be implemented, and the agency responsible for oversight, implementation and enforcement.

3.2 AIR QUALITY

3.2.1 ENVIRONMENTAL SETTING

The NOP/IS (see Appendix A) determined the air quality impacts of proposed Rule 6-3 as having the potential for significant adverse impacts. Project-specific and cumulative adverse air quality impacts associated with increased emissions of air contaminants (criteria air pollutants; toxic air contaminants, TACs; and greenhouse gas emissions, GHG) have been evaluated in this EIR.

3.2.1.1 Criteria Air Pollutants

Ambient Air Quality Standards

It is the responsibility of the BAAQMD to ensure that state and federal ambient air quality standards are achieved and maintained in its geographical jurisdiction. Healthbased air quality standards have been established by California and the federal government for the following criteria air pollutants: ozone, carbon monoxide (CO), nitrogen dioxide (NO₂), particulate matter less than 10 microns in diameter (PM10), particulate matter less than 2.5 microns in diameter (PM2.5), sulfur dioxide (SO₂) and lead. These standards were established to protect sensitive receptors with a margin of safety from adverse health impacts due to exposure to air pollution. The California standards are more stringent than the federal standards, and in the cases of PM10 and SO₂, far more stringent. California has also established standards for sulfate, visibility, hydrogen sulfide, and vinyl chloride.

The state and National Ambient Air Quality Standards (NAAQS) for each of these pollutants and their effects on health are summarized in Table 3-1. CO, NO₂, PM10, PM2.5 and SO₂ are directly emitted from stationary and mobile sources. Ozone is not

emitted directly from pollution sources. Instead ozone is formed in the atmosphere through complex chemical reactions between hydrocarbons or reactive organic hydrocarbons (ROG, also commonly referred to as volatile organic compounds or VOCs).

U.S. EPA requires CARB and BAAQMD to measure the ambient levels of air pollution to determine compliance with the NAAQS. To comply with this mandate, the BAAQMD monitors levels of various criteria pollutants at 26 monitoring stations. The 2006 air quality data from the BAAQMD monitoring stations are presented in Table 3-2.

Air quality conditions in the San Francisco Bay Area have improved since the Air District was created in 1955. Ambient concentrations of air pollutants and the number of days on which the region exceeds air quality standards have fallen dramatically (see Table 3-3). The Air District is in attainment of the State and federal ambient air quality standards for CO, nitrogen oxides (NOx), and sulfur dioxides (SO₂). The Air District is not considered to be in attainment with the State PM10 and PM2.5 standards.

The 2006 air quality data from the BAAQMD monitoring stations are presented in Table 3-2. All monitoring stations were below the state standard and federal ambient air quality standards for CO, NO₂, and SO₂. The federal 8-hour ozone standard was exceeded 12 days in the District in 2006, while the state 1-hour standard was exceeded on 22 days. The Bay Area is designated as a marginal non-attainment area for the federal 8-hour ozone standard and as a serious non-attainment area for the California 1-hour ozone standard. The State 1-hour ozone standard was exceeded on 18 days in 2006 in the District, most frequently in the Eastern District (Livermore) (see Table 3-2). The District has been designated as non-attainment for the new State 8-hour standard.

	STATE STANDARD	FEDERAL PRIMARY STANDARD	MOST RELEVANT EFFECTS				
AIR POLLUTANT	CONCENTRATION/ AVERAGING TIME	CONCENTRATION/ AVERAGING TIME					
Ozone	0.09 ppm, 1-hr. avg. > 0.070 ppm, 8-hr	0.08 ppm, 8-hr avg. >	(a) Short-term exposures: (1) Pulmonary function decrements and localized lung edema in humans and animals (2) Risk to public health implied by alterations in pulmonary morphology and host defense in animals; (b) Long-term exposures: Risk to public health implied by altered connective tissue metabolism and altered pulmonary morphology in animals after long-term exposures and pulmonary function decrements in chronically exposed humans; (c) Vegetation damage; (d) Property damage				
Carbon Monoxide	9.0 ppm, 8-hr avg. > 20 ppm, 1-hr avg. >	9 ppm, 8-hr avg.> 35 ppm, 1-hr avg.>	(a) Aggravation of angina pectoris and other aspects of coronary heart disease; (b) Decreased exercise tolerance in persons with peripheral vascular disease and lung disease; (c) Impairment of central nervous system functions; (d) Possible increased risk to fetuses				
Nitrogen Dioxide	0.25 ppm, 1-hr avg. >	0.053 ppm, ann. avg.>	(a) Potential to aggravate chronic respiratory disease and respiratory symptoms in sensitive groups; (b) Risk to public health implied by pulmonary and extra- pulmonary biochemical and cellular changes and pulmonary structural changes; (c) Contribution to atmospheric discoloration				
Sulfur Dioxide	0.04 ppm, 24-hr avg.> 0.25 ppm, 1-hr. avg. >	0.03 ppm, ann. avg.> 0.14 ppm, 24-hr avg.>	(a) Bronchoconstriction accompanied by symptoms which may include wheezing, shortness of breath and chest tightness, during exercise or physical activity in persons with asthma				
Suspended Particulate Matter (PM10)	$20 \ \mu g/m^3$, annual arithmetic mean > $50 \ \mu g/m^3$, 24-hr average>	$50 \ \mu g/m^3$, annual arithmetic mean > $150 \ \mu g/m^3$, 24-hr avg.>	(a) Excess deaths from short-term exposures and exacerbation of symptoms in sensitive patients with respiratory disease; (b) Excess seasonal declines in pulmonary function, especially in children				
Suspended Particulate Matter (PM2.5)	12 μg/m ³ , annual arithmetic mean>	15 μ g/m ³ , annual arithmetic mean> 35 μ g/m ³ , 24-hour average>	Decreased lung function from exposures and exacerbation of symptoms in sensitive patients with respiratory disease; elderly; children.				
Sulfates	$25 \ \mu g/m^3$, 24-hr avg. >=		 (a) Decrease in ventilatory function; (b) Aggravation of asthmatic symptoms; (c) Aggravation of cardio- pulmonary disease; (d) Vegetation damage; (e) Degradation of visibility; (f) Property damage 				
Lead	$1.5 \ \mu g/m^3$, 30-day avg. >=	1.5 μg/m ³ , calendar quarter>	(a) Increased body burden; (b) Impairment of blood formation and nerve conduction				
Visibility- Reducing Particles	In sufficient amount to give an extinction coefficient >0.23 inverse kilometers (visual range to less than 10 miles) with relative humidity less than 70%, 8- hour average (10am – 6pm PST)		Nephelometry and AISI Tape Sampler; instrumental measurement on days when relative humidity is less than 70 percent				

TABLE 3-1: Federal and State Ambient Air Quality Standards

MONTOPPIC			0.7				1	·				Sumn	· ·				D			<u> </u>		D1 /		
MONITORING													PM 10				PM _{2.5}							
STATIONS					MONOXIDE			DIOXIDE		DIOXIDE														
	Max	Cal	Max	Nat	Cal	3-Yr	Max	Max	Nat/	Max	Ann	Nat/	Max	Ann	Nat/	Ann	Max	Nat	Cal	Max	Nat	3-Yr	Ann	3-Yr
	1-hr	Days	8-hr	Days	Days	Avg	1-hr	8-hr	Cal Davs	24-hr	Avg	Cal Days	24-hr	Avg	Cal Days	Avg	24-hr	Days	Days	24-hr	Days	Avg	Avg	Avg
North Counties			(n	pb)	l			(ppm)			(ppb)			(ppb)	,		(11	γ/m^3)	l		L	(µg /m	3	
Napa	96	1	72	0	2	60	3.5	2.8	0	3.5	(pp0)	0	-	(pp0)		21.9	(με 52	/m) 0	1		<u> </u>	µg/m)	-
San Rafael	90 89	0	58	0	0	50	2.6	1.5	0	2.6	11	0	-	-	-	18.1	52 68	0	1	-	-	-	-	-
Santa Rosa	77	0	58	0	0	47	2.0	1.5	0	2.0	14	0	-	-	-	18.8	90	0	2	- 59.0	-	- 28.7	- 9.2	8.3
Vallejo	80	0	- <u>58</u> - 69	0	0	47 57	3.7	2.9	0	3.7	11	0	- 4	- 1.0	- 0	10.0	90 50	0	0	42.2	1	28.7 35.6	9.2 9.8	8.5 10.2
5	80	0	09	0	0	57	5.7	2.9	0	5.7	12	0	4	1.0	0	19.8	30	0	0	42.2	1	55.0	9.8	10.2
Coast/Central Bay Richmond			_										6	1.6	0									_
San Francisco	53	0	46	0	0	45	2.7	2.1	0	107	- 16	0	6	1.0	0	22.9	61	0	- 3	- 54.3	3	- 30.9	- 9.7	- 9.7
San Pablo	61	0	50	0	0	43	2.7	1.4	0	55	13	0	5	1.5	0	21.3	62	0	2	54.5	5	50.9	9.1	9.1
Eastern District	01	U	50	0	0		2.5	1.7	0	55	15	0	5	1.0	0	21.5	02	0	2	_	_	_	_	_
Bethel Island	116	9	90	1	14	73	1.3	1.0	0	44	8	0	7	2.1	0	19.4	84	0	1	_	<u> </u>	_	_	_
Concord	117	8	92	4	14	74	1.7	1.3	0	47	11	0	7	0.8	0	18.5	81	0	3	62.1	5	35.0	9.3	9.7
Crockett	-	-	-	-	-	-	-	-	-	-	-	-	8	1.8	0	-	-	-	-	-	-	-	-	-
Fairfield	106	3	87	1	8	69	-	-	-	-	-	-	-	-	-	-	-	-	-	-	-	-	-	-
Livermore	127	13	101	5	15	80	3.3	1.8	0	64	14	0	-	-	-	21.8	69	0	3	50.8	3	33.5	9.8	9.7
Martinez	-	-	-	-	-	-	-	-	-	-	-	-	7	1.9	0	-	-	-	-	-	-	-	-	-
Pittsburg	105	3	93	1	10	70	3.3	1.9	0	52	11	0	9	2.4	0	19.9	59	0	2	-	-	-	-	-
South Central Bay																								
Fremont	102	4	74	0	3	60	2.9	1.8	0	63	15	0	-	-	-	20.0	57	0	1	43.9	2	30.3	10.3	9.6
Hayward	101	2	71	0	1	n/a	-	-	-	-	-	-	-	-	-	-	-	-	-	-	-	-	-	-
Redwood City	85	0	63	0	0	53	5.5	2.4	0	69	14	0	-	-	-	19.8	70	0	2	75.3	1	29.4	9.6	9.2
San Leandro	88	0	66	0	0	53	-	-	-	-	-	-	-	-	-	-	-	-	-	-	-	-	-	-
Santa Clara Valley																								
Gilroy	120	4	101	2	8	70	-	-	-	1	-	-	-	1	-	-	1	-	-	-	-	-	-	-
Los Gatos	116	7	87	4	11	73	-	-	-	-	-	-	-	-	-	-	-	-	-	-	-	-	-	-
San Jose Central	118	5	87	1	5	63	4.1	2.9	0	74	18	0	-	-	-	21.0	73	0	2	64.4	6	38.5	10.8	11.4
San Jose, Tully Rd	-	-	-	-	-	-	-	-	-	-	-	-	-	-	-	35.0	106	0	13	30.6	0	-	-	-
San Martin	123	7	105	5	11	76	-	-	-	-	-	-	-	-	-	-	-	-	-	-	-	-	-	-
Sunnyvale	106	3	78	0	1	63	-	-	-	-	-	-	-	-	-	-	-	-	-	-	-	-	-	-
Total Days over Standard		18		12	22				0			0			0			0	15		10			

TABLE 3-2Bay Area Air Pollution Summary – 2006

(ppm) = parts per million, (pphm) = parts per hundred million, (ppb) = parts per billion

All monitoring stations were in compliance with the federal PM10 standards. The California PM10 standards were exceeded on 15 days in 2006, most frequently in San Jose. The Air District exceeded the federal PM2.5 standard on ten days, most frequently in San Jose, in 2006 (see Table 3-2).

3.2.1.2 Non-Criteria Pollutants

Although the primary mandate of the BAAQMD is attaining and maintaining the national and state Ambient Air Quality Standards for criteria pollutants within the BAAQMD jurisdiction, the BAAQMD also has a general responsibility to control, and where possible, reduce public exposure to airborne toxic compounds. The state and federal governments have set health-based ambient air quality standards for criteria pollutants. The air toxics program was established as a separate and complementary program designed to evaluate and reduce adverse health effects resulting from exposure to TACs.

The major elements of the District's air toxics program are outlined below.

- Preconstruction review of new and modified sources for potential health impacts, and the requirement for new/modified sources with non-trivial TAC emissions to use the Best Available Control Technology.
- The Air Toxics Hot Spots Program, designed to identify industrial and commercial facilities that may result in locally elevated ambient concentrations of TACs, to report significant emissions to the affected public, and to reduce unacceptable health risks.
- Control measures designed to reduce emissions from source categories of TACs, including rules originating from the state Toxic Air Contaminant Act and the federal Clean Air Act.
- The TAC emissions inventory, a database that contains information concerning routine and predictable emissions of TACs from permitted stationary sources.
- Ambient monitoring of TAC concentrations at a number of sites throughout the Bay Area.
- The Community Air Risk Evaluation (CARE) Program evaluates and reduces emissions of TACs in high risk communities.

Historically, the BAAQMD has regulated criteria air pollutants using either a technologybased or an emissions-limit approach. The technology-based approach defines specific control technologies that may be installed to reduce pollutant emissions. The emission limit approach establishes an emission limit, and allows industry to use any emission control equipment, as long as the emission requirements are met. The regulation of TACs requires a different regulatory approach as explained in the following subsections.

Air Toxics New Source Review

New and modified source permit applications have been reviewed for air toxics concerns since 1987, in accordance with the Risk Management Policy (RMP) established at the

request of the District's Board of Directors. A large increase in risk screening analyses has occurred in recent years due primarily to the removal of permit exemptions in District regulations for standby engines. Prior to 2000, the District completed screening risk analyses for an average of about 175 permit applications per year. This number increased to 255 in 2000, to 440 in 2001, reached a peak of 602 in 2002, and declined to 430 in 2003. The District has replaced the RMP with Regulation 2, Rule 5: New Source Review of Toxic Air Contaminants, which was adopted by the District Board of Directors on June 15, 2005.

Regulation 2, Rule 5 changed the Air Toxics NSR Program by:

(1) adding a project risk limit for acute health risks (HI = 1.0);

(2) requiring TBACT for chronic non-cancer health risks (at HI > 0.20);

(3) using updated toxicity values and exposure assessment procedures (primarily from OEHHA Air Toxic Hot Spots Program Guidance Manual for Preparation of Health Risk Assessment);

(4) removing "special" project cancer risk limits for perchloroethylene dry cleaners; and

(5) eliminating discretionary risk authority for the Air Pollution Control Officer; all sources are limited to cancer risk of 10 in a million and non-cancer Hazard Index of 1.0.

Air Toxics Hot Spots Program

The Air Toxics Hot Spots (ATHS) Program involves the evaluation of health risks due to routine and predictable TAC emissions from industrial and commercial facilities. The District has established specific public notification measures for various levels of risk identified under the program (Levels 1, 2, and 3). In 1991, the first year of the risk assessment phase of the program, 30 facilities were identified with Level 1 health risks (cancer risk of 10 in a million or greater) that triggered public notification requirements. The number of facilities requiring public notification had steadily decreased over the first decade of the program as industries reduced toxic emissions and refined estimates of risk. There are currently no major facilities in the Bay Area that require public notification under the ATHS Program. In addition to public notification requirements, the ATHS Program requires facilities to reduce their health risks below levels determined by the air district to be significant within a certain timeframe. The District requires mandatory risk reduction measures for those facilities with health risks of Level 2 or greater (cancer risks of 100 in one million or greater). There are currently no facilities in the Bay Area that have risks identified as Level 2 or greater.

Control Measures for Categories of Sources

The California Air Resources Board (CARB) has adopted seventeen Airborne Toxic Control Measures (ATCMs) for stationary sources which the District implements in the Bay Area. More recent ATCMs include residential waste burning (2003), stationary diesel engines (2004), portable diesel engines (2004), thermal metal spraying (2005), and formaldehyde from composite wood products (2007). CARB revised existing ATCMs for chrome plating and chromic acid anodizing operations and perchloroethylene dry cleaners (included a phase-out of perchloroethylene by 2023).

National Emission Standards for Hazardous Air Pollutants (NESHAPs) developed by U.S. EPA in accordance with Title III of the 1990 federal Clean Air Act Amendments have also become an important source of air toxics control measures in California. These rules generally focus on larger "major source" facilities, and require that emissions be reduced using the Maximum Achievable Control Technology (MACT). Under State law, the District must implement and enforce all MACT Standards, or rules that are at least as stringent. U.S. EPA has already adopted a significant number of new MACT Standards. The focus of future NESHAP development under Title III has shifted to rules that apply to smaller "area source" facilities, e.g., EPA revised the Perchloroethylene Dry Cleaning MACT in July 2006.

Air Toxics Emission Inventory

The BAAQMD maintains a database that contains information concerning emissions of TACs from permitted stationary sources in the Bay Area. This inventory, and a similar inventory for mobile and area sources compiled by CARB, is used to plan strategies to reduce public exposure to TACs. The detailed emissions inventory is reported in the BAAQMD, Toxic Air Contaminant Control Program, 2003 Annual Report (BAAQMD, 2007). The 2003 emissions inventory continues to show decreasing emissions of many TACs in the Bay Area. The most dramatic emission reductions in recent years have been for certain chlorinated compounds that are used as solvents including 1,1,1-trichloroethane, perchloroethylene, and trichloroethylene. Additionally, in 2003, there were reductions in other organic TACs such as: toluene, xylene, butyl cellosolve, glycol ethers, and methyl ethyl ketone.

Targeted Control of TACs Under the Community Air Risk Evaluation Program:

In 2004, BAAQMD established the Community Air Risk Evaluation (CARE) program to identify locations with high emissions of toxic air contaminants (TAC) and high exposures of sensitive populations to TAC and to use this information to help establish policies to guide mitigation strategies that obtain the greatest health benefit from TAC emission reductions. For example, BAAQMD will use information derived from the CARE program to develop and implement targeted risk reduction programs, including grant and incentive programs, community outreach efforts, collaboration with other governmental agencies, model ordinances, new regulations for stationary sources and indirect sources, and advocacy for additional legislation.

Ambient Monitoring Network

Table 3-3 (BAAQMD, 2007) contains a summary of average ambient concentrations of TACs measured at monitoring stations in the Bay Area by the District in 2003. Table 3-3 show the calculated cancer risks associated with lifetime exposure to average ambient concentrations of these measured TACs. Of the pollutants for which monitoring data are available, 1,3-butadiene and benzene (which are emitted primarily from motor vehicles) account for slightly over one half of the average calculated cancer risk.

Ambient benzene levels declined dramatically in 1996 with the advent of Phase 2 reformulated gasoline, with significant reductions in ambient 1,3-butadiene levels also occurring. Due largely to these observed reductions in ambient benzene and 1,3-butadiene levels, the calculated network average cancer risk has been significantly reduced in recent years. Based on 2003 ambient monitoring data, the calculated inhalation cancer risk is 143 in one million, which is 53 percent less than the 303 in one million risk that was observed in 1995. These figures do not include the risk resulting from exposure to diesel particulate matter or other compounds not monitored. Although not specifically monitored, recent studies indicate that exposure to diesel particulate matter may contribute significantly to a cancer risk (approximately 500-700 in a million) that is greater than all of the other measured TACs combined. CARB began monitoring for acrylonitrile mid-2003; ambient concentration data will be included for 2004 and in later reports.

Compound	LOD (ppb) ⁽¹⁾	% of Samples < LOD ⁽²⁾	Max. Conc. (ppb) ⁽³⁾	Min. Conc. (ppb) ⁽⁴⁾	Mean Conc. (ppb) ⁽⁵⁾
Acetone	0.30	0	121.4	0.6	6.80
Benzene	0.10	1.78	2.4	0.5	0.401
1,3-butadiene	0.15	75.7	0.89	0.075	0.12
Carbon tetrachloride	0.01	0	0.16	0.09	0.108
Chloroform	0.02	62.5	1.47	0.01	0.024
Ethylbenzene	0.10	44.2	0.90	0.05	0.135
Ethylene dibromide	0.02	100	0.01	0.01	0.01
Ethylene dichloride	0.10	100	0.05	0.05	0.05
Methylene chloride	0.50	82.9	3.40	0.25	0.356
Methyl ethyl ketone	0.20	7.7	5.80	0.1	0.496
Metyl tert-butyl ether	0.30	32.9	4.80	0.15	0.532
Perchloroethylene	0.01	42.4	0.28	0.005	0.026
Toluene	0.10	0.2	6.0	0.05	1.062
1,1,1-Trichloroethane	0.05	72.3	2.47	0.025	0.084
Trichloroethylene	0.05	93.8	0.33	0.025	0.029
Trichlorofluoromethane	0.01	0	.046	0.18	0.266
1,1,2-	0.01	0	1.16	0.06	0.077
trichlorotrifluoroethane					
Vinyl chloride	0.30	100	0.15	0.15	0.15
m/p-xylene	0.10	2.8	3.40	0.05	0.535
o-xylene	0.10	27.9	1.30	0.05	0.186

TABLE 3-3: Summary of 2003 BAAQMD Ambient Air Toxics Monitoring Data

NOTES: Table 4 summarizes the results of the BAAQMD gaseous toxic air contaminant monitoring network for the year 2003. These data represent monitoring results at 19 of the 20 separate sites at which samples were collected. Data from the Fort Cronkhite "clean-air" background site was not included. Data from the Oakland-Davie Stadium site was available from January through March.

- (1) "LOD" is the limit of detection of the analytical method used.
- (2) "% of samples < LOD" is the percent of the total number of air samples collected in 2003 that had pollutant concentrations less than the LOD.
- (3) "Maximum Conc." is the highest daily concentration measured at any of the 19 monitoring sites.
- (4) "Minimum Conc." is the lowest daily concentration measured at any of the 19 monitoring sites.
- (5) "Mean Conc." is the arithmetic average of the air samples collected in 2003 at the 19 monitoring sites. In calculating the mean, samples with concentrations less than the LOD were assumed to be equal to one half the LOD concentration.
- (6) Acrylonitrile data not available for full year and not reported.

3.2.1.3 Greenhouse Gases

Global climate change refers to changes in average climatic conditions on the earth as a whole, including temperature, wind patterns, precipitation and storms. Global warming, a related concept, is the observed increase in average temperature of the earth's surface and atmosphere. Global warming occurs when the amount of heat trapped in the earth's

atmosphere is greater than the amount radiated. Global warming is a natural phenomenon, whereby the sun's heat trapped in the atmosphere maintains a habitable temperature and supports life. The heat is trapped and maintained by the presence of "greenhouse gases" or GHG. The GHG absorb longwave radiant energy reflected by the earth, warming the atmosphere. GHG also radiate longwave radiation both upward to space and back down toward the surface of the earth. The downward part of this longwave radiation absorbed by the atmosphere is known as the "greenhouse effect." Events and activities, such as the industrial revolution and the increased combustion of fossil fuels (e.g., gasoline, diesel, coal, etc.), have heavily contributed to the increase in atmospheric levels of GHG. Consequently, concern over the impacts of global warming relate not to the ability of the atmosphere to hold heat, but to the increase in emissions of GHG as the basis for irreversible change in the climate worldwide. Some studies indicate that the potential effects of global climate change may include rising surface temperatures, loss in snow pack, sea level rise, and more extreme heat days per year. One identified cause of global warming is an increase of GHG in the atmosphere. The six major GHG identified by the Kyoto Protocol are CO₂, methane (CH₄), nitrous oxide (N₂O), sulfur hexafluoride (SF_6) , haloalkanes (HFCs), and perfluorocarbons (PFCs). In addition, black carbon particles entrained in the atmosphere are implicated in global warming.

Each greenhouse gas differs in its ability to absorb heat in the atmosphere. High global warming potential gases such as HFCs, PFCs, and SF6 are the most heat-absorbent. Methane (CH4) traps over 21 times more heat per molecule than carbon dioxide, and nitrous oxide absorbs 310 times more heat per molecule than carbon dioxide. Often, estimates of greenhouse gas emissions are presented in carbon dioxide equivalents (CO2-eq), which weight each gas relative to the global warming potential of carbon dioxide, which has arbitrarily been assigned a value of 1 for comparison purposes. Table 3-4 shows the global warning potentials for different greenhouse gases for 100 year time horizon.

Carbon dioxide, CO2	1
Methane, CH4	21
Nitrous oxide, N2O	310
Hydrofluoro- and Perfluoro-	6,500
carbons, HFC/CFC	
Sulfur hexafluoride, SF6	23,900

 Table 3-4: Global Warming Potentials (GWPs) for Greenhouse Gases

As reported by the CEC, California contributes 1.4 percent of the global and 6.2 percent of the national GHG emissions (CEC, 2004) in spite of 10 percent of the country's population. The GHG inventory for California is presented in Table 3-8 (CARB, 2007). Approximately 80 percent of GHG in California are from fossil fuel combustion and over 70 percent of GHG emissions are carbon dioxide emissions (see Table 3-5).

In response to growing scientific and political concern regarding global climate change, California has recently adopted a series of laws to reduce both the level of GHG in the atmosphere and to reduce emissions of GHG from commercial and private activities within the state. In September 2002, Governor Gray Davis signed Assembly Bill (AB) 1493, requiring the development and adoption of regulations to achieve "the maximum feasible reduction of greenhouse gases" emitted by noncommercial passenger vehicles, light-duty trucks, and other vehicles used primarily for personal transportation in the State. Setting emission standards on automobiles is normally the responsibility of the U.S. EPA. The Federal Clean Air Act, however, allows California to set a state-specific emission standard on automobiles if it first obtains a waiver from the U.S. EPA. On December 19, 2007 the U.S. EPA denied California's request for a waiver. In response, California sued the U.S. EPA claiming that the denial was not based on the scientific data.

In June 2005, Governor Schwarzenegger signed Executive Order S-3-05, which established GHG emissions reduction targets for the state, as well as a process to ensure that the targets are met. As a result of this executive order, the California Climate Action Team (CAT), led by the Secretary of the California State Environmental Protection Agency (CalEPA), was formed. The CAT published its report in March 2006, in which it laid out several recommendations and strategies for reducing GHG emissions and reaching the targets established in the executive order. The greenhouse gas targets are:

- By 2010, reduce to 2000 emission levels;
- By 2020, reduce to 1990 emission levels; and,
- By 2050, reduce to 80 percent below 1990 levels.

Categories Included in the Inventory	1990	2004
ENERGY	386.41	420.91
Fuel Combustion Activities	381.16	416.29
Energy Industries	157.33	166.43
Manufacturing Industries & Construction	24.24	19.45
Transport	150.02	181.95
Other Sectors	48.19	46.29
Non-Specified	1.38	2.16
Fugitive Emissions from Fuels	5.25	4.62
Oil and Natural Gas	2.94	2.54
Other Emissions from Energy Production	2.31	2.07
INDUSTRIAL PROCESSES & PRODUCT USE	18.34	30.78
Mineral Industry	4.85	5.90
Chemical Industry	2.34	1.32
Non-Energy Products from Fuels & Solvent Use	2.29	1.37
Electronics Industry	0.59	0.88
Product Uses as Substitutes for Ozone Depleting Substances	0.04	13.97
Other Product Manufacture & Use Other	3.18	1.60
Other	5.05	5.74
AGRICULTURE, FORESTRY, & OTHER LAND USE	19.11	23.28
Livestock	11.67	13.92
Land	0.19	0.19
Aggregate Sources & Non-CO ₂ Emissions Sources on Land	7.26	9.17
WASTE	9.42	9.44
Solid Waste Disposal	6.26	5.62
Wastewater Treatment & Discharge	3.17	3.82
EMISSION SUMMARY		
Gross California Emissions	433.29	484.4
Sinks and Sequestrations	-6.69	-4.66
Net California Emissions	426.60	479.74

TABLE 3-5: California GHG Emissions and Sinks Summary (Million metric tons, CO₂-equivalent)

Source: CARB, 2007.

In September 2006, Governor Schwarzenegger signed California's Global Warming Solutions Act of 2006 (AB32). AB32 will require CARB to:

- Establish a statewide GHG emissions cap for 2020, based on 1990 emissions, by January 1, 2008;
- Adopt mandatory reporting rules for significant sources of GHG emissions by January 1, 2008;

- Adopt an emissions reduction plan by January 1, 2009, indicating how emissions reductions will be achieved via regulations, market mechanisms, and other actions; and,
- Adopt regulations to achieve the maximum technologically feasible and costeffective reductions of GHG by January 1, 2011.

California Senate Bill 97 (SB97), passed in August 2007, is designed to work in conjunction with CEQA and AB32. SB97 requires the California Office of Planning and Research (OPR) to prepare and develop guidelines for the mitigation of GHG emissions or the effects thereof, including but not limited to, effects associated with transportation and energy consumption. These guidelines must be transmitted to the Resources Agency by July 1, 2009, to be certified and adopted by January 1, 2010. The OPR and the Resources Agency shall periodically update these guidelines to incorporate new information or criteria established by CARB pursuant to AB32. SB97 will apply to any EIR, negative declaration, mitigated negative declaration, or other document required by CEQA, prepared for a limited number of types of projects, which has not been finalized. SB 97 will be automatically repealed January 1, 2010.

The BAAQMD has also initiated a Climate Protection Program. On June 1, 2005 the Air District Board of Directors adopted a resolution establishing a Climate Protection Program and acknowledging the link between climate protection and programs to reduce air pollution in the Bay Area. A central element of the District's climate protection program is the integration of climate protection activities into existing District programs. The District is seeking ways to integrate climate protection into current District functions, including grant programs, CEQA commenting, regulations, inventory development, and outreach. In addition, the District's climate protection program emphasizes collaboration with ongoing climate protection efforts at the local and State level, public education and outreach and technical assistance to cities and counties.

The District has contracted two reports on potential mitigation of greenhouse gas emissions from Bay Area stationary sources. The reports were titled "Opportunities for Further Greenhouse Gas Emission Reductions for the BAAQMD Stationary Sources" and "Greenhouse Gas Mitigation: Landfill Gas and Industrial, Institutional and Commercial Boilers, Steam Generators and Process Heaters." The first gave an overview of the potential areas for regulatory activity to reduce greenhouse gas emissions at Bay Area sources, and the second focused on two of the most promising categories, landfills and boilers.

The Climate Protection Grant Program is another aspect of the District's efforts to reduce greenhouse gas emissions. In 2007, the District awarded \$3 million to fund 53 local projects to reduce the Bay Area's carbon footprint. This \$3 million represents the largest single source of funding available for climate protection projects in the Bay Area. Grants were made to Bay Area local governments and non-profit organizations for implementation of innovative projects to reduce greenhouse gas emissions.

The District has developed a Source Inventory of Bay Area Greenhouse Gas Emissions, published in November, 2006. In it, GHG emissions from various sources are calculated for each applicable GHG, and CO2-eq emissions are determined. The emissions focuses on direct GHG emissions due to human activities including commercial, transportation, domestic, forestry and agriculture activities in the San Francisco Bay region. This Source Inventory does not include indirect emissions, for example, electricity used by an industrial source or residence is not included, although emissions from Bay Area power plants are. Point sources, or sources of emissions that require BAAQMD permits are calculated directly from data submitted to BAAQMD by each facility, but area sources, which are groups of numerous small emission sources that do not require permits but collectively emit significant amounts of air pollutants, have been calculated based on estimated activities and emission factors for various categories. In addition, the emissions from mobile sources, such as cars, trucks, buses, boats, ships trains and aircraft have been calculated based on CARB's EMFAC2002 model or based on estimated fuel used and emissions factors.

The greenhouse gas with the greatest emissions is carbon dioxide (CO2). Carbon dioxide emissions from various activities in the Bay Area represented 89.9 percent of total greenhouse gas emissions in 2002. Carbon dioxide emissions are mainly associated with combustion of carbon-bearing fossil fuels such as gasoline, diesel, and natural gas used in mobile sources and energy-generation-related activities. Other activities that produce CO2 emissions include cement manufacturing, waste combustion, and waste and forest management. Methane (CH4) emissions from various sources represent 4.5 percent of Bay Area's total CO2-eq GHG emissions. Landfills, natural gas distribution systems, agricultural activities, fireplaces and wood stoves, stationary and mobile fuel combustion, and gas and oil production fields categories are the major sources of these emissions. Nitrous oxide (N2O) emissions represent approximately 5 percent of the overall GHG inventory. Municipal wastewater treatment facilities, fuel combustion, and agricultural soil and manure management are the major contributors of nitrous oxide emissions in the Bay Area. Emissions from high global warming potential gases such as HFCs, PFCs and SF6 make up approximately one half percent of the total CO2-eq emissions. Industrial processes such as semiconductor manufacturing and electric power transmission and distribution systems are the major sources of HFCs, PFCs and SF6 emissions in the Bay Area.

Direct GHG emissions by major source categories are shown in Table 3-6. Fossil fuel consumption in the transportation sector was the single largest source of Bay Area's GHG emissions in 2002. The transportation sector alone contributed 50.6 percent of GHG emissions in the Bay Area. Categories included in this sector are on-road motor vehicles, off-highway mobile sources, and aircraft.

Industrial and commercial sources (excluding petroleum refining and power plants, which are reported separately) were the second largest contributors of GHG emissions with 25.7 percent of total emissions. Industrial, commercial, and other sources include emissions from industrial processes such as waste management, cement manufacturing, fuel distribution, agriculture and forest management, and some other small sources.

Domestic sources, the third largest category, includes emissions from domestic combustion, but does not, as stated above, include impacts from electricity use. Domestic combustion includes emissions from residential furnaces, water heaters and cooking. Table 3-6 shows the relative and total contribution of major categories of emissions of GHG in the Bay Area. Based on population and emissions trends, the total amount of GHG emissions in the Bay Area has been estimated to be 95.8 million tons for 2008. Of this total, domestic combustion has been estimated to be 9.9 million tons, a slightly smaller percent of the total, at 10.3%.

Major Category	Percent Contribution	CO2-eq (Million Tons/year)
Transportation	50.6%	43.2
Industrial/Commercial	25.7%	22.0
Power Plants	7.2%	6.1
Oil Refining	5.6%	4.8
Domestic	10.9%	9.3
Total	100%	85.4

Table 3-6: 2002 Greenhouse Gas Emissions by Major Category, BAAQMD

3.2.1.4 Health Effects

Criteria Pollutants

Particulate Matter (PM10 & PM2.5): Of great concern to public health are the particles small enough to be inhaled into the deepest parts of the lung. Respirable particles (particulate matter less than about 10 micrometers in diameter) can accumulate in the respiratory system and aggravate health problems. Exposure to particulate pollution is linked to increased frequency and severity of asthma attacks and even premature death in people with pre-existing cardiac or respiratory disease. Those most sensitive to particulate pollution include infants and children, the elderly, and persons with impaired heart and lung function and immunology systems. Children, the elderly, exercising adults, and those suffering from asthma are especially vulnerable to adverse health effects of PM10 and PM2.5.

A consistent correlation between elevated ambient fine particulate matter (PM10 and PM2.5) levels and an increase in mortality rates, respiratory infections, number and severity of asthma attacks and the number of hospital admissions has been observed in different parts of the United States and various areas around the world. Studies have reported an association between long-term exposure to air pollution dominated by fine particles (PM2.5) and increased mortality, reduction in life-span, and an increased mortality from lung cancer.

Ambient PM is made up of particles that are emitted directly, such as soot and fugitive dust, as well as secondary particles that are formed in the atmosphere from reactions involving precursor pollutants such as oxides of nitrogen, sulfur oxides, volatile organic

compounds, and ammonia. Secondary PM and combustion soot tend to be fine particles (PM 2.5), whereas fugitive dust is mostly coarse particles. Directly-emitted particles come from a variety of sources such as cars, trucks, buses, industrial facilities, power plants, construction sites, tilled fields, unpaved roads, stone crushing, and burning of wood. Other particles are formed indirectly when gases from burning fuels react with sunlight and water vapor. These particles are an indirect product from fuel combustion in motor vehicles, at power plants, and in other industrial processes. Many combustion sources, such as motor vehicles and power plants, both emit PM directly and emit pollutants that form secondary PM.

In addition, particulate matter is responsible for a variety of other detrimental environmental effects, including visibility impairment, atmospheric deposition, aesthetic damages and public nuisances.

Ozone: Ozone (O_3), a colorless gas with a sharp odor, is a highly reactive form of oxygen. High ozone concentrations exist naturally in the stratosphere. Some mixing of stratospheric ozone downward through the troposphere to the earth's surface does occur; however, the extent of ozone transport is limited. At the earth's surface in sites remote from urban areas ozone concentrations are normally very low (0.03-0.05 ppm).

While ozone is beneficial in the stratosphere because it filters out skin cancer-causing ultraviolet radiation, it is a highly reactive oxidant. It is this reactivity which accounts for its damaging effects on materials, plants, and human health at the earth's surface.

The propensity of ozone for reacting with organic materials causes it to be damaging to living cells, and ambient ozone concentrations in the Bay Area are occasionally sufficient to cause health effects. Ozone enters the human body primarily through the respiratory tract and causes respiratory irritation and discomfort, makes breathing more difficult during exercise, and reduces the respiratory system's ability to remove inhaled particles and fight infection. People with respiratory diseases, children, the elderly, and people who exercise heavily are more susceptible to the effects of ozone.

Plants are also sensitive to ozone, at concentrations well below the health-based standards and ozone is responsible for significant crop damage. Ozone is also responsible for damage to forests and other ecosystems.

Volatile Organic Compounds (VOCs): It should be noted that there are no state or national ambient air quality standards for VOCs because they are not classified as criteria pollutants. VOCs are regulated, however, because VOC emissions contribute to the formation of ozone. They are also transformed into organic aerosols in the atmosphere, contributing to higher PM10 and lower visibility levels.

Although health-based standards have not been established for VOCs, health effects can occur from exposures to high concentrations of VOCs because of interference with oxygen uptake. In general, ambient VOC concentrations in the atmosphere are suspected to cause coughing, sneezing, headaches, weakness, laryngitis, and bronchitis, even at low

concentrations. Some hydrocarbon components classified as VOC emissions are thought or known to be hazardous. Benzene, for example, one hydrocarbon component of VOC emissions, is known to be a human carcinogen.

Carbon Monoxide (CO): CO is a colorless, odorless, relatively inert gas. It is a trace constituent in the unpolluted troposphere, and is produced by both natural processes and human activities. In remote areas far from human habitation, carbon monoxide occurs in the atmosphere at an average background concentration of 0.04 ppm, primarily as a result of natural processes such as forest fires and the oxidation of methane. Global atmospheric mixing of CO from urban and industrial sources creates higher background concentrations (up to 0.20 ppm) near urban areas. The major source of CO in urban areas is incomplete combustion of carbon-containing fuels, mainly gasoline. Consequently, CO concentrations are generally highest in the vicinity of major concentrations of vehicular traffic.

CO is a primary pollutant, meaning that it is directly emitted into the air, not formed in the atmosphere by chemical reaction of precursors, as is the case with ozone and other secondary pollutants. Ambient concentrations of CO in the Basin exhibit large spatial and temporal variations, due to variations in the rate at which CO is emitted, and in the meteorological conditions that govern transport and dilution. Unlike ozone, CO tends to reach high concentrations in the fall and winter months. The highest concentrations frequently occur on weekdays at times consistent with rush hour traffic and late night during the coolest, most stable atmospheric portion of the day.

When CO is inhaled in sufficient concentration, it can displace oxygen and bind with the hemoglobin in the blood, reducing the capacity of the blood to carry oxygen. Individuals most at risk from the effects of CO include heart patients, fetuses (unborn babies), smokers, and people who exercise heavily. Normal healthy individuals are affected at higher concentrations, which may cause impairment of manual dexterity, vision, learning ability, and performance of work. The results of studies concerning the combined effects of CO and other pollutants in animals have shown a synergistic effect after exposure to CO and ozone.

Nitrogen Dioxide (NO₂): NO₂ is a reddish-brown gas with a bleach-like odor. Nitric oxide (NO) is a colorless gas, formed from the nitrogen (N₂) and oxygen (O₂) in air under conditions of high temperature and pressure which are generally present during combustion of fuels; NO reacts rapidly with the oxygen in air to form NO₂. NO₂ is responsible for the brownish tinge of polluted air. The two gases, NO and NO₂, are referred to collectively as NO_X. In the presence of sunlight, NO₂ reacts to form nitric oxide and an oxygen atom. The oxygen atom can react further to form ozone, via a complex series of chemical reactions involving hydrocarbons. Nitrogen dioxide may also react to form nitric acid (HNO₃) which reacts further to form nitrates, which are a component of PM10.

 NO_2 is a respiratory irritant and reduces resistance to respiratory infection. Children and people with respiratory disease are most susceptible to its effects.

Sulfur Dioxide (SO₂): SO₂ is a colorless gas with a sharp odor. It reacts in the air to form sulfuric acid (H₂SO₄), which contributes to acid precipitation, and sulfates, which are a component of PM10 and PM2.5. Most of the SO₂ emitted into the atmosphere is produced by the burning of sulfur-containing fuels.

At sufficiently high concentrations, SO_2 affects breathing and the lungs' defenses, and can aggravate respiratory and cardiovascular diseases. Asthmatics and people with chronic lung disease or cardiovascular disease are most sensitive to its effects. SO_2 also causes plant damage, damage to materials, and acidification of lakes and streams.

Non-Criteria Pollutants

Toxic Air Contaminants: Chemicals are considered toxic if exposure to the compound causes adverse effects in a living organism. In order for the chemical to illicit an adverse effect, it must gain entry into the body through either inhalation (respiratory tract), ingestion (gastrointestinal tract), and dermal contact (skin). Most toxic substances do not cause harmful effects at the point of entry. Instead, entry into the body starts the physiological processes of the body to either absorb, distribute, store, transform, and eliminate the chemical. To produce a toxic effect, the chemical or its biotransformation product must reach a sensitive body organ at sufficient high concentration for an extended period of time.

The rates at which toxic compounds are absorbed, metabolized, and eliminated are very critical. If the body eliminates a toxic compound rapidly, it may tolerate an otherwise toxic dose when partitioned into fractional doses. If the body eliminates a toxic compound slowly, a low dose over a long period could result in accumulation of the toxic compound to a critical concentration. Exposure times may range from one day to a person's lifetime. In humans, the following criteria may be used to characterize exposure:

- Acute: 1 day
- Sub-acute: 10 days
- Sub-chronic: 2 weeks to 7 years
- Chronic: 7 years to lifetime

Once the toxic compound reaches the body organ, the toxic compound joins, or binds with a molecule or a group of molecules from a cell of a target organ, called an enzyme. The binding of the toxic compound interferes with the normal beneficial biochemical reactions of the human body or initiate abnormal metabolic reactions, resulting in adverse effect. The effects may be short term effects such as headaches or nausea. They can also be fatal.

The common way of classifying toxic effects from chemical exposure is through two broad categories: carcinogenic effects and non-carcinogenic effects. Carcinogenic compounds induce cancer while non-carcinogenic effects comprise all other effects. Carcinogenic compound can be further divided into genotoxic and non-genotoxic compounds. Genotoxic carcinogens initiate and progress mutations necessary for the development of human cancer while non-genotoxic carcinogens speed up development of malignancy through immunosuppression. For non-carcinogenic compounds, human may exhibit developmental and reproduction effects from exposure to the compound such that actual impact is unknown until the latter stages of life.

Toxicity studies with laboratory animal or epidemiological studies of human populations provide the data used to develop toxicity criteria which determines the relationship between the exposure of the chemical compound to the nature and magnitude of the adverse health effects. For carcinogenic effects, numerical estimates of cancer potency, defined as cancer slope factor, determine the cancer risk due to constant lifetime exposure. Carcinogenic slope factors assume no threshold for effects such that exposure to any level of concentration is likely to produce a carcinogenic effect.

For non-carcinogens, reference dose is used as a health threshold. The reference dose is an estimate of a daily exposure to the human population including sensitive subgroups that is likely to be without an appreciable risk of deleterious effects during a lifetime of exposure.

Greenhouse Gases

Greenhouse gases do not have human health impacts like criteria or toxic pollutants. Rather, it is the increased accumulation of GHG in the atmosphere that may result in global climate change. Due to the complexity of conditions and interactions affecting global climate change, it is not possible to predict the implications on human health. The effects of global warming due to an increase in GHG in the atmosphere may lead to higher maximum temperatures, more hot days and heat waves, resulting in an increase in deaths and serious illness among older age groups and urban poor, increased risk of disease epidemics, increased stress in livestock and wildlife and increased risk of crop damage; more intense precipitation events resulting in increased soil erosion, flooding, landslide, mudslide and avalanche danger; and increased summertime drying resulting in decreased water quality and quantity, increased risk of foundation damage due to ground shrinkage and increased forest fires among other potential direct and indirect impacts to human health.

3.2.1.5 Current Emission Sources

The two broad categories of emission sources include stationary and mobile sources.

Stationary Sources

Stationary sources can be further divided between point and area sources.

Point Sources: Point sources are those that are identified on an individual facility or source basis, such as refineries and manufacturing plants. BAAQMD maintains a computer data bank with detailed information on operations and emissions characteristics

for nearly 4,000 facilities, with roughly 20,000 different sources, throughout the Bay Area. Parameters that affect the quantities of emissions are updated regularly.

Area Sources: Area sources are stationary sources that are individually very small, but that collectively make a large contribution to the inventory. Many area sources do not require permits from the BAAQMD, such as residential heating, and the wide range of consumer products such as paints, solvents, and cleaners. Some facilities considered to be area sources do require permits from the BAAQMD, such as gas stations and dry cleaners. Emissions estimates for area sources may be based on the BAAQMD data bank, calculated by CARB using statewide data, or calculated based on surrogate variables. Wood stoves are considered area sources.

Mobile Sources

Mobile sources include on-road motor vehicles such as automobiles, trucks, and buses, as well as off-road sources such as construction equipment, boats, trains, and aircraft. Estimates of on-road motor vehicle emissions include consideration of the fleet mix (vehicle type, model year, and accumulated mileage), miles traveled, ambient temperatures, vehicle speeds, and vehicle emission factors, as developed from comprehensive CARB testing programs. The BAAQMD also receives vehicle registration data from the Department of Motor Vehicles. Some of these variables change from year to year, and the projections are based upon expected changes. Emissions from off-road mobile sources are calculated using various emission factors and methodologies provided by CARB and U.S. EPA.

3.2.1.6 Emissions From Wood Burning Devices

Wood-burning devices generate particulate matter. Combustion of wood also creates carbon dioxide, water vapor, carbon monoxide and volatile organic compounds, including toxic compounds. Partial or incomplete combustion, or burning wood that is not seasoned and dry, or burning garbage or other materials generates more particulate matter, carbon monoxide, and increases toxic compounds.

Residential wood combustion is an important contributor to ambient fine particle levels in the United States. District staff has identified wood smoke as the single greatest contributor on wintertime peak days (33 percent) to PM2.5 in the Bay Area, as shown in Figure 3.1.

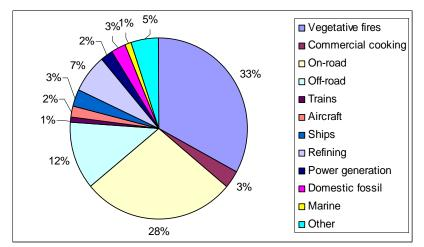


FIGURE 3-1: PM2.5 Concentration on Peak Days by Constituent in the Bay Area.

Note: Smoke from residential wood burning constitutes nearly all of the vegetative fires category during peak periods. The other major contributors, agricultural and wildland management burns, are prohibited under District Regulation 5 during "no-burn" days, when peak concentrations occur.

Other studies find results and trends that support emission inventory estimates derived from the BAAQMD data. The California Air Resources Board (CARB) found (Magliano, 1999) that residential wood combustion makes up 20 percent to 35 percent of wintertime particulate matter.

To estimate the amount of particulate matter coming from wood-burning devices, including fireplaces, District staff used data from survey sample results from Bay Area residents. These results were then correlated with projected demographic trends from the Association of Bay Area Governments (ABAG), which were based on U.S. Census data, and used to arrive at the estimated number of devices. These data, along with an annual through-put (fuel load), also derived from survey results, and an emission factor were then used to generate a particulate matter 10 microns and below in diameter (PM10) estimate for each county in the Bay Area. These data are summarized in Table 3-7 in tons per day (tpd) and tons per year (tpy), for both PM10 and PM2.5.

County	Wood Stove PM ₁₀ (tpd)	Fireplace PM ₁₀ (tpd)	Wood Stove PM _{2.5} (tpd)	Fireplace PM _{2.5} (tpd)
Alameda	0.03	2.28	0.03	2.19
Contra Costa	0.76	4.32	0.73	4.15
Marin	1.03	0.37	0.99	0.36
Napa	0.33	0.41	0.32	0.39
San Francisco	0.03	0.28	0.03	0.27
San Mateo	0.38	0.70	0.36	0.67
Santa Clara	0.65	3.11	0.62	2.99
Solano	0.05	0.89	0.05	0.85
Sonoma	1.27	1.43	1.22	1.37
Total Emissions (tons per day)	4.54	13.80	4.36	13.25
Total Emissions (tons per year)	1657	5037	1591	4836

TABLE 3-7: Summary of PM Emissions from Wood-Burning Devices by County

Because the category of PM10 also includes PM2.5, a large portion of PM10 particles are also PM2.5 particles. Therefore, the majority of particulate matter from wood smoke are fine particles which are of the greatest concern to public health.

Wood smoke emissions also has been found to contain numerous non-criteria pollutants, including toxic and carcinogenic air contaminants. These include formaldehyde and other aldehydes, chlorinated dioxins, and polyaromatic hydrocarbons (PAH). Among the PAH compounds present are pyrene, benzo(a)pyrene, benzo(e)pyrene, anthracene, fluoranthene, benzo(a)anthracene, benzofluoranthenes, and crysene.

Wood stoves emit greenhouse gases, including carbon dioxide and methane.

3.2.2 SIGNIFICANCE CRITERIA

3.2.2.1 Criteria Air Pollutants

The BAAQMD complies with the provisions of CEQA when they approve an individual project as lead agency or when they approve a regional project such as adoption of a rule or an air quality planning document. BAAQMD has established significance criteria, as discussed below. To determine whether or not air quality impacts from the proposed project are significant, impacts will be evaluated and compared to the significance criteria in Table 3-8. If impacts equal or exceed any of the following criteria, they will be considered significant.

Criteria air pollutants have a regional impact, meaning that the emissions have the potential to degrade the air quality in the Bay Area as a whole. The thresholds for ROG and NOx are equivalent to the BAAQMD offset requirement threshold (15 tons per year)

for stationary sources (Regulation 2-2-302). The threshold for PM10 is based on the BAAQMD's definition of a major modification to a major facility (Regulation 2-2-221). The carbon monoxide threshold is based on the potential of a project to exceed the state ambient air quality standard for CO, 9.0 ppm averaged over eight hours, or 20 ppm averaged over one hour.

Significance Thresholds for Regional Impacts		
Pollutant	Significance Threshold	
ROG	15 tons/yr; 80 lbs/day; 36 kg/day	
NOx	15 tons/yr; 80 lbs/day; 36 kg/day	
PM10	15 tons/yr; 80 lbs/day; 36 kg/day	
СО	550 lbs/day	

3.2.2.2 Non-Criteria Pollutants

Significance criteria for toxic air contaminants (TACs) are evaluated on a localized basis. The impacts of an increase in toxic air contaminants, unlike regional pollutants, may not be significant on a regional basis, but may be significant in their effect on populations located nearby the source. For this reason, significance criteria are based on the District's Risk Management Policy. Table 3.9 shows the significance thresholds for toxic air contaminants.

 Table 3-9: Toxic Significance Thresholds for Project Operations

Significance Thresholds for Localized Impacts		
Pollutant	Significance Threshold	
Toxic Air Contaminants (TACs)Maximum Exposed Individual (MEI) Cancer Risk ≥ 10 in 1 million Hazard Index > 1.0 at the MEI		
(11105)	$\frac{1}{102}$ and $\frac{1}{2}$ 1.0 at the WILL	

3.2.2.3 Greenhouse Gases

The analysis of GHG is a much different analysis than the analysis of criteria pollutants. For criteria pollutants, significance thresholds are based on daily emissions because attainment or non-attainment is based on daily exceedances of applicable ambient air quality standards. Further, several ambient air quality standards are based on relatively short-term exposure effects on human health, e.g., one-hour and eight-hour. For non-criteria pollutants like toxic air contaminants, significance thresholds are based on risk to nearby receptors. The effects of GHG, however, are much longer term, affecting global climate over a relatively long time frame. In addition, GHG do not have health effects like criteria pollutants or toxic air contaminants. It is the increased accumulation of GHG in the atmosphere that may result in global climate change. Due to the complexity of conditions and interactions affecting global climate change, it is not possible to predict the specific impact, if any, attributable to GHG emissions associated with a single project.

While direct GHG emissions can, in some cases, be calculated, the emissions cannot be precisely correlated with specific impacts based on currently available science. Climate change is a global phenomenon, making it difficult to develop the scientific tools and policy needed to select a CEQA significance threshold for climate change or GHG emissions on a regional or local level. As there are currently no emission significance thresholds to assess GHG emission effects on climate change, neither the BAAQMD nor any other California lead agency currently has a "significance threshold" to determine whether a new rule or project will have a significant impact on global warming or climate change. In the absence of regulatory guidance, and before the resolution of various legal challenges related to global climate change analysis and the selection of significance thresholds, a significance determination will be made on a case-by-case basis.

3.2.3 ENVIRONMENTAL IMPACTS

3.2.3.1 Criteria Air Pollutants

The overall objective of the proposed project is to reduce PM10 and PM2.5 emissions from wood burning devices. Rule 6-3 would reduce emissions of criteria pollutants by prohibiting wood-burning devices in new construction unless they were EPA Phase II certified equipment or pellet stoves, restricting the sale or transfer of new or used wood burning devices to EPA Phase II certified equipment or pellet stoves, prohibiting the use of wood-burning devices during curtailment periods, and restricting materials burned in wood burning appliances.

To estimate the amount of PM coming from wood-burning devices, including fireplaces, Air District staff used data from survey sample results from Bay Area residents. These results were then correlated with projected demographic trends from the Association of Bay Area Governments (ABAG), which were based on U.S. Census data, and used to arrive at the estimated number of devices. These data, along with an annual through-put (fuel load), also derived from survey results, and an emission factor for each device were then used to generate an estimate for PM10 and PM2.5 in the Bay Area.

The remaining operational criteria pollutants, VOC, NOx, SOx and CO were estimated to demonstrate that, in addition to particulate matter, Rule 6-3 would reduce VOC, NOx, SOx and CO emissions. Table 3-10 illustrates the results.

	PM2.5	VOC	NOx	SOx	СО
Wood Smoke Emissions	810	1300	200	19	6200
Emissions from Natural gas usage	1	1	10	0.1	4
Net Emission Reductions	810	1300	190	19	6200

Table 3-10: Emission Reductions due to Curtailment, tons per year

3.2.3.2 Non-Criteria Pollutants

The project, proposed Rule 6-3, will reduce the emissions of toxic air contaminants. The proposed rule allows sale, transfer or installation of only EPA Phase II certified devices, these combust the unburned products of wood smoke, which include many TACs, in a more efficient manner than non-certified devices. Wood stoves or wood-burning fireplaces would be banned in newly constructed housing. Natural gas is a cleaner burning fuel than wood; therefore the installation or replacement of pre-EPA approved devices with natural gas appliances would reduce toxic emissions and prevent an increase in wood smoke emissions from new developments. Finally, the rule would prohibit wood burning on nights when the amount of particulate matter in ambient air would exceed 35 micrograms per cubic meter. This would reduce exposure of individuals to TACs associated with wood smoke. Rule 6-3 is expected to provide beneficial impacts on toxic air contaminants and related beneficial health impacts.

3.2.3.3 Greenhouse Gases

In general, GHG do not have human health effects like criteria pollutants. Rather, it is the increased accumulation of GHG in the earth's atmosphere that may result in global climate change. Due to the complexity of conditions and interactions affecting global climate change, it is not possible to predict the specific impact, if any, attributable to GHG emissions associated with a single project. Proposed Regulation 6, Rule 3 includes a provision that would prohibit burning on a night when the concentration of particulate matter in ambient air was predicted to exceed $35 \,\mu$ g/meter³. To the extent that wood burning is used for heating, this could require the use of heat from other sources such as natural gas heaters on these curtailment nights. The NOP/IS suggested that the burning of fossil fuels such as natural gas rather than wood may increase greenhouse gas emissions. As explained below, there is some uncertainty about the GHG impacts of prohibiting wood burning on curtailment nights, but the most sophisticated life-cycle analyses of GHG emissions suggest that burning natural gas in relatively efficient furnaces produces lower GHG emissions than burning wood that has not been sustainably harvested.

Any analysis of GHG impacts must address a number of uncertainties and must rely on a variety of assumptions. For example, analysis of the use of wood as a fuel occasionally relies upon an assumption that wood burning is "carbon neutral," meaning that as trees are harvested for fuel, replacement trees sequester an equivalent amount of carbon dioxide so that, when measured over a period of time, there is no net increase in atmospheric carbon dioxide. However, more recent analyses of biofuels such as ethanol have suggested that the GHG emissions associated with their production and use may exceed GHG emissions from production and use of conventional fossil fuels when all

sources of GHG emissions – from land practices, to harvest, to transportation, to combustion – are included in the accounting.¹

The primary determining factor in the GHG analysis for Rule 6-3 is whether burning wood is "carbon neutral," and, if not, whether burning wood in fireplaces and woodstoves produces lower GHG emissions than burning natural gas in furnaces. As a reference point, the District calculated a worst case scenario of the annual CO_2 increase from switching from wood to natural gas if wood burning is assumed to be completely carbon neutral. Assuming 100% compliance with the rule, and assuming that everyone who switches to natural gas on a "no burn" night would not otherwise use natural gas for heat, the result would be a 31,900 metric ton annual increase in CO_2 . This figure would obviously be lower to the extent that there is less than 100% compliance or that a percentage of households were burning wood for ambiance and not for heat (the latter being a likely scenario for a large percentage of households).

Also for reference, the District compared this total carbon neutrality figure to the overall GHG inventory for the Bay Area and for the State. 31,900 metric tons is .03 % of the Bay Area total GHG inventory, and .007% of the total State GHG inventory. These percentages give some idea of the significance of a worst case GHG increase from 6-3 if carbon neutrality is assumed.

Although these figures may be useful reference points, available information indicates the carbon neutrality assumption is not valid for wood burning in the Bay Area. Since a switch from wood to natural gas on Rule 6-3 no-burn nights would increase GHG emissions only to the extent that either, (1) burning wood is carbon neutral (since burning natural gas is clearly not carbon neutral) or, (2) burning wood produces lower GHG emissions than burning natural gas, taking into account efficiency and other factors, and since neither is the case, it can safely be predicted that GHG emissions will not increase as a result of 6-3. In reaching this conclusion, the District reviewed available scientific literature and applied the most credible conclusions therein to information about the Bay Area obtained through published studies and data from a District-conducted survey.

In the winter of 2005 – 2006, a survey was conducted by a contractor to BAAQMD to estimate the amount and frequency of wood burning on winter nights in the Bay Area. The survey found that 4.5% of Bay Area households used (not just owned) wood stoves, and that 35.9% used fireplaces. Over the survey time period, conducted on days after cold winter evenings on which wood burning devices were used, the survey found that 45.3% of households that used wood stoves burned on the previous evening, and that 14.0% of fireplace users burned the previous evening. The survey also estimated a total number of logs burned, and found that, during the survey period, 319,115 logs were burned per day in fireplaces and 174,281 logs were burned per day in wood stoves.

¹ Fargione et al., "Land Clearing and the Biofuel Carbon Debt" *Science* 319, 1235 (2008); Searchinger et al., "Use of U.S. Croplands for Biofuels Increases Greenhouse Gas Emissions Through Emissions from Land Use Change" *Science* 319, 1238 (2008).

A limited number of studies address the GHG impacts of wood combustion. In general, earlier papers suggest that wood burning may be carbon neutral, while more recent papers qualify that assessment and either limit the CO_2 "credit" from sequestration by replacement trees or limit the circumstances under which wood combustion can be said to have GHG benefits over other fuels.

In a 1998 paper prepared for a U.S. EPA/Air and Waste Management Association conference, personnel from the Hearth Products Association, EPA, and OMNI-Test Laboratories, Inc., which tests appliances for the hearth products industry, summarized air quality impacts of various residential space heating options.² In reviewing GHG impacts, the authors state that "a reasonable estimate of the steady state condition produced by standard wood harvesting techniques is that 40% of the carbon produced by RWC is in the form of fixed carbon." By this, the authors meant that calculated CO_2 emissions for RWC (residential wood combustion) should be reduced by 40%, because young trees replace harvested trees and sequester an amount of carbon equal to 40% of the carbon emitted from burning the harvested wood. For their 40% figure, the authors cite a 1990 paper in Science³ and a 1993 AWMA paper⁴. The 1990 Science paper concludes that conversion of old-growth forests to young fast-growing forests will not decrease atmospheric carbon dioxide because timber harvest reduces on-site carbon storage and does not approach old-growth storage capacity for at least 200 years. The 1993 AWMA paper states that wood burning for residential heating causes no net increase in atmospheric carbon dioxide if wood is sustainably harvested from properlymanaged forests.

A much more sophisticated study prepared in 2003 for the Australian Greenhouse Office and Environment Australia concludes that burning wood for residential heating reduces GHG emissions relative to natural gas, but only under the scenarios examined in the study, which all involved sustainable firewood production systems. The three production systems were (1) collecting dead and fallen wood from remnant woodlands, (2) harvesting in a sustainably-managed native forest, and (3) harvesting in a new plantation planted on former agricultural land. No scenario involved production of wood through land clearing activities. Most importantly for present purposes, the study included a sensitivity analysis showing that, for wood collected from remnant woodlands, burning wood in an open fireplace has higher GHG emissions than burning natural gas. Specifically, the study concluded that burning wood from remnant woodlands in an open fireplace produces emissions of 0.70 kg CO_2/kW -hr, which is more than double the

² Houck, Crouch, Keithley, McCrillis, and Tiegs; Air Emissions from Residential Heating: The Wood Heating Option Put Into Environmental Perspective; The Proceedings of a US EPA and Air and Waste Management Association Conference: Emission Inventory: Living in a Global Environment,; v1, 373-384; 1998.

³ M.E. Harmon, W.K. Ferrell, and J.E.Franklin, "Effects on Carbon Storage of Conversion of Old-Growth Forests to Young Forests," Science 247, 699 (1990).

⁴ J.F. Gulland, O.Q. Hendrickson, "Residential Wood Heating: the Forests, the Atmosphere, and the Public Consciousness" Paper 93-RP-136.02 presented at the 86th Annual Meeting of the Air and Waste Management Association (1993).

emissions from producing heat from natural gas, for which emissions are 0.31 kg CO_2 /kW-hr.

Based on dealer advertising, the primary firewood sold in the San Francisco Bay Area is oak. Oak is both the most prevalent source of firewood and also the most desirable, due to burn qualities. Bay Area dealers often advertise tree service companies as the primary source of the wood. Oak has been harvested in significant quantities from California's remnant woodlands beginning with the advent of ranching in California. Oak woodlands have been reduced by about half since the 1800's.⁵ From 1945 to 1973, most of the loss came from land clearing to support livestock production.⁶ Since 1973, woodland loss is attributable to urban growth, firewood harvesting, range clearing, and conversion to intensive agriculture.⁷ Between 1945 and 1985, oaks were cleared from 480,000 hectares in California.⁸ A more recent threat to the oak woodlands has been the conversion of native habitat to vineyards.⁹ This is occurring throughout Northern California on the periphery of the San Francisco Bay Area and in the foothills to the east of the Central Valley. In addition, the loss of oaks through Sudden Oak Death is primarily occurring in the San Francisco Bay Area, as fourteen counties are affected, including all nine Bay Area counties.¹⁰

Based on the Australian study discussed above and the available information about firewood used in the Bay Area, the imposition of no-burn requirements in the Bay Area is not expected to result in an increase in GHG emissions. Bay Area survey data shows that approximately two-thirds of the wood burned in the Bay Area is burned in fireplaces. According to the Australian study, GHG emissions from fireplace burning of wood gathered sustainably from remnant woodlands are more than double the GHG emissions from burning natural gas. Because oak firewood used in the San Francisco Bay Area comes largely from land clearing activities, GHG emissions from the remnant woodland production system analyzed in the Australian study. This result should not be surprising because when a tree is harvested and not replaced, carbon dioxide is generated by burning the wood and, at the same time, an ongoing means of sequestering carbon is removed.

If no assumptions are made regarding carbon sequestration by trees, and wood and natural gas are compared purely on the basis of carbon dioxide produced per unit of heat

⁵ Standiford et al., "The Bioeconomics of Mediterranean Oak Woodlands: Issues in Conservation Policy" Paper presented at the XII World Forestry Congress, Québec City, Canada (2003).

⁶ Ibid.

⁷ Ibid.

⁸ C. Bolsinger, "The Hardwoods of California's Timberlands, Woodlands, and Savannas. U.S. Forest Service Resource Bulletin PNW-RB-148 (1988).

⁹ A.M. Merenlender, C.N. Brooks, G.A. Giusti "Policy Analysis Related to the Conversion of Native Habitat to Vineyard: Sonoma County's Vineyard Erosion and Sediment Control Ordinance as a Case Study" (2000) Available from the University of California Integrated Hardwood Range Management Program at <u>http://danr.ucop.edu/ihrmp/policy_paper.pdf</u>.

¹⁰ California Oak Mortality Task Force, Map: "Distribution of Sudden Oak Death as of February 14, 2008" (2008) Available from http://www.suddenoakdeath.org/html/maps.html.

energy delivered, burning natural gas on no-burn nights would produce lower GHG emissions than burning wood. Using the survey data, Table 3-11, below, compares the GHG emissions from wood-burning devices to the GHG emission that would be produced if the same amount of heat was produced by burning natural gas, as would be required on no burn nights. GHG emissions are reduced by a total of over 100,000 metric tons per year.

Heat Value of Fuel, per curtailment day	GHG emissions; metric tons/yr
Wood; fireplaces, 2137.4 MM Btu useful heat	78,065
Wood; mfg. logs, 153.2 MM Btu useful heat	11,212
Wood, stoves, 8564.2 MM Btu useful heat	40,933
Wood; total, 3145 MM Btu useful heat input	130,210
Natural Gas; 3145 MM Btu useful heat input	29,419
Difference	(100,791)

Table 3-11:	GHG Emissions Direct Comparison, Wood Heat
	Replaced by Natural Gas Heat

Assumptions

- Efficiencies. This analysis uses a 10% heating efficiency factor for fireplaces, a 70% heating efficiency factor for wood stoves, and an 80% heating efficiency factor for a natural gas heater.
- Combustion efficiency. For these GHG emissions calculations, it is assumed that CO₂ emissions are the only GHG emissions from each type of combustion device.
- Number of no burn nights. Over the past five years, the average number of no burn nights was 17.1.
- Type of wood burned. The emissions estimates replace the Btu value of wood with natural gas combusted to get an equivalent Btu value. The Btu values used are based on the Btu value of red oak.

Even if one were to assume that emissions from wood burning should be reduced by 40% to account for carbon sequestration by trees, despite the lack of evidence to support such an assumption for the Bay Area, GHG emissions from burning wood would still be significantly higher than GHG emissions from burning natural gas to generate the same heat.

3.2.4 MITIGATION MEASURES

No significant adverse air quality impacts are anticipated from adoption of proposed Regulation 6, Rule 3: Wood-Burning Devices. No mitigation measures are required.

3.2.5 CUMULATIVE AIR QUALITY IMPACTS

The project, proposed Regulation 6, Rule 3: Wood-Burning Devices, does not have air quality impacts that are individually less than significant, but cumulatively significant. Adoption of the proposed rule will reduce emissions of particulate matter and other criteria air pollutants, toxic air contaminants and greenhouse gases.

3.2.6 CUMULATIVE MITIGATION MEASURES

No cumulatively significant adverse air quality impacts are anticipated from adoption of proposed Regulation 6, Rule 3: Wood-Burning Devices. No mitigation measures are required.

3.3 CONCLUSION

The project, proposed Regulation 6, Rule 3: Wood-Burning Devices, will have considerable environmental benefits. These include a reduction of peak concentrations of PM2.5, as well as a reduction in ozone forming volatile organic compounds, oxides of nitrogen, carbon monoxide, sulfur dioxide, and non-criteria pollutants, including toxic and carcinogenic compounds. Based on this analysis, an increase in greenhouse gas emissions is not anticipated.

CHAPTER 4

ALTERNATIVES

Discussion

4.0 ALTERNATIVES

4.1 DISCUSSION

An EIR is required to describe a reasonable range of feasible alternatives to the proposed project that could feasibly attain most of the basic project objectives and would avoid or substantially lessen any of the significant environmental impacts of the proposed project (CEQA Guidelines §15126.6(a)). As discussed in Chapter 3 of this EIR and the Initial Study (see Appendix A), the proposed new rule is not expected to result in significant impacts to any environmental resources including aesthetics, agricultural resources, air quality, biological resources, cultural resources, geology and soils, hazards and hazardous materials, hydrology and water quality, land use and planning, mineral resources, noise, population and housing, public services, recreation, transportation and traffic, and utilities service systems. Because no significant impacts have been identified for the proposed project, alternatives under CEQA Guidelines §15126.6 has been satisfied because no significant adverse impacts were identified for the proposed project. No further discussion of alternatives is required for this EIR.

CHAPTER 5

OTHER CEQA TOPICS

Relationship Between Short-Term and Long-Term Productivity Significant Irreversible Environmental Changes Growth-Inducing Impacts

5.0 OTHER CEQA TOPICS

5.1 RELATIONSHIP BETWEEN SHORT-TERM AND LONG-TERM PRODUCTIVITY

An important consideration when analyzing the effects of a proposed project is whether it will result in short-term environmental benefits to the detriment of achieving long-term goals or maximizing productivity of these resources. Implementing Rule 6-3 is not expected to achieve short-term goals at the expense of long-term environmental productivity or goal achievement. The purpose of the proposed rule is to reduce emissions of particulate matter and visible emissions, particularly on winter nights when particulate matter concentrations could exceed the national health-based air quality standard for fine particulate matter with a diameter less than 2.5 microns. The proposed rule is expected to control air pollution from wood-burning stoves, fireplaces, and heaters, including wood pellet stoves. By reducing particulate matter and visible emissions, human exposure to air pollutants would also be reduced, providing long-term health benefits.

Implementing Rule 6-3 would not narrow the range of beneficial uses of the environment. Of the potential environmental impacts discussed in Chapter 3, no significant impacts to any environmental resource are expected. The beneficial air quality and health impacts associated with implementation of Rule 6-3 are expected to far outweigh any potential increase in CO₂ emissions. Existing programs are expected to provide long-term CO₂ emission decreases. Because no short-term environmental benefits are expected at the expense of long-term environmental goals being achieved, there is no justification for delaying the proposed action. The proposed project should be implemented now in order to meet the requirements of Senate Bill 656 (SB 656, Sher), adopted in 2003, as the District was required to develop a Particulate Matter Implementation Schedule in order to make progress toward attaining state and federal particulate matter standards. The District's wood burning program was identified in the District's Particulate Matter Implementation Schedule as one of the measures for enhancement and amendment. Rule 6-3 responds to that commitment. No short-term benefits at the expense of long-term impacts have been identified. In fact, the proposed project is expected to result in longterm emission reductions and long-term public health benefits.

5.2 SIGNIFICANT IRREVERSIBLE ENVIRONMENTAL CHANGES

CEQA requires an EIR to discuss significant irreversible environmental changes which would result from a proposed action should it be implemented. Irreversible changes include a large commitment of nonrenewable resources, committing future generations to specific uses of the environment (e.g., converting undeveloped land to urban uses), or enduring environmental damage due to an accident.

Implementation of the proposed rule is not expected to result in significant irreversible adverse environmental changes. Of the potential environmental impacts discussed in Chapter 3, no significant impacts to any environmental resource are expected. Air quality impacts are expected to be less than significant as implementation of proposed rule will result in overall emission reductions of PM10 and PM2.5. The rules would also result in a decrease in other criteria pollutants, toxic air contaminants and greenhouse gases.

Proposed Rule 6-3 is expected to result in long-term benefits associated with improved air quality even though the use of natural gas in the Bay Area is expected to increase. The project would result in reduced emissions of all pollutants, thereby improving air quality and related public health.

5.3 GROWTH-INDUCING IMPACTS

A growth-inducing impact is defined as the "ways in which the proposed project could foster economic or population growth, or the construction of additional housing, either directly or indirectly, in the surrounding environment." Growth-inducing impacts can generally be characterized in three ways. In the first instance, a project is located in an isolated area and brings with it sufficient urban infrastructure to result in development pressure being placed on the intervening and surrounding land. This type of induced growth leads to conversion of adjacent acreage to higher intensity uses because the adjacent land becomes more conducive to development and, therefore, more valuable because of the availability of the extended infrastructure.

A second type of growth-inducing impact is produced when a large project, relative to the surrounding community or area, affects the surrounding community by facilitating and indirectly promoting further community growth. The additional growth is not necessarily adjacent to the site or of the same land use type as the project itself. A project of sufficient magnitude can initiate a growth cycle in the community that could alter a community's size and character significantly.

A third and more subtle type of growth-inducing impact occurs when a new type of development is allowed in an area, which then subsequently establishes a precedent for additional development of a similar character (e.g., a new university is developed which leads to additional educational facilities, research facilities and companies, housing, commercial centers, etc.)

None of the above scenarios characterize the project in question. Rule 6-3 will control emissions from wood-burning devices and no new development would be required as part of the proposed new rule. The proposed project is part of the Particulate Matter Implementation Schedule developed by the District to comply with SB656 to accommodate making progress toward attainment of state and federal particulate matter standards. The proposed project would not change jurisdictional authority or responsibility concerning land use or property issues (Section 40716 of the California Health and Safety Code) and, therefore, is not considered to be growth-inducing.

CHAPTER 6

REFERENCES

6.0 REFERENCES

- BAAQMD, 1998. BAAQMD CEQA Guidelines: Assessing the Air Quality Impacts of Projects and Plans, Revised December 1999.
- BAAQMD, 2005. 2005 Ozone Strategy.
- BAAQMD, 2005, Staff Report, Particulate Matter Implementation Schedule, November, 2005.
- BAAQMD, 2007. Toxic Air Contaminant Control Program Annual Report 2003 Volume I. August 2007.
- BAAQMD, 2007. Workshop Report, Wood Smoke Reduction Program, Proposed Regulation 6, Rule 3 to Control Particulate Matter and Visible Emissions from Wood-burning Devices. November 2007.
- BAAQMD, 2008. Sources of Fine Particles, Technical Report, April, 2008.
- Bolsinger, "The Hardwoods of California's Timberlands, Woodlands, and Savannas," US Forest Service Resource Bulletin PNW-RB-148, 1988.
- California Air Pollution Control Officer's Association, 2008. CEQA and Climate Change, January 2008.
- California Air Resources Board (CARB), 2007a. Initial Statement of Reasons for Rulemaking, Proposed Regulation for Mandatory Reporting of Greenhouse Gas Emissions Pursuant to the California Global Warming Solutions Act of 2006 (Assembly Bill 32). Planning and Technical Support Division Emission Inventory Branch, October 19, 2007
- California Oak Mortality Task Force, Map: "Distribution of Sudden Oak Death as of February, 2008", 2008; http://www.suddenoakdeath.org/html/maps.html.
- CARB, 2007. Draft California Greenhouse Inventory by IPCC Category, August 2007. http://www.arb.ca.gov/cc/ccei/inventory/tables/rpt_inventory_ipcc_sum_2007-11-19.pdf
- CARB, 2008. 2007 California Almanac of Emissions and Air Quality, CARB, 2008.
- Fargione, et al., "Land Clearing and the Biofuel Carbon Debt" Science 319, 1235, 2008,
- Gulland and Hendrickson, "Residential Wood Heating: the Forests, the Atmosphere, and the Public Consciousness" paper 93-RP-136.02 presented at the 86th Annual Meeting of the Air And Waste Management Association, 1993

- Harmon, Ferrell, and Franklin, "Effects on carbon Storage of Conversion of Old-Growth Forests to Young Forests," Science 247, 699; 1990
- Houck, Crouch, Keithley, McCrillis, and Tiegs: Air Emissions from Residential Heating: The Wood Heating Option Put Into Environmental Perspective; The Proceedings of a US EPA and Air And Waste Management Association Conference: Emission Inventory: Living in a Global Environment; v1, 373-384; 1998.
- Magliano, Karen, Phillip Roth, Charles Blanchard, Steven Reynolds, Steve Ziman, and Rob DeMandel. California Regional PM10/PM2.5 Air Quality Study Objectives and Associated Data Analysis and Modeling Approaches. February 5, 1999.
- Merelender, Brooks and Giusti, "Policy Analysis Related to the Conversion of Native Habitat to Vineyard: Sonoma County's Vineyard Erosion and Sediment Control Ordinance as a Case Study," 2000, University of California Integrated Hardwood Range Management Program; http://danr.ucop.edu/ihrmp/policy_paper.pdf.
- Paul, Booth, Elliot, Jovanovic, Polglase and Kirshbaum, "Life Cycle Assessment of the Greenhouse Gas Emissions From Domestic Woodheating," CSIRO Forestry and Forest Products, Prepared for the Australian Greenhouse Office and Environment Australia, 2003.
- Searchinger, et al., "Use of U.S. Croplands for Biofuels Increases Greenhouse Gas Emissions Through Emissions from Land Use Change" Science 319, 1238, 2008.
- Standiford, et al., "The Bioeconomics of Mediterranean Oak Woodlands: Issues in Conservation Policy" Paper presented at the XII World Forestry Conference, Quebec City, Canada, 2003.
- U.S. EPA, 2007. Inventory of U.S. Greenhouse Gas Emissions and Sinks: 1990-2005, http://www.epa.gov/climatechange/emissions/downloads06/07CR.pdf, April 15, 2007.

6.2 ORGANIZATIONS AND PERSONS CONSULTED

The CEQA statues and Guidelines require that organizations and persons consulted be provided in the EIR. A number of organizations, state and local agencies, and private industry have been consulted. The following organizations and persons have provided input into this document.

Organizations

California Air Resources Board Bay Area Air Quality Management District South Coast Air Quality Management District

List of Environmental Impact Report Preparers

Bay Area Air Quality Management District San Francisco, California

Environmental Audit, Inc. Placentia, California

CHAPTER 7

ACRONYMS

ACRONYMS

ABBREVIATION DESCRIPTION

AB	Assembly Bill
ABAG	Association of Bay Area Governments
AB2588	Air Toxic "Hot Spots" Information and Assessment Act
AB32	California's Global Warming Solutions Act of 2006
ATCM	Airborne Toxic Control Measure
ATHS	Air Toxics Hot Spots Program
BAAQMD	Bay Area Air Quality Management District
Btu/cord	British thermal units per cord
CalEPA	California State Environmental Protection Agency
CARB	California Air Resources Board
CAT	Climate Action Team
CEQA	California Environmental Quality Act
CH ₄	Methane
CHP	California Highway Patrol
СО	Carbon monoxide
CO_2	Carbon dioxide
CPUC	California Public Utilities Commission
DTSC	California Environmental Protection Agency, Department of Toxic
	Substances Control
EIR	Environmental Impact Report
EPS	Emissions Performance Standard
GHG	Greenhouse Gases
g/hr	grams per hour
H_2SO_4	Sulfuric Acid
HFCs	Haloalkanes
HNO ₃	Nitric Acid
HWCL	Hazardous Waste Control Law
LPG	Liquefied petroleum gas
MACT	maximum achievable control technology
MEI	maximum exposed individual
MW-hr	Megawatt-hour
N_2	Nitrogen
N ₂ O	Nitrous Oxide
NAAQS	National Ambient Air Quality Standards
NESHAPS	National Emission Standards for Hazardous Air Pollutants
NFC	National Fire Codes
NO	Nitric Oxide
NO_2	Nitrogen Dioxide
NOP	Notice of Preparation
NOP/IS	Notice of Preparation/Initial Study
NOx	Nitrogen Oxide
NSR	New Source Review

O_3 OzoneOESOffice of Emergency ServicesOEHHAOffice of Environmental Health Hazard AssessmentOPROffice of Planning and ResearchPFCsPerfluorocarbonsPM2.5particulate matter less than 2.5 microns equivalent aerodynamic diameterPM10particulate matter less than 10 microns equivalent aerodynamic diameterppbparts per billionppmparts per billionppmparts per millionRCRAResource Conservation and Recovery ActRMPRisk Management PlanROGReactive Organic GasesRWQCBRegional Water Quality Control BoardSB97California Senate Bill 97SB 656Senate Bill 656SCAQMDSouth Coast Air Quality Management DistrictSF_6Sulfur HexafluorideSOxsulfur dioxideSOxsulfur oxideSTATSpare the Air TonightTACstoxic air contaminantsTPDTons per DayTPYTons per YearU.S. EPAUnited States Environmental Protection Agencyug/m³micrograms per cubic meter	O_2	Oxygen
OEHHAOffice of Environmental Health Hazard AssessmentOPROffice of Planning and ResearchPFCsPerfluorocarbonsPM2.5particulate matter less than 2.5 microns equivalent aerodynamic diameterPM10particulate matter less than 10 microns equivalent aerodynamic diameterppbparts per billionppmparts per billionppmparts per millionRCRAResource Conservation and Recovery ActRMPRisk Management PlanROGReactive Organic GasesRWQCBRegional Water Quality Control BoardSB97California Senate Bill 97SB 656Senate Bill 656SCAQMDSouth Coast Air Quality Management DistrictSF6Sulfur HexafluorideSO2sulfur dixideSTATSpare the Air TonightTACstoxic air contaminantsTPDTons per DayTPYTons per YearU.S. EPAUnited States Environmental Protection Agency	O_3	
OPROffice of Planning and ResearchPFCsPerfluorocarbonsPM2.5particulate matter less than 2.5 microns equivalent aerodynamic diameterPM10particulate matter less than 10 microns equivalent aerodynamic diameterppbparts per billionppmparts per hundred millionppmparts per millionRCRAResource Conservation and Recovery ActRMPRisk Management PlanROGReactive Organic GasesRWQCBRegional Water Quality Control BoardSB97California Senate Bill 97SB 656Senate Bill 656SCAQMDSouth Coast Air Quality Management DistrictSF6Sulfur HexafluorideSO2sulfur dixideSOXsulfur oxideSTATSpare the Air TonightTACstoxic air contaminantsTPDTons per DayTPYTons per YearU.S. EPAUnited States Environmental Protection Agency ug/m³	OES	Office of Emergency Services
PFCsPerfluorocarbonsPM2.5particulate matter less than 2.5 microns equivalent aerodynamic diameterPM10particulate matter less than 10 microns equivalent aerodynamic diameterppbparts per billionpphmparts per hundred millionppmparts per millionRCRAResource Conservation and Recovery ActRMPRisk Management PlanROGReactive Organic GasesRWQCBRegional Water Quality Control BoardSB97California Senate Bill 97SB 656Senate Bill 656SCAQMDSouth Coast Air Quality Management DistrictSF ₆ Sulfur HexafluorideSO2sulfur dioxideSO3sulfur oxideSTATSpare the Air TonightTACstoxic air contaminantsTPDTons per DayTPYTons per YearU.S. EPAUnited States Environmental Protection Agencyug/m ³ micrograms per cubic meter	OEHHA	Office of Environmental Health Hazard Assessment
PFCsPerfluorocarbonsPM2.5particulate matter less than 2.5 microns equivalent aerodynamic diameterPM10particulate matter less than 10 microns equivalent aerodynamic diameterppbparts per billionpphmparts per hundred millionppmparts per millionRCRAResource Conservation and Recovery ActRMPRisk Management PlanROGReactive Organic GasesRWQCBRegional Water Quality Control BoardSB97California Senate Bill 97SB 656Senate Bill 656SCAQMDSouth Coast Air Quality Management DistrictSF ₆ Sulfur HexafluorideSO2sulfur dioxideSO3sulfur oxideSTATSpare the Air TonightTACstoxic air contaminantsTPDTons per DayTPYTons per YearU.S. EPAUnited States Environmental Protection Agencyug/m ³ micrograms per cubic meter	OPR	Office of Planning and Research
harmonic diameterPM10particulate matter less than 10 microns equivalent aerodynamic diameterppbparts per billionppmparts per hundred millionppmparts per millionRCRAResource Conservation and Recovery ActRMPRisk Management PlanROGReactive Organic GasesRWQCBRegional Water Quality Control BoardSB97California Senate Bill 97SB 656Senate Bill 656SCAQMDSouth Coast Air Quality Management DistrictSF6Sulfur HexafluorideSO2sulfur dioxideSOxsulfur oxideSTATSpare the Air TonightTACstoxic air contaminantsTPDTons per DayTPYTons per YearU.S. EPAUnited States Environmental Protection Agencyug/m³micrograms per cubic meter	PFCs	
diameterPM10particulate matter less than 10 microns equivalent aerodynamic diameterppbparts per billionppmparts per hundred millionppmparts per millionRCRAResource Conservation and Recovery ActRMPRisk Management PlanROGReactive Organic GasesRWQCBRegional Water Quality Control BoardSB97California Senate Bill 97SB 656Senate Bill 656SCAQMDSouth Coast Air Quality Management DistrictSF6Sulfur HexafluorideSO2sulfur dioxideSOxsulfur oxideSTATSpare the Air TonightTACstoxic air contaminantsTPDTons per DayTPYTons per YearU.S. EPAUnited States Environmental Protection Agency ug/m³	PM2.5	particulate matter less than 2.5 microns equivalent aerodynamic
liameterppbparts per billionpphmparts per hundred millionppmparts per millionRCRAResource Conservation and Recovery ActRMPRisk Management PlanROGReactive Organic GasesRWQCBRegional Water Quality Control BoardSB97California Senate Bill 97SB 656Senate Bill 656SCAQMDSouth Coast Air Quality Management DistrictSF6Sulfur HexafluorideSO2sulfur dioxideSOXsulfur oxideSTATSpare the Air TonightTACstoxic air contaminantsTPDTons per DayTPYTons per YearU.S. EPAUnited States Environmental Protection Agencyug/m ³ micrograms per cubic meter		· · ·
ppbparts per billionpphmparts per hundred millionppmparts per millionRCRAResource Conservation and Recovery ActRMPRisk Management PlanROGReactive Organic GasesRWQCBRegional Water Quality Control BoardSB97California Senate Bill 97SB 656Senate Bill 656SCAQMDSouth Coast Air Quality Management DistrictSF6Sulfur HexafluorideSO2sulfur dioxideSOxsulfur oxideSTATSpare the Air TonightTACstoxic air contaminantsTPDTons per DayTPYTons per YearU.S. EPAUnited States Environmental Protection Agencyug/m³micrograms per cubic meter	PM10	particulate matter less than 10 microns equivalent aerodynamic
pphmparts per hundred millionppmparts per millionRCRAResource Conservation and Recovery ActRMPRisk Management PlanROGReactive Organic GasesRWQCBRegional Water Quality Control BoardSB97California Senate Bill 97SB 656Senate Bill 656SCAQMDSouth Coast Air Quality Management DistrictSF6Sulfur HexafluorideSO2sulfur dioxideSOxsulfur oxideSTATSpare the Air TonightTACstoxic air contaminantsTPDTons per DayTPYTons per YearU.S. EPAUnited States Environmental Protection Agencyug/m³micrograms per cubic meter		
pphmparts per hundred millionppmparts per millionRCRAResource Conservation and Recovery ActRMPRisk Management PlanROGReactive Organic GasesRWQCBRegional Water Quality Control BoardSB97California Senate Bill 97SB 656Senate Bill 656SCAQMDSouth Coast Air Quality Management DistrictSF6Sulfur HexafluorideSO2sulfur dioxideSOxsulfur oxideSTATSpare the Air TonightTACstoxic air contaminantsTPDTons per DayTPYTons per YearU.S. EPAUnited States Environmental Protection Agencyug/m³micrograms per cubic meter	ppb	parts per billion
pmparts per millionRCRAResource Conservation and Recovery ActRMPRisk Management PlanROGReactive Organic GasesRWQCBRegional Water Quality Control BoardSB97California Senate Bill 97SB 656Senate Bill 656SCAQMDSouth Coast Air Quality Management DistrictSF ₆ Sulfur HexafluorideSO2sulfur dioxideSOxsulfur oxideSTATSpare the Air TonightTACstoxic air contaminantsTPDTons per DayTPYTons per YearU.S. EPAUnited States Environmental Protection Agencyug/m ³ micrograms per cubic meter		
RMPRisk Management PlanROGReactive Organic GasesRWQCBRegional Water Quality Control BoardSB97California Senate Bill 97SB 656Senate Bill 656SCAQMDSouth Coast Air Quality Management DistrictSF6Sulfur HexafluorideSO2sulfur dioxideSTATSpare the Air TonightTACstoxic air contaminantsTPDTons per DayTPYTons per YearU.S. EPAUnited States Environmental Protection Agencyug/m³micrograms per cubic meter		
RMPRisk Management PlanROGReactive Organic GasesRWQCBRegional Water Quality Control BoardSB97California Senate Bill 97SB 656Senate Bill 656SCAQMDSouth Coast Air Quality Management DistrictSF6Sulfur HexafluorideSO2sulfur dioxideSTATSpare the Air TonightTACstoxic air contaminantsTPDTons per DayTPYTons per YearU.S. EPAUnited States Environmental Protection Agencyug/m³micrograms per cubic meter	RCRA	Resource Conservation and Recovery Act
RWQCBRegional Water Quality Control BoardSB97California Senate Bill 97SB 656Senate Bill 656SCAQMDSouth Coast Air Quality Management DistrictSF6Sulfur HexafluorideSO2sulfur dioxideSOxsulfur oxideSTATSpare the Air TonightTACstoxic air contaminantsTPDTons per DayTPYTons per YearU.S. EPAUnited States Environmental Protection Agencyug/m³micrograms per cubic meter	RMP	
SB97California Senate Bill 97SB 656Senate Bill 656SCAQMDSouth Coast Air Quality Management DistrictSF6Sulfur HexafluorideSO2sulfur dioxideSOxsulfur oxideSTATSpare the Air TonightTACstoxic air contaminantsTPDTons per DayTPYTons per YearU.S. EPAUnited States Environmental Protection Agencyug/m³micrograms per cubic meter	ROG	Reactive Organic Gases
SB 656Senate Bill 656SCAQMDSouth Coast Air Quality Management District SF_6 Sulfur Hexafluoride SO_2 sulfur dioxide SOx sulfur oxideSTATSpare the Air TonightTACstoxic air contaminantsTPDTons per DayTPYTons per YearU.S. EPAUnited States Environmental Protection Agencyug/m³micrograms per cubic meter	RWQCB	Regional Water Quality Control Board
SCAQMDSouth Coast Air Quality Management District SF_6 Sulfur Hexafluoride SO_2 sulfur dioxide SOx sulfur oxideSTATSpare the Air TonightTACstoxic air contaminantsTPDTons per DayTPYTons per YearU.S. EPAUnited States Environmental Protection Agency ug/m^3 micrograms per cubic meter	SB97	California Senate Bill 97
SF6Sulfur HexafluorideSO2sulfur dioxideSOxsulfur oxideSTATSpare the Air TonightTACstoxic air contaminantsTPDTons per DayTPYTons per YearU.S. EPAUnited States Environmental Protection Agencyug/m³micrograms per cubic meter	SB 656	Senate Bill 656
SO2sulfur dioxideSOxsulfur oxideSTATSpare the Air TonightTACstoxic air contaminantsTPDTons per DayTPYTons per YearU.S. EPAUnited States Environmental Protection Agencyug/m³micrograms per cubic meter	SCAQMD	South Coast Air Quality Management District
SOxsulfur oxideSTATSpare the Air TonightTACstoxic air contaminantsTPDTons per DayTPYTons per YearU.S. EPAUnited States Environmental Protection Agencyug/m³micrograms per cubic meter	SF_6	Sulfur Hexafluoride
STATSpare the Air TonightTACstoxic air contaminantsTPDTons per DayTPYTons per YearU.S. EPAUnited States Environmental Protection Agencyug/m³micrograms per cubic meter	SO_2	sulfur dioxide
TACstoxic air contaminantsTPDTons per DayTPYTons per YearU.S. EPAUnited States Environmental Protection Agencyug/m³micrograms per cubic meter	SOx	sulfur oxide
TPDTons per DayTPYTons per YearU.S. EPAUnited States Environmental Protection Agencyug/m³micrograms per cubic meter	STAT	Spare the Air Tonight
TPYTons per YearU.S. EPAUnited States Environmental Protection Agencyug/m³micrograms per cubic meter	TACs	toxic air contaminants
U.S. EPA United States Environmental Protection Agency ug/m ³ micrograms per cubic meter	TPD	Tons per Day
ug/m ³ micrograms per cubic meter		Tons per Year
	2	United States Environmental Protection Agency
VOC volatile organic compounds	-	
voiance organie compounds	VOC	volatile organic compounds

APPENDIX A

NOTICE OF PREPARATION AND INITIAL STUDY ON THE DRAFT ENVIRONMENTAL IMPACT REPORT.



California Environmental Quality Act

NOTICE OF PREPARATION OF DRAFT ENVIRONMENTAL IMPACT REPORT FOR ADOPTION OF DISTRICT REGULATION 6: PARTICULATE MATTER, RULE 3: WOOD-BURNING DEVICES

Interested Agencies, Organizations and Individuals:

Subject: Notice is hereby given that the Bay Area Air Quality Management District (Bay Area AQMD or District) will be the lead agency and will prepare an Environmental Impact Report (EIR) in connection with the project described in this notice. This Notice of Preparation is being prepared pursuant to California Public Resources Code § 21080.4 and CEQA Guidelines Section 15082.

Project Title: Bay Area AQMD proposed Regulation 6: Particulate Matter, Rule 3: Wood-Burning Devices.

Project Location: The rule will apply within the Bay Area AQMD, which includes all of Alameda, Contra Costa, Marin, Napa, San Francisco, San Mateo, and Santa Clara counties, and the southern portions of Solano and Sonoma counties.

Project Description: The District is proposing to adopt a new rule, Regulation 6: Particulate Matter, Rule 3: Wood-Burning Devices. The proposed rule will apply to residences and commercial establishments (hotels, restaurant, etc.) with wood-burning devices. The rule will limit visible emissions to 20% opacity, except for a start-up period; prohibit the burning of garbage, treated or unseasoned wood, plastics or other non-wood products; require labeling of the health hazards of breathing particulate matter on firewood and manufactured solid fuel products sold in the Bay Area and provide instructions on how to find information on the burn status of any day; require seasoned wood sold in the Bay Area to have a moisture content of 20% or less and require sellers to provide seasoning instructions if unseasoned wood is sold; prohibit the sale, transfer or installation of woodburning devices unless they are EPA Phase II certified or wood pellet stoves; allow woodburning devices only if they are EPA Phase II certified or pellet stoves in new construction; and prohibit burning under one of two options during days when the District predicts that the concentration of fine particulate matter (particulate matter less than 2.5 microns in diameter) in ambient air would exceed 35 micrograms per cubic meter. Under the first option, no burning in any wood-burning device would be allowed. Under the second option, burning would only be allowed in EPA Phase II certified wood-burning devices or pellet stoves.

In addition, the District is proposing to amend Regulation 5: Open Burning and Regulation 1: General Provisions and Definitions. The amendment to Regulation 5 would prohibit outdoor recreational fires when the concentration of fine particulate matter standard was predicted to exceed 35 micrograms per cubic meter. The amendment to Regulation 1 deletes an exclusion from District standards for residential heating, enabling adoption of the standards in proposed Regulation 6, Rule 3.

Probable Environmental Impacts: Adoption of a new rule to limit particulate matter emissions from wood-burning devices is intended to and expected to benefit public health and the environment. However, the District has chosen to prepare an EIR to ensure a comprehensive evaluation of any potential impacts. Attached to this notice is an Initial Study. The Initial Study outlines the areas of potential environmental impact that will be further reviewed in the draft Environmental Impact Report.

Response: This notice provides information on the above project and provides you an opportunity to submit comments on potential environmental effects that should be considered in the EIR. If the proposed project has no bearing on you or your agency, no action on your part is necessary. Due to the time limits mandated by State law, your response must be sent at the earliest possible date but *not later than 30 days* after receipt of this notice. If you or your agency wishes to submit comments, they may be sent to Eric Pop, via the contact information below.

Eric Pop, Air Quality Specialist Bay Area Air Quality Management District 939 Ellis Street San Francisco, CA 94109 Phone: (415) 749-5172 Fax: (415) 928-0338 Email: <u>epop@baaqmd.gov</u> Date: March 10, 2008

Chapter 1

Description of the Proposed Rule

Prior Control Efforts in the Bay Area

The Bay Area Air Quality Management District (District) is proposing adoption of Regulation 6, Rule 3 (Rule 6-3): Wood-Burning Devices. This proposed rule would control air pollution from wood-burning stoves, fireplaces, heaters, including wood pellet stoves. The District proposes adoption of Regulation 6, Rule 3 to reduce emissions of fine particulate matter (PM_{2.5}, or particulate matter with a diameter less than 2.5 microns), particularly on winter nights when fine particulate matter concentrations could exceed 35 μ/m^3 (micrograms/cubic meter), which is the basis for the national health-based air quality standard. The national 24-hour standard for fine particulate matter in ambient air was lowered from 65 μ/m^3 to 35 μ/m^3 in December, 2006.

Currently, fireplaces and wood stoves used to heat residences are exempt from District rules by Regulation 1, Section 110.4. However, from time to time the District receives air pollution complaints about residential wood-burning devices, such as excessive smoke and odor. Because the District's regulations of general applicability, such as Regulation 6: *Particular Matter and Visible Emissions*, and Regulation 7: *Odorous Substances*, and the public nuisance standard in Regulation 1 do not apply, the District has been responding to such complaints with informational literature advising residents of the dangers of particulate matter and how to burn with a minimum of smoke.

The District also has a voluntary program to minimize particulate matter emissions from wood-burning devices, Spare the Air Tonight (STAT). The STAT program asks residents, via e-mail, the District website and press releases to radio and TV, not to burn on days when the concentration of $PM_{2.5}$ in ambient air is predicted to exceed 35 μ/m^3 . The STAT season runs from mid-November through mid-February, and has been active since 1991. Typically, there are between 20 and 30 STAT nights. The 2007-2008 season was a-typical because there were only six. During the STAT season, the District conducts random telephone surveys to gauge the success of the voluntary program, the public's practices for burning to refine the emission inventory, and public attitudes and behaviors associated with wood burning.

In addition, the District has promoted a model ordinance to cities and counties that contains various elements that can reduce particulate matter from wood smoke. The model ordinance serves as a guidance document for cities and counties that wish to regulate sources of particulate matter in their communities. The model ordinance includes options for mandatory burning curtailments on STAT nights, for requiring that new or re-modeled homes contain only EPA Phase II certified devices, for prohibiting gas to wood heating conversion and for limiting fuel that can be burned. Enforcement of the model wood smoke ordinance typically occurs through the permit process at local building departments. Residents must provide documentation that the device to be installed is allowed by the ordinance. To date, 41 Bay Area cities and eight counties have adopted aspects of this model ordinance, including a mix of voluntary and mandatory standards.

The District also co-sponsored and managed a financial incentive, or "wood stove change-out" program in Santa Clara County as part of an air quality mitigation program required by the California Energy Commission. Rebates were offered to residents to remove non-EPA-certified wood-burning devices, install only EPA-certified devices, or to retrofit wood-burning fireplaces with natural gas fireplaces. The District's Cleaner Burning Technology Incentives Program offered a similar District-wide incentive program in 2007.

Harmful Effects of Wood Smoke

Wood-burning devices generate particulate matter. Combustion of wood also creates carbon dioxide, water vapor, carbon monoxide and volatile organic compounds, including toxic compounds. Partial or incomplete combustion, or burning wood that is not seasoned and dry, or burning garbage or other materials generates more particulate matter, carbon monoxide, and increases toxic compounds.

Residential wood combustion is an important contributor to ambient fine particle levels in the United States. District staff has identified wood smoke as the single greatest contributor on wintertime peak days (33%) to $PM_{2.5}$ in the Bay Area, as shown in Figure 2-1.

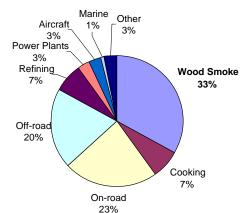


Figure 2-1. PM_{2.5} Concentration on Peak Days by Constituent in the Bay Area.

Other studies find results and trends that support emission inventory estimates derived from the District data. The California Air Resources Board found that residential wood combustion makes up 20 percent to 35 percent of wintertime PM.

To estimate the amount of PM coming from wood-burning devices, including fireplaces, District staff used data from survey sample results from Bay Area residents. These results were then correlated with projected demographic trends from the Association of Bay Area Governments (ABAG), which were based on U.S. Census data, and used to arrive at the estimated number of devices. These data, along with an annual through-put (fuel load), also derived from survey results, and an emission factor were then used to generate a PM_{10} estimate for each county in the Bay Area. These data are summarized in Table 2-1 in tons per day (tpd) and tons per year (tpy), for both PM_{10} (particulate matter 10 microns and below in diameter) and $PM_{2.5}$.

County	Wood Stove PM ₁₀ (tpd)	Fireplace PM ₁₀ (tpd)	Wood Stove PM _{2.5} (tpd)	Fireplace PM _{2.5} (tpd)
Alameda	0.03	2.28	0.03	2.19
Contra Costa	0.76	4.32	0.73	4.15
Marin	1.03	0.37	0.99	0.36
Napa	0.33	0.41	0.32	0.39
San Francisco	0.03	0.28	0.03	0.27
San Mateo	0.38	0.70	0.36	0.67
Santa Clara	0.65	3.11	0.62	2.99
Solano	0.05	0.89	0.05	0.85
Sonoma	1.27	1.43	1.22	1.37
Total Emissions Bay Area (tpd)	4.54	13.80	4.36	13.25
Total Emissions Bay Area (tpy)	1657	5037	1591	4836

 Table 2-1. Summary of PM emissions from wood-burning devices by county.

Because the category of PM_{10} also includes $PM_{2.5}$, a large portion of PM_{10} particles are also $PM_{2.5}$ particles. Therefore, the majority of PM from wood smoke are fine particles. It is these fine particles that are of greatest concern to public health.

Objectives

The objective of Rule 6-3 is to reduce particulate matter and visible emissions from wood-burning devices and thereby reduce ambient levels of particulate matter in the Bay Area, and to reduce wintertime peak concentrations, with the goal of attaining the federal $PM_{2.5}$ standard. The Bay Area is also not in attainment with the State particulate matter standards, so further reductions in emissions of PM are needed for that purpose as well.

The Bay Area attains the federal annual PM_{10} (particulate matter of less than 10 microns in diameter) standard, but is not in attainment of the California annual PM_{10} or $PM_{2.5}$ or the California 24-hour PM_{10} standard. The Bay Area is unclassified for the national 24-hour PM_{10} and new 24-hour $PM_{2.5}$ standard.

The BAAQMD is not required to produce an attainment plan for particulate matter. However, under the requirements of Senate Bill 656 (SB 656, Sher), adopted in 2003, the District was required to develop a Particulate Matter Implementation Schedule in order to make progress toward attaining state and federal PM standards. That plan was adopted in November, 2005. The District's wood burning program was identified in the District's PM Implementation Schedule as one of the measures for enhancement and amendment. Rule 6-3 responds to that commitment.

Proposed Rule

The District is proposing Regulation 6, Rule 3 to reduce particulate matter and visible emissions from wood-burning devices in order to reduce ambient levels of particulate matter in the Bay Area, and to reduce wintertime peak concentrations to attain the national $PM_{2.5}$ standard.

Visible Emissions: Proposed Rule 6-3 would limit visible emissions from wood-burning devices, except 6 minutes during any hour period, to 20% visible emissions (equivalent to 1 on a Ringelmann Scale), except for 6 minutes during any hour. This opacity limit would not apply during a 20 minute start-up period for any wood fire. This opacity standard is required of other District operations from stationary sources, including dust from construction sites and any other regulated source. Failure to meet a visible emissions standard is indicative of poor ventilation to a fire, or poorly seasoned or wet wood. Based on District inspection staff observations, this standard is not difficult to meet for properly maintained and operated fireplaces and wood stoves.

Prohibit Burning of Garbage: Proposed Rule 6-3 would prohibit the burning of garbage, treated wood, non-seasoned wood, used or contaminated wood pallets, plastic products, rubber products, waste petroleum products, paints and paint solvents, coal, animal carcasses, glossy and/or colored paper, salt water driftwood, particle board, and any material not intended by a manufacturer for use as a fuel in a wood-burning device at any time. These materials produce volatile organic compounds, particulate matter and toxic compounds.

Labeling: Proposed Rule 6-3 would require a label be placed on firewood for sale, including manufactured wood products such as artificial logs and wood pellets. The label would address the health impacts from burning wood and how to find out when burning is prohibited. In addition, the label would have information on how to find out if burning is allowed on any given day. Unseasoned wood (moisture content of greater than 20%) would be required to be labeled as such and contain a notification that burning unseasoned wood is not allowed and provide instructions for seasoning.

Seasoned wood: Proposed Rule 6-3 would require that wood burned in a wood-burning device must be seasoned, meaning that it must have a moisture content of 20% or less. Only seasoned wood can be burned in a wood burning device. Unseasoned firewood may be sold, but must include a warning that it is not legal to burn before seasoning and instructions must be provided for seasoning.

Sale, transfer or installation: Federal law already requires newly manufactured wood stoves to meet EPA Phase II certification standards. Proposed Rule 6-3 would require that wood stoves sold, transferred or installed in the District meet these standards. Stoves sold as part of a house or other real estate transaction would not be affected by this prohibition.

New Construction: Proposed Rule 6-3 would allow only EPA certified wood-burning devices or pellet stoves in new construction. This would, among other things, prohibit conventional wood-burning fireplaces in new housing developments.

Burning Curtailment: Proposed Rule 6-3 would require one of two options that will limit the ability to burn on STAT nights, defined as a night when the ambient concentration of particulate matter is forecast to exceed $35 \ \mu/m^3$. Option 1 would not allow any burning in a wood-burning device on STAT nights. Option 2 would allow burning in EPA Phase II certified stoves and pellet stoves on STAT nights, but not allow the use of other conventional fireplaces and non-EPA certified stoves. An exemption would be provided for either option if wood burning was the only source of heat for a home. This initial study evaluates both options.

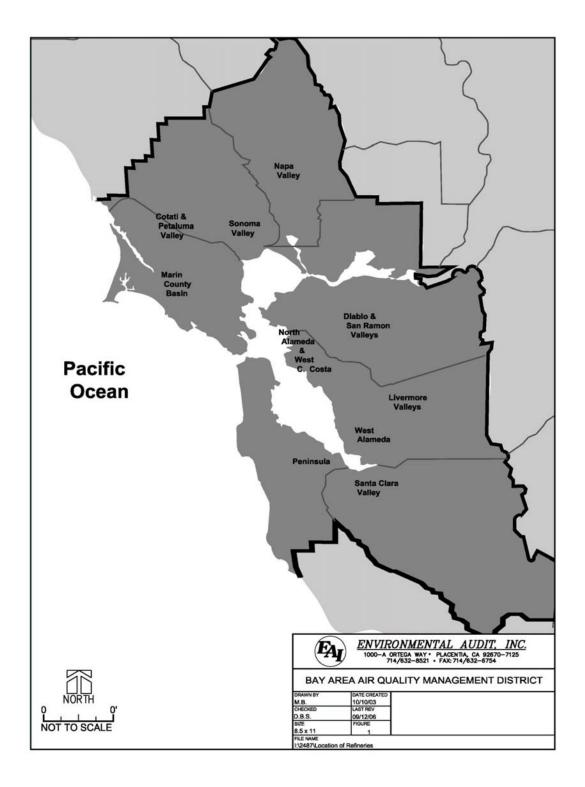
Proposed Regulation 6, Rule 3 is intended to be considered by the Bay Area Air Quality Management District Board of Directors in conjunction with proposed amendments to District Regulation 1: General Provisions and Definitions and Regulation 5: Open Burning. The purpose of the amendments to the Regulation 1 is to remove an exclusion from District regulations for fires used for residential heating. The purpose of the amendment to Regulation 5 is to remove an exemption for outdoor recreational fires on proposed curtailment days. These amendments, however, do not create any potential environmental impacts beyond those discussed herein. This Regulation 6, Rule 3 analysis discusses the potential environmental impacts of the proposed rule with these adjunctive amendments.

Affected Area

The proposed rule amendments would apply to residences and commercial businesses (hotels, restaurants, etc. with a fireplace or wood-burning device) within the BAAQMD jurisdiction. The BAAQMD jurisdiction includes all of Alameda, Contra Costa, Marin, San Francisco, San Mateo, Santa Clara, and Napa Counties and portions of southwestern Solano and southern Sonoma counties (approximately 5,600 square miles). The San Francisco Bay Area is characterized by a large, shallow basin surrounded by coastal mountain ranges tapering into sheltered inland valleys. The combined climatic and topographic factors result in increased potential for the accumulation of air pollutants in the inland valleys and reduced potential for buildup of air pollutants along the coast. The Basin is bounded by the Pacific Ocean to the west and includes complex terrain consisting of coastal mountain ranges, inland valleys, and bays.

The facilities affected by the proposed rule amendments are located within the jurisdiction of the Bay Area Air Quality Management District (see Figure 1).

M;DBS:2519:2519-R6R2Ch2-ProjDesc.doc



Chapter 2 Environmental Checklist

ENVIRONMENTAL CHECKLIST FORM

1.	Project Title:	Bay Area Air Quality Management District (BAAQMD) Proposed New Regulation 6, "Particulate Matter," Rule 3, "Wood-Burning Devices"
2.	Lead Agency Name and Address:	Bay Area Air Quality Management District 939 Ellis Street San Francisco, California 94109
3.	Contact Person and Phone Number:	Eric Pop, Compliance and Enforcement Division 415/749-5172 or epop@baaqmd.gov
4.	Project Location:	This rule applies to the area within the jurisdiction of the BAAQMD, which encompasses all of Alameda, Contra Costa, Marin, San Francisco, San Mateo, Santa Clara, and Napa Counties and portions of southwestern Solano and southern Sonoma Counties. The constituents affected by the rule are located in the entire area under Bay Area Air Quality Management District jurisdiction.
5.	Project Sponsor's Name and Address:	(same as above)
6.	General Plan Designation:	N/A
7.	Zoning:	N/A
8.	Description of Project:	See "Background" in Chapter 1
9 .	Surrounding Land Uses and Setting:	See "Affected Area" in Chapter 1
10.	Other Public Agencies Whose Approval Is Required:	None

Environmental Factors Potentially Affected:

The environmental factors checked below would potentially be affected by this project (i.e., the project would involve at least one impact that is a "Potentially Significant Impact", "Less Than Significant With Mitigation Incorporated", or "Less-than-Significant Impact"), as indicated by the checklist on the following pages.

	Aesthetics		Agricultural Resources	Х	Air Quality
	Biological Resources		Cultural Resources		Geology/Soils
	Hazards and Hazardous Materials		Hydrology/Water Quality		Land Use/Planning
	Mineral Resources		Noise		Population/Housing
	Public Services		Recreation		Transportation/Traffic
Π	Utilities/Service Systems	\square	Mandatory Findings of Significance	;	

Determination:

On the basis of this initial evaluation:

I find that the proposed project COULD NOT have a significant effect on the environment, and a NEGATIVE DECLARATION will be prepared.

I find that although the proposed project could have a significant effect on the environment, there will not be a significant effect in this case because revisions to the project have been made by or agreed to by the project proponent. A MITIGATED NEGATIVE DECLARATION will be prepared.

I find that the proposed project MAY have a significant effect on the environment, so that an ENVIRONMENTAL IMPACT REPORT will be prepared.

I find that the proposed project MAY have an impact on the environment that is "potentially significant" or "potentially significant unless mitigated" but at least one effect (1) has been adequately analyzed in an earlier document pursuant to applicable legal standards and (2) has been addressed by mitigation measures based on the earlier analysis, as described on attached sheets. An ENVIRONMENTAL IMPACT REPORT is required, but it must analyze only the effects that remain to be addressed.

I find that although the proposed project could have a significant effect on the environment, because all potentially significant effects (a) have been analyzed adequately in an earlier ENVIRONMENTAL IMPACT REPORT or NEGATIVE DECLARATION pursuant to applicable standards, and (b) have been avoided or mitigated pursuant to that earlier ENVIRONMENTAL IMPACT REPORT or NEGATIVE DECLARATION, including revisions or mitigation measures that are imposed upon the project, nothing further is required.

Signature

Date

Printed Name

For

Bay Area Air Quality Management District

		Potentially Significant Impact	Less than Significant with Mitigation Incorporated	Less-than- Significant Impact	No Impact
I.	AESTHETICS.				
	Would the project:				
a.	Have a substantial adverse effect on a scenic vista?				\checkmark
b.	Substantially damage scenic resources, including, but not limited to, trees, rock outcroppings, and historic buildings along a scenic highway?				Ø
c.	Substantially degrade the existing visual character or quality of the site and its surroundings?				Ø
d.	Create a new source of substantial light or glare that would adversely affect daytime or nighttime views in the area?				Ø

Setting

The BAAQMD covers all of Alameda, Contra Costa, Marin, Napa, San Francisco, San Mateo, and Santa Clara Counties, and portions of western Solano and southern Sonoma Counties. In terms of physiography, the Bay Area is characterized by a large, shallow basin surrounded by coastal mountain ranges. Because the area of coverage is so vast (approximately 5,600 square miles), land uses vary greatly and include commercial, industrial, residential, and agricultural uses.

Discussion of Impacts

a-d. Regulation 6, Rule 3 (Rule 6-3) is designed to limit emissions of particulate matter and visible emissions from wood-burning devices, through the requirement to use compliant wood-burning devices and prevent the use of non-compliant wood-burning devices during curtailment periods.

Rule 6-3 would restrict installation of wood-burning devices in new construction of buildings or structures to United States Environmental Protection Agency (U.S. EPA) Phase II certified wood-burning devices, pellet-fueled devices, or low mass fireplaces of a make and model that meets U.S. EPA low mass fireplace emission targets and has been approved in writing by the Air Pollution Control Officer (APCO) from the BAAQMD. In new developments, the installation of compliant wood-burning devices is expected to look essentially the same as non-

compliance devices, so no change in the visual character of the environment is expected.

Rule 6-3 would establish criteria for the sale and installation of woodburning devices. These requirements would control the type of indoor wood-burning devices that can be installed or used to replace existing devices. The Rule 6-3 compliant devices are similar in size and structure to the non-compliant devices, therefore this requirement is not expected to have an effect on the visual character of the environment. Proposed Rule 6-3 would reduce emissions of particulate matter, which can impact visibility, as well as air quality. A reduction in particulate matter emissions is expected to generate better visibility in the Bay Area.

Rule 6-3 would not require any new development, and compliant devices appear similar to non-compliant devices, therefore, obstruction of scenic resources or degrading the visual character of a site, including but not limited to: trees, rock outcroppings, or historic buildings, is not expected.

Rule 6-3 does not require any light generating equipment for compliance, so no additional light or glare would be created to affect day or nighttime views in the District.

Based on these considerations, significant adverse aesthetic impacts are not anticipated and will not be further analyzed in a Draft EIR. Since no significant aesthetic impacts were identified, no mitigation measures are necessary or required.

Bay Area Air Quality Management District

Chapter 2

			Less than Significant		
		Potentially Significant Impact	with Mitigation Incorporated	Less-than- Significant Impact	No Impact
II.	AGRICULTURAL RESOURCES.				
	In determining whether impacts on agricultural resources are significant environmental effects, lead agencies may refer to the California Agricultural Land Evaluation and Site Assessment Model (1997) prepared by the California Department of Conservation. Would the project:				
a.	Convert Prime Farmland, Unique Farmland, or Farmland of Statewide Importance (Farmland), as shown on the maps prepared pursuant to the Farmland Mapping and Monitoring Program of the California Resources Agency, to non-agricultural use?				V
b.	Conflict with existing zoning for agricultural use or conflict with a Williamson Act contract?				Ø
c.	Involve other changes in the existing environment that, due to their location or nature, could result in conversion of Farmland to non-agricultural use?				Ø

Setting

As described under "Aesthetics," land uses within the jurisdiction of the BAAQMD vary greatly and include agricultural lands. Some of these agricultural lands are under Williamson Act contracts.

Discussion of Impacts

a-c. Rule 6-3 is designed to limit emissions of particulate matter and visible emissions from wood-burning devices. The proposed rule would not require conversion of existing agricultural land to other uses. The proposed rule is not expected to conflict with existing agriculture-related zoning designations or Williamson Act contracts. Williamson Act lands within the boundaries of the BAAQMD would not be affected. No effects on agricultural resources are expected because the proposed rule would not required any new development, but would require compliant wood-burning devices in new development areas. Therefore, there is no

potential for conversion of farmland to non-agricultural use or conflicts related to agricultural uses or land under a Williamson Act contract.

Based on these considerations, significant adverse impacts to agricultural resources are not anticipated and will not be further analyzed in a Draft EIR. Since no significant agricultural were identified, no mitigation measures are necessary or required.

Bay Area Air Quality Management District

		Potentially Significant Impact	Less than Significant with Mitigation Incorporated	Less-than- Significant Impact	No Impact
III.	AIR QUALITY.				
	When available, the significance criteria established by the applicable air quality management or air pollution control district may be relied upon to make the following determinations. Would the project:				
a.	Conflict with or obstruct implementation of the applicable air quality plan?				V
b.	Violate any air quality standard or contribute substantially to an existing or projected air quality violation?			Ø	
c.	Result in a cumulatively considerable net increase of any criteria pollutant for which the project region is a nonattainment area for an applicable federal or state ambient air quality standard (including releasing emissions that exceed quantitative thresholds for ozone precursors)?				V
d.	Expose sensitive receptors to substantial pollutant concentrations?				
e.	Create objectionable odors affecting a substantial number of people?				Ø
f.	Diminish an existing air quality rule or future compliance requirement resulting in a significant increase in air pollution?				

Setting

The BAAQMD covers all of Alameda, Contra Costa, Marin, Napa, San Francisco, San Mateo, and Santa Clara Counties, and potions of western Solano and southern Sonoma Counties. Because the area of coverage is so vast (approximately 5,600 square miles), land uses vary greatly and include commercial, industrial, residential, and agricultural uses. Rule 6-3 would apply to all areas within the BAAQMD's jurisdiction.

The pollutants of greatest concern in the BAAQMD are various components of photochemical smog (ozone and other pollutants), particulate matter less than or equal to 10 microns in diameter (PM_{10}), and particulate matter less than or equal to 2.5 microns in diameter ($PM_{2.5}$). Ozone, a criteria pollutant, is formed from a

reaction of volatile organic compounds and oxides of nitrogen in the presence of ultraviolet light (sunlight). Particulate matter is made up of particles that are emitted directly, such as products of combustion and fugitive dust, as well as secondary particles that are formed in the atmosphere from reactions involving precursor pollutants such as oxides of nitrogen, sulfur oxides, volatile organic compounds, and ammonia. Secondary PM and combustion particles tend to be fine particles ($PM_{2.5}$), whereas fugitive dust is mostly coarse particles.

The Bay Area is classified as a non-attainment area for both the California and national ozone standards. The California standards are more stringent than the national standard. The Bay Area attains the national annual PM_{10} standard, but is not in attainment of the California annual PM_{10} or $PM_{2.5}$ or the California 24-hour PM_{10} standard. The Bay Area is unclassified for the national 24-hour PM_{10} and 24-hour $PM_{2.5}$ standard. There is no national annual PM_{10} standard or California 24-hour $PM_{2.5}$ standard. As with ozone, the California standards are more stringent. Particulate matter can cause serious health effects such as aggravated asthma, nose and throat irritation, bronchitis, lung damage, and premature death.

Discussion of Impacts

a., c. Rule 6-3 is being proposed as part of an air quality control plan. In 2005 the BAAQMD published the "Particulate Matter Implementation Schedule", pursuant to Senate Bill 656 (SB656), and wood smoke reduction was identified in that Schedule as a priority. Subsequently, the Air District Advisory Council examined wood smoke impacts on $PM_{2.5}$ levels and issued recommendations to the Air District Board of Directors. The recommendations were accepted by the Air District Board of Directors and staff began work on a wood smoke reduction strategy. Rule 6-3 is one of many measures that, collectively, will reduce emissions of particulate matter and progress towards meeting the applicable federal and state air quality standards. The measures are not contingent on each other. Consequently, the rule is part of, and will not interfere with the implementation of an air quality plan.

The criteria pollutants are defined by the US EPA. They are ozone, carbon monoxide, particulate matter, sulfur dioxide, lead, and nitrogen oxide. Rule 6-3 would limit emissions of particulate matter by requiring that new and replacement wood-burning devices meet EPA emissions criteria, restricting the installation of wood-burning devices that do not meet EPA emissions criteria in new construction, and by limiting the use of the existing devices under one of two options on certain nights as described in Chapter 1. None of these measures could result in the increase of any of the criteria pollutants.

b., d. The primary purpose of Regulation 6, Rule 3 is to limit emissions of particulate matter and visible emissions from wood-burning devices as

part of an overall wood smoke reduction program within the jurisdiction of the BAAQMD. Wood smoke has been a concern in the District since scientific research began establishing a stronger connection between public health and emissions from wood smoke. Combustion processes, including the combustion of wood in wood-burning devices, are a major source of manmade air pollution, including particulate matter. Carbon monoxide, hydrocarbons, nitrogen oxides and toxic compounds are additional dangerous byproducts from the combustion of wood.

- e. Rule 6-3 will result in a decrease in particulate emissions from wood burning devices. Wood burning devices can generate smoke that has a distinctive odor. Affected devices are not expected to create objectionable odors affecting a substantial number of people because the installation of compliant wood burning devices are expected to result in more efficient combustion, reducing particulate matter emissions and the related odors. Further, Rule 6-3 would prohibit the burning of garbage, treated wood, non-seasoned wood, used or contaminated wood pallets, plastic products, rubber products, waste petroleum products, paints and paint solvents, coal, animal carcasses, colored paper, salt water driftwood, particle board, and any material not intended by a manufacturer for use as a fuel in a wood-burning device. This requirement should also reduce odors.
- f. Even though the proposed rule is expected to result in a decrease in particulate matter emissions providing an air quality benefit, the proposed project may result in an increase in greenhouse gas emissions generating a potential impact on global climate change. This is because wood, a renewable resource, is considered "carbon neutral" whereas natural gas combusted to produce heat is not renewable and produces carbon dioxide, the primary contributor to global climate change. Therefore, there is the potential for cumulative greenhouse gas impacts which will be evaluated in a Draft EIR. Therefore, an EIR will be prepared to address air quality impacts associated with greenhouse gas emissions.

Based on these considerations, the cumulative increase in greenhouse emissions are potentially significant and will be further analyzed in a Draft EIR.

Bay Area Air Quality Management District

		Potentially Significant Impact	Less than Significant with Mitigation Incorporated	Less-than- Significant Impact	No Impact
IV.	BIOLOGICAL RESOURCES.				
	Would the project:				
a.	Have a substantial adverse effect, either directly or through habitat modifications, on any species identified as a candidate, sensitive, or special-status species in local or regional plans, policies, or regulations, or by the California Department of Fish and Game or U.S. Fish and Wildlife Service?				Ø
b.	Have a substantial adverse effect on any riparian habitat or other sensitive natural community identified in local or regional plans, policies, or regulations, or by the California Department of Fish and Game or U.S. Fish and Wildlife Service?				Ŋ
с.	Have a substantial adverse effect on federally protected wetlands as defined by Section 404 of the Clean Water Act (including, but not limited to, marshes, vernal pools, coastal wetlands, etc.) through direct removal, filling, hydrological interruption, or other means?				V
d.	Interfere substantially with the movement of any native resident or migratory fish or wildlife species or with established native resident or migratory wildlife corridors, or impede the use of native wildlife nursery sites?				
e.	Conflict with any local policies or ordinances protecting biological resources, such as a tree preservation policy or ordinance?				Ø
f.	Conflict with the provisions of an adopted habitat conservation plan, natural community conservation plan, or other approved local, regional, or state habitat conservation plan?				V

Setting

The BAAQMD covers all of Alameda, Contra Costa, Marin, Napa, San Francisco, San Mateo, and Santa Clara Counties, and potions of western Solano and southern Sonoma Counties. Because the area of coverage is so vast (approximately 5,600 square miles), land uses vary greatly and include

commercial, industrial, residential, and agricultural uses. Rule 6-3 would apply to all areas within the BAAQMD's jurisdiction.

Discussion of Impacts

a-f Rule 6-3 is designed to limit emissions of particulate matter and visible emissions from wood-burning devices. The proposed rule would not require or bring about new residential or commercial development, but would restrict the installation of wood-burning devices in new development. Installation of new compliant devices is expected to be similar to installation of non-compliant devices. Therefore, installing compliant devices in new development or in existing structures is not expected to create additional impacts. Any new development that must comply with Rule 6-3 are constructed for business reasons other than to comply with Rule 6-3. Such projects may or may not have adverse impacts on biological resources. However, these projects would be built regardless of whether or not Rule 6-3 is in effect. As a result, the proposed rule would not directly or indirectly affect riparian habitat, federally protected wetlands, or migratory corridors.

The proposed rule would not conflict with local policies or ordinances protecting biological resources nor local, regional, or state conservation plans because it will only affect or restrict wood-burning devices in new development or prevent non-compliant wood-burning devices during curtailment periods. The proposed rule will also not conflict with any adopted Habitat Conservation Plan, Natural Community Conservation Plan, or any other relevant habitat conservation plan.

Therefore, the proposed rule neither requires nor is likely to result in activities that would affect sensitive biological resources. Therefore, no significant adverse impacts on biological resources are expected.

Based on these considerations, significant adverse impacts to biological resources are not anticipated and will not be further analyzed in a Draft EIR. Since no significant impacts to biological impacts were identified, no mitigation measures are necessary or required.

Bay Area Air Quality Management District

Chapter 2

		Potentially Significant Impact	Less than Significant with Mitigation Incorporated	Less-than- Significant Impact	No Impact
V.	CULTURAL RESOURCES.				
	Would the project:				
a.	Cause a substantial adverse change in the significance of a historical resource as defined in Section 15064.5?				Ø
b.	Cause a substantial adverse change in the significance of an archaeological resource pursuant to Section 15064.5?				V
c.	Directly or indirectly destroy a unique paleontological resource or site or unique geologic feature?				V
d.	Disturb any human remains, including those interred outside of formal cemeteries?				V

Setting

Cultural resources are defined as buildings, sites, structures, or objects that might have historical, architectural, archaeological, cultural, or scientific importance. The State CEQA Guidelines define a significant cultural resource as a "resource listed or eligible for listing on the California Register of Historical Resources (CRHR)" (Public Resources Code Section 5024.1). A project would have a significant impact if it would cause a substantial adverse change in the significance of a historical resource (State CEQA Guidelines Section 15064.5[b]). A substantial adverse change in the significance of a historical resource would result from an action that would demolish or adversely alter the physical characteristics of the historical resource that convey its historical significance and that qualify the resource for inclusion in the CRHR or in a local register or survey that meets the requirements of Public Resources Code Sections 5020.1(k) and 5024.1(g).

The BAAQMD covers all of Alameda, Contra Costa, Marin, Napa, San Francisco, San Mateo, and Santa Clara Counties, and potions of western Solano and southern Sonoma Counties. Because the area of coverage is so vast (approximately 5,600 square miles), land uses vary greatly and include commercial, industrial, residential, and agricultural uses. Rule 6-3 would apply to all areas within the BAAQMD's jurisdiction.

Discussion of Impacts

a.-d. The proposed rule is not expected to have an effect on cultural resources because the proposed rule would not cause any new development. Rule 6-3 does not require any changes to existing fireplaces or other woodburning devices. Therefore, Rule 6-3 is not expected to have significant impacts to historic buildings or require that wood-burning devices in historic buildings be removed or replaced.

The proposed rule would require that any new wood-burning devices installed be compliant with Rule 6-3. The removal and installation of non-compliant and compliant devices is not expected to require the use of heavy construction equipment, therefore, no impacts to historical resources are expected as a result of implementing Rule 6-3. No physical changes to the environment are expected to be required preventing disturbance to any paleontological or archaeological resources, nor would the rule require any physical changes that could disturb human remains. Any new residential or commercial operation that could have significant adverse affects on cultural resources would go through the same approval and construction process regardless of whether or not the proposed Rule 6-3 were in affect.

Based on these considerations, significant adverse impacts to cultural resources are not anticipated and will not be further analyzed in a Draft EIR. Since no significant impacts to cultural resources were identified, no mitigation measures are necessary or required.

Bay Area Air Quality Management District

		Potentially Significant Impact	Less than Significant with Mitigation Incorporated	Less-than- Significant Impact	No Impact
VI.	GEOLOGY AND SOILS.				
	Would the project:				
a.	Expose people or structures to potential substantial adverse effects, including the risk of loss, injury, or death involving:				
	 Rupture of a known earthquake fault, as delineated on the most recent Alquist-Priolo Earthquake Fault Zoning Map issued by the State Geologist for the area or based on other substantial evidence of a known fault? Refer to Division of Mines and Geology Special Publication 42. 				
	2. Strong seismic groundshaking?				\checkmark
	3. Seismic-related ground failure, including liquefaction?				Ø
	4. Landslides?				\checkmark
b.	Result in substantial soil erosion or the loss of topsoil?				V
c.	Be located on a geologic unit or soil that is unstable or that would become unstable as a result of the project and potentially result in an onsite or offsite landslide, lateral spreading, subsidence, liquefaction, or collapse?				V
d.	Be located on expansive soil, as defined in Table 18-1-B of the Uniform Building Code (1994), creating substantial risks to life or property?				Ø
e.	Have soils incapable of adequately supporting the use of septic tanks or alternative wastewater disposal systems in areas where sewers are not available for the disposal of wastewater?				V

Setting

The BAAQMD covers all of Alameda, Contra Costa, Marin, Napa, San Francisco, San Mateo, and Santa Clara Counties, and potions of western Solano and southern Sonoma Counties. Because the area of coverage is so vast

(approximately 5,600 square miles), land uses vary greatly and include commercial, industrial, residential, and agricultural uses. Rule 6-3 would apply to all areas within the BAAQMD's jurisdiction.

Regional basement rocks consist of the highly deformed Great Valley Sequence, which include massive beds of sandstone interfingered with siltstone and shale. Unconsolidated alluvial deposits, artificial fill, and estuarine deposits, (including Bay Mud) underlie the low-lying region along the margins of the Carquinez Straight and Suisun Bay. The estuarine sediments found along the shorelines of Solano County are soft, water-saturated mud, peat and loose sands. The organic, soft, clay-rich sediments along the San Francisco and San Pablo Bays are referred to locally as Bay Mud and can present a variety of engineering challenges due to inherent low strength, compressibility and saturated conditions. Landslides in the region occur in weak, easily weathered bedrock on relatively steep slopes.

The San Francisco Bay Area is a seismically active region, which is situated on a plate boundary marked by the San Andreas Fault System. Several northwest trending active and potentially active faults are included with this fault system. Under the Alquist-Priolo Earthquake Fault Zoning Act, Earthquake Fault Zones were established by the California Division of Mines and Geology along "active" faults, or faults along which surface rupture occurred in Holocene time (the last 11,000 years). In the Bay area, these faults include the San Andreas, Hayward, Rodgers Creek-Healdsburg, Concord-Green Valley, Greenville-Marsh Creek, Seal Cove/San Gregorio and West Napa faults. Other smaller faults in the region classified as potentially active include the Southampton and Franklin faults.

Ground movement intensity during an earthquake can vary depending on the overall magnitude, distance to the fault, focus of earthquake energy, and type of geological material. Areas that are underlain by bedrock tend to experience less ground shaking than those underlain by unconsolidated sediments such as artificial fill. Earthquake ground shaking may have secondary effects on certain foundation materials, including liquefaction, seismically induced settlement, and lateral spreading.

Discussion of Impacts

a.-e. No impacts on geology and soils are anticipated from the proposed rule that would apply to existing residential and commercial operations. The wood-burning devices to be regulated as part of this new rule will not create new development in the area. The proposed rule does not directly require structural alterations to existing structures.

> Any new structures in the area must be designed to comply with the Uniform Building Code Zone 4 requirements since the Bay Area is located in a seismically active area. The local cities or counties are responsible for assuring that the proposed project complies with the

Uniform Building Code as part of the issuance of the building permits and can conduct inspections to ensure compliance. The Uniform Building Code is considered to be a standard safeguard against major structural failures and loss of life. The goal of the code is to provide structures that will: (1) resist minor earthquakes without damage; (2) resist moderate earthquakes without structural damage, but with some non-structural damage; and (3) resist major earthquakes without collapse, but with some structural and non-structural damage.

The Uniform Building Code bases seismic design on minimum lateral seismic forces ("ground shaking"). The Uniform Building Code requirements operate on the principle that providing appropriate foundations, among other aspects, helps to protect buildings from failure during earthquakes. The basic formulas used for the Uniform Building Code seismic design require determination of the seismic zone and site coefficient, which represent the foundation conditions at the site.

Any new residential or commercial operations will be required to obtain building permits, as applicable, for all new structures. New development or commercial operations must receive approval of all building plans and building permits to assure compliance with the latest Building Code prior to commencing construction activities. The issuance of building permits from the local agency will assure compliance with the Uniform Building Code requirements which include requirements for building within seismic hazard zones. No significant impacts from seismic hazards are expected since the project will be required to comply with the Uniform Building Codes. No major construction activities are expected from the proposed rule. Therefore, no significant adverse impacts on geology and soils are expected.

Since Rule 6-3 would mostly affect new residential and commercial operations in the area, it is expected that the soil types present in the affected facilities and residences would not be further susceptible to expansive soils or liquefaction due to adoption of the proposed rule. Additionally, subsidence is not expected to occur because grading, or filling activities at affected facilities and residences despite adoption of the proposed rule that would only restrict the installation of wood-burning devices.

The proposed project has no affect on the installation of septic tanks or alternative wastewater disposal systems. Consequently, no impacts from failures of septic systems related to soils incapable of supporting such systems are anticipated.

Based on these considerations, significant adverse geology and soil impacts are not anticipated and will not be further analyzed in a Draft EIR. Since no significant geology and soils impacts were identified, no mitigation measures are necessary or required.

Bay Area Air Quality Management District

		Potentially Significant Impact	Less than Significant with Mitigation Incorporated	Less-than- Significant Impact	No Impact
VII.	HAZARDS AND HAZARDOUS MATERIALS.				
	Would the project:				
a.	Create a significant hazard to the public or the environment through the routine transport, use, or disposal of hazardous materials?			V	
b.	Create a significant hazard to the public or the environment through reasonably foreseeable upset and accident conditions involving the release of hazardous materials into the environment?				
c.	Emit hazardous emissions or involve handling hazardous or acutely hazardous materials, substances, or waste within one-quarter mile of an existing or proposed school?				V
d.	Be located on a site that is included on a list of hazardous materials sites compiled pursuant to Government Code Section 65962.5 and, as a result, would it create a significant hazard to the public or the environment?				V
e.	Be located within an airport land use plan area or, where such a plan has not been adopted, be within two miles of a public airport or public use airport, and result in a safety hazard for people residing or working in the project area?				V
f.	Be located within the vicinity of a private airstrip and result in a safety hazard for people residing or working in the project area?				Ø
g.	Impair implementation of or physically interfere with an adopted emergency response plan or emergency evacuation plan?				
h.	Expose people or structures to a significant risk of loss, injury, or death involving wildland fires, including where wildlands are adjacent to urbanized areas or where residences are intermixed with wildlands?				V

Setting

The BAAQMD covers all of Alameda, Contra Costa, Marin, Napa, San Francisco, San Mateo, and Santa Clara Counties, and potions of western Solano and southern Sonoma Counties. Because the area of coverage is so vast (approximately 5,600 square miles), land uses vary greatly and include commercial, industrial, residential, and agricultural uses. Rule 6-3 would apply to all areas within the BAAQMD's jurisdiction.

Facilities and operations within the District handle and process substantial quantities of flammable materials and acutely toxic substances. Accidents involving these substances can result in worker or public exposure to fire, heat, blast from an explosion, or airborne exposure to hazardous substances.

Fires can expose the public or workers to heat. The heat decreases rapidly with distance from the flame and therefore poses a greater risk to workers at specific facilities where flammable materials and toxic substances are handled than to the public. Explosions can generate a shock wave, but the risks from explosion also decrease with distance. Airborne releases of hazardous materials may affect workers or the public, and the risks depend upon the location of the release, the hazards associated with the material, the winds at the time of the release, and the proximity of receptors.

For all facilities and operations handling flammable materials and toxic substances, risks to the public are reduced if there is a buffer zone between process units and residences or if prevailing winds blow away from residences. Thus, the risks posed by operations at a given facility or operation are unique and determined by a variety of factors.

Discussion of Impacts

a., b. Since wood, pellet-fuel, and wood ash are not considered hazardous materials, use of compliant wood-burning devices would not require the routine transport, use, or disposal of hazardous materials. The restriction of compliant wood-burning devices in new development and commercial operations, or prohibition of non-compliant wood-burning devices during curtailment periods, would not create a significant hazard to the public or environment through a reasonable foreseeable upset and accident conditions involving hazardous materials. The use of electrical heaters as an alternative to wood-burning devices would not result in potentially significant adverse impacts because the use of hazardous materials would not be required.

While natural gas devices substituted for wood-burning devices could introduce greater explosive risk, the majority of residences and facilities in the District already have natural gas service. Natural gas is flammable, can be explosive under certain conditions, and a release of natural gas may result in potentially significant hazards and risk of upset to people. The majority of facilities that would be affected by the proposed rule already have natural gas pipeline infrastructure for natural gas delivery. Natural gas burning devices must meet American National Standards Institute (ANSI) standards. Compliance with applicable federal, state and local regulatory requirements for the design and installation of natural gas devices would make the risk of accidental release less than significant. Further, Rule 6-3 includes an exemption from Rule 6-3 for wood-burning devices in areas where natural gas service is not available; therefore, Rule 6-3 will not require the installation of new natural gas utility lines or increase the hazards related to the use of natural gas.

c. The proposed rule would not generate hazardous emissions, handling of hazardous or acutely hazardous materials, substances or waste within one-quarter mile of an existing or proposed school. The use of compliant wood-burning devices in new development and during curtailment periods would not generate as many hazardous emissions as non-compliant wood-burning devices. Replacement of wood-burning devices with electric devices would reduce hazardous emissions or hazardous materials associated with wood burning.

Replacement of wood-burning devices with natural gas devices could increase risk of explosion. However, since natural gas devices would require building permits, compliance with federal, state, and local regulatory requirements for the design and installation of natural gas devices would limit the risk of accidental release to the degree that the risk would be expected to be less than significant regarding schools.

- d. The proposed rule would restrict the type of wood-burning devices at new residences and commercial operations. Government Code §65962.5 is related to hazardous material sites at industrial facilities. The proposed rule would affect residences and commercial facilities such as hotels, restaurants, lodges, etc., which are typically not associated with hazardous waste sites. Therefore, commercial facilities and residences would not normally be included on the list of hazardous material sites compiled pursuant to Government Code §65962.5. As a result, Rule 6-3 is not expected to affect any facilities included on a list of hazardous material sites and, therefore, would not create a significant hazard to the public or environment.
- e f. The proposed rule would not result in a safety hazard for residents or workers within two miles of a public airport, a public use airport, or a private air strip. The use of compliant wood-burning, or alternative, devices in new development would not generate as many hazardous emissions as non-compliant wood-burning devices. Replacement of wood-burning devices with electric devices would reduce hazardous emissions or hazardous materials from wood burning.

Replacement of wood-burning devices with natural gas devices could increase risk of explosion. However, since natural gas devices would require building permits, compliance with federal, state, and local regulatory requirements for the design and installation of natural gas devices would limit the risk of accidental release to the degree that the risk would be expected to be less than significant regarding public airports or private air strip.

- g. No impacts on emergency response plans are anticipated from the proposed rule. Wood-burning devices or their alternatives are not typically major components of any evacuation or emergency response plan. The proposed rule neither requires nor is likely to result in activities that would impact the emergency response plan. No major construction activities are expected from the proposed rule. Therefore, no significant adverse impacts on emergency response plans is expected.
- No increase in hazards related to wildfires is anticipated from the h. proposed rule that would apply to existing structures utilizing compliant wood-burning devices. The proposed rule will not create new residential or commercial land use projects. Any new development that might occur in the District would occur for reasons other than the proposed rule. New land use project would require a CEOA analysis that would evaluate wildfire risks. Mitigation measures would be required to reduce impacts to the maximum extent possible if the analysis determined such risks to be significant. Proposed Rule 6-3 is not expected to reduce the amount of brush cleared in wildfire hazard areas as the brush clearing is generally required for compliance with fire codes. The burning of brush in wood burning devices under proposed Rule 6-3 could still be accomplished, as long as the brush is seasoned and not burned on prohibited days. Most wood brush from private property that would be burned is seasoned before burning to produce a desirable (hot) fire. As Rule 6-3 would only provide minor and sporadic delays in burning, no significant impacts are expected.

Based on these considerations, significant adverse hazards and hazardous materials are not anticipated and will not be further analyzed in a Draft EIR. Since no significant hazard and hazardous materials impacts were identified, no mitigation measures are necessary or required.

Bay Area Air Quality Management District

		Potentially Significant Impact	Less than Significant with Mitigation Incorporated	Less-than- Significant Impact	No Impact
VIII.	HYDROLOGY AND WATER QUALITY.				
	Would the project:				
a.	Violate any water quality standards or waste discharge requirements?				V
b.	Substantially deplete groundwater supplies or interfere substantially with groundwater recharge, resulting in a net deficit in aquifer volume or a lowering of the local groundwater table level (e.g., the production rate of pre-existing nearby wells would drop to a level that would not support existing land uses or planned uses for which permits have been granted)?				Ø
c.	Substantially alter the existing drainage pattern of the site or area, including through the alteration of the course of a stream or river, in a manner that would result in substantial erosion or siltation onsite or offsite?				M
d.	Substantially alter the existing drainage pattern of the site or area, including through the alteration of the course of a stream or river, or substantially increase the rate or amount of surface runoff in a manner that would result in flooding onsite or offsite?				M
e.	Create or contribute runoff water that would exceed the capacity of existing or planned stormwater drainage systems or provide substantial additional sources of polluted runoff?				Ø
f.	Otherwise substantially degrade water quality?				\checkmark
g.	Place housing within a 100-year flood hazard area, as mapped on a federal Flood Hazard Boundary or Flood Insurance Rate Map or other flood hazard delineation map?				Ø
h.	Place within a 100-year flood hazard area structures that would impede or redirect floodflows?				V
i.	Expose people or structures to a significant risk of loss, injury, or death involving flooding, including flooding as a result of the failure of a levee or dam?				V

		Potentially Significant Impact	Less than Significant with Mitigation Incorporated	Less-than- Significant Impact	No Impact
j.	Contribute to inundation by seiche, tsunami, or mudflow?				Ø

Setting

The BAAQMD covers all of Alameda, Contra Costa, Marin, San Francisco, San Mateo, Santa Clara, and Napa Counties and portions of southwestern Solano and southern Sonoma Counties. The area of coverage is vast (about 5,600 square miles) so that land uses and affected environment vary substantially throughout the area and include commercial, industrial, residential, agricultural, and open space uses. Rule 6-3 would apply to all areas within the BAAQMD's jurisdiction.

Reservoirs and drainage streams are located throughout the area and discharge into the Bays. Marshlands incised with numerous winding tidal channels containing brackish water are located throughout the area under BAAQMD jurisdiction.

Discussion of Impacts

a - j. Rule 6-3 would limit the installation of new, and replacement of existing wood-burning devices in the District to compliant wood-burning devices. Compliant wood-burning devices do not use water for any reason, nor do they generate wastewater. Any construction activities regarding replacement of non-compliant wood-burning devices would be minor and would not require heavy equipment, so there would be no soil disturbance attributed to the proposed rule.

No impacts on hydrology/water quality resources are anticipated from the proposed rule. Because compliant wood-burning devices do not use water for any reason, the proposed rule would not require construction of additional water resource facilities, create the need for new or expanded water entitlements, of necessitate alteration of drainage patterns. The residences and commercial operations affected by the proposed rule are required to comply with wastewater discharge regulations. The requirement to utilize compliant wood-burning devices will have no impact on wastewater discharges, alter drainage patterns, create additional water runoff, place any additional structures

within 100-year flood zones or other areas subject to flooding, or contribute to inundation by seiche, tsunami or mudflow. No major construction activities are expected from the proposed rule and no new structures are required. Therefore, no significant adverse impacts on hydrology/water quality are expected.

Based on these considerations, significant adverse hydrology and water quality impacts are not anticipated and will not be further analyzed in a Draft EIR. Since no significant hydrology and water quality impacts were identified, no mitigation measures are necessary or required.

Bay Area Air Quality Management District

		Potentially Significant Impact	Less than Significant with Mitigation Incorporated	Less-than- Significant Impact	No Impact
IX.	LAND USE AND PLANNING.				
	Would the project:				
a.	Physically divide an established community?				\checkmark
b.	Conflict with any applicable land use plan, policy, or regulation of an agency with jurisdiction over the project (including, but not limited to, a general plan, specific plan, local coastal program, or zoning ordinance) adopted for the purpose of avoiding or mitigating an environmental effect?				M
c.	Conflict with any applicable habitat conservation plan or natural community conservation plan?				Ø

Setting

The BAAQMD covers all of Alameda, Contra Costa, Marin, Napa, San Francisco, San Mateo, and Santa Clara Counties, and potions of western Solano and southern Sonoma Counties. Because the area of coverage is so vast (approximately 5,600 square miles), land uses vary greatly and include commercial, industrial, residential, and agricultural uses. Rule 6-3 would apply to all areas within the BAAQMD's jurisdiction.

Discussion of Impacts

a-c. Rule 6-3 would not create any new development, but would restrict installation of wood-burning devices to compliant devices in new development and prohibit burning of non-compliant devices during curtailment periods. Thus, Rule 6-3 does not include any components that would mandate physically dividing an established community or generate additional development.

The proposed rule has no components which would affect land use plans, policies, or regulations. Regulating PM10 and PM2.5 emissions from wood-burning devices will not require local governments to alter land use and other planning considerations due to the proposed rule. Habitat conservation or natural community conservation plans, agricultural resources or operations, would not be affected by Rule 6-3, and divisions of existing communities would not occur. Therefore, current or planned

land uses with the District will not be significantly affected as a result of Rule 6-3.

Based on these considerations, significant adverse land use impacts are not anticipated and will not be further analyzed in a Draft EIR. Since no significant land use impacts were identified, no mitigation measures are necessary or required.

Bay Area Air Quality Management District

		Potentially Significant Impact	Less than Significant with Mitigation Incorporated	Less-than- Significant Impact	No Impact
X.	MINERAL RESOURCES.				
	Would the project:				
a.	Result in the loss of availability of a known mineral resource that would be of value to the region and the residents of the state?				Ø
b.	Result in the loss of availability of a locally important mineral resource recovery site delineated on a local general plan, specific plan, or other land use plan?				V

Setting

The BAAQMD covers all of Alameda, Contra Costa, Marin, Napa, San Francisco, San Mateo, and Santa Clara Counties, and potions of western Solano and southern Sonoma Counties. Because the area of coverage is so vast (approximately 5,600 square miles), land uses vary greatly and include commercial, industrial, residential, and agricultural uses. Rule 6-3 would apply to all areas within the BAAQMD's jurisdiction.

Discussion of Impacts

a–b. The proposed rule is not associated with any action that would result in the loss of availability of a known mineral resource that would be of value to the region and the residents of the state, or of a locally important mineral resource recovery site delineated on a local general plan, specific plan, or other land use plan. The proposed rule is not expected to create new development or result in construction outside any existing facility. Therefore, no significant impact to mineral resources is anticipated as a result of Rule 6-3.

Based on these considerations, significant adverse impacts to mineral resources are not anticipated and will not be further analyzed in a Draft EIR. Since no significant mineral resources impacts were identified, no mitigation measures are necessary or required.

Bay Area Air Quality Management District

		Potentially Significant Impact	Less than Significant with Mitigation Incorporated	Less-than- Significant Impact	No Impact
XI.	NOISE.				
	Would the project:				
a.	Expose persons to or generate noise levels in excess of standards established in a local general plan or noise ordinance or applicable standards of other agencies?				Ø
b.	Expose persons to or generate excessive groundborne vibration or groundborne noise levels?				
c.	Result in a substantial permanent increase in ambient noise levels in the project vicinity above levels existing without the project?				V
d.	Result in a substantial temporary or periodic increase in ambient noise levels in the project vicinity above levels existing without the project?				V
e.	Be located within an airport land use plan area, or, where such a plan has not been adopted, within two miles of a public airport or public use airport and expose people residing or working in the project area to excessive noise levels?				Ø
f.	Be located in the vicinity of a private airstrip and expose people residing or working in the project area to excessive noise levels?				V

Setting

The BAAQMD covers all of Alameda, Contra Costa, Marin, Napa, San Francisco, San Mateo, and Santa Clara Counties, and potions of western Solano and southern Sonoma Counties. Because the area of coverage is so vast (approximately 5,600 square miles), land uses vary greatly and include commercial, industrial, residential, and agricultural uses. Rule 6-3 would apply to all areas within the BAAQMD's jurisdiction.

Discussion of Impacts

a. Rule 6-3 would restrict installation of wood-burning devices in new development and prohibit use of non-compliant wood

burning devices during curtailment periods. Since no heavyduty equipment is required to install compliant devices, noise impacts associated with the proposed rule are expected to be minimal. Operation of compliant wood-burning devices may require the addition of blowers or exhaust fans. Blowers and exhaust fans would be regulated by local building permits and are similar in some respects to those used in household water heaters. Noise from these systems, both indoors and outdoors, is expected to be limited to acceptable levels by the building permit process. Therefore, residences and commercial operations affected by the proposed rule are not expected to have a significant adverse affect on local noise control laws or ordinances.

- b. Rule 6-3 is not expected to generate or expose people to excessive groundborne vibration or groundborne noise. Equipment used to install wood-burning devices in new or existing residences or commercial operations are not in any way expected to generate vibrations.
- c. Rule 6-3 is not expected to result in a substantial permanent increase in ambient noise levels in the District. The proposed rule would not create new development. Compliant equipment and non-compliant equipment operate at similar noise levels, and are designed to be operated in residences and commercial facilities (e.g., hotels, restaurants, etc.), where operators are protected by noise regulations, and residences will not tolerate excessive noise levels. Permanent increases in noise levels are not anticipated as a result of the proposed rule.
- d. Rule 6-3 is not expected to increase periodic or temporary ambient noise levels to levels existing prior to the proposed rule. The installation or replacement of wood-burning devices in new facilities would require minor construction activities and would not require the use of heavy equipment. Operational noise levels are expected to be equivalent to existing noise levels as discussed earlier.
- e., f. Implementation of Rule 6-3 would require only minor construction in existing facilities, and does not require the use of heavy equipment for installation in new or existing residences or commercial operations. No new noise impacts are expected from any existing facilities during construction or operation regardless of their proximity to a public/private airport. Thus, people residing or working in the vicinities of public/private airports are not expected to be exposed to excessive noise levels due to the proposed project.

Based on these considerations, significant adverse noise impacts are not anticipated and will not be further analyzed in a Draft EIR. Since no significant noise impacts were identified, no mitigation measures are necessary or required.

Bay Area Air Quality Management District

		Potentially Significant Impact	Less than Significant with Mitigation Incorporated	Less-than- Significant Impact	No Impact
XII.	POPULATION AND HOUSING.				
	Would the project:				
a.	Induce substantial population growth in an area, either directly (e.g., by proposing new homes and businesses) or indirectly (e.g., through extension of roads or other infrastructure)?				
b.	Displace a substantial number of existing housing units, necessitating the construction of replacement housing elsewhere?				Ø
c.	Displace a substantial number of people, necessitating the construction of replacement housing elsewhere?				Ø

Setting

The BAAQMD covers all of Alameda, Contra Costa, Marin, Napa, San Francisco, San Mateo, and Santa Clara Counties, and potions of western Solano and southern Sonoma Counties. Because the area of coverage is so vast (approximately 5,600 square miles), land uses vary greatly and include commercial, industrial, residential, and agricultural uses. Rule 6-3 would apply to all areas within the BAAQMD's jurisdiction.

Discussion of Impacts

a-c. The proposed rule is not expected to result in the construction of new facilities or the displacement of housing or people. Implementation of the proposed rule will result require that new development install compliant wood-burning devices and restricts wood-burning devices during curtailment periods development. These modifications and restrictions would not induce growth or displace housing or people in any way. The proposed rule is not expected to result in significant adverse affects on population or housing.

Based on these considerations, significant adverse impacts on population and housing are not anticipated and will not be further analyzed in a Draft EIR. Since no significant population and housing impacts were identified, no mitigation measures are necessary or required.

Bay Area Air Quality Management District

Chapter 2

		Less than Significant			
		Potentially Significant Impact	with Mitigation Incorporated	Less-than- Significant Impact	No Impact
XIII.	PUBLIC SERVICES.				
	Would the project:				
a.	Result in substantial adverse physical impacts associated with the provision of new or physically altered governmental facilities or a need for new or physically altered governmental facilities, the construction of which could cause significant environmental impacts, in order to maintain acceptable service ratios, response times, or other performance objectives for any of the following public services:				
	Fire protection?				\checkmark
	Police protection?				V
	Schools?				V
	Parks?				V
	Other public facilities?				\checkmark

Setting

The BAAQMD covers all of Alameda, Contra Costa, Marin, Napa, San Francisco, San Mateo, and Santa Clara Counties, and potions of western Solano and southern Sonoma Counties. Because the area of coverage is so vast (approximately 5,600 square miles), land uses vary greatly and include commercial, industrial, residential, and agricultural uses. Rule 6-3 would apply to all areas within the BAAQMD's jurisdiction.

Given the large area covered by the BAAQMD, public services are provided by a wide range of entities. Fire protection and police protection/law enforcement services within the BAAQMD is provided by various districts, organizations, and agencies. There are several school districts, private schools, and park departments within the BAAQMD. Public facilities within the BAAQMD are managed by different county, city, and special-use districts.

Discussion of Impacts

- a., b. The facilities affected by the proposed rule are not expected to require any new or additional public services. As shown in Section VII – Hazards and Hazardous Material of this Initial Study, the use of compliant wood burning appliances is not expected to generate significant explosion or fire hazard impacts so no increase in fire protection services is expected. Rule 6-3 is not expected to have any adverse effects on local police departments and require additional police services as it would only require the installation of compliant woodburning devices for new development. Rule 6-3 would not require the development and these projects would be built regardless of whether or not Rule 6-3 is in effect. Therefore, no significant adverse fire and police protection impacts from the proposed rule are expected.
- c., d. As discussed in Section XII, Population and Housing, implementing Rule 6-3 would not induce population growth. Therefore, with no increase in local population anticipated, additional demand for new or expanded schools or parks is not anticipated. As a result, no significant adverse impacts are expected to local schools or parks.
- e. Besides building permits, there is no other need for government services. The proposal would not result in the need for new or physically altered government facilities in order to maintain acceptable service ratios, response times, or other performance objectives. There will be no increase in population as a result of implementing Rule 6-3, therefore, no need for physically altered government facilities.

Based on these considerations, significant adverse impacts on public services are not anticipated and will not be further analyzed in a Draft EIR. Since no significant public services impacts were identified, no mitigation measures are necessary or required.

Appendix A - Notice of Preparation and Initial Study

Bay Area Air Quality Management District

		Potentially Significant Impact	Less than Significant with Mitigation Incorporated	Less-than- Significant Impact	No Impact
XIV.	RECREATION.				
	Would the project:				
a.	Increase the use of existing neighborhood and regional parks or other recreational facilities such that substantial physical deterioration of the facility would occur or be accelerated?				
b.	Include recreational facilities or require the construction or expansion of recreational facilities that might have an adverse physical effect on the environment?				V

Setting

The BAAQMD covers all of Alameda, Contra Costa, Marin, Napa, San Francisco, San Mateo, and Santa Clara Counties, and potions of western Solano and southern Sonoma Counties. Because the area of coverage is so vast (approximately 5,600 square miles), land uses vary greatly and include commercial, industrial, residential, and agricultural uses. Rule 6-3 would apply to all areas within the BAAQMD's jurisdiction.

Discussion of Impacts

a–b. Rule 6-3 has no provisions affecting land use plans, policies, or regulations. The proposed project would not increase or redistribute population and, therefore, would not increase the demand for or use of existing neighborhood and regional parks or other recreational facilities or require the construction of new or the expansion of existing recreational facilities. Therefore, implementation of Rule 6-3 is not expected to have any significant adverse impacts on recreation.

Based on these considerations, significant adverse impacts on recreation are not anticipated and will not be further analyzed in a Draft EIR. Since no significant recreation impacts were identified, no mitigation measures are necessary or required.

Appendix A - Notice of Preparation and Initial Study

Bay Area Air Quality Management District

		Potentially Significant Impact	Less than Significant with Mitigation Incorporated	Less-than- Significant Impact	No Impact
XV.	TRANSPORTATION/TRAFFIC.				
	Would the project:				
a.	Cause an increase in traffic that is substantial in relation to the existing traffic load and capacity of the street system (i.e., result in a substantial increase in the number of vehicle trips, the volume- to-capacity ratio on roads, or congestion at intersections)?				M
b.	Cause, either individually or cumulatively, exceedance of a level-of-service standard established by the county congestion management agency for designated roads or highways?				V
c.	Result in a change in air traffic patterns, including either an increase in traffic levels or a change in location that results in substantial safety risks?				Ø
d.	Substantially increase hazards because of a design feature (e.g., sharp curves or dangerous intersections) or incompatible uses (e.g., farm equipment)?				Ø
e.	Result in inadequate emergency access?				\checkmark
f.	Result in inadequate parking capacity?				\checkmark
g.	Conflict with adopted policies, plans, or programs supporting alternative transportation (e.g., bus turnouts, bicycle racks)?				Ø

Setting

The BAAQMD covers all of Alameda, Contra Costa, Marin, Napa, San Francisco, San Mateo, and Santa Clara Counties, and potions of western Solano and southern Sonoma Counties. Because the area of coverage is so vast (approximately 5,600 square miles), land uses vary greatly and include commercial, industrial, residential, and agricultural uses. Rule 6-3 would apply to all areas within the BAAQMD's jurisdiction.

Transportation infrastructure within the BAAQMD ranges from single-lane roadways to multilane interstate highways. Transportation systems between major hubs are located within and outside the BAAQMD, including railroads,

Bay Area Air Quality Management District

airports, waterways, and highways. Localized modes of travel include personal vehicles, busses, bicycles, and walking.

Discussion of Impacts

- a., b. Additional traffic or significant increases of staffing at existing residential or commercial facilities that would result in changes to traffic patterns or levels is not expected. The proposed rule would not involve any activities that would alter air traffic patterns; substantially increase hazards caused by design features; result in inadequate parking capacity; or conflict with adopted policies, plans, or programs supporting alternative transportation. Therefore, no significant adverse impacts resulting in changes to traffic patterns or levels of service at local intersections are expected.
- c. The proposed rule could result in minor modifications to existing residences and commercial operations as well as restrictions on the type of wood-burning devices to be installed in new development. The proposed rule is not expected to involve the delivery of materials via air so no increase in air traffic is expected.
- d., e. The proposed rule is not expected to increase traffic hazards or create incompatible uses. No affect on emergency access to affected residences or commercial facilities is expected from adopting the proposed rule. Utilizing compliant wood-burning devices versus non-compliant devices is not expected to have a significant adverse impact on traffic hazards, create incompatible uses or emergency access.
- f. No changes are expected to parking capacity at or in the vicinity of affected facilities as Rule 6-3 only pertains to wood-burning devices. No increase in permanent workers is expected. Therefore, the proposed rule is not expected to result in significant adverse impacts on parking.
- g. The proposed rule affects wood-burning devices and is not expected to conflict with adopted policies, plans, or programs supporting alternative transportation modes (e.g., bus turnouts, bicycle racks).

Based on these considerations, significant adverse transportation and traffic impacts are not anticipated and will not be further analyzed in a Draft EIR. Since no significant transportation and traffic impacts were identified, no mitigation measures are necessary or required.

Appendix A - Notice of Preparation and Initial Study

Bay Area Air Quality Management District

		Potentially Significant Impact	Less than Significant with Mitigation Incorporated	Less-than- Significant Impact	No Impact
XVI.	UTILITIES AND SERVICE SYSTEMS.				
	Would the project:				
a.	Exceed wastewater treatment requirements of the applicable Regional Water Quality Control Board?				V
b.	Require or result in the construction of new water or wastewater treatment facilities or expansion of existing facilities, the construction of which could cause significant environmental effects?				V
c.	Require or result in the construction of new stormwater drainage facilities or expansion of existing facilities, the construction of which could cause significant environmental effects?				
d.	Have sufficient water supplies available to serve the project from existing entitlements and resources, or would new or expanded entitlements be needed?				
e.	Result in a determination by the wastewater treatment provider that serves or may serve the project that it has adequate capacity to serve the project's projected demand in addition to the provider's existing commitments?				V
f.	Be served by a landfill with sufficient permitted capacity to accommodate the project's solid waste disposal needs?				
g.	Comply with federal, state, and local statutes and regulations related to solid waste?				Ø

Setting

The BAAQMD covers all of Alameda, Contra Costa, Marin, Napa, San Francisco, San Mateo, and Santa Clara Counties, and potions of western Solano and southern Sonoma Counties. Because the area of coverage is so vast (approximately 5,600 square miles), land uses vary greatly and include commercial, industrial, residential, and agricultural uses. Rule 6-3 would apply to all areas within the BAAQMD's jurisdiction.

Discussion of Impacts

- a-e. The proposed rule is restricted to both the installation of new, and replacement of existing wood-burning devices, with compliant devices. These regulations regarding wood-burning devices will not generate or affect wastewater, stormwater or stormwater drainage, and will not require water or affect water supplies. No increases in demand for public utilities are expected as a result of the proposed rule.
- Rule 6-3 would require the installation of compliant woodf., g. burning devices and generally would not generate additional waste. Rule 6-3 could encourage the replacement of existing devices with newer compliant devices. As existing devices are replaced, their disposal is expected to be categorized as solid waste. Solid waste is either recycled or disposed of in landfills. Rule 6-3 is not expected to generate any significant increase in solid waste. Since any facilities would be replacing their noncompliant wood burning devices because of a remodel, not because of Rule 6-3, compliant wood burning devices installed during remodels and non-wood burning devices installed in new development are not expected to generate any more solid waste than non Rule 6-3 compliant devices. In fact, natural gas burning devices would not generate solid waste (e.g., wood ash). Therefore, no significant adverse impacts are expected to solid waste as a result of the proposed rule.

Based on these considerations, significant adverse utilities and service system impacts are not anticipated and will not be further analyzed in a Draft EIR. Since no significant utilities and service system impacts were identified, no mitigation measures are necessary or required.

Appendix A - Notice of Preparation and Initial Study

Bay Area Air Quality Management District

		Potentially Significant Impact	Less than Significant with Mitigation Incorporated	Less-than- Significant Impact	No Impact
XVII.	MANDATORY FINDINGS OF SIGNIFICANCE				
a.	Does the project have the potential to degrade the quality of the environment, substantially reduce the habitat of a fish or wildlife species, cause a fish or wildlife population to drop below self-sustaining levels, threaten to eliminate a plant or animal community, reduce the number or restrict the range of a rare or endangered plant or animal, or eliminate important examples of the major periods of California history or prehistory?				
b.	Does the project have impacts that are individually limited but cumulatively considerable? ("Cumulatively considerable" means that the incremental effects of a project are considerable when viewed in connection with the effects of past projects, the effects of other current projects, and the effects of probable future projects.)	N			
с.	Does the project have environmental effects that will cause substantial adverse effects on human beings, either directly or indirectly?				

Discussion of Impacts

- a. Rule 6-3 is not expected to create any new development. Because the rule will not require development, the proposed rule does not have the potential to degrade the quality of the environment, substantially reduce the habitat of a fish or wildlife species, cause a fish or wildlife population to drop below selfsustaining levels, threaten to eliminate a plant or animal community, reduce the number or restrict the range of a rare or endangered plant or animal, or eliminate important examples of the major periods of California history or prehistory. Therefore, no significant adverse impacts are expected as a result of the proposed rule.
- b. Even though the proposed rule is expected to result in a decrease in particulate matter emissions providing an air quality benefit, the proposed project may result in an increase in greenhouse gas emissions generating a potential impact on global climate

change. Therefore, there is the potential for cumulative greenhouse gas impacts which will be evaluated in a Draft EIR. Rule 6-3 is not expected to generate any project-specific significant environmental impacts and is not expected to cause cumulative impacts in conjunction with any other environmental resources. Therefore, an EIR will be prepared to address air quality impacts associated with greenhouse gas emissions.

c. Other than greenhouse gas impacts, Rule 6-3 is not expected to cause significant adverse effects on human beings. In fact Rule 6-3 is expected to reduce particulate matter emissions, reduce exposure to particulate matter, and reduce health impacts associated with exposure to particulate matter. Adoption of the rule is not expected to create significant adverse impacts on air quality. From the proceeding analyses, significant adverse impacts on aesthetics, agricultural resources, biological resources, cultural resources, geology and soils, hazards and hazardous materials, hydrology and water quality, land use and planning, mineral resources, noise, population and housing, public services, recreation, utility and service systems, and transportation and traffic are not an expected result from adoption of Rule 6-3.

APPENDIX B

RESPONSE TO COMMENTS RECEIVED ON THE DRAFT ENVIRONMENTAL IMPACT REPORT

APPENDIX B

FINAL ENVIRONMENTAL IMPACT REPORT

BAY AREA AIR QUALITY MANAGEMENT DISTRICT REGULATION 6, RULE 3, WOOD-BURNING DEVICES

COMMENTS AND RESPONSES TO COMMENTS

INTRODUCTION

This Appendix, together with other portions of the Draft Environmental Impact Report (Draft EIR), constitute the Final EIR for the proposed BAAQMD Regulation 6, Rule 3, Wood-Burning Devices Project.

The Draft EIR was circulated for a 45-day public review and comment period on May 5, 2008 and ending June 18, 2008. The Draft EIR is available at the Bay Area Air Quality Management District (BAAQMD), 939 Ellis Street, San Francisco, California 94109, or by phone at (415) 749-5172. The Draft EIR can also be downloaded by contacting the BAAQMD's web pages at:

http://www.baaqmd.gov/pln/ruledev/regulatory_public_hearings.htm.

The Draft EIR contained a detailed project description, the environmental setting for each environmental resource where the NOP/IS determined there was a potential significant adverse impact, an analysis of the potentially significant environmental impacts including cumulative impacts, project alternatives, mitigation measures, and other areas of discussion as required by CEQA. The discussion of the project-related and cumulative environmental impacts included a detailed analysis of air quality and greenhouse gas emissions.

The BAAQMD received three comment letters on the Draft EIR during the public comment period. The comment letters and responses to the comments raised in those letters are provided in this appendix. The comments are bracketed and numbered. The related responses are identified with the corresponding number and are included following each comment letter.

From: Robert Poindexter [mailto:bob@epoindexter.com] Sent: Thursday, May 22, 2008 11:46 AM To: Eric Pop Subject: Comments to the Draft EIR on proposed Regulation 6, Rule 3: Wood Burning Devices

Pursuant to The California Environmental Quality Act I am submitting these comments to BAAQMD in connection with the Draft Environmental Impact Report prepared for BAAQMD for purposes of its proposed Regulation 6, Rule 3. I ask that the District consider these comments and make them part of the Environmental Impact Report. Also, please advise me if there are any changes to the EIR or if the District takes any action with respect to the EIR. Finally, I would appreciate it if you would send me a response to this email to confirm that you have received my comments.

I believe the Draft Environmental Impact Report (EIR) prepared for BAAQMD for purposes of its proposed Regulation 6, Rule 3 contains some substantial errors in connection with its conclusion that greenhouse gas (GHG) emissions will not increase as a result of Rule 6-3.

The EIR relied heavily on a 2003 study by the Australian Greenhouse Office (http://www.greenhouse.gov.au/nrm/publications/pubs/firewood.pdf) that was designed to compare GHG emissions from wood burned for domestic heating to GHG emissions from domestic heating from nonrenewable sources such as natural gas. The Australian study looked at wood collected from three different sources, remnant woodlands, managed native forests and new wood plantations. The study considered the loss of carbon sequestered in the woodlands and forests as a result of the harvesting of firewood as well as the cost of transportation and processing. In each case the study found that the use of firewood for domestic heating resulted in less GHG emissions that nonrenewable heating sources. Overall the Australian study concluded "in terms of limiting net greenhouse gas emissions, firewood is generally more favorable for domestic heating than other non-renewable sources of energy."

The EIR calculates that the proposed Rule 6-3 would cause fireplace users to resort to their gas furnaces and, with full compliance, result in as much as an additional 31,900 metric tons of CO2, a greenhouse gas, being introduced into the atmosphere annually. Despite this finding the District concludes that its proposed fireplace restrictions would not result in any increase in greenhouse gas emissions. How did the EIR reach a conclusion so different from the Australian study upon which it relied so heavily? The EIR investigators made the assumption that all of the wood being used in fireplaces was being sourced by the elimination of woodlands and that the loss of those trees (and the CO2 being sequestered in them) offset the benefit derived from heating with wood. The District does not cite any basis for its assumption that woodlands are being eliminated in order to provide fuel for fireplaces. The only investigation on this issue disclosed in the EIR is that researchers reviewed firewood dealer advertising. The EIR itself contradicts the District's assumption stating that much of the loss of woodlands in the Bay Area is

1-1

1 - 2

1-3

due to urban growth, conversion of land to vineyards and Sudden Oak Death, all activities that would occur regardless of fireplace use.	1-3 concluded
I conducted a survey of all firewood dealers listed in the June 2007 AT&T yellow pages for Marin County. A summary of the information provided from all such dealers who were willing to provide information follows:	
Bear Bottom Farms, 508 De Carlo Ave., Richmond, CA, (415) 454-2917 Contact: Don Podesto, manager	
They sell approximately 2,500 cords/year. Approximately 60% is almond, 30% walnut and 5% cherry and 5% other. The almond, walnut and cherry wood principally comes from farmers in the central valley who tear out old trees and replace them with younger trees in order to improve production. Approximately 90% is replanted. The farmer will typically pay to have the trees removed and cut into pieces and the wood is sold to firewood dealers. The farmer's removal costs are typically about equal to what is paid by firewood dealers. Sometimes the wood is just turned into chips in which case the farmer incurs a substantial net expense.	
This dealer regularly gets calls from tree services offering oak and other wood for free but the offers are rejected because those woods are incompatible with the operation.	1-4
Marin Resource Recovery Center, 565 Jacoby St., San Rafael, CA, (415) 860-2601 Contact: Joe Garbarino, manager	
They sell 300 to 350 cords/year. Approximately 60% pine, 15% eucalyptus, 15% bay, 10% oak. All wood is brought to them as refuse for disposal. He cuts and dries the wood before selling.	
(Note: This firewood seller is not listed in the AT&T yellow pages. I included them because it is where I have sourced my firewood for the past few years.)	
Valley Firewood, (415) 302-9797	

Contact: Angel Loza, manager

They sell approximately 250 cords/year. Approximately 70% is almond, walnut, cherry and 30% is oak. The fruit and nut wood comes from farmers who are replacing old trees with younger trees or changing crops. The oak comes from agricultural land where the rancher is thinning pastureland. In both cases it is believed the farmer/rancher has the land cleared in exchange for the firewood or pays some net amount to have the land cleared.

Country Boy Firewood, (415) 279-2272 Contact: Louis, manager

> This dealer is unwilling to disclose annual sales for competitive reasons. Approximately 30% oak, 20% eucalyptus, 20% madrone, 20% soft woods and 10% other. All of the wood is sourced from arborists and tree trimmers who want to dispose of the wood. He believes substantially all of the trees are removed because they present a hazard or they have already fallen. He does not pay for any of the wood unless it has been cut to size and split, in which case he will pay to cover the cost of that additional service.

Fessenden Firewood, Hoffman and 30th St., Richmond, CA, (510) 236-4789

Bruce Fessenden, manager

This dealer sells roughly 2,500 cords/year. Sales are approximately 50% nut tree wood and 50% Oak. The nut tree wood comes from the central valley and is the result of farmers replacing old trees with younger trees. He believes the farmers come close to break even on the tree removal. The Oak comes from large ranches in the Red Bluff – Redding area. The ranchers thin overgrown woodlands for agricultural reasons. Ranchers also receive approximately \$30 to \$35 per cord. There is no clear cutting that he is aware of. He believes California Dept. of Fish and Game oversees the tree cutting and requires a permit before cutting can take place.

None of the firewood dealers interviewed provided any support for the EIR assumption that for each cord of firewood being burned in the Bay Area there is an equivalent reduction in California's remnant woodlands. In truth, the survey described above indicates that substantially all of the firewood being sold comes from trees that are being removed for economic and safety reasons that are unrelated to domestic wood burning and would occur in the absence of domestic wood burning. Only the oak coming from northern California results in any remuneration to the landholder and that appears to be a case of sustainably managed woodlands, similar to the situation found in the Australian greenhouse Office study. There is no evidence to support the assumption in the EIR that woodlands are being "reduced" to supply firewood for the Bay Area. The EIR improperly allocated the loss of the trees (and their sequestered CO2) to households burning wood for heat. This resulted in a gross understatement of the GHG emissions that would result from the adoption of Rule 6-3. The GHG emission analysis in the EIR should be recalculated with only GHG emissions arising from the cutting and transportation of firewood being allocated to the firewood used for domestic heating.

A second error in the EIR results from the fact that the EIR assumes that there are only two types of wood burning appliances used for heating homes, wood stoves with an efficiency of 70% and fireplaces with an efficiency of 10%. The Australian Greenhouse Office study, upon which the EIR relies so heavily, indicates the efficiency of a fireplace can be significantly better if it is equipped with an insert. The Australian study used the following efficiencies of wood burning appliances: open fireplace 10%, open fire insert 30%, slow combustion insert 60%, non-air tight potbelly stoves 40% and slow combustion stoves 70%. The EIR erroneously assumes all fireplaces have an efficiency of only 10% and the erroneous assumption has the effect of understating the GHG emissions that would result from the adoption of Rule 6-3. The EIR should include a statistically relevant survey of the types of wood burning appliances being used by households so that the efficiencies of those appliances can be accurately calculated.

A third error in the EIR results from the fact that the EIR assumes that a household heating with a wood burning appliance would use the same number of Btu as that same household would use when it is heating with natural gas. While wood burning appliances are capable of heating only a limited space, natural gas furnaces are typically designed to heat the entire home. When a household that is relying on a wood burning appliance for heat is forced by Rule 6-3 to switch to a natural gas furnace that household may be required to heat the entire home and this would presumably require significantly more Btu of heat. While there are gas-heating appliances that are capable of heating a small space similar to a wood-burning appliance, the EIR unjustifiably assumes they are available to every household. The EIR offers no evidence to support that assumption. The assumption in the EIR that households will require the same Btu of useable heat whether heating with wood or natural gas results in an erroneously low calculation of the GHG emissions that will result from the adoption of Rule 6-3. The EIR should include a statistically relevant survey of households regarding the heating appliances that are

1-4 concluded

1-5

available and how wood burning and gas heating appliances are used so that the GHG emissions from the adoption of Rule 6-3 can be accurately calculated.

In conclusion, BAAQMD's effort to improve Bay Area air quality through proposed Rule 6-3 is a laudable objective. Whether Rule 6-3 will truly be in the public's best interest can be determined only if the adverse effects from the Rule are accurately assessed. Global warming as a result of GHG emissions is being recognized as an increasingly serious environmental threat that is expected to have an adverse effect on millions of people over multiple generations. Underestimating the extent to which Rule 6-3 will contribute to global warming is a disservice to the public and handicaps well intentioned policy makers. I urge BAAQMD to correct the errors in the draft EIR before proceeding with a final consideration of Rule 6-3.

Robert R. Poindexter 23 Stetson Avenue Corte Madera, CA 94925 (415) 924-8376 1-6 concluded

COMMENT LETTER NO. 1 ROBERT POINDEXTER, CITIZEN MAY 22, 2008

General Response

The draft EIR concludes that rule provisions prohibiting burning wood on days when air quality is unhealthy would not increase greenhouse gas emissions even though natural gas would have to be burned instead of wood on those days. The EIR reaches this conclusion because (1) the available evidence shows that a significant portion of the firewood burned in the San Francisco Bay Area comes from sources that are not "carbon neutral," and therefore no different than burning natural gas in terms of greenhouse gas consequences, and (2) much of the wood is burned in inefficient fireplaces¹ that would require large quantities of wood to produce the same heat produced by the relatively efficient burning of natural gas in a gas furnace.

The commenter argues that there would be an increase in GHG emissions because much of the wood comes from activities that would occur regardless of fireplace use, such as thinning of ranch land, tree trimming and removal by arborists, and loss of trees to sudden oak death. But this argument appears to involve a misunderstanding of "carbon neutrality" as is applies to the carbon cycle for trees. Burning wood can be said to be "carbon neutral" when the carbon dioxide released by burning wood is balanced by carbon dioxide removed from the atmosphere through photosynthesis in replacement trees. Only if a harvested tree is replaced by a new tree is there any carbon "credit." Without this credit, burning firewood increases GHG emissions both when the firewood is harvested (by removing a carbon sequestration mechanism) and when it is burned (by releasing carbon bound up in the wood). Under these circumstances, firewood becomes just another carbon-releasing fuel, except that it typically has lower heating efficiency than other fuels.

Instead of assuming "carbon neutrality" based on tree replacement, the commenter may be assuming that when wood comes from a waste stream that would otherwise go to a landfill, using the wood as a fuel reduces GHG emissions because it replaces natural gas that would otherwise be required. If the commenter is making this waste-streamdiversion argument, the argument relies on a further assumption that burning the wood releases carbon that would otherwise be released in the landfill, and it ignores the significant efficiency difference between burning wood and burning natural gas. However, U.S.D.A. Forest Service scientists have shown that wood deposited in a landfill will remain indefinitely with almost no decay and no release of carbon.² In addition, it takes a great deal of wood to generate the same heat as is generated by a small amount of natural gas, given the widespread use of inefficient fireplaces in the Bay Area. As a

¹ Of the 1.2 million wood burning appliances in the Bay Area, 1.1 million are fireplaces.

² J.A. Micales and K.E. Skog, "The Decomposition of Forest Products in Landfills," International Biodeterioration and Bidegradation, 39(2-3):145-158 (1997).

result, there is no basis for the argument that burning wood diverted from landfills instead of burning natural gas will reduce GHG emissions.

Because there are no simple answers in this area, the EIR relied in part on an Australian study in which scientists sought to model the complex carbon flows in three firewood production systems used in Australia.

Response 1-1

The commenter notes the EIR's citation of the Australian study and quotes its conclusion that "in terms of limiting GHG emissions, the use of firewood for domestic heating is generally more favorable than the use of other non-renewable sources of energy." However, the commenter fails to note that this conclusion applies to the specific scenarios analyzed and is not a general conclusion that burning firewood is always better than burning natural gas. The point made in the EIR (see pages 3-30 and 3-31) was that the sensitivity analysis in the Australian study showed that when dead and fallen wood is harvested from remnant woodland, and the wood is burned in open fireplaces, GHG emissions are higher than they are for burning natural gas, even though this wood harvesting is carried out in a sustainable manner. The authors of the Australian study specifically note this aspect of their study:

"Although our results do indicate that using firewood from woodlands was better than most other forms of domestic heating in terms of limiting emission of greenhouse gases, one must be careful when evaluating firewood use from woodlands. This is due to our sensitivity analysis indicating that emission of greenhouse gases would actually be equal to or higher than alternative forms of heating if growth rates were only 70% of our assumptions, and if tree mortality was slightly higher at 1.2% per year, or if the firewood was burnt in an open fireplace rather than in an open fire insert or another type of wood heater."

Response 1-2

Contrary to the commenter's assertions, the EIR does not state that the rule would result in as much as 31,900 metric tons of CO_2 annually. Instead, the EIR states that, <u>if burning</u> wood is assumed to be "carbon neutral," the increase would be of this magnitude. The EIR (see page 3-31) explains how available evidence shows this to be an invalid assumption and how more appropriate assumptions yield a conclusion that the rule would not increase GHG emissions.

Response 1-3

The commenter asserts that the EIR's conclusion that the rule would not increase GHG emissions is based on the assumption "that all of the wood being used in fireplaces was being sourced by the elimination of woodlands...." and that no basis was cited for the assumption "that woodlands are being eliminated to provide fuel for fireplaces." First,

this comment appears to reflect the misunderstanding discussed in the General Response above. In determining whether a carbon "credit" applies, it is appropriate to look to whether a harvested tree is replaced by a new tree, and it is irrelevant why the tree was cut down. If oak is being used as firewood in the context of a general decline in oak woodland acreage, one can reasonably assume that a carbon "credit" is unwarranted. The dealer advertising reviewed by the Air District and the dealer survey performed by the commenter document the use of oak³, and the studies cited in the EIR document the decline in oak acreage.

Second, the EIR's conclusion does not rely on an assumption that all wood burned is coming from the elimination of woodlands, and is therefore not carbon neutral. To the contrary, the EIR notes that even if a 40 percent credit is allowed (i.e., assume a reduction in GHG emissions of 40 percent for carbon sequestration by replacement trees), the use of natural gas would reduce GHG emissions, largely because of the significant difference in efficiency between fireplaces and natural gas furnaces. Based on the calculations in Table 3-11 in the EIR, GHG emissions would be higher for wood even if wood is given a GHG credit of 75 percent.

Response 1-4

The commenter states that his survey of firewood dealers does not support "the EIR assumption that for each cord of firewood being burned in the Bay Area there is an equivalent reduction in California remnant woodlands." First, as noted in Response 1-3, the EIR does not rely on such an assumption. Instead, the EIR assumes that burning wood is not necessarily carbon neutral and concludes that even if a significant GHG credit is allowed for some portion of the wood supply, GHG emissions are higher for burning wood given the relative inefficiency of wood combustion. The comment appears to reflect the commenter's assumption that carbon credits accrue because of the wood's status as "waste" (i.e., it was harvested for reasons other than to supply firewood) and that burning waste wood therefore produces lower GHG emissions than burning natural gas. But, as discussed in the General Response, carbon credits result from the replacement of harvested trees by new trees, and studies show that burning waste wood has much higher GHG impacts than placing it in a landfill.

The commenter's survey does support an assumption that some carbon credit is appropriate for some sources of wood. For example, if it is true that most wood from nut trees comes from replacement of old trees by new trees, as two survey responses suggest, then burning such wood may be carbon neutral. However, the survey does not support the commenter's claim that oak involves "sustainably managed woodlands, similar to the situation found in the Australian Greenhouse Office study" in light of the evidence cited in the draft EIR. The Australian study assumes sustainably harvested remnant woodlands, which would mean that there is no reduction in acreage. Even though the

³ In addition, a consultant to the Air District conducted random surveys of Bay Area residents in 2005, 2006, and 2007 regarding wood burning practices. Of those respondents burning natural wood logs, 70% burned oak, while 8% burned almond or fruitwood.

individual examples from the commenter's survey may involve thinning of oak woodland without a reduction in acreage, the studies cited by the EIR document an overall decline in California oak woodland acreage. The survey data therefore do not alter the conclusion of the EIR that, even if a significant carbon credit is allowed for wood, GHG emissions from burning wood are higher than from burning natural gas.

Response 1-5

The commenter claims that it is an "error" for the draft EIR to assume heating efficiencies of 10 percent for fireplaces and 70 percent for wood stoves. This comment is presumably directed at the Table 3-11 calculation of GHG emissions from burning wood and natural gas. The table includes footnotes explaining that, for purposes of the calculations in the table, wood stove heating efficiency is assumed to be 70 percent and fireplace heating efficiency is assumed to be 10 percent. Because the Australian GHG study used models that allowed use of a variety of efficiency assumptions for fireplaces and for wood stoves, the commenter asserts that reliance on a single figure for fireplaces "has the effect of understating the GHG emissions that would result from the adoption of Rule 6-3."

The comment provides no basis for doubting the general validity of the assumptions and calculations in the EIR. First, while it is true that fireplace efficiency may be increased by use of a fireplace insert (thereby reducing GHG emissions), the assumed efficiency of 10 percent is almost double the efficiency of 5.8 percent actually measured by Lawrence Berkeley Laboratory in a study that looked at the net heating efficiency of an open fireplace in Walnut Creek, California.⁴ It is therefore doubtful that the efficiency assumption for fireplaces overstates GHG emissions for fireplace burning, even assuming some use of fireplace inserts. Second, the EIR assumes an efficiency of 70 percent for all wood stoves despite the lower efficiency of 40 percent noted in the Australian study for some stoves. Conventional U.S. wood stoves have an average efficiency of 54 percent while EPA-certified wood stoves have an average efficiency of 68 percent.⁵ Use of the 70 percent figure for woodstoves therefore understates wood stove GHG emissions by overstating their efficiency. As a result, even if fireplace GHG emissions are lower than the calculations show, which the commenter has not demonstrated, wood stove GHG emissions are higher than the calculations show. The calculations in the EIR therefore rely on balanced assumptions in calculating GHG emissions from burning wood in fireplaces and wood stoves, while the commenter would have the EIR make only those assumptions that favor his argument.

⁴ M.P. Modera and R.C. Sonderegger, "Determination of In-Situ Performance of Fireplaces," University of California, Lawrence Berkeley Laboratory, report number LBL-10701, prepared for the U.S. Department of Energy (1980).

⁵ United Stated Environmental Protection Agency, AP 42, Fifth Edition, Compilation of Air Pollutant Emission Factors, Volume 1: Stationary, Point and Area Sources, Chapter 1, Section 1.10, "Residential Wood Stoves" (1996).

Response 1-6

The commenter asserts that in calculating the GHG impacts of prohibiting wood burning on days with unhealthy air quality, it is an "error" to assume that a home would require the same quantity of heat, regardless whether it comes from burning wood or from burning natural gas. The commenter states that wood-burning appliances are capable of heating only a small portion of a house while gas furnaces are typically designed to heat an entire home. The commenter then argues that "[w]hen a household <u>that is relying on a wood-burning appliance for heat</u> is forced by Rule 6-3 to switch to a natural gas furnace that household may be required to heat the entire home and this would presumably require significantly more Btu of heat." Implicit in this argument is an assumption that those who burn for heat typically turn the gas furnace off and use only a room heated by the fireplace or wood stove. The commenter suggests that the EIR should include a survey regarding how wood burning appliances are used.

The use of behavioral assumptions, such as the one advocated by the commenter, is unlikely to alter the conclusions of the EIR. The assumption proposed by the commenter would apply only to those households that burn wood for heat⁶. Assumptions would also have to be made about those households that burn wood for "ambience" rather than for heat. The Air District conducted surveys in 2005, 2006, and 2007, and the data show that roughly half of Bay Area residents burning wood do so for ambience. For these residents, it is reasonable to assume that the home's furnace continues to operate during wood burning. As a result, the heat from roughly half of the wood burned would not be replaced by GHG emissions from burning gas, since that gas is already being burned, and not as a consequence of the rule. Relying on this assumption, the EIR would assign no GHG emissions to half of the wood burned for ambience and roughly 15,000 metric tons per year for wood burned for heat (half the amount shown in Table 3-11). The EIR assumption that, in response to the rule, a gas furnace is turned on to replace wood heat in every case is therefore conservative and roughly doubles what the natural gas GHG emissions would be if "ambience" burning is addressed by an appropriate behavioral assumption.

If the commenter's behavioral assumption is also used (i.e., "entire home" heat quantities from natural gas replace "small space" heat quantities from wood), the GHG emissions from burning natural gas to replace that half of the wood burned for heat would be greater than assumed in the EIR. However, the increase would be unlikely to alter the EIR conclusion that the rule would not lead to an increase in GHG emissions. Emissions would have to go from 15,000 metric tons (assigning zero natural gas GHG emissions for "ambience" burning) to more than the roughly 130,000 metric tons of GHG emissions shown in Table 3-11 for all wood burning. This increase is nearly an order of magnitude and highly unlikely.

⁶ Note that a very small percentage of Bay Area homes, approximately 1 percent based on 2000 census data, rely primarily on wood for heat. The comment appears to relate to those homes that may burn wood occasionally or regularly in an attempt to reduce the use of natural gas or to reduce energy costs.

The behavioral assumptions are speculative. In particular, the comment offers no evidence to support an assumption that those who burn for heat retreat to one room and turn off the furnace that heats the rest of the home. Though this may be the practice in some households, it may not be common enough as a regular practice to warrant an assumption that applies broadly, particularly given the relatively mild climate of the Bay Area. In any case, if behavioral assumptions are employed, they are unlikely to alter the conclusion of the EIR that curtailing wood burning would not increase GHG emissions.

28 May 2008
Note To: Eric Pop, Air Quality Specialist, BAAQMD
Comments on the Draft Environmental Impact Report (DEIR) on proposed District Regulation 6, Rule 3: Wood-Burning Devices.
Prepared by P. Michael Dubinsky, 695 Posada Way, Fremont, CA 94536

I have reviewed the DEIR on the proposed District Regulation 6, Rule 3: Wood Burning Devices. I do not agree with the provision of the proposed rule which would prohibit the use of EPA Certified equipment (wood stoves) on days which are determined to be Save The Night Time (STAT). My comments on the DEIR which underpin, in part, my views on this unnecessary provision to the proposed rule follow:

Pages 3-17 & 3-18 – Section 3.1.2.4. Describes the sources of Ambient Particulate Matter (PM) for the 9 county Bay area that are included in the BAAQMD's jurisdiction. One source that is not mentioned is PM from foreign sources such as China. I have attached internet links to reports indicating that there is scientific viewpoint and documented evidence that PM travels via air-currents from Asian Countries such as China and impacts the West Coast of the USA.

The presence of PM from this additional source should be factored into the overall evaluation for impact and relevance. That does not appear to have been done. If PM from non-USA sources represents a significant contributor to the ambient PM then the solution to the concern about ambient PM adversely impacting Bay area air quality may not be found in the proposed rule. In addition my review of the *Technical Report dated April 2008, Sources of Fine Particles* listed among the reference materials for the DEIR cites data from 1999-2001 which makes it outdated and not representative of the current PM load that is present in the ambient air of the Bay area.

Page 3-24, Table 3-7 Summary of PM Emissions from Wood Burning Devices by County.

The data depicted on this Table appears to support the concept that fireplaces and not woodstoves are the chief contributor to PM_{10} and $PM_{2.5}$ emissions. The columns in the Table depicting data of emissions from wood burning stoves does not differentiate between EPA certified and non-EPA certified equipment.

I see it as logical and in keeping with the objectives of EPA's certification program for wood stoves to hold the view that if a differentiation was made between EPA Certified and non-EPA certified stoves the actual emission profile would show a lower amount of emissions for the stoves which are EPA certified.

It is my view that the use of EPA Certified wood stoves during STAT designated times would not represent a significant contributor to PM in the air. <u>Page 3-26, Section 3.2.3.1</u> – In this section the stated objective of the proposed rule is repeated, i.e. to reduce the PM_{10} and $PM_{2.5}$ emissions. Based on the data presented in Table 3-7 it appears that allowing the use of EPA certified equipment would not compromise that objective.

In addition the first paragraph in this section highlights a logical incongruity inherent in the proposal, i.e. the proposed rule will specify that only EPA certified equipment can be used in new construction or remodeling however that same equipment cannot be used on certain days specified by the BAAQMD.

Page 3-28, Section 3.2.3.3 – The last paragraph on this page contains more data supporting the view that EPA certified equipment is not the significant contributor to the PM_{10} and $PM_{2.5}$ in the Bay area. The section states that only 4.5 % of Bay area households own and use wood stoves vs. 36% of households having and using fireplaces. The data also demonstrates that fireplaces are the "device" in which most logs are burned. Fireplaces are therefore the primary source of significant PM.

However once again there is no differentiation between EPA certified and non-EPA certified equipment which would demonstrate that EPA certified is more efficient in terms of not releasing fine particles into the air.

Thank you for the opportunity to comment on the DEIR.

Air Pollution Articles of Interest.

1. EcoBlog http://blog.lib.umn.edu/tupp0008/environment/2008/03/chinas air pollution an intern.html

2. China Air Pollution reaches US http://www.cbsnews.com/stories/2006/07/28/ap/national/mainD8J53RV01.shtml

3. NYTimes article from 2006

http://www.nytimes.com/2006/06/11/business/worldbusiness/11chinacoal.html? r=1&oref=s login

4. Wood Boilers Cut Heating Bills – Secondhand smoke? http://www.nytimes.com/2006/12/18/nyregion/18wood.html

 China's Next Big Boom could be the Foul Air http://www.nytimes.com/2005/10/30/weekinreview/30yardley.html 2-3

2-4

COMMENT LETTER NO. 2 P. MICHAEL DUBINSKY, CITIZEN MAY 28, 2008

Response 2-1

The proposed new rule is intended to reduce fine airborne particulate matter from wood burning devices during those days when air quality is at its poorest, which is defined by the rule as forecast to exceed the National Ambient Air Quality Standard (NAAQS) for $PM_{2.5}$. Based on the District's ambient air monitoring network, these days occur during the winter when wind direction is from the east.

Particulates from China are typically at higher elevations, do not impact the Bay Area during days when the District is likely to be in excess of the $PM_{2.5}$ standard, and are composed of material other than wood-smoke, namely desert sands and by-products of combustion from coal fired power plants. In addition, the District's air monitoring station along the coast demonstrates that sea salt is predominant on days with wind direction from the west; as stated prior, this occurrence does not coincide with elevated levels of wintertime PM. As such, this source is not a significant contributor to wintertime PM, which is when the District is likely to exceed the NAAQS.

The data used by the Air District to calculate the sources of fine particulate in the Bay Area utilizes the most current data available. The Air District has a network of PM monitoring stations throughout the Bay Area that utilize both, real time and filter analysis, for determining concentrations of fine PM. The Air District utilizes the most current state of the art monitoring methods and equipment in measuring fine PM.

Response 2-2

The proposed new rule is intended to reduce fine airborne particulate matter from wood burning devices during those days when air quality is at its poorest. Since all wood-burning devices contribute particulate air pollution during those days when air quality is at its poorest, curtailing use of all wood-burning device types is appropriate. The District is required to meet state PM10/2.5 standards by the earliest date achievable so all appropriate emission reductions are included.

Response 2-3

See Response 2-2 above.

Response 2-4

See Response 2-2 above.

From: Mike Martin [mailto:raminduction@vom.com] Sent: Monday, May 12, 2008 9:28 PM To: Eric Pop Subject: draft EIR, Reg. 6 Rule 3

Dear Mr. Pop;

I've read this EIR, and after being assured that those of us in rural areas would be exempt from this onerous regulation, I have failed to see any language to back up the statements made to (yet again) fool the public.

The only wording even close to what your BAAQMD representatives have stated ("those not connected to natural gas would be exempt") is found on page 2-8 of the referenced report in "Burning Curtailment": "An exemption would be provided if wood burning was the SOLE source of heat for a home". Given the weasels we have as politicians and unelected dictators, this is so open to interpretation it is nearly a full employment clause for lawyers, and of course a back door method of screwing everyone outside the urban rabbit warrens.

Do you think that perhaps more specific language might be used so there is no chance for obfuscation, dissembling, and equivocating? Perhaps something to this effect: this regulation does NOT apply to those living outside city limits and in un-incorporated areas that are NOT hooked up to utility provided natural gas.

Yes, this is of great concern to me as I live in a rural area not served by utility provided natural gas. We do have utility provided electricity (unreliable in good weather and even worse in inclement weather), but if a power outage co-incides with one of your STAT situations, I do NOT like the idea that the GESTAPO or KGB will be kicking down my front door and my family experiences a Elian Gonzales, Branch Davidian, Ruby Ridge, or Mormon situation because some selfrighteous urbanite or allergy sufferer denounces me for crimes against humanity by having a fire when the power is out in a pc determined STAT event.

A bit of plain English reassurance will go a long ways in this matter.

Sincerely,

Mike Martin Sonoma County 3-1

COMMENT LETTER NO. 3 MIKE MARTIN, CITIZEN, MAY 12, 2008

Response 3-1

The rule exempts any person who operates a wood-burning device in an area where natural gas service is not available and does not apply to any person whose only source of heat for residential space heating is a wood-burning device.

Appendix F District Monitor Sites for 2007

Cr Pittsburg Ro Bethel Island In Frank edwood City

BAY AREA AMBIENT AIR MONITORS SITES 2007

	PM2.5 M	laximum	24 hr		
	2002	2003	2004	2005	2006
North Counties	(µg/m3)	(µg/m3)	(µg/m3)	(µg/m3)	(µg/m3)
Santa Rosa	51	39	27	34	59
Vallejo	72	31	40	44	42
Coast & Central Bay					
San Francisco	70	42	46	44	54
Eastern District					
Concord	77	50	74	49	62
Livermore	62	42	41	32	51
South Central Bay					
Fremont	48	34	40	34	44
Redwood City	43	34	36	31	75
Santa Clara Valley					
San Jose Central	58	56	52	55	64
San Jose, Tully Road	54	52	45	51	31

On Dec. 17, 2006, the U.S. EPA implemented a more stringent national 24-hour PM2.5 standard—revising it from 65 μ g/m3 to35 μ g/m3—and revoked the national annual average PM10 standard. PM2.5 exceedance days for 2006 reflect the new standard.

San Jose-Tully PM2.5 monitoring was discontinued on September 30, 2006 in preparation for moving to Gilroy in 2007.

Site	Full Station	Туре	Monitoring Objective	Pollutants Monitored
1	Bethel Island	SLAMS	Regional Transport&	OB3B, NOB2B,
			Highest Concentration	SOB2B, CO, PMB10
2	Concord	SLAMS	Population Oriented,	OB3B, NOB2B,
			Highest Concentration	SOB2B, CO, HC,
				PMB10B, PMB2.5
3	Freemont	SLAMS	Population Oriented	OB3B, NOB2B, CO,
				HC, PMB10B,
				PMB2.5
4	Livermore	SLAMS	Population Oriented &	OB3B, NOB2B, CO,
			Highest Concentration	HC, PMB10B,
				PMB2.5B, PMB2.5cont
5	Napa	SLAMS	Population Oriented	OB3B, NOB2B, CO,
				PMB10B,
				PMB2.5cont
6	Oakland	SLAMS	Population Oriented	OB3B, NOB2B, CO
7	Pittsburg	SLAMS	Population Oriented	OB3B, NOB2B,
				SOB2B, CO
8	Redwood City	SLAMS	Population Oriented	OB3B, NOB2B, CO,
				PMB10B,
				PMB2.5B, PMB2.5cont
9	San Francisco	SLAMS	Population Oriented	O3, NOB2B, SOB2B,
				CO, HC,

Bay Area Ambient Air Monitoring Sites

	1			PMB10B, PMB2.5B,
				PMB10B, PMB2.5B, PMB2.5cont
10	San Jose	SLAMS	Population Oriented &	O3, NOB2B, CO, HC,
10	San Jose	SLAMS	Highest Concentration	PMB10B,
			Figuest Concentration	PMB10B, PMB2.5B,
				PMB2.5contB
11	San Pablo	SLAMS	Population Oriented	O3, NOB2B, SOB2B,
11	San i abio	SLAMS	I opulation Offented	CO, PMB10
12	San Rafael	SLAMS	Population Oriented	O3, NOB2B, CO,
12	Sun Ruluer	5L/ IND	r opulation offended	PMB10
13	Santa Rosa	SLAMS	Population Oriented	O3, NOB2B, CO,
				PMB10B, PMB2.5B
14	Vallejo	SLAMS	Population Oriented	O3, NOB2B, SOB2B,
	5		L	CO, PMB10B,
				PMB2.5B,
				PMB2.5contB
Site	Partial Station	Туре	Monitoring Objective	Pollutants Monitored
15	Crockett	SLAMS	Source Impact	SOB2
16	Fairfield	SLAMS	Population Oriented &	OB3B
			Regional Transport	
17	Gilroy	SLAMS	Population Oriented,	OB3B, PMB2.5B
			Highest Concentration,	
			& Regional Transport	
18	Hayward	SLAMS	Population Oriented &	OB3B
			Regional Transport	
19	Los Gatos	SLAMS	Population Oriented &	O ₃
• •			Highest Concentration	
20	Martinez	SLAMS	Source Impact	SOB2B
21	Pt. Reyes (CARB	SLAMS	General Background	PMB2.5cont
22	Operated)	CI AMO	Course Incore t	
22 23	Pt Richmond Richmond 7 th	SLAMS	Source Impact	HB2BS
		SLAMS	Source Impact	SOB2B, HB2BS
24	Rodeo	SLAMS	Source Impact	HB2BS
25	San Jose Tully	SLAMS	Population Oriented &	PMB10B
26	Con Loondag	CI AMC	Highest Concentration	0.0.2.0
26 27	San Leandro	SLAMS SLAMS	Population Oriented	OB3B
	San Martin	SLAMS	Highest Concentration	OB3B
28 Site	Sunnyvale Non-SLAMS Monitors		Population Oriented Monitoring Objective	OB3B Pollutants Monitored
29	Benicia	Type SDM	Population Oriented	OB3B, NOB2B,
27	Dellicia	SPM	& Source Impact	SOB2B, CO, PMB10B,
			a source impact	PMB2.5contB
30	Berkeley	SPM	Population Oriented	OB3B, NOB2B,
50	Derivity	51 141	& Source Impact	SOB2B, CO, HC,
			a source impact	PMB10B, PMB2.5cont
31	Oakland	SPM	Population Oriented	PMB2.5
32	San Jose	STN	Population Oriented	Speciated PMB2.5
33	San Jose	NATTS	Population Oriented	CO, Toxics, Black
55		1,111,0	- optimition offerred	
				Carbon

Definition of Terms

AQS Air District BAM CFR CO	
	Methane A calculated concentration, using a methodology specific to each pollutant, which is compared with the applicable national standard to determine the attainment status of an area for that pollutant.
	U. S. Environmental Protection Agency Federal Reference Method
	Geographic Information System
	Hydrocarbons, including CHB4B and NMOC
HiVol	
	Kilometer (0.62 miles per kilometer)
M	
	A Plan submitted by states to EPA that outlines how the NAAQS will be maintained for a particular region.
	Metropolitan Statistical Area
N/A	
	National Ambient Air Quality Standards
	National Air Toxics Trends Stations
	Non-methane Organic Carbon
NO ₂	-
O ₃	
PM	
	Particulates less than or equal to 2.5 microns in size measured using a filter-based monitor
	Particulates less than or equal to 2.5 microns in size measured using a continuous monitor
PM ₁₀	Particulates less than or equal to 10 microns in size
	Reference Ambient Air Sampler
S	
	State Implementation Plan – A Plan submitted by states to EPA that outlines how the NAAQS will be met for a particular region.
	State or Local Air Monitoring Station
SOB2B	
	Special Purpose Monitor
STN	Speciation Trends Network – Speciated PM _{2.5} monitoring

Appendix G December 2007 Workshop Comment Summary

Name A. Barr aaron girard Aaron Read Al Kruger Alan Montgomery Alan Pryor Alan Pryor Alan Pryor Albert Rothman Albert Rothman Albert Sekela Albert Sekela Albet Sekela **Alexander Pappas** Al-Hadithy, Nabil Al-Hadithy, Nabil Alice Polesky Alicia Sullivan Allen Martin Allen Tacy Amin Arikat Amira Hasenbush Ana Rudolph Andrea Fitzpatrick Andres Martinez Andrew Bezella Andrew Rosner Angelo and Jeanne Misthos anita gardner Anna G Anne Erski Anne Krilanovich Annie Ryan Anthony B. Varni Anthony Kumashka Anthony Sacco Antonia Salerno Arlene Bush Armanini, John arslaby@juno.com Asa Bradman Attard Tonv Barbara and Stephen Devin Barbara Corna Barbara Kossv Barbara Langham

Barbara Moulton

Subject Workshop Attendee Help End Wood Smoke Pollution Woodburning Proposed Regulation 6, Rule 3 to control...emissions...wood burning devices Workshop Attendee Comments re Proposed Wood-Burning Rule Modeling Wood Smoke Pollution on a Neighborhood Level Workshop Attendee supports regulation Workshop Attendee Resend: rules concerning fireplaces Rules concerning fireplaces Workshop Attendee Help End Wood Smoke Pollution FW: Wood Smoke Smoke Help End Wood Smoke Pollution Help End Wood Smoke Pollution Workshop Attendee Other sources should be curtailed on high pm days Help End Wood Smoke Pollution Workshop Attendee Help End Wood Smoke Pollution Re: My opposition to proposed new rule to ban burning of firewood in Bay Area home fireplaces on days when air quality is poor Regulation 6, Rule 3 Wood-burning Devices. Wood Burning Regulation Fireplace burning and air pollution Workshop Attendee Fireplace issue in San Francisco Workshop Attendee exemptions for rural areas Workshop Attendee New Regulation 6, Rule 3: Wood-Burning Devices Workshop Attendee Workshop Attendee Fire place smog wood burning fireplaces Comment: Fireplace restriction rules Wood burning? Supports regulation fireplace ban I support fireplace regulation. Help End Wood Smoke Pollution Workshop Attendee

Barbara Viken Barbara Vollendorf **Barnaby Galls** Bart Wor ley Bartt Emerson Beatrice Howard Ben Desrosiers Ben Sotero Ben Sotero Beth Keer **Beth Marting** Betty Heryfaro **Beverly Perrin** Bill A. Bill Bozym **Bill Redcers Bill Sieamund** Bob and Terri Rasters **Bob Garcia** Bob Goldthwaite Bob Marek Bollinger, Amy Bonne Dreger Brad Cannon Brad Dauer Brian Jensen **Brian Smalley** Bruce Herold **Bruce Mirken** Bruce Ramsay Bruce Ramsay C. Fildes Carmen A. Klucsor Carol and Peter Herzog Carol Conrad Carol Evans Carol Kiser Carol Lawson Carol Portal Carol Vellutini Carole Grace Carole Grace **Carole Grace** Caroline Poage Carolyn Marshall Carolyn Nash Catherine Arnold CATHRYN ZELENY CBauer@bart.gov **Cecil Bruce Shaver**

Help End Wood Smoke Pollution Help End Wood Smoke Pollution Workshop Attendee ban wood fires, yes Help End Wood Smoke Pollution Help End Wood Smoke Pollution Workshop Attendee Workshop Attendee Workshop Attendee re wood fire ban Workshop Attendee Workshop Attendee Workshop Attendee Workshop Attendee PARTICULATE MATTER AND VISIBLE EMISSIONS Workshop Attendee Workshop Attendee Workshop Attendee Ban on fireplace use **Regulation 6, Rule3** Workshop Attendee SF Chronicle Wood smoke Article Workshop Attendee Workshop Attendee Question Workshop Attendee Help End Wood Smoke Pollution End Wood Smoke Pollution Proposed wood-burning fireplace rule limits on residential woodburning Workshop Attendee Wood Burning Ban Help End Wood Smoke Pollution Workshop Attendee Help End Wood Smoke Pollution Wood Burning **Fireplace Ban** Workshop Attendee Workshop Attendee Help End Wood Smoke Pollution wood smoke wood smoke Workshop Attendee **Opposes regulation** Help End Wood Smoke Pollution Help End Wood Smoke Pollution wood smoke pollution woodsmoke fireplaces **Opposes regulation**

Charlev Adams charlotte Chris Caron Chris Knight Chris Yonts Christin Camilleri Christine Camilleri Christine Kidd Christine Lu Christy Artz & Harold Erdman CHUCK KINKEY Chuck Riess Cindy & Bill Scott Courtney Gartin Craig Harrison Craig Keith Craig Roth Cyndee Soriano Dale Ploeger Dan and Toni Behne Dan Demers Danielle Conrad Darrin Jenkins **Darron Springer** Dave Bartholomew Dave Giordano David Carlson David Ehrhardt David Gamlowski David Lov David M David Mushnell David Oliver David Robinson David Sim **David Theodoropoulos** David Wolf Debbie Bliss Denis Ring **Dennis Archer** Dennis Justus Diana P. Diane Levinson Diane Peterson Diane white **Dick Eckstein** DMH Donald Podesto Donald Rued

Workshop Attendee fireplace burning Regulation 6, Rule 3 Workshop Attendee Help End Wood Smoke Pollution Workshop Attendee Re: new rule Help End Wood Smoke Pollution Help End Wood Smoke Pollution Yes on the Proposed Bay Area Fireplace Restrictions Help End Wood Smoke Pollution Help End Wood Smoke Pollution Fireplace smoke Help End Wood Smoke Pollution **Opposes regulation** Regulation 6, Rule 3 economic concerns of proposed regulation Feedback on Proposed Wood Burning Regulation 6 Proposed fireplace ban Workshop Attendee My thoughts Comments on Wood Burning Draft Support Proposed New Regulation 6, Rule 3: Wood-Burning Devices Workshop Attendee Fireplace Ban Workshop Attendee Help End Wood Smoke Pollution Smog board wants to ban wood fires on bad-air nights in winter **Fireplace Ban** Wood burning fireplace ban Workshop Attendee Proposed Ban on Fireplace Use on Bad Air Nights Help End Wood Smoke Pollution Researching Clean Energy (CLNE) Willing to pay for brief phone consult: Zintro 1102A EJ issues, cabon neutrality of wood burning, sustainability concerns Help End Wood Smoke Pollution Wood Stove Ban Wood Burning Ovens Workshop Attendee Workshop Attendee Workshop Attendee Workshop Attendee Workshop Attendee Help End Wood Smoke Pollution Workshop Attendee Thank you! Questions??? Comment on draft regulation 6 rule 3

Donn Parker Donn Parker **Dotty Hopkins Douglas Estes** Dr. Bruce Richman Dr. Kurt Gamara Dr. Susan Dixon, Ph. D. Ed Leong **Eduard Flores** Ehrat, Steve Eleaner Butchart Elisabeth Jewel Ellen Ko Ellen Levine Emory Montage Eng, Albert Eric Brouillette **Eric Brouillette** Erin Lamberger Erin Lamberger Esther Roberts Eva Doering Faelz, Steven Farida Fox Farisato, Victor Fernandes Finton. Michelle Frances Hailman Frances McGoohan Frank Nieman Fred Doolittle Fred Mundv Frederic Le G. Bronken Gail Fenton Gail Shearer Gary Kozel Gary Kozel Gary Nickillon Gayle Rubin Geil Witt Geof Post George Ehrdman George Erski George J. Nesbitt GEORGE LISTER Georgia Marshall Gerald Wheeler Gerry Derrington Gerry Derrington

Reg 6-3-403 Suggested new Solid Fuel label Workshop Attendee Help End Wood Smoke Pollution Help End Wood Smoke Pollution New Regulation 6, Rule 3: Wood-Burning Devices Wood Smoke Reduction Program- J. Silva-4 Reg. 6. Rule 3 Comment: Regulation 6, Rule 3: Wood-Burning Devices Help End Wood Smoke Pollution **Fireplace Pellets** Workshop Attendee FW: Duraflame comments on Reg. 6 Rule 3 Help End Wood Smoke Pollution Help End Wood Smoke Pollution Workshop Attendee wood stove Rea6 Rule3 Workshop Attendee Questions regarding proposed regulations Workshop Attendee Help End Wood Smoke Pollution woodsmoke fire place burning Workshop Attendee Fireplace Wood Burning Ban Workshop Attendee ban on wood burning Help End Wood Smoke Pollution Banning wood fires Workshop Attendee Workshop Attendee new regulation Workshop Attendee Workshop Attendee Workshop Attendee Workshop Attendee You've Made National News **New Fireplace Insert Regulations** Workshop Attendee questions about new regulations Workshop Attendee Fireplace ban - strongly in favor of it! NSCAPCD Comments on Reg 6 Workshop Attendee Draft Regulation 6, Rule 3, coments Proposed ban on woodfires from 11/6/07 SF Chronicle Workshop Attendee proposed fireplace ban Workshop Attendee Workshop Attendee

Giel Witt GOGAS, SANDRA T (ATTSI) goyhy@yahoo.cn Grace Bates Grace. Dale **Greg Harris** Guy Fasanaro Harold Gower Harriet Charney Harrison, Craig Harrison, Craig Helen Neville Herbert Yee Hoffmann, Alec Hoffmann, Alec Hoffmann, Alec Irina Worthev J. Beach J. Claire Green, N.D. J. Hughes j. robert Jack and Flo Bras Jack Dillon Jack Klock Jack Klock Jacqueline Williams, ph.D James Nielsen James Parks James Peck James Savre Jan DeMaria Jane Allewelt Janet Glasgow Janet Glasgow Janice Gloe Janice Stern Janis Palmer Jay Halcomb Jay Morse Jeff Landry Jen Rios Jennifer Alverson Jennifer Alverson Jennifer Alverson Jennifer Chandler Jenny Bard Jenny Bard Jenny Bard Jerry Neufeld Jessica DiCamillo

Wood Stove Regulations Thank you - as someone with allergies and asthma Workshop Attendee ban wood-burning in metropolitan areas Workshop Attendee Workshop Attendee Workshop Attendee Help End Wood Smoke Pollution Comments on Proposed Regulation 6, Rule 3: Wood-Burning Devices Queries re New Regulation 6, Rule 3: Wood-Burning Devices Fireplaces wood burning ban Proposed Woodsmoke Regs Question re draft regs Wood burning device regs questions Help End Wood Smoke Pollution Workshop Attendee Wood burning stove regs Workshop Attendee New Regulation 6, Rule 3: Wood-Burning Devices Workshop Attendee Workshop Attendee Wood Smoke Pollution Ban - Open Letter to BAAQMD Wood Smoke Pollution Ban Help End Wood Smoke Pollution Proposed fireplace-fire ban Workshop Attendee Comments on Proposed Wood Smoke Regulations **Opposes regulation** Help End Wood Smoke Pollution Workshop Attendee **RE: Nothern Sonoma RE:** Comment extension request Help End Wood Smoke Pollution Workshop Attendee economic concerns of proposed regulation Wood-burning devices ordinance - Sierra Club support Protest of New Regulation 6, Rule 3: Wood-Burning Devices Fireplace Ban Help End Wood Smoke Pollution FW: JPrjoposed wood fire restrictions FW: Woodburning wood burning regulation emails fireplace ban ALAC Letter on Wood Smoke Regulation ALAC Comments on Wood Smoke Regulation Workshop Attendee Workshop Attendee Help End Wood Smoke Pollution

Jim Allen Jim Corcorar Jim Newell Jim Wert Joan Breiding Joan Walsh Joel Blatt Joel Ervice Joel Jensen Joel Moskowitz John Adams John Bess III John Crouch John Crouch John Crouch John Crouch John Crouch John D. Taddeucii John Davis John Davis John Holtzclaw John K. Kennv John Nicoles John Nicoles John Riscoll John Spina John Upton Johnny Jaramillo johnsen cyndy Jonathan Bornstein Jose Ricardo Bondoc Joseph Held Joseph S. Christensen Josh Jaffe Joyceanne Beachem Julene Freitas Jules V. Julie Bennett Julie McKown, RRT Julio Focaracci Jun Kamila Kennedy Karen Baxter Karla Noyes Kathleen Wooster Kathy Brady Kathy McMorrow Kathy Voss

Workshop Attendee Workshop Attendee Proposed ban on Fireplace fires wood burning ban Help End Wood Smoke Pollution Workshop Attendee Comments on new regulations restricting use of wood-burning devices Help End Wood Smoke Pollution Workshop Attendee Help End Wood Smoke Pollution NO fireplace ban Help End Wood Smoke Pollution HPBA, and HPBA Pacific comments regarding the districts proposed rule 3 **RE:** Comment extension request **RE:** Comment extension request request for a copy of the presentation to the stationary source committee Comment extension request **Opposes regulation** EPA certified devices burn clean and should be allowed, cost analysis Workshop Attendee Help End Wood Smoke Pollution Workshop Attendee Curtailment of wood burning will contribute to wildfire fuel load Workshop Attendee Workshop Attendee Workshop Attendee New Regulation 6, Rule 3: Wood-Burning Devices wood burning fireplace controls banning wood-burning fireplaces Wood Fire Ban Bad Idea Help End Wood Smoke Pollution Fire Ban proposed fireplace ban Workshop Attendee Wood Burning Help End Wood Smoke Pollution Workshop Attendee House Fire Places Help End Wood Smoke Pollution Status of Wood Burning Restrictions? Plastic in Wood Burning Fireplaces wood burning fireplaces Help End Wood Smoke Pollution 11-8-07 public remarks Wood Smoke Regulation Workshop wood burning ban Workshop Attendee Comment on proposed wood-burning rule Comment re: Regulation 6, Woodsmoke

Kathy Voss Kathy Voss Kathy Voss-Jensen Ken Boonie Ken Burke Ken Crownover Ken Davis Keven McAndrews Kevin Carley Kevin T. Heaney Kimberley Meier Kip Maly KL Matlock Kurt Gamar Kurt Kearl Laura Rawson laura Berke Laura Marshall Lawrence Mintz leebfitz Len Gilbert Leo Ryan Leoanard Carl Leslie Hata Lia Gaertner Linda Donaghue Linda Civitello-Joy linda regan Linda Regan Linda Regan Linda Turney Linda Weiner Lionel de Maine Lisa Crystal Lisa Crystal Loel McPhee Lorraine Kilkenny Lynn Miller M.T. Kelly Madelyn Weiss madelyn weiss Maile Springer Malcolm Douglas Malone, Ruth Mamison Crosby Marcela Castarion margaret degliantoni margaret murphy Margaret Sheneman

Questions re: Reg 6-3 regarding Wood-burning Devices (WBD) Questions re: Reg 6-3 regarding Wood-burning Devices (WBD) supports regulation, enforcement concerns, provide financial incentives Workshop Attendee Help End Wood Smoke Pollution Workshop Attendee Workshop Attendee Workshop Attendee Workshop Attendee Fireplace Woodburning Fires woodfire ban Help End Wood Smoke Pollution Workshop Attendee Comments re Proposed New Regulation 6, Rule 3: Wood Burning **Devices** Wood burning ban Help End Wood Smoke Pollution Workshop Attendee Help End Wood Smoke Pollution wood burning fireplaces proposed ban OPPOSED to ban with fines for wood fires Workshop Attendee **Opposes regulation** Help End Wood Smoke Pollution Workshop Attendee banning fireplaces Workshop today Help End Wood Smoke Pollution Workshop Attendee Workshop Attendee firewood for the urbanites Help End Wood Smoke Pollution Woodsmoke Ban Regulation of Outdoor Wood Burning Workshop Attendee Wood-Burning Regulations Workshop Attendee What does Live Webcast mean regarding the Wood Smoke Workshops Workshop Attendee Help End Wood Smoke Pollution Banning wood smoke on bad air days Banning Woodsmoke Workshop Attendee support for fireplace ban Workshop Attendee Workshop Attendee ban on fires at home Help End Wood Smoke Pollution Oppose Ban on Wood Burning

marge murphy Maria Kleczewska Marian Springer marianne metallo Marie Witt Marilyn Phillips Mark Blaszczyk Mark J. Fiore Mark Purdy Mark Wenslawski Martha Stafford@URSCorp.com Martin Dvorin marv wexler Marv Wexler Mary Bennett Mary Bohman Mary Eaton Fairfield Mary Romaidis Matilde Leonetti Matt Coyliz matt eremko Max Curtis Max Kaehn Melissa Bastianon Melissa Hippard Melissa Lynn Michael Danskin Michael Denton Michael Kent Michael Kent Michael Laybourn Michael Mack Michael Mitsuda Michael Rubin Michael Schwab Mike Cheponis Mike Dubinsky mike fitch Mike Kelley Mike Martin Mike Sage Mike Sasnett Mike Scott Mike Tallmadge Mona Wright Mushell. David E Nadine Hack Nancy Cohrs Nancy Kramer nancy locke

woodsmoke burning Please ban wood fires Workshop Attendee Help End Wood Smoke Pollution Workshop Attendee Help End Wood Smoke Pollution **Comment & Question on Wood Burning Restriction** Help End Wood Smoke Pollution Wood Smoke Regulations no ban **Fireplace Smoke Regulations** Workshop Attendee Proposed Regulation 6 Rule 3 - Stricter Than Denver Regulations -Woodburning Rule Workshop Attendee Workshop Attendee Help End Wood Smoke Pollution RE: proposed fireplace ban Commercial Wood Burning Ban? Workshop Attendee Cleaner burning devices should be exempted proposed fireplace ban Please help end wood smoke pollution Workshop Attendee Sierra Club comments Help End Wood Smoke Pollution Workshop Attendee Help End Wood Smoke Pollution wood stove rea Workshop Attendee FW: Proposed Rule 445 (Wood Burning Appliances) comments on proposed change to wood burning fireplace rules Help End Wood Smoke Pollution Help End Wood Smoke Pollution Ban fires when air quality is poor Workshop Attendee Workshop Attendee New R & R's pertaining to Wood Burning Workshop Attendee re: Fireplace ban Workshop Attendee Yes - Ban wood fires! Help End Wood Smoke Pollution Help End Wood Smoke Pollution Woodsmoke Please ban wood burning altogether Wood fire ban Hoorav for fireplace bans Help End Wood Smoke Pollution wood fire ban

Nancy Steele Nedka Manolski Nick Loukianoff Northern Sonoma County APCD Pamela Granger Pamela Green Pat F. Pat Sanchez patricia barnes Patricia Briskin Patricia Briskin Patricia O'Gillooly Paul Rostor Paul Schmidt Paul Speigel Paul Spiegel Penelope Terry Peter Grenell Peter Smalley Peter Smalley Peter Smalley Petria MacDonnell Pgstocker@aol.com Phil Bray Phillipa Lion Poe Asher Polly Taylor Prof.John Delevoryas RR R. James R. James R. Peter Haddad **Ralph Morales** Ramona Cardon Randall Tyers Ray Spencer rebecca koo **Rex Spross Richar Schubert** Richard Cooper **Richard Gasser Richard Parker Richard Parker** Richard S. **Richard Shubert** Richard_Benton@ajg.com **Robert Bailey** Robert Poindexter **Robert Poindexter** Robert R. Champion

Ban on wood burning Help End Wood Smoke Pollution Workshop Attendee Proposed Wood Burning Devices Rule Help End Wood Smoke Pollution Help End Wood Smoke Pollution Workshop Attendee EJ, voluntary approach Help End Wood Smoke Pollution woodburning stoves Workshop Attendee Fireplace ban Workshop Attendee Workshop Attendee Workshop Attendee Supports regulation Help End Wood Smoke Pollution woodsmoke and fireplace restrictions Fwd: Fireplace regulations **Fireplace regulations** Workshop Attendee Workshop Attendee burning wood Fireplace ban **Proposed Fireplace Ban** fireplace ban Help End Wood Smoke Pollution Help End Wood Smoke Pollution wood burning appliance comments wood burning fireplaces Help End Wood Smoke Pollution proposed ban on wood burning for residential heating Help End Wood Smoke Pollution Help End Wood Smoke Pollution Please Help End Wood Smoke Pollution Workshop Attendee Help End Wood Smoke Pollution Workshop Attendee Workshop Attendee Help End Wood Smoke Pollution Help End Wood Smoke Pollution Constituionality of rule and rule development process Workshop Attendee Workshop Attendee Workshop Attendee Opposed to Wood Fire ban Proposed rule regarding wood burning devices Proposed Regulation on Wood-Burning Devices Comments and New Regulation 6, Rule 3: Wood Burning Devices Fireplace Ban...

Robert Yeager Roberta E. Newman Rod Wentler Rofo Moreno Romas Ron Avila Ron Carherev Ron Edwards **Ronald Portal** Russ Tucker Ruth Scotto Ruth Waldhauer Ruth Waldhauer Ruth Waslhauer Sahara Shaeffar Sam Fedeli Samuel Ford Sandee Sandra Brady Sandy Dubinsky Sandy Dubinsky Sarah Barrs Sarah Kidd sarah shaeffer Sarvnaz Jedari Scott Scott Litchfield Serena Chen Sharon Anduri Shervl Land Sol Cohen SpareTheAir SpareTheAir SpareTheAir SpareTheAir@baaqmd.gov Srividya Daita Stanton Steinpress, Martin Steve and JoAnn Smith Steve Drenker Steve Mankowski Steve Perrv Steve Pulone Steve Soriano Steve Wall Steve Wall

Steve Wall Sue Beittel Susan Adler Susan Bryan Eco-nonsense Help End Wood Smoke Pollution Workshop Attendee Wood Burning devices Wood smoke ordinance Help End Wood Smoke Pollution Workshop Attendee fireplace Workshop Attendee proposed fireplace wood burning ban Workshop Attendee RE: Proposed Regulation 6, Rule 3 Workshop Attendee information request Workshop Attendee Exemptions for holidays from curtailment Help End Wood Smoke Pollution proposed wood smoke rule supports regulation Comments on the Proposed Wood Smoke Rule **Question - Draft Wood Smoke Regulation** Help End Wood Smoke Pollution Workshop Attendee Help End Wood Smoke Pollution Help End Wood Smoke Pollution wood fire ban... Opposition to proposal to ban fires in wood burning stoves Help End Wood Smoke Pollution Wood fire ban ban wood-burning in fireplaces Help End Wood Smoke Pollution FW: feedback = how DARE you?! FW: proposed fireplace ban FW: Proposed Wood Burning Ban Air Quality Forecast Help End Wood Smoke Pollution Pollution from fireplaces/wood burning stoves Support for ban on wood burning during critical times Workshop Attendee Opposed to fireplace restrictions New Regulation 6, Rule 3: Wood-Burning Devices Workshop Attendee Workshop Attendee wood smoke ruling Comment on: New Regulation 6, Rule 3: Wood-Burning Devices and Amendments to Regulation 5 Workshop Attendee Workshop Attendee controlling wood smoke ban on wood fire smoke

Susan Goldsborough Susan Leiby susan marsh Susan Nordmark Susan White Suzanne Calmels Sydney Gurewitz Clemens T. Miller Tammie and Michael Foley Tammy Shubert Terrie Johnson tessa Woodmansee Theresa O'Brien Thomas Foxen **Tiffany Renee** Tim Barrington Tim Higgins Tim Moniz Tim Moniz **Timothy Lippert** Tom Bush Tom Folev Tom Kavishi TOM KNUTSEN Tom Krinken Tom Schwartz Tom Surh **Tony Filice** Tonya Southard Tracy Weatherby vaine Vernon Huffman Veroncia Jacobi Vicki Walling W S (Bill) McCracken W. Hurdlow Ware Kuschner Warren Glass Warren Gold William A. Hickey William Bonacci William Elicson William Morris Yuko Nakajima Yvette Edwards Thomas Carroll Jim Strahorn Linda Weiner

Barbara Dubbs

Workshop Attendee Workshop Attendee Support for Regulation Banning Wood Burning in San Francisco proposed fireplace use ban proposed wood smoke rule wood fire limits subsidize gas conversions! Workshop Attendee Workshop Attendee Workshop Attendee Workshop Attendee SUPPORT FOR Wood burning Stove BAN Help End Wood Smoke Pollution Expansion of the BUREAUCRACY Commenting on District Regulation 6, Rule 3: Wood-Burning Devices Help End Wood Smoke Pollution Workshop Attendee Workshop Attendee Workshop Attendee Help End Wood Smoke Pollution Workshop Attendee wood fire ban Workshop Attendee Wood burning restrictions/exemptions Workshop Attendee Workshop Attendee question re woodburning Workshop Attendee Help End Wood Smoke Pollution Help End Wood Smoke Pollution Fw: firewood burning comment on proposed burning ban Help End Wood Smoke Pollution Workshop Attendee smog board ban on wood fires in home fireplaces Workshop Attendee Help End Wood Smoke Pollution Workshop Attendee Help End Wood Smoke Pollution Woodsmoke Woodsmoke Public comment on proposed regulation to limit the use of wood burning appliances on Spare the Air Nights Workshop Attendee Please Limit Wood Smoke Pollution Workshop Attendee Cleaner devices exempted, smaller curtailment zone **Opposes Regulation** Supports Regulation Supports Regulation

Patricia Jones Carol Hazenfield Supports regulation, needs to go further Supports Regulation